## Paper Folding and Cutting

REASONING WORKBOOK

## **QUESTIONS**

**Direction (1-9):** In each of the following questions a transparent sheet Fig. (X) with a pattern and a dotted line on it is given. If the sheet has to be folded along the dotted line, then which one of the alternative figures (a), (b), (c), (d) would represent the pattern on the folded sheet.

1.



Fig. (X)









2.



Fig. (X)









3.



Fig. (X)









4.



Fig. (X)



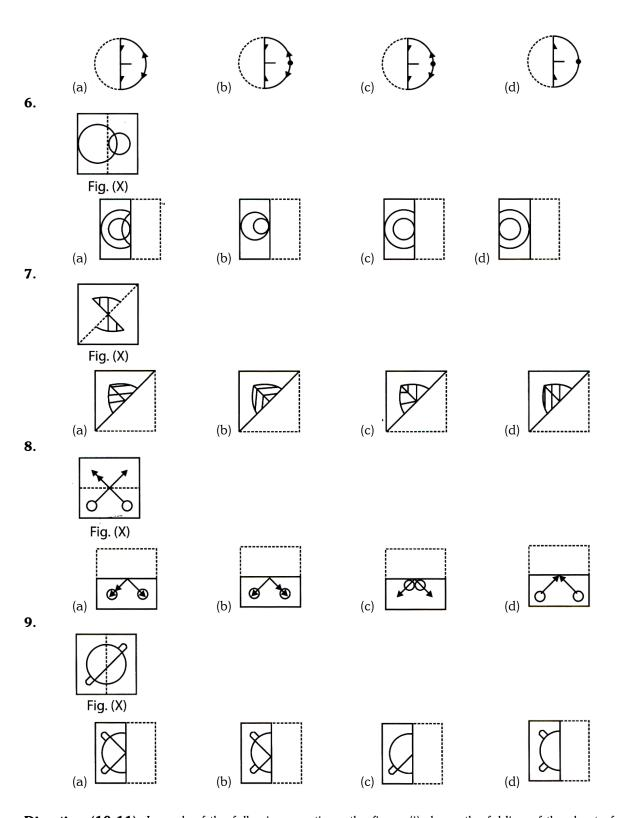






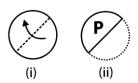
**5**.

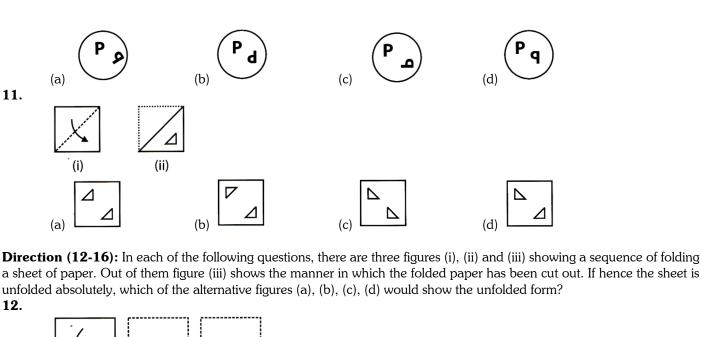


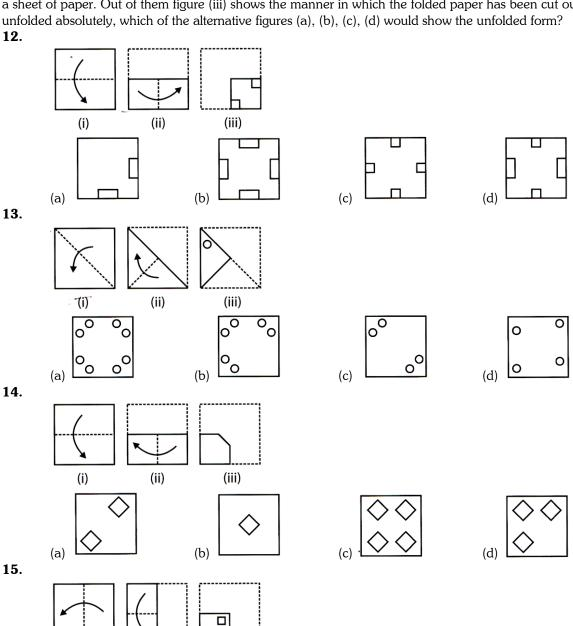


**Direction (10-11):** In each of the following questions, the figure (i) shows the folding of the sheet of a paper along the dotted line and figure (ii) shows that a punch is made on the folded sheet. If hence the sheet is unfolded, which of the alternative figures (a), (b), (c), (d) would show the unfolded form?

10.



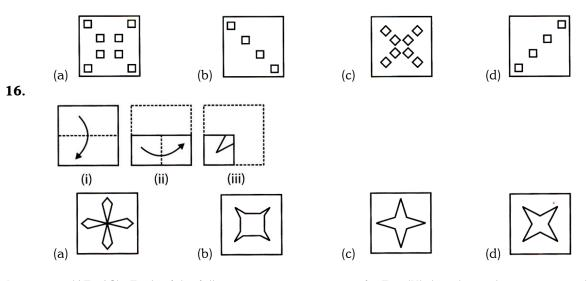




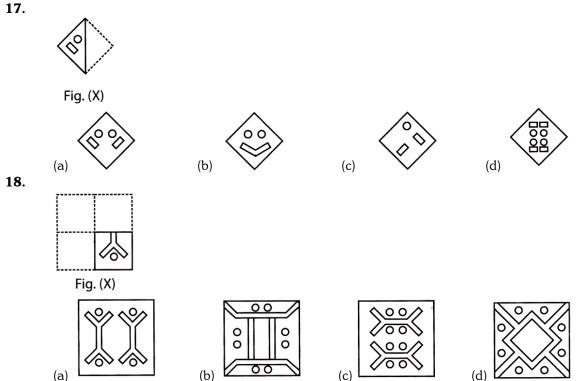
(i)

(ii)

(iii)

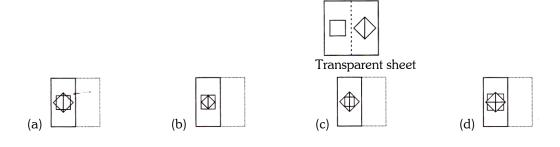


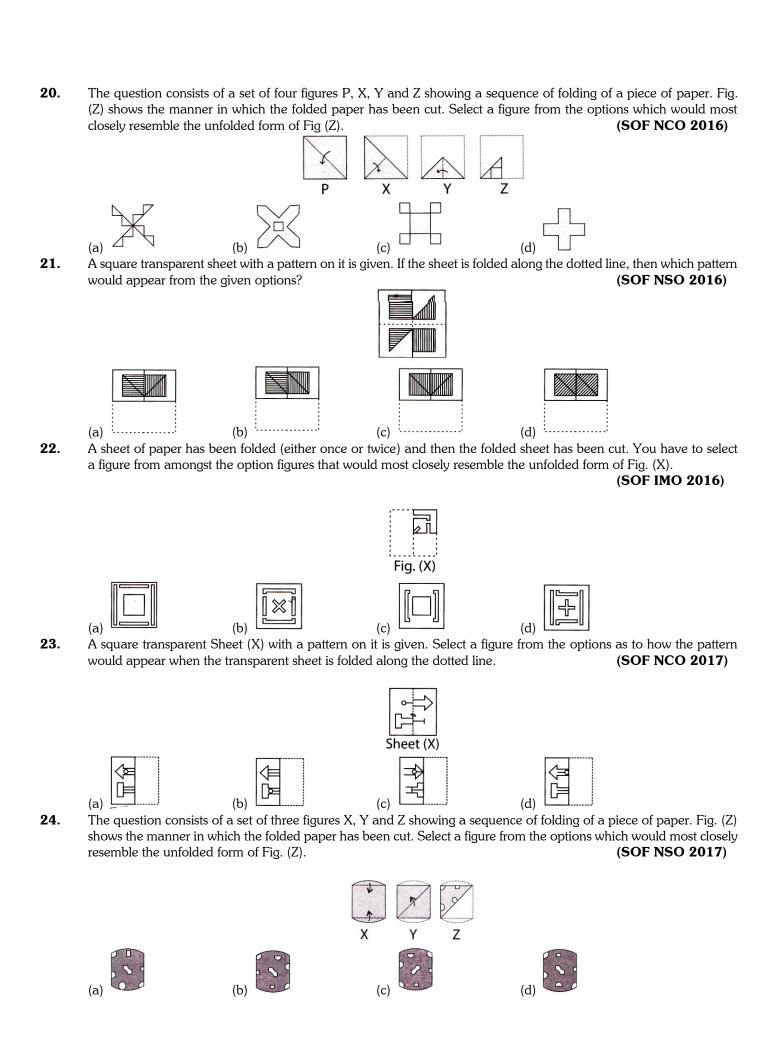
**Direction (17-18):** Each of the following questions consists of a Fig. (X) that shows the manner in which a sheet of paper has been folded either once or more than once and hence has been cut. You have to select a figure out of four alternatives that would show the pattern like as the given figure (sheet) is unfolded absolutely.



**19.** A square transparent sheet with a pattern is given. Select the figure from the options as to how the pattern would appear when the transparent sheet is folded along the dotted line.

(SOF NCO 2016)





**25.** A square transparent Sheet (X) with a pattern and a dotted line on it is given. Select a figure from the options which shows the folded form of Sheet (X).

(SOF IMO 2017)











	1
(d)	

ANSWER - KEY										
1.	В	2.	Α	<b>3.</b> C	4	<b>1.</b> D	5.	С		
6.	А	7.	С	<b>8.</b> A	•	<b>9.</b> B	10.	С		
11.	В	12.	В	<b>13.</b> C	:	<b>14.</b> B	15.	Α		
16.	D	17.	A	<b>18.</b> A		<b>19</b> . A	20.	С		
21.	А	22.	В	<b>23</b> . A	2	<b>24.</b> A	25.	Α		

## **EXPLANATIONS**

- 1. (b) Not Available
- 2. (a) Not Available
- 3. (c) Not Available
- 4. (d) Not Available
- **5**. (c) Not Available
- 6. (a) Not Available
- **7**. (c) Not Available
- 8. (a) Not Available
- 9. (b) Not Available
- **10**. (c) Not Available
- 11. (b) Not Available
- **12**. (b) Not Available
- **13**. (c) Not Available
- 14. (b) Not Available
- **15**. (a) Not Available
- **16**. (d) Not Available
- **17**. (a) Not Available
- **18**. (a) Not Available
- **19**. (a) Not Available
- **20**. (c) Not Available
- 21. (a) Not Available
- **22**. (b) Not Available
- **23**. (a) Not Available
- **24**. (a) Not Available
- (a) Not Available **25**.