UNIT - 2

WHERE ARE YOU, SWEETY?


Look at the picture and answer the questions given below.



- 1. What do you see in the picture?
- 2. Why is the kitten running?
- 3. Why are the boy and the girl running after the kitten?



Look at the picture and answer the questions given below.



- What is Abhi asking his grandfather? 1.
- What is his grandfather saying? 2.
- What is Meena asking her mother? 3.
- 4. What is her mother saying?

B. Your teacher will tell you about 'Sweety'. Listen carefully and answer the following questions.

(Note: Listening text is in Appendix-1)

- Who is Sweety?
- Where did Sweety go?
- What will Abhi and Meena do now?



III. Read the following.


Where are you, Sweety?

Abhi and Meena are looking for the kitten, Sweety.





Now they are looking for Sweety in the garden.



Abhi requests his father, "Daddy, Please bring her down."

Mohan climbs the tree. He brings Sweety down. She runs to Abhi with joy.

Abhi and Meena say, "Thank you, daddy."



IV. Do the following.

A.	Tick (✓) the correct answer in
	each of the following.
	1. What is the name of the boy in the story?
	Mohan () Shekar () Abhi ()
	2. Who is Abhi's sister?
	Meena () Rani () Latha ()
	3. Where was the kitten?
	in the tree () in the chair () under the table ()
В.	Tick (*) the boxes where Abhi and Meena looked for
	Sweety.
	cot bag table
	chair cupboard tree
C.	Answer the following questions.
	1. What is the name of Abhi's pet?
	2. Do you have a pet? What is its name?
	2. Do you have a pet! What is its hame!
	3. Abhi's pet is a kitten. What is your pet?
	4. "Abhi, look! Sweety is in the tree." Who said this?
	5. Why do you think Sweety didn't jump down from the
	tree?



D1. Sweety is in a tree. It is a magic tree. It gives any fruit you want. Draw your favourite fruit on the tree and colour it.



2. Write the names of other fruits that you may love to have.



E. Look at these animals. Find their names in the grid and circle them. One is done for you.









	S	c	a	b	c	g
	h	a	c	0	W	O
	e	t	d	0	ත	a
/	e	d	p	i	g	t
	p	h	0	r	S	e
	d	О	n	k	e	у












F. Have fun with colours.

1. Look at the pictures of mothers and their babies. Name them. Choose the names of the babies from the box. Colour the mother and her baby with the same colour:




kitten, duckling, calf, puppy, chick



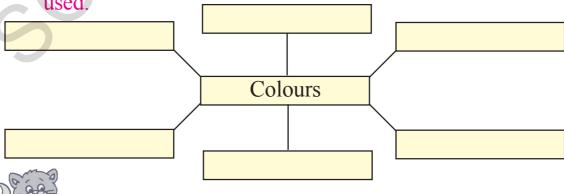
2. Look at Abhi's dress.

Do you like it?


Oh! It has no colours.




Colour the dress. Write the names of the colours you have used.



3. Given below are the steps to draw a cat. Follow the steps and draw a cat.



Name the above cat and write about it.





Sing, dance and add lines.

My little Sweety

My little Sweety
Black little Sweety
Jumping here, jumping there
Jumping here and there.

Add lines to the song.

(Z	
The state of the s	

My little Ducky

.....

 	(puppy)
 	(brown)
	(playing)



