Lesson 8



The Bundle of Sticks

Look at the pictures. They are people who help us in our everyday lives:



Tell your friend which of these people you have seen or met. How do they help you?

Now, read this story about a farmer and his four sons:

Once upon a time there was an old farmer. He had four clever sons. They had different professions. The eldest son was a doctor, the second son was a lawyer, the third son was a farmer and the youngest son was a cloth merchant. But the sons quarrelled with each other all the time. This made the farmer sad.

One day the father called the sons. He gave them a bundle of sticks tied with a rope. He asked them to break it.



Each one tried but could not break it. Then the father untied the bundle and gave each one a single stick. He said, "Now break the sticks."



This time the sons easily broke the sticks.





The father said, "When the sticks were tied in a bundle, you could not break them. But when I gave one stick to each of you, you could easily break it. What do you understand from this?"

The eldest son replied, "As long as we are together no one can hurt us. If we quarrel we'll always be unhappy."

The sons promised their father that they would not quarrel anymore. The father was happy.



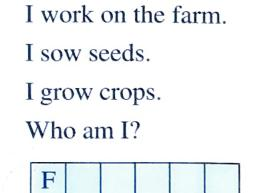
ACTIVITIES

1. Let's see how much we have understood:

- a) How many sons did the farmer have?
- b) What was the profession of the eldest son?
- c) What did the sons do with one another?
- d) What did the sons promise their father?



2. Fill in the blank boxes with the name of the profession:





3. Make sentences with the following words:

	clever	oldest	younger
••••••			
	ng sentences	are not in o	rder. Arrange the
The father each one a There was The sons c	untied the bund single stick. a farmer.	dle and gave	
((ording to The father each one a There was	e following sentences ording to the story and The father untied the bund each one a single stick. There was a farmer.	

5. Let's sing together:

A little teapot

I'm a little teapot Short and stout Here's my handle And here's my spout.

When the water is boiling Hear me shout Tip me over And pour me out.



6. These are rhyming words. Say them aloud:

out shout stout

There is another word in the poem that rhymes with 'out, stout, shout'. Find out the word and write it:



7. Say as fast as you can:



Read the underlined words once again.

8. There are some words hidden in the grid. They tell us about people who help us in our daily life. One is done for you:

G	U	X	F	Ι	S	Н	M
R	Т	E	А	С	Н	Е	R
0	N	L	R	Μ	Α	N	/L
P	L	U	Μ	В	Е	R	
E	A	R	E	В	D	S	W
R	W	E	R	0	Y	А	Y
G	R	Ο	С	E	R	В	<u>E</u>
Z	R	D	Ο	С	Т	Ο	R

9. Read and say 'Yes' or 'No':

- a) A vegetable seller sells fish.
- b) A car mechanic repairs cars.
- c) A fishmonger sells vegetables.
- d) A milkman sells milk.

10. Ramen is a car mechanic. Read what Ramen does every day:

- a) Ramen goes to the garage at 8 o'clock in the morning.
- b) He repairs cars.
- c) He also repairs motorbikes.
- d) He closes his garage at 9 o'clock at night.

Now, write what Ramen will do tomorrow. One has been done for you:

- a) Ramen will go to the garage at 8 o'clock in the morning.
- b) Ramen will.....
- c) Ramen will.....
- d) Ramen will.....

The teacher will help learners to complete the sentences.



11. Let's recite:

Your teacher

I'm your teacher I love you all I'm your teacher I help you all.



I'm always so dutiful I make your world beautiful I'm with you on week days But I miss you on holidays.

12. Let's talk:


Talk with your friends/friend and tell them what you want to be when you grow up.

13. Make four sentences using the following words:

	friend	teacher	world	holiday	
•••••					•••••
					•••••
					•••••
		(10	7		

14. a) Role play:

Manasi wants to be a magician when she grows up. Today she is planning to go to the magic show. She asks her friend Deepa to go with her. Read what Manasi says to Deepa. Write what Deepa may say in reply. You can take help from the sentences in the boxes:



14. b) Now, practise the conversation. You can add your own sentences.



15. Let's read the advertisement below and copy the important information in the given space:



16. Read the words in the box. Some are names of things/objects while some others are action words:

telephone	write	box	jump	tree
clean	cook	walk	wash	hat

Now, write the names of the things /objects in column (A) and the action words in the column (B).

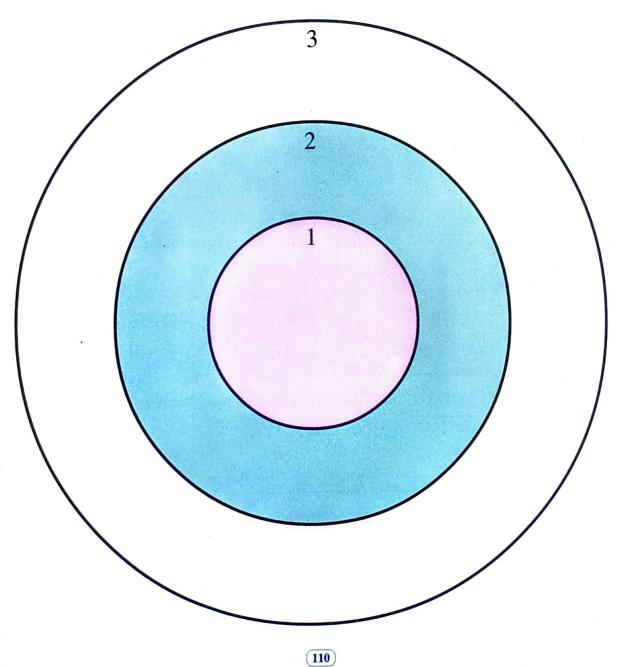
(A) Things/Objects	(B) Action Words		





17. Group work:

- Write your name and what you want to be in circle no. 1.
- Ask four of your friends what they want to be.
- Now, write the names of four friends in circle no. 2.
- Write what they want to be when they grow up in circle no. 3.



18. Handwriting:

I love and respect my teachers. *****•5 (111)