Senior Secondary Course

CHEMISTRY (313)

Course Coordinator Dr. Rajeev Prasad



NATIONAL INSTITUTE OF OPEN SCHOOLING

(An autonomous organisation under MHRD, Govt. of India) A-24-25, Institutional Area, Sector-62, NOIDA-201309 (U.P.) Website: www.nios.ac.in, Toll Free No. 18001809393

ADVISORY COMMITTEE

Dr. Sitansu S. Jena Chairman NIOS, NOIDA (UP)

Dr. Kuldeep Agarwal Director (Academic) NIOS, NOIDA (UP)

Dr. Rachna Bhatia Assistant Director (Academic) NIOS, NOIDA (UP)

COURSE DESIGN COMMITTEE

CHAIRPERSON

Prof. A.K. Sharma Former Director, NCERT, New Delhi MEMBERS

Prof. N.K. Jha (Retd. From IIT Delhi 4192, Sector-B, Pocket 5&6, Vasant Kunj, New Delhi - 110070

Dr. V.P. Singh Principal, DIET (SCERT) Delhi

Sh. K.C. Saxena Vice Principal Govt. Sarvodaya Vidyalaya New Delhi - 110 048

LESSON WRITERS

Prof. Sunita Malhotra School of Sciences IGNOU, Maidan Garhi New Delhi - 110067

Dr. Ashok Kumar Sharma Lecturer Chemistry Govt. Boys's Sr. Sec. School No. 1 C-Block Yamuna Vihar Delhi Delhi - 110 007

Dr. Sunita Bansal Motilal Nehru College Delhi University, Delhi

EDITORS TEAM

Dr. Vijay Sarda Associate Prof., Chemistry Zakir Husain Delhi College Delhi University Delhi - 110002

LANGUAGEEDITORS

Prof. R.D. Shukla 40 Delux Apartments B-5, Vasundhara Enclave, Delhi

Dr. Sulekh Chandra Associate Prof., Chemistry Zakir Husain Delhi College, Delhi University Delhi - 110002

GRAPHIC ILLUSTRATORS

Sri Krishna Graphics C-90, West Vinod Nagar Delhi-110092

Govt. Boys's Sr. Sec. School No. 1, C-Block Yamuna Vihar Delhi

Associate Prof., Chemistry

Zakir Husain Delhi College

Delhi University, Delhi

Dr. Vinod Kumar

Reader, Chemistry

Noida UP 201309

Associate Prof., Chemistry

Zakir Husain Delhi College

Dr. Ashok Kumar Sharma

Dr. Sulekh Chandra Associate Prof., Chemistry Zakir Husain Delhi College Delhi University, Delhi

Dr. Swati Agrawal Associate Prof., Chemistry Motilal Nehru College Delhi University, Delhi

Prof. Sunita Malhotra School of Sciences

IGNOU, Maidan Garhi New Delhi - 110067

Ms. Vinita Sharma

PGT, Chemistry Kendriya Vidyalaya No.3 Railway Colony, Mathura

Dr. Rajeev Prasad Academic Officer (Chemistry) NIOS Sector -62, Noida UP 201309

Dr. Sanjeev Kumar

Reader, Deshbandhu College, Delhi University New Delhi - 110019

Ms. Poonam Barat Lecturer, Queen Mary School Tis Hazari, Delhi New Delhi - 110021

Dr. Rajeev Prasad Academic Officer (Chemistry)

NIOS, Sector -62 Noida UP 201309

Dr. R.K. Trikha Reader, Hansraj College, Delhi University, Delhi

Senior Consultant NIOS, NOIDA Dr. Rajeev Prasad

Prof. Puran Chand

Academic Officer (Chemistry) NIOS, Sector -62 Noida UP 201309

Retd. Joint Director, NCERT, Delhi &

Hansraj College Delhi University Dr. Rajeev Prasad Academic Officer (Chemistry) NIOS Sector -62,

Dr. Vinod Kumar

Hansraj College

Delhi University

Delhi - 110 007

Associate Prof., Chemistry

Hansraj College Delhi - 110 007

Dr. K.C. Trikha

New Delhi

Reader, Chemistry

Dr. Sulekh Chandra

Delhi University, Delhi

Dr. Vinod Kumar

Associate Prof., Chemistry

Zakir Husain Delhi College

Associate Prof., Chemistry

ARSD, college, Dhaula Kuan

Prof. B.S. Saraswat

(School of Sciences)

IGNOU, Maidan Garhi

New Delhi - 110067

Dr. Vijay Sarda

New Delhi - 110002

Lecturer Chemistry

Dr. Vijay Sarda

Chairman's Message

Dear learner,

As the needs of the society in general, and some groups in particular, keep on changing with time, the methods and techniques required for fulfilling those aspirations also have to be modified accordingly. Education is an instrument of change. The right type of education at right time can bring about positivity in the outlook of society, attitudinal changes to face the new/fresh challenges and the courage to face difficult situations.

This can be very effectively achieved by regular periodic curriculum renewal. A static curriculum does not serve any purpose, as it does not cater to the current needs and aspirations of the individual and society.

For this purpose only, educationists from all over the country come together at regular intervals to deliberate on the issues of changes needed and required. As an outcome of such deliberations, the National Curriculum Framework (NCF 2005) came out, which spells out in detail the type of education desirable/needed at various levels of education - primary, elementary, secondary or senior secondary.

Keeping this framework and other national and societal concerns in mind, we have currently revised the curriculum of Chemistry course at Senior Secondary Level, as per the Common Core Curriculum developed by COBSE (Council of Boards of School Education) and NCERT (National Council for Educational Research and Training) making it current and need based. Textual material production is an integral and essential part of all NIOS programmes offered through open and distance learning system. Therefore, we have taken special care to make the learning material user friendly, interesting and attractive for you.

I would like to thank all the eminent persons involved in making this material interesting and relevant to your needs. I hope you will find it appealing and absorbing.

On behalf of National Institute of Open Schooling, I wish you all a bright and successful future.

(Dr. S. S. Jena) Chairman, NIOS

A Note From the Director

Dear Learner,

The Academic Department at the National Institute of Open Schooling tries to bring new programmes every now and then in accordance with your needs and requirements.

The Chemistry course at Senior secondary level has now been revised as per the Common Core Curriculum developed by COBSE (Council of Boards of School Education) and NCERT (National Council for Educational Research and Training) making it current and need based.

The National Curriculum Framework developed by the National Council for Educational Research and Training was kept as a reference point. Leading experts in the subject of the country were involved and with their active involvement, study materials based on the new curriculum have been updated. Old, outdated information has been removed and new, relevant things have been added.

I am happy to place this new revised study material in Chemistry in your hands. I hope you will find the new material that is now in your hands interesting and exciting. Any suggestions for further improvement are welcome.

Let me wish you all a happy and successful future.

(Dr. Kuldeep Agarwal) Director (Academic) National Institute of Open Schooling

A Word With You

Dear Learner,

Welcome to the Revised Chemistry Course of National Institute of Open Schooling based on the National Common Core Curriculum. This Course has three volumes I and II consist of theory portion and volume III is a practical manual.

The first book is in your hands. This book comprises one lesson of module 1 on Some Basic Concepts of Chemistry, three lessons of Module 2 on Atomic Structure and Chemical Bonding, four lessons of Module 3 on States of Matter, two lessons of Module 4 on Chemical Energetics and five lessons of module five on Chemical Dynamics.

In Module 1 you will learn about the various units used to calculate the number of atoms, molecules and ions involved in chemical reactions. Module 2 will enlighten you about what lies inside the atoms and the different types of chemical bonds through which atoms combine.

Module 3 deals with the various aspects of three states of matter viz, solid, liquid and gas. You will also learn about the properties of solutions and colloids. Module 4 deals with chemical reactions accompanied with energy changes and basic concepts like internal energy, enthalpy, entropy and spontaneity. Module 5 highlights on the Characteristics of Chemical Dynamics, catalysis interconversion of Chemical energy into electrical energy in electrochemistry, electrochemical cells and fuel cell.

As a policy decision to reduce content load at the term end examination(public examination), it has been decided that the lessons Periodic table and atomic properties, The Solid State, Spontaneity of Chemical Reactions, Chemical Equilibrium and Adsorption and Catalysis which are fundamental chapters in Senior Secondary Chemistry are for assessment through Tutor Marked Assignments(TMA) and the rest lessons upto module 5 are for assessment through Public Examination(PE) because these chapters are very critical for competitive examinations.

We hope you will enjoy the course and find it interesting.

Wishing you happy learning.

Yours

(Rajeev Prasad) Course Coordinator, Chemistry Email: aochem@nios.ac.in

How to use the Study Material

Your learning material has been developed by a team of Chemistry experts in open and distance learning. A consistent format has been developed for self-study. The following points will give you an idea on how to make the best use of the print material.

Title is an advance organisor and conveys an idea about the contents of the lesson. Reflect on it.

Introduction highlights the contents of the lesson and correlates it with your prior knowledge as well as the natural phenomena in operation in our immediate environment. Read it thoroughly.



Objectives relate the contents to your desired achievements after you have learnt the lesson. Remember these.

Content of the lesson has been divided into sections and sub-sections depending on thematic unity of concepts. Read the text carefully and make notes on the side margin of the page. After completing each section, answer intext questions and solve numerical problems yourself. This will give you an opportunity to check your understanding. You should continue reading a section till such time that you gain mastery over it.

At some places you will find some text in **italics and bold.** This indicates that it is important. You must learn them.

Solved Examples will help you to understand the concepts and fix your ideas. In fact, problem solving is an integral part of training in Chemistry. Do them yourself and note the main concept being taught through a particular example.



Activities are simple experiments which you can perform at your home or work place using readily available (low cost) materials. These will help you to understand physics by doing. Do them yourself and correlate your findings with your observations.



Intext questions are based on the concepts discussed in every section. Answer these questions yourself in the space given below the question and then check your answers with the model answers given at the end of the lesson. This will help you to judge your progress. If you are not satisfied with the quality and authenticity of your answers, turn the pages back and study the section again.



What have you learnt is essentially summary of the learning points for quick recapitulation. You may like to add more points in this list.



Terminal exercises in the form of short, long and numerical questions will help you to develop a perspective of the subject, if you answer these meticulously. Discuss your responses with your peers or counsellors.



Answers to intext questions : These will help you to know how correctly you have answered the intext questions.



Audio: For understanding difficult or abstract concepts, audio programmes are available on certain content areas. You may listen to these on FM Gyanvani,Mukt Vidya Vani or may buy the CDs from Priced Publication Unit, NIOS

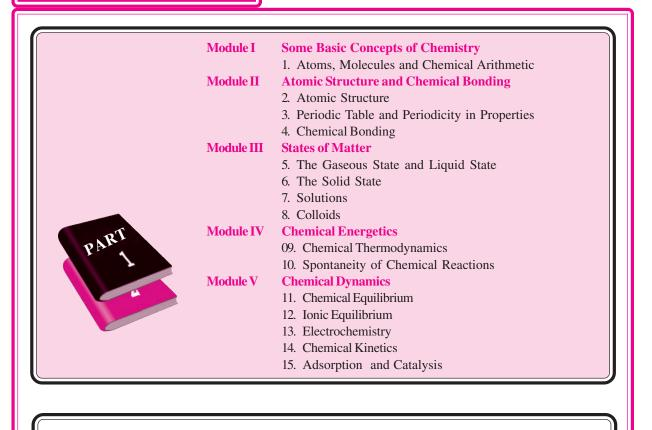


Video: Video programmes on certain elements related to your subject have been made to clarify certain concepts. You may watch these at your study center or may purchase these CDs from Priced Publication Unit, NIOS.

These are few selected websites that you can access for extended learning.

Studying at a distance requires self-motivation, self-discipline and self-regulation. Therefore you must develop regular study habit. Drawing a daily schedule will help you in this endeavour. You should earmark a well-ventilated and well-lighted space in your home for your study.

Course Overview



Mod	ule VI	Chemistry of Elements
		16. Occurrence and Extraction of Metals
		17. Hydrogen and s-Block Elements
		18. General Characteristics of the p-block Elements
		19. p-block Elements and their Compounds – I
		20. p-block Elements and their Compounds - II
		21. d-Block and f-Block Elements
RT		22. Coordination Compounds
Y Mod	ule VII	Chemistry of Organic Compounds
		23. Nomenclature and General Principles
		24. Hydrocarbons
		25. Compounds of Carbon Containing Halogens
		(Haloalkanes and Haloarenes)
		26. Alcohols, Phenols and Ethers
		27. Aldehydes, Ketones and Carboxylic Acids
		28. Compounds of Carbon Containing Nitrogen
		29. Biomolecules
Mod	ule VIII	5 5 5
		30. Drugs and Medicines
		31. Soaps, Detergents and Polymers
		32. Environmental Chemistry

Contents

Chemistry in the Service of Humanity From Vedic Period to Modern India

	Module and Lessons	Page No.	Mode of Assessment TMA/PE
Module	e I: Some Basic Concepts of Chemistry		
1.	Atoms, Molecules and Chemical Arithmetic	1	PE
Module	II: Atomic Structure and Chemical Bonding		
2.	Atomic Structure	45	PE
3.	Periodic Table and Periodicity in Properties	76	TMA
4.	Chemical Bonding	96	PE
Module III: States of Matter			
5.	The Gaseous and Liquid State	135	PE
6.	The Solid State	175	TMA
7.	Solutions	207	PE
8.	Colloids	231	PE
Module IV: Chemical Energetics			
9.	Chemical Thermodynamics	251	PE
10.	Spontaneity of Chemical Reactions	276	TMA
Module V: Chemical Dynamics			
11.	Chemical Equilibrium	291	TMA
12.	Ionic Equilibrium	320	PE
13.	Electrochemistry	353	PE
14.	Chemical Kinetics	394	PE
15.	Adsorption and Catalysis	417	TMA
	Curriculum	433	
	Feedback Form	447	
TMA:	Tutor Marked Assignments		

PE : Public Examination

(i)-(iv)

CHEMISTRY IN THE SERVICE OF HUMANITY FROM VEDIC PERIOD TO MODERN INDIA

There can be no progress in science without chemistry. Chemical research is changing in a big way. Chemistry is no longer making a few compounds and studying their properties. We now design new materials with the properties that are desired by us. Some of the important problems faced by humanity can eventually be solved by the use of chemistry. There are many areas in chemistry related to biology as well as to advanced materials that constitute major directors of chemical research today.

India in its history of chemical research has a number of chemists who have enriched the field with their contributions. They are not only the inspiration for the younger generations, but also the founders of the field of chemistry, and its research in India.

During Vedic period, Yajurveda clearly states that Gold, silver, Copper, Tin, Lead and Iron were known to the vedic people. These materials were of use in society. Agriculture, use of plant products and their growth necessitated the use of these metals. Lot of natural principles that have now been liked to the Ideas of chemistry were adapted by vedic people. This is very clearly reflected in Mahabharata and Arthashatra of Kautilya.

Kautilya's Arthashatra is a treasure of knowledge discussing about mines, metals, precious articles like gems, rubys, pearls etc. A detailed description of mines and factories that deal elaborately with occurrence, nature and purification of substances have been discussed in detail. It is stated that in all ores, heaviness of the is indication of the metal content. This modern chemistry that state that the 'greater the density of the ore, greater is the metal content'.

Arthashastra also describes the qualities of Gold and silver. Gold which is of the colour of lotus filament, soft, lustrous and not producing any type of sound is stated to be the best. The reddish yellow coloured metal is of medium quality and the red coloured one is the lowest quality.

This indicates that the colour is taken as a measure of the **purity or quality.** As the red colour increases, the **copper content** increases. Similarly, Gold contaminated with **lead** gives **brittleness** to the metal and this material was used to mould on wooden anvils.

Intellectuals of the society tried to identify and use different plants and other materials as medicines for curing diseases and for longevity, of the society which they called as **Rasayana**. The word **Rasayana** has been used as a synonym for chemistry in Sanskrit and other Indian languages.

Metal and medicinal plant combinations and preparations started with Nagarjuna, the great alchemist of India and the founder of Rasasastra and wrote number of books. 8th century-16th century was the period where Rasa sastra classics were written by many saints or alchemists. Among them Vagbhata, Nityanatha, Manthana Bhairava, SomaDeva, Yasodhara, Chakrapani, Basavaraju etc., were well known. Modern chemistry research can utilize the ancient principles of **Yantras, Medicinal plants, Metallic, their combinations, and their formulations** mentioned in **Rasendra Mangalam and Rasarnava** of Nagarjuna, **Ashtanga Hridayam, Rasaratna Samucchayam** of Vagbhata, **Chakradatta** of Chakrapani, **Ananda Kanda** of Manthana Bhairava, **Rasa Ratnakaram** of Nityanatha, **Rasendra Chudamani** of Soma Deva, **Rasa Hridaya Tantra** of Govinda Bikshu, **Rasa Prakasa Sudhakara** of Yasodhara , **Madhava Nidana** of Madhavakar, **Sarangadhara Samhita** of Sarangadhara Mishra **BhavaPrakasa** of Bhava Mishra and **Basavarajeeyam** of Basavaraju.

These Yantras have contributed very much during alchemy period in metallic chemistry in understanding the nature of **impurities in metals, minerals and liquids used as perfumes; in beverages.** These yantras are also used to make **ksharas, the alkalis of modern chemistry and Dyes from Plant sources**.

Modern Chemistry is enriched by our Esteemed Chemists. Some of the prominent ones are:

Prafulla Chandra Ray is another name that is etched indelibly in the history of chemistry. He was a great visionary who set up the first chemical factory in India which later became the Bengal Chemical and Pharmaceutical Works Ltd., Prafulla Chandra was born on 2 August, 1861 in Rarali-Katripura, a village in the district of Khalna which is now in Bangladesh. His early education took place in the village school. Later he studied in schools in Kolkata and the Presidency College.

His publications on mercurous nitrite and its derivatives brought him recognition from all over the world. He inspired a generation of young chemists in India thereby building up an Indian school of chemistry. Famous Indian scientists Meghnad Saha and Shanti Swarup Bhatnagar were among his students.

Prafulla Chandra Ray believed that the progress of India could be achieved only by industrialization. He was a scientist as well as an entrepreneur and is considered as the father of Indian pharmaceutical industry.

Shanti Swarup Bhatnagar was born on 21St February 1894 in Bhera in the district of Shapur in Punjab (now in Pakistan). He obtained a DSc degree from the University of London where he studied the surface tension of oils.

Bhatnagar was conferred with the Order of British Empire, or the Knighthood, by the British Government in 1941. He was made Knight Bachelor in 1943 and he was elected as the Fellow of the Royal Society. As India attained Independence, Bhatnagar strived to provide the necessary scientific assistance to the then fledgling industries through the CSIR laboratories. He received Padma Vibhushan in 1954 from the Government of India.

Shanti Swarup Bhatnagar played a significant role in building the post-independence science and technology infrastructure and in the formation of India's science policies. Today he is remembered by SS Bhatnagar Award, the prestigeous award named after him and given by the CSIR for

excellent achievement in The award is different fields of science. often termed as the Indian Nobel Prize.

Dr. C. N. R. Rao. Prof. Chintamani Nagesha Ramachandra Rao has inspired a generation of chemists in the country. In 1967 he was awarded the Marlow Medal by the Faraday Society of Englnd for outstanding contribution in Physical chemistry by a young scientist. In 1968 he received the SS Bhatnagar Prize in Chemical Sciences given by the Council of Scientific and Industrial Research, New Delhi. Rao rejoined Indian Institute of Science in late 1976 and began a new department on Solid State and Statistical Chemistry. His passion is nanotechnology, especially nanomaterials consisting of carbon molecules.

Har Govind Khorana. He was a chemist turned biochemist and is known as the first scientist to synthesize oligonucleotides, the chain of nucleotide, outside an organism. Today oligonucleotides are indispensable tools in biochemisitry, helping scientists to understand the mechanism of protein synthesis, genetic information transfer and other mechanisms of life. Khorana has won many awards and honours for his achievements among which are Padma Bhushan, Membership of National Academy of Sciences, USA and the Fellowship of the American Association for the Advancement of Science.

Another chemist who has attained immortality by his contribution to chemistry is **Yellapragada Subbarow**. Born in a remote village of Andhra Pradesh, Subbarow travelled to USA to continue his studies While studying there, he devised a technique for the estimation of proteins in solutions. The procedure is still being adopted by chemists all over the world, though in a modified form, for the detection and measuring of proteins. Called Friske-Subbarow method, it is one of the longstanding chemical techniques that is followed world over.

An India-born structural biologist **Dr. Ramakrishnan** whose quest for scientific excellence took him from undergraduate schools in India to graduate and post-doc studies in US and research in UK was jointly awarded the Nobel Prize in Chemistry for work on proteins that control life.

The Swedish Nobel Committee awarded the Prize to Dr Ramakrishnan, who is currently affiliated with the MRC Laboratory of Molecular Biology in Cambridge, UK, for his work on protein-producing ribosomes, and its translation of DNA information into life.

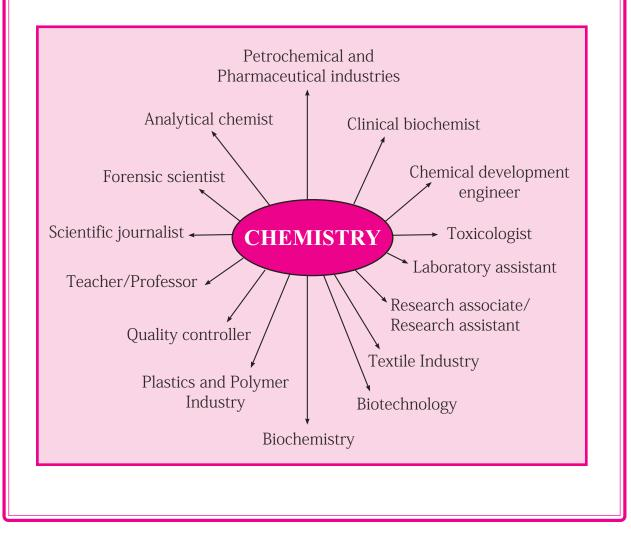
The Saga of Indian chemists is continuing. As the scene changes from individuals to team work, Indian chemists have time and again proven their prowess by developing alternative routes of synthesis of essential drugs to help the health services in the country. The effort has also spawned a vibrant drugs and pharmaceutical industry in the country are other areas where Indian chemists have contributed their efforts. There have been so many changes and the future is exciting. There are number of scientists working in various Universities, Indian Institutes of Technologies, Indian Institute of Science and CSIR.

Yet, the challenges of Chemistry are unending and our journey continues.

CAREER OPPORTUNITIES AFTER STUDYING CHEMISTRY

Chemical sciences (Chemistry) offer access to a wide range of careers. Chemistry is the study of substances, their makeup and applications. In fact it is the study of all materials and is vital to every aspect of our lives. Organic Chemistry, Inorganic Chemistry, Analytical chemistry and Biochemistry are the main branches of chemistry. The career options in chemistry are practically endless! However, employment options depend on how far the education, training and experience taken. A chemistry or biochemistry degree can lead to career paths in professions such as medicine, pharmacology, agriculture, chemical engineering, forensic science, etc.

Some of the Important career opportunities after studying chemistry at senior secondary level is as



MODULE - I

SOME BASIC CONCEPTS OF CHEMISTRY

1. Atoms, Molecules and Chemical Arithmetic



NATIONAL INSTITUTE OF OPEN SCHOOLING ACADEMIC DEPARTMENT

SENIOR SECONDARY CHEMISTRY CURRICULUM

RATIONALE

According to present scheme of school education at Senior Secondary stage, chemistry emerges out as a separate discipline. It is this stage where major emphasis is to be laid on providing suitable conceptual foundation. The present Senior secondary level Chemistry (313) course at NIOS has now been revised as per the Common Core Curriculum developed by COBSE (Council of Boards of School Education) and NCERT (National Council for Educational Research and Training) making it current and need based.

The present chemistry course has been developed basically around the themes: Why do chemical reactions occur? What is the quantitative relationship among reacting constituents in a chemical reaction? How far and how fast will a chemical reaction proceed under a given set of conditions? Can we predict whether a chemical reaction will occur or not? What is the relation between the structure of a chemical substance and its functions/properties? In what way is a chemical reaction relevant for getting new types of substances and materials for daily life and chemical industries?

Some interdisciplinary aspects have also been provided to make the course more meaningful and functional.

OBJECTIVES OF THE COURSE

It is expected that a learner will be able to:

- *understand* the principles, theories and laws of chemistry responsible for various chemical processes/ reactions,
- *realise* the role of chemistry in production of many elements (metals/non-metals) and compounds useful in industries and daily life,
- appreciate the chemical nature of inorganic and organic substances around him/her,
- *choose* various vocational, professional and applied courses of his/her choice based on knowledge of chemistry gained.

Apart from this, the present course also aims at developing the following capacity in the learner:

- *perform* chemical calculations to know about the chemical reactions and chemical compounds,
- explain chemical reactions, concepts and phenomenon,
- *develop* awareness about uses and abuses of chemical substances,
- *develop* skills arranging/setting apparatus, handling apparatus and chemicals properly, and
- *analyse* and synthesise simple compounds.

SPECIAL FEATURES OF THE COURSE

The academic standard of the present chemistry course in comparable with the chemistry course of any State Education Board or Central Board of Secondary Education, New Delhi. The rationale behind the course is that every lesson has a role to play in understanding the holistic view of chemistry.

The present course provides eight modules and a laboratory manual. A student appearing for senior secondary examination is expected to offer all the eight modules and practicals.

COURSE STRUCTURE

The Revised Chemistry Course has three parts, I and II consist of theory portion and part III is a practical manual. Part I and II of theory portion has eight modules. Part-I consists of five modules namely as : Some basic concepts of chemistry, Atomic Structure and Chemical Bonding, States of matter, Chemical Energetics, and Chemical Dynamics. Part-II consists of three modules namely: Chemistry of Elements, Chemistry of Organic Compounds, and Chemistry in Everyday Life. Each module is further divided into different lessons.

The number of modules, marks allotted to each module and suggested study hours is as follows:

Module	Marks Allotted	Study Hours
1. Atoms Molecules and Chemical Arithmetic	4	13
2. Atomic Structure and Chemical Bonding	10	30
3. States of Matter	8	28
4. Chemical Energetics	6	23
5. Chemical Dynamics	12	36
6. Chemistry of Elements	18	60
7. Chemistry of Organic Compounds	18	60
8. Chemistry in Everyday Life	04	20
Total	80	270

COURSE DESCRIPTION

MODULE 1: SOME BASIC CONCEPTS OF CHEMISTRY Time: 13 Hrs Marks: 04

Lesson 1: Atoms, Molecules and Chemical Arithmatics (Time allocation: 13 Hrs)

- Importance and scope of chemistry
- Historical approach to particulate nature of matter.
- A simple idea of basic SI units
- Laws of chemical combination
- Dalton's atomic theory: Concept of elements, atoms and molecules
- Mole Concept
- Counting and weighing of atoms and molecules
- Avogadro constant
- Molar quantities
- Atomic and molecular masses.
- Chemical formula and percentage composition
- Empirical and molecular formulae

- Mole, mass, volume relationship in chemical reactions
- Stoichiometry and calculations based on stoichiometry.
- Limiting reagent concept and percentage yield

MODULE 2: ATOMIC STRUCTURE AND CHEMICAL BONDING Time : 30 Hrs Marks:10

Lesson 2 Atomic Structure (Time allocation: 12 Hrs)

- Fundamental particles of an atom: electron, proton and neutron
- Rutherford's nuclear model
- Atomic number and mass number
- Isotopes and isobars
- Line spectrum of H atom
- Bohr model (no derivation)
- Wave particle duality and de Broglie relationship
- Heisenberg's uncertainty principle.
- The wave mechanical model orbitals
- Quantum numbers

CHEMISTRY

- Types of orbitals (s, p, d,f): Shapes of s, p and d orbitals
- Aufbau principle electron configuration of atoms
- Pauli's exclusion principle
- Hund's rule
- Stability of completely filled and half- filled orbitals

Lesson 3: Periodic Table and Periodicity in Properties (Time allocation: 6 Hrs)

- Early attempts at classification of elements
- Long form of periodic table.
- IUPAC Nomenclature of elements with atomic numbers>100
- Variation in atomic properties (size: atomic and ionic radii, ionization enthalpy, electron gain enthalpy, valency and electronegativity)

Lesson 4: Chemical Bonding (Time allocation: 12 Hrs)

- Why do atoms combine? (potential energy diagram)
- Types of bonds and their characteristics (ionic and covalent, hydrogen bonding), Born Haber Cycle.
- Bond parameters- bond order, bond length, bond angle, bond enthalpy
- Bond polarity, dipole moment, covalent character of ionic bond.
- Resonance.
- Shapes of molecules: VSEPR theory (upto 6 electron pairs only)
- Valence Bond Theory(VBT)
- Hybridization of atomic orbitals
- Multiple bonds (s and p bonds)
- M.O. Theory: Homonuclear diatomic molecules(H₂,O₂, F₂,C₂)

MODULE 3: STATES OF MATTER (Time : 28 Hrs) Marks: 08

Lesson 5 Gaseous and Liquid States (Time allocation: 10 Hrs)

- The three states of matter
- Intermolecular interaction and its types
- General behaviour of gases: the gas laws
- Ideal gas equation
- Dalton's law of partial pressure
- Kinetic molecular theory of gases (no derivation)
- Kinetic energy and U_{rms}
- Graham's law of diffusion
- Real gases deviation from ideal gas behaviour
- Vander Waals' equation
- Liquefaction of gases
- Critical constants
- Properties of Liquids
- Vapour pressure
- Surface tension
- Viscosity (Only qualitative idea, no mathematical derivation)
- Gay-Lussac's law of combining volumes

Lesson 6: The Solid State

- Nature of solid state
- Classification of solids: amorphous and crystalline
- Classification of crystalline solids
- Two dimensional lattice and unit cells
- Packing in crystals
- Unit Cells and their types
- Packing efficiency: Packing Efficiency of Body Centred Cubic Lattice, Packing Efficiency of ccp and hcp Lattices

⁽Time allocation: 8 Hrs)

- Calculation of density of unit cell
- Structure of simple ionic compounds
- Electrical and magnetic properties of solids
- Band theory of metals ,conductors, semiconductors(n-and p-type semiconductors)
- Imperfection in solids (Frenkel and Schottky defects)

Lesson 7: Solutions

(Time allocation: 5 Hrs)

- Components of a solution
- Concentration of solution: different modes of expression
- Types of solutions
- Solubility of gases in liquids
- Raoult's law
- Ideal and non-ideal solutions
- Colligative properties of solutions
- Abnormal molecular mass: van't Hoff factor

Lesson 8: Colloids (Time allocation: 5 Hrs)

- The colloidal solution
- True solution, colloidal solution and suspension
- Classification of colloids
- Preparation and properties of colloidal solutions
- Coagulation: Hardy Schultz Rule
- Application of colloids
- Emulsions and Gels
- Elementary idea of Nano materials

MODULE 4: CHEMICAL ENERGETICS (Time : 23 Hrs) Marks: 06

Lesson 9 Chemical Thermodynamics (Time allocation: 13 Hrs)

• System and surroundings

- Types of system
- Types of processes
- Properties of a system
- Standard state of a substance
- Exothermic and endothermic reactions
- Thermochemical equations
- First law of thermodynamics
- Concepts of internal energy and enthalpy change.
- Heat and work
- Standard enthalpy of reactions
- Enthalpy changes during physical(fusion, vaporization, sublimation, and solution) and chemical processes(atomization, ionization)
- Hess's law and its application
- Bond enthalpy.

Lesson 10: Spontaneity of Chemical Reactions (Time allocation: 10 Hrs)

- Spontaneous and non-spontaneous processes
- Concept of entropy, entropy change and spontaneity
- 2nd law of thermodynamics
- Gibbs energy change and spontaneity of a chemical reaction
- Gibb's energy change and equilibrium constant
- 3rd law of thermodynamics and absolute entropy

MODULE 5: CHEMICAL DYNAMICS (Time : 36 Hrs) Marks: 12

Lesson 11 Chemical Equilibrium (Time allocation: 8 Hrs)

- Static and dynamic equilibrium
- Reversible and irreversible reactions

- Equilibrium in physical and chemical processes
- Equilibrium in homogeneous and heterogeneous systems
- Law of mass action and equilibrium constants
- Relationship between K_c and K_p
- Characteristics of equilibrium constants
- Factors affecting equilibrium state: Le Chatelier's principle

Lesson 12: Ionic Equilibrium (Time allocation: 10 Hrs)

- General concepts of acids and bases
- Ionization constants of weak acids and bases
- Strong and weak electrolytes, Ionization of Weak Electrolytes.
- Ionization of water
- Concept of pH
- Salt hydrolysis
- Buffer solutions
- Henderson's equation
- Solubility product(K_{sp}) and its applications
- Common ion effect

Lesson 13: Electrochemistry (Time allocation: 7 Hrs)

- Oxidation and reduction (electron transfer concept)
- Oxidation number
- Balancing of redox reaction by oxidation number and ion electron methods
- Electrochemical cells
- Electrolytic conduction (conductance, conductivity, molar conductivity, effect of dilution, Kohlrausch law)
- Faraday's Laws of Electrolysis, Products of Electrolysis

- Dry cells, electrolytic cells and Galvanic cells; lead accumulator, EMF of a cell, standard electrode potential,
- Electrochemical series and its application
- Nernst equation and its application to chemical cells
- Relationship between E.M.F. and Gibbs free energy change
- Batteries and fuel cells
- corrosion

Lesson 14: Chemical Kinetics (Time allocation: 6 Hrs)

- Rate of reaction: average and instantaneous
- Factors affecting rate of reaction
- Rate law and specific rate constant
- Order and molecularity of a reaction
- Zero order reaction, integrated rate equation for a zero order reaction.
- First order reaction
- Half life period
- Effect of temperature on reaction rate
- Collision theory

Lesson 15: Adsorption and Catalysis (Time allocation: 5 Hrs)

- Adsorption-Physical and Chemical
- Adsorption Isotherms (Freundlich and Langmuir)
- Catalysis-Homogenous and Heterogeneous
- Activation energy

MODULE 6: CHEMISTRY OF ELEMENTS (Time : 60 Hrs) Marks: 18

Lesson 16: Occurrence And Extraction of Metals (Time allocation: 6 Hrs)

• Occurrence of metals

- Important ores of some common elements : Na, Al, Sn, Pb, Ti, Fe, Cu, Ag and Zn
- Mineral Wealth of India
- Principles of extraction of Aluminium, Copper, Zinc and Iron from their ores.

Lesson 17: Hydrogen and s-Block Elements (Time allocation: 10 Hrs)

- History and Occurrence of Hydrogen
- Position of Hydrogen in periodic table
- Isotopes of Hydrogen
- Hydrides
- Uses of Hydrogen
- Hydrogen Economy (Hydrogen as a fuel)
- Water; structure and aggregation of water; Heavy water.
- Hydrogen Peroxide
- Group I Alkali metals
- Electronic configuration trends in atomic and physical properties
- Some general characteristics of group I elements,
- Occurrence and uses of the alkali metals,
- Diagonal Relationship between Lithium and Magnesium,
- Preparation and Properties of Some Important Compounds: Sodium carbonate, sodium chloride, sodium hydroxide and sodium hydrogencarbonate
- Biological importance of sodium and potassium
- Reactivity, electrode potential, Reaction with oxygen, hydrogen, halogens and water; Solubility and thermal stability of their oxo salts.

Lesson 18: General Characteristics of the p-block Elements (Time allocation: 6 Hrs)

- General Introduction to P- Block Elements
- Occurrence in nature and electronic configuration

- Physical and chemical properties
- Inert pair effect
- Anomalous properties of first element

Lesson 19: p-block elements and their Compounds-I (Time allocation: 10 Hrs)

- General Introduction to p-block Elements
- p-block elements of group 13 and 14.
- Boron family-borax, boric acid, boron hydrides, halides.
- Carbon family-allotropes (graphite, diamond, elementary idea of fulleren)
- Oxides, carbides, halides
- Nitrogen family-Ammonia, Nitric acid, fertilizers(N&P)
- Fixation of nitrogen: industrial and biological
- Nitrogenous and phosphatic fertilizers

Lesson 20: p-Block Elements and their Compounds-II (Time allocation: 8 Hrs)

- Oxygen family-oxides, acidic, basic and amphoteric, Ozone (Oxidizing Properties)
- Halogens-Hydrides, oxides and oxoacids of chlorine.
- Bleaching powder-preparation and properties,
- Interhalogen compounds.
- Noble gases-compounds of xenon: xenon fluorides, oxides (preparation, structure)

Lesson 21: d-block and f-block Elements (Time allocation: 12 Hrs)

- Electronic configuration
- General trends in the Chemistry of first row transition elements
- Properties-metallic character, oxidation state, ionic radii, catalytic properties, coloured ions, complex formation, magnetic properties, interstitial compounds, alloy formation.

- Preparation, properties and applications of some important compounds: KMnO₄, K₂Cr₂O₇
- f-Block elements- electronic configuration, properties and lanthanide contraction
- Occurrence
- Lanthanoids : oxidation states
- Actinoids : electronic configuration oxidation states and comparison with lanthanides

Lesson 22: Coordination Compounds (Time allocation: 8 Hrs)

- Werner's theory
- Nomenclature
- Bonding-V.B. Approach
- CFT (Colour and magnetic properties)
- Structural and stereoisomerism
- Importance of coordination compounds

MODULE 7: CHEMISTRY OF ORGANIC COMPOUNDS

(Time : 60 Hrs)

Marks: 18

Lesson 23: Nomenclature and General Principles (Time allocation: 10 Hrs)

- Rules of IUPAC Nomenclature
- Types of bond fission
- Types of reactions: substitution, addition, elimination, oxidation/reduction (electrophilic and nucleophillic)
- Electron displacement in a covalent bond: inductive effect, electromeric effect, resonance and hyperconjugation, and steric effect
- Isomerism–structural and stereoisomerism isomerism
- Assigning absolute configuration (R-S and D-L) to a chiral centre

- Qualitative analysis of organic Compounds
- Quantitative analysis of organic Compounds

Lesson 24: Hydrocarbons

(Time allocation: 10 Hrs)

- Definition and types of hydrocarbons (Alkane,
- Alkene, Alkyne, Arene)
- IUPAC Nomenclature
- Preparation and properties of hydrocarbons
- Physical properties of hydrocarbons
- Chemical properties of hydrocarbons (addition, substitution, elimination, oxidation)
- Conformation (ethane only)
- Stability of carbocations
- Carcinogenicity and Toxicity

Lesson 25: Compounds of Carbon Containing Halogens (Haloalkanes and Haloarenes) (Time allocation: 8 Hrs)

- IUPAC Nomenclature of halogen compounds
- Preparation of haloalkanes and haloarenes
- Physical and chemical properties and uses

Lesson 26: Alcohol, Phenols and Ethers (Time allocation: 7 Hrs)

- Classification
- IUPAC Nomenclature
- Methods of preparation
- Physical and Chemical properties

Lesson 27: Aldehydes, Ketones and Carboxylic acids. (Time allocation: 9 Hrs)

- Carboxylic Acids and acid derivatives
- IUPAC Nomenclature
- Preparation and Properties
- Interconversion of acid derivatives

Lesson 28: Compounds of Carbon Containing Nitrogen (Time allocation: 8 Hrs)

- Nitro compounds amines
- Classification of amines
- IUPAC nomenclature
- Preparation and properties

Lesson 29: Biomolecules

(Time allocation: 8 Hrs)

- Difference between DNA and RNA
- Biomolecules in biological systems.
- Structures of proteins, lipids and carbohydrates
- Vitamins and enzymes
- Hormones (classification & functions)

MODULE 8: CHEMISTRY IN EVERYDAY LIFE

(Time: 20 Hrs)

Marks: 04

Lesson 30: Drugs and Medicines (Time allocation: 4 Hrs)

- Distinction between drugs and medicines
- Classification
- Analgesics, tranquilizers, antiseptics, disinfectants, antimicrobials, anti fertility drugs, antibiotics, antacids, antihistamines
- Elementary idea of antioxidants, Chemicals in foods Preservatives and Artificial sweetening agents, Artificial Sweetening agents,

Lesson 31: Soaps, Detergents and Polymers (Time allocation: 10 Hrs)

- Cleansing agents soaps and detergents
- Cleansing action of soap and detergents.

- Classification of Polymers Natural and synthetic
- Methods of Polymerization (addition and condensation), copolymerization.
- Some important polymers: natural and synthetic like polythene, nylon 66, polyesters, bakelite, rubber.
- Biopolymers Biodegradable and nonbiodegradable polymers.

Lesson 32: Environmental Chemistry (Time allocation: 6 Hrs)

- Environmental concerns
- Pollutants
- Air Pollution
- Air pollutants
- Photochemical Smog
- Acid Rain
- Green house effect
- Global warming
- Depletion of ozone layer
- Control of Air Pollution
- Water Pollution
- Water pollutants
- Biological oxygen demand
- Prevention of water pollution
- Soil Pollution
- Green chemistry as an alternative tool for reducing pollution,
- Achievement of Green chemistry
- Strategies to control environmental pollutions

CURRICULUM FOR PRACTICAL WORK IN CHEMISTRY

Objectives of the present course in practical work are as follows:

- 1. To develop and inculcate laboratory skills and techniques
- 2. To enable the student to understand the basic chemical concepts.
- 3. To develop basic competence of analysing and synthesising chemical compounds and mixtures.

To meet these objectives three different types of laboratory experiments are provided in the present practical course.

- 1. Experiment for developing laboratory skills/ techniques
- 2. Concept based experiments
- 3. Traditional experiments (for analysing and synthesising chemicals)
- A. Introduction
- B. General Safety Measures
- C. List of Experiments
- 1. Basic Laboratory Techniques
 - Acquaintance with chemistry laboratory and basic laboratory techniques (cutting, bending and boring of glass tubes, sealing of apparatus, filtration, distillation, crystallisation, preparation calibration, cleaning of glass apparatus and use of burner etc.)
 - (ii) Measurement of volume, length, mass and density.
- 2. Characterization of Chemical substances
 - (i) Determination of melting point of a solid organic compound of low melting point (below 100°C) by glass capillary tube

method (Paraffin oil may be used as bath).

- 3. Preparation of dilute solutions
 - Preparation of dilute solutions of known concentration of sulphuric acid, hydrochloric acid and nitric acid from their stock solution.
- 4. Experiment related to pH change
 - (a) Determination of pH of following substances by using a universal indicator solution or pH papers.

(i) Salt solution (ii) Acids and bases of different dilutions (iii) Vegetable and fuit juices

- (b) Study of pH change by common-ion effect in case of weak acids and weak bases by above method (specific examples of CH_3COOH and CH_3COONa ; and NH_4OH and NH_4Cl may be taken).
- 5. Surface Chemistry
 - (a) Preparation of lyophilic and lyophobic sol. Lyophilic sol - starch Lyophobic sol
 - aluminium hydroxide, ferric hydroxide.
- 6. Electrochemistry

Variation of cell potential in $Zn/Zn^{2+} \parallel Cu^{2+}/Cu$ with change in concentration of electrolytes

 $(CuSO_4 \text{ or } ZnSO_4)$ at room temperature.

7. Thermochemistry

Any one of the following experiments

(i) To determine the enthalpy of dissolution of copper sulpahte or potassium nitrate.

- (ii) To determine the enthalpy of neutralization of strong acid (HC1) with strong base (NaOH)
- 8. Chemical Equilibrium

Study of the shift in equilibrium of the reaction between ferric ions and thiocyanate ions by increasing/decreasing the concentration of these ions.

- 9. Chemical Kinetics
 - (a) Study of the effect of concentration on the rate of reaction between sodium thiosulphate and hydrochloric acid.
 - (b) Study of the effect of temperature on the rate of reaction between sodium thiosulphate and hydrochloric acid.
- 10. Preparation of Inorganic Compounds
 - (i) Preparation of double salt of ferrous ammonium sulphate or potash alum.
 - (ii) Preparation of potassium ferric oxalate.
- 11. Preparation of Organic Compounds

Preparation of any one of the following compounds

- (i) Acetanilide
- (ii) Iodoform.
- 12. Chromatography
 - (a) Separation of coloured substances by paper chromatography, and comparison of their Rf values for a mixture of red and blue ink or a black ink.

OR

(b) Separation of coloured substances by paper chromatography, and comparison of their Rf values for juice of a flower or grass. 13. Detection of Elements

Detection of nitrogen, sulphur, chlorine, bromine and iodine in an organic compound (combinations of halogens to be avoided). Not more than two of the above elements should be present in the given organic compound.

14. Characteristic Tests for cabohydrates; fats and proteins and their detection

Study of simple reactions of cabohydrates; fats and proteins. in pure form and detection of their presence in given food stuffs.

- 15. Volumetric Analysis (Quantitative analysis)
 - (a) preparation of solution of oxalic acid and ferrous ammouium sulphate of known molarity by weighing (non-evaluative). Use of chemical balance to be demonstrated.
 - (b) A study of acid-base titration (single titration only)
 - (i) To find out the Molarity of given NaOH solution by titrating against standard solution of oxalic acid. Both the solutions to be provided
 - (c) A study of redox titrations (single titration only)
 - (i) To find out the Molarity and strength of given potassium permanganate solution by titrating against M/50 Mohr's salt (Ferrous ammonium sulphate) solution. Both the solutions to be provided.
 - (ii) To find out the Molarity and strength of given potassium permanganate solution by titrating against M/10 oxalic acid solution. Both the solutions to be provided.

16. Qualitative Analysis

Elementary qualitative analysis of a salt involving detection of one cationic and one anionic species from the following groups. (Salts insoluble in hydrochloric acid excluded).

Cations:

Anions:

 $CO_3^{2-},S^{2-}, SO_3^{2-}, SO_4^{2-}, NO_2^{-}, NO_3^{-}, C1^{-}, Br^{-}, I^{-}, PO4^{3-}, C_2O_4^{2-}, CH_3COO^{-}$

17. Tests for the functional groups present in organic compounds

Test of functional groups present in given unknown organic compounds

- (i) Test of unsaturation
- (ii) Test for Carboxylic, phenolic, aldehydic and ketonic groups.

SCHEME OF PRACTICAL EXAMINATION

There will be a practical examination of 20 marks and 3 hours duration.

The distribution of marks is as follows.

	Experiments	Marks
1.	Salt Analysis	4
	(one cation + one anion)	
2.	Volumetric Analysis	6
	(i) write-up in which student may be asked	
	to write brief method, indicator, equation, end point.	2
	(ii) Set-up of experiment	2
	(iii) Results	2
3.	(i) Detection of elements in an organic compound	2
	(ii) Detection of functional group	2
	OR	
	Setting up of one experiment from experiments at serial number 2 to 10, 12 and 13. 4	
4.	Viva-voce	3
5.	Record book	3
	Total	20

SCHEME OF STUDY

The revised course in Chemistry provides you with package of learning opportunities which comprise of:

- Printed Self Learning Material (SLM) is in three parts i.e. Part-1, Part-2 and a laboratory manual.
- Supplementary Materials in the form of Audio and Video Programmes.
- Video tutorials in Chemistry available on the NIOS website (<u>www.nios.ac.in</u>) as well as YouTube.
- 30 Personal Contact Programme (PCP) sessions for theory part and 06 Personal Contact Programme (PCP) sessions for practicals at your study centre. Please contact your study centre for the PCP schedule or visit our NIOS website at <u>www.nios.ac.in</u>.
- Face-to-Face Personal Contact Programme (PCP) at your study centre, live Personal Contact Programmes (PCPs) through audio streaming are webcast on Mukta Vidya Vani, which can be accessed through NIOS website (<u>www.nios.ac.in</u>).

SCHEME OF EVALUATION

The learner will be assessed through Continuous and Comprehensive Evaluation (CCE) in the form of Tutor Marked Assignment (TMA) as well as Public Examination. The following table shows the details:

Mode of Evaluation	Syllabus/Contents	Duration	Weightage
Tutor Marked Assignment	All Contents assigned	Self Paced	20%
(TMA)	for TMA		
Public/Final Examination	All Contents assigned		
	for Public Examination	3 Hours	80%
	Practical Examination	3 Hours	

1

ATOMS, MOLECULES AND CHEMICAL ARITHMETIC

Chemistry is the study of matter and the changes it undergoes. Chemistry is often called the central science, because a basic knowledge of chemistry is essential for the study of biology, physics, geology, ecology, and many other subjects.

Although chemistry is an ancient science, its modern foundation was laid in the nineteenth century, when intellectual and technological advances enabled scientists to break down substances into ever smaller components and consequently to explain many of their physical and chemical characteristics.


Chemistry plays a pivotal role in many areas of science and technology e.g. in health, medicine, energy and environment, food, agriculture and new materials.

As you are aware, atoms and molecules are so small that we cannot see them with our naked eyes or even with the help of a microscope. Any sample of matter which can be studied consists of extremely large number of atoms or molecules. In chemical reactions, atoms or molecules combine with one another in a *definite number ratio*. Therefore, it would be pertinent if we could specify the total number of atoms or molecules in a given sample of a substance. We use many *number units* in our daily life. For example, we express the number of bananas or eggs in terms of 'dozen'. In chemistry we use a number unit called **mole** which is very large.

With the help of **mole concept** it is possible to take a desired number of atoms/ molecules by weighing. Now, in order to study chemical compounds and reactions in the laboratory, it is necessary to have adequate knowledge of the quantitative relationship among the amounts of the reacting substances that take part and

MODULE - 1

Some Basic Concepts of Chemistry



MODULE - 1

Some Basic Concepts of Chemistry



Atoms, Molecules and Chemical Arithmetic

products formed in the chemical reaction. This relationship is knows as stoichiometry. **Stoichiometry** (derived from the Greek *Stoicheion* = element and *metron* = measure) is the term we use to refer to all the quntatitative aspects of chemical compounds and reactions. In the present lesson, you will see how chemical formulae are determined and how chemical equations prove useful in predicting the proper amounts of the reactants that must be mixed to carry out a complete reaction. In other words we can take reactants for a reaction in such a way that none of the reacting substances is in excess. This aspect is very vital in chemistry and has wide application in industries.

OBJECTIVES

After reading this lesson you will be able to :

- explain the scope of chemistry;
- explain the atomic theory of matter;
- state the laws of chemical combinaton;
- explain Dalton's atomic theory;
- define the terms element, atoms and molecules.
- state the need of SI units;
- list base SI units;
- explain the relationship between mass and number of particles;
- define Avogadro's constant and state its significance;
- calculate the molar mass of different elements and compounds;
- define molar volume of gases at STP.
- define empirical and molecular formulae;
- differentiate between empirical and molecular formulae;
- calculate precentage by mass of an element in a compound and also work out empirical formula from the percentage composition;
- establish relationship between mole, mass and volume;
- calculate the amount of substances consumed or formed in a chemical reaction using a balanced equation and mole concept, and
- explain the role of limiting reagent in limiting the amount of the products formed.

1.1 SCOPE OF CHEMISTRY

Chemistry plays an important role in all aspects of our life. Let us discuss role of chemistry in some such areas.

1.1.1 Health and Medicine

Three major advances in this century have enabled us to prevent and treat diseases. Public health measures establishing sanitation systems to protect vast numbers of people from infectious diseases; surgery with anesthesia, enabling physicians to cure potentially fatal conditions, such as an inflamed appendix; and the introduction of vaccines and antibiotics that made it possible to prevent diseases spread by microbes. Gene therapy promises to be the fourth revolution in medicine. (A gene is the basic unit of inheritance.) Several thousand known conditions, including cystic fibrosis and hemophilia, are carried by inborn damage to a single gene. Many other ailments, such as cancer, heart disease, AIDS, and arthritis, result to an extent from impairment of one or more genes involved in the body's defenses. In gene therapy, a selected healthy gene is delivered to a patient's cell to cure or ease such disorders. To carry out such a procedure, a doctor must have a sound knowledge of the chemical properties of the molecular components involved.

Chemists in the pharmaceutical industry are researching potent drugs with few or no side effects to treat cancer, AIDS, and many other diseases as well as drugs to increase the number of successful organ transplants. On a broader scale, improved understanding of the mechanism of ageing will lead to a longer and healthier lifespan for the world's population.

11.2 Energy and the Environment

Energy is a by-product of many chemical processes, and as the demand for energy continues to increase, both in technologically advanced countries like the United States and in developing ones like India. Chemists are actively trying to find new energy sources. Currently the major sources of energy are fossil fuels (coal, petroleum, and natural gas). The estimated reserves of these fuels will last us another 50-100 years at the present rate of consumption, so it is urgent that we find alternatives.

Solar energy promises to be a viable source of energy for the future. Every year earth's surface receives about 10 times as much energy from sunlight as is contained in all of the known reserves of coal, oil, natural gas, and uranium combined. But much of this energy is "wasted" because it is reflected back into space. For the past thirty years, intense research efforts have shown that solar energy can be harnessed effectively in two ways. One is the conversion of

MODULE - 1

Some Basic Concepts of Chemistry



Notes

Some Basic Concepts of Chemistry

MODULE - 1



sunlight directly to electricity using devices called *photovoltaic cells*. The other is to use sunlight to obtain hydrogen from water. The hydrogen can then be fed into *a fuel cell* to generate electricity. Although our understanding of the scientific process of converting solar energy to electricity has advanced, the technology has not yet improved to the point where we can produce electricity on a large scale at an economically acceptable cost. By 2050, however, it has been predicted that solar energy will supply over 50 percent of our power needs.

Another potential source of energy is nuclear fission, but because of environmental concerns about the radioactive wastes from fission processes, the future of the nuclear industry is uncertain. Chemists can help to devise better ways to dispose of nuclear waste. Nuclear fusion, the process that occurs in the sun and other stars, generates huge amounts of energy without producing much dangerous radioactive waste. In another 50 years, nuclear fusion will likely be a significant source of energy.

Energy production and energy utilization are closely tied to the quality of our environment. A major disadvantage of burning fossil fuels is that they give off carbon dioxide, which is *a greenhouse gas* (that is, it promotes the heating of Earth's atmosphere), along with sulfur dioxide and nitrogen oxides, which result in acid rain and smog. Harnessing solar energy has no such detrimental effects on the environment. By using fuel-efficient automobiles and more effective catalytic converters, we should be able to drastically reduce harmful auto emissions and improve the air quality in areas with heavy traffic. In addition, electric cars, powered by durable, long-lasting batteries, should be more prevalent in the next century, and their use will help to minimize air pollution.

1.1.3 Materials and Technology

Chemical research and development in the twentieth century have provided us with new materials that have profoundly improved the quality of our lives and helped to advance technology in countless ways. A few examples are polymers (including rubber and nylon), ceramics (such as cookware), liquid crystals (like those in electronic displays), adhesives, and coatings (for example, latex paint).

What is in store for the near future? One likely possibility is room-temperature *superconductors*. Electricity is carried by copper cables, which are not perfect conductors. Consequently, about 20 percent of electrical energy is lost in the form of heat between the power station and our homes. This is a tremendous waste. Superconductors are materials that have no electrical resistance and can therefore conduct electricity with no energy loss.

1.1.4 Food and Agriculture

How can the world's rapidly increasing population be fed? In poor countries, agricultural activities occupy about 80 percent of the workforce and half of an average family budget is spent on foodstuffs. This is a tremendous drain on a nation's resources. The factors that affect agricultural production are the richness of the soil, insects and diseases that damage crops, and weeds that compete for nutrients. Besides irrigation, farmers rely on fertilizers and pesticides to increase crop yield.

1.2 PARTICULATE NATURE OF MATTER

Chemistry deals with study of structure and composition of matter. Since ancient time people have been wondering about nature of matter. Suppose we take a piece of rock and start breaking it into smaller and smaller particles can this process go on far ever resulting in smaller and smaller particles or would it come to stop when such particles are formed which can no longer to broken into still smaller particles? Many people including Greek philosophers Plato and Aristotle believed that matter is continuous and the process of subdivision of matter can go on.

On the other hand, many people believed that the process of subdivision of mater can be repeated only a limited number of times till such particles are obtained which cannot be further subdivided. They believed that mattr is composed of large number of very tiny particles and thus has particle naturew. The smallest indivisible particles of matter were given the name 'atom' from the Greek word "atoms" meaning 'indivisible'. It is generally agreed that the Greek philosopher Leucippus and his student Democritus were the first to propose this idea, about 440 B.C.. However, Maharshi Kanad had propounded the atomic concept of matter earlier (500 BC) and had named the smallest particle of matter as "PARMANU".

1.3 LAWS OF CHEMICAL COMBINATIONS

There was tremendous progress in Chemical Sciences after 18th century. It arose out of an interest in the nature of heat and the way things burn. Major progress was made through the careful use of *chemical balance* to determine the change in mass that occurs in chemical reactions. The great French Chemist Antoine Lavoisier used the balance to study chemical reactions. He heated mercury in a sealed flask that contained air. After several days, a red substance mercury (II) oxide was produced. The gas remaining in the flask was reduced in mass. The remaining gas was neither able to support combustion nor life. The remaining gas in the flask was identified as nitrogen. The gas which combined with mercury was oxygen. Further he carefully performed the experiment by

MODULE - 1

Some Basic Concepts of Chemistry



MODULE - 1

Some Basic Concepts of Chemistry



taking a weighed quantity of mercury (II) oxide. After strong heating, he found that mercury (II) oxide, red in colour, was decomposed into mercury and oxygen. He weighed both mercury and oxygen and found that their combined mass was equal to that of the mercury (II) oxide taken. Lavoisier finally came to the conclusion that *in every chemical reaction, total masses of all the reactants is equal to the masses of all the products*. This law is known as the **law of conservation of mass**.

There was rapid progress in science after chemists began accurate determination of masses of reactants and products. French chemist Claude Berthollet and Joseph Proust worked on the ratio (by mass) of two elements which combine to form a compound. Through a careful work, Proust demonstrated the fundamental law of definite or constant proportions in 1808. In a given chemical compound, the proportions by mass of the elements that compose it are fixed, independent of the origin of the compound or its mode of preparation.

In pure water, for instance, the ratio of mass of hydrogen to the mass of oxygen is always 1:8 irrespective of the source of water. In other words, pure water contains 11.11% of hydrogen and 88.89% of oxygen by mass whether water is obtained from well, river or from a pond. Thus, if 9.0 g of water are decomposed, 1.0 g of hydrogen and 8.0 g of oxygen are always obtained. Furthermore, if 3.0 g of hydrogen are mixed with 8.0 g of oxygen and the mixture is ignited, 9.0 g of water are formed and 2.0 g of hydrogen remains unreacted. Similarly sodium chloride contains 60.66% of chlorine and 39.34% of sodium by mass whether we obtained it from salt mines or by crytallising it from water of ocean or inland salt seas or synthesizing it from its elements sodium and chlorine. Of course, the key word in this sentence is 'pure'. Reproducible experimental results are highlights of scientific thoughts. In fact modern science is based on experimental findings. Reproducible results indirectly hint for a truth which is hidden. Scientists always worked for findings this truth and in this manner many theories and laws were discovered. This search for truth plays an important role in the development of science.

The Dalton's atomic theory not only explained the laws of conservations of mass and law of constant proportions but also predicted the new ones. He deduced **the law of multiple proportions** on the basis of his theory. The law states that **when two elements form more than one compound, the masses of one element in these compound for a fixed mass of the other element are in the ratio of small whole numbers**. For example, carbon and oxygen form two compounds: carbon monoxide and carbon dioxide. Carbon monoxide contains 1.3321 g of oxygen for each 1.0000 g of carbon, whereas carbon dioxide contains 2.6642 g of oxygen for 1.0000 g of carbon. In other words, carbon dioxide contains twice the mass of oxygen as is contained in carbon monoxide

 $(2.6642 \text{ g} = 2 \times 1.3321 \text{ g})$ for a given mass of carbon. Atomic theory explains this by saying that carbon dioxide contains twice as many oxygen atoms for a given number of carbon atoms as does carbon monoxide. The deduction of *law of multiple proportions* from atomic theory was important in convincing chemists of the validity of the theory.

1.4 DALTON'S ATOMIC THEORY

As we learnt earlier, Lavosier laid the experimental foundation of modern chemistry. But the British chemist John Dalton (1766–1844) provided the basic theory; all matter – whether element, compound, or mixture –is composed of small particles called atoms. The postulates, or basic assumptions of Dalton's theory are presented below in this section.

1.4.1 Postulates of Dalton's Atomic Theory

The English scientist John Dalton was by no means the first person to propose the existence of atoms, as we have seen in the previous section, such ideas date back to classical times. Dalton's major contribution was to arrange those ideas in proper order and give evidence for the existence of atoms. He showed that the mass relationship expressed by Lavoisier and Proust (in the form of law of conservation of mass and law of constant proportions) could be interpreted most suitably by postulating the existence of atoms of the various elements.

In 1803, Dalton published a new system of chemical philosophy in which the following statements comprise the atomic theory of matter:

- 1. Matter consists of indivisible atoms.
- 2. All the atoms of a given chemical element are identical in mass and in all other properties.
- 3. Different chemical elements have different kinds of atoms and in particular such atoms have different masses.
- 4. Atoms are indestructible and retain their identity in chemical reactions.
- 5. The formation of a compound from its elements occurs through the combination of atoms of unlike elements in small whole number ratio.

Dalton's fourth postulate is clearly related to the law of conservation of mass. Every atom of an element has a definite mass. Also in a chemical reaction there is rearrangement of atoms. Therefore after the reaction, mass of the product should remain the same. The fifth postulate is an attempt to explain the law of definite proportions. A compound is a type of matter containing the atoms of

MODULE - 1

Some Basic Concepts of Chemistry



Some Basic Concepts of Chemistry



two or more elements in small whole number ratio. Because the atoms have definite mass, the compound must have the elements in definite proportions by mass.

The Dalton's atomic theory not only explained the laws of conservations of mass and law of constant proportions but also predicted the new ones. He deduced **the law of multiple proportions** on the basis of his theory. The law states that **when two elements form more than one compound, the masses of one element in these compound for a fixed mass of the other element are in the ratio of small whole numbers**. For example, carbon and oxygen form two compounds: Carbon monoxide and carbon dioxide. Carbon monoxide contains 1.3321 g of oxygen for each 1.000g of carbon, whereas carbon dioxide contains 2.6642 g of oxygen for 1.0000 g of carbon. In other words, carbon dioxide contains twice the mass of oxygen as is contained in carbon monoxide (2.6642 $g = 2 \times 1.3321$ g) for a given mass of carbon. Atomic theory explains this by saying that carbon dioxide contains twice as many oxygen atoms for a given number of carbon atoms as does carbon monoxide. The deduction of *law of multiple proportions* from atomic theory was important in convincing chemists of the validity of the theory.

1.4.2 What is an Atom?

As you have just seen in the previous section that an atom is the smallest particle of an element that retains its (elements) chemical properties. An atom of one element is different in size and mass from the atoms of the other elements. These atoms were considered 'indivisible' by Indian and Greek 'Philosophers' in the beginning and the name 'atom' was given as mentioned earlier. Today, we know that atoms are not indivisible. They can be broken down into still smaller particles although they lose their chemical identity in this process. But inspite of all these developments atom still remains a **building block** of matter.

1.4.3 Molecules

A molecule is an aggregate of at least two atoms in a definite arrangement held together by chemical forces (also called chemical bonds). It is smallest particle of matter, an element or a compound, which can exist independently. A molecule may contain atoms of the same element or atoms of two or more elements joined in a fixed ratio, in accordance with the law of definite proportions stated. Thus, a molecule is not necessarily a compound, which, by definition, is made up of two or more elements. Hydrogen gas, for example, is a pure element, but it consists of molecules made up of two H atoms each. Water, on the other hand, is a molecular compound that contains hydrogen and

oxygen in a ratio of two H atoms and one O atom. Like atoms, molecules are electrically neutral.

The hydrogen molecule, symbolized as $H_{2,}$ is called *a diatomic molecule* because it *contains only two atoms*. Other elements that normally exist as diatomic molecules are nitrogen (N₂) and oxygen (O₂), as well as the Group 17 elements-fluorine (F₂), chlorine (Cl₂), bromine (Br₂), and iodine (I₂). Of course, a diatomic molecule can contain atoms of different elements. Examples are hydrogen chloride (HCl) and carbon monoxide (CO).

The vast majority of molecules contain more than two atoms. They can be atoms of the same element, as in ozone (O_3) , which is made up of three atoms of oxygen, or they can be combinations of two or more different elements. *Molecules containing more than two atoms* are called *polyatomic molecules*. Like ozone, water (H₂O) and ammonia (NH₃) are polyatomic molecules.

1.4.4 Elements

Substances can be either elements or compounds. An *element is a substance that cannot be separated into simpler substances by chemical means.* To date, 118 elements have been positively identified. Eighty-three of them occur naturally on Earth. The others have been created by scientists via nuclear processes.


For convenience, chemists use symbols of one or two, letters to represent the elements. The first letter of a symbol is *always* capitalized, but the following letter is not. For example, Co is the symbol for the element cobalt, whereas CO is the formula for the carbon monoxide molecule. Table 1.1 shows the names and symbols of some of the more common elements; a complete list of the elements and their symbols appears inside the front cover of this book. The symbols of some elements are derived from their Latin names for example, Au from *auram* (gold), Fe from *ferrurn*. (iron), and Na from *natrium* (sodium) while most of them come from their English names.

Name	Symbol	Name	Symbol
Fluorine	F	Oxygen	0
Gold	Au	Phosphorus	Р
Hydrogen	Н	Platinum	Pt
Iodine	Ι	Potassium	Κ
Iron	Fe	Silicon	Si
	Gold Hydrogen Iodine	GoldAuHydrogenHIodineI	GoldAuPhosphorusHydrogenHPlatinumIodineIPotassium

Table 1.1: Some Common Elements and Their Symbols

MODULE - 1





Notes

		Atoms, Molecules and Chemical Arithmetic			
Calcium	Ca	Lead	Pb	Silver	Ag
Carbon	С	Magnesium	Mg	Sodium	Na
Chlorine	Cl	Manganese	Mn	Sulfur	S
Chromium	Cr	Mercury	Hg	Tin	Sn
Cobalt	Co	Nickel	Ni	Tungsten	W
Copper	Cu	Nitrogen	Ν	Zinc	Zn

Chemists use *chemical formulas* to *express the composition of molecules and ionic compounds in terms of chemical symbols*. By composition we mean not only the elements present but also the ratios in which the atoms are combined.

INTEXT QUESTIONS 1.1

- 1. Chemistry plays a vital role in many areas of science and technology. What are those areas?
- 2. Who proposed the particulate nature of matter?
- 3. What is law of conservation of mass?
- 4. What is an atom?
- 5. What is a molecule?
- 6. Why is the symbol of sodium Na?
- 7. How is an element different from a compound?

1.5 SI UNITS (REVISITED)

Measurement is needed in every walk of life. As you know that for every measurement a 'unit' or a 'reference standard' is required. In different countries, different systems of units gradually developed. This created difficulties whenever people of one country had to deal with those of another country. Since scientists had to often use each other's data, they faced a lot of difficulties. For a practical use, data had to be first converted into local units and then only it could be used.

In 1960, the 'General Conference of Weights and Measures', the international authority on units proposed a new system which was based upon the metric system. This system is called the 'International System of Units' which is abbreviated as SI units from its French name, Le Système Internationale d'Unitès. You have learned about SI units in your earlier classes also and know that they are based upon seven base units corresponding to seven base physical quantities. Units needed for various other physical quantities can be derived from these base SI units. The seven base SI units are listed in Table 1.2.

Table 1.2: SI Base Units

Physical Quantity	Name of SI Unit	Symbol for SI unit
Length	Metre	m
Mass	Kilogram	kg
Time	Second	S
Electrical current	Ampere	А
Temperature	Kelvin	К
Amount of substance	Mole	mol
Luminous intensity	Candela	cd

For measuring very large or very small quantities, multiples or sub-multiples of these units are used. Each one of them is denoted by a symbol which is **prefixed** to the symbol of the unit. For example, to measure long distances we use the unit **kilometre** which is a multiple of metre, the base unit of length. Here **kilo** is the prefix used for the multiple 10^{3} . Its symbol is k which is prefixed to the symbol of metre, m. Thus the symbol of kilometre is km and

$$1 \text{ km} = 1.0 \times 10^3 \text{ m} = 1000 \text{ m}$$

Similarly, for measuring small lengths we use centimetre (cm) and millimetre (mm) where

$$1 \text{ cm} = 1.0 \times 10^{-2} \text{ m} = 0.01 \text{ m}$$

 $1 \text{ mm} = 1.0 \times 10^{-3} \text{ m} = 0.001 \text{ m}$

Some prefixes used with SI units are listed in Table 1.3.

Prefix **Symbol** Meaning Example 10^{12} 1 terametre (Tm) = 1.0×10^{12} m Т Tera 10^{9} 1 gigametre (Gm) = 1.0×10^9 m Giga G 1 megametre (Mm) = 1.0×10^6 m 10^{6} Mega Μ 10³ 1 kilometre (km) = 1.0×10^3 m Kilo k 10^{2} 1 hectametre (hm) = 1.0×10^2 m Hecta h 10^{1} 1 decametre (dam) = 1.0×10^1 m Deca da 10^{-1} 1 decimetre (dm) = 1.0×10^{-1} m Deci d 10^{-2} 1 centimetre (cm) = 1.0×10^{-2} m Centi с 10^{-3} 1 millimetre (mm) = 1.0×10^{-3} m Milli m 10^{-6} 1 micrometre (um) = 1.0×10^{-6} m Micro μ 10^{-9} 1 nanometre (nm) = 1×10^{-9} m Nano n 1 picometre (pm) = 1×10^{-12} m 10^{-12} Pico p

Table 1.3: Some prefixes used with SI units

Before proceeding further try to answer the following questions:

CHEMISTRY

MODULE - 1



MODULE - 1 Some Basic Concepts of Chemistry

	Atoms, Molecules and Chemical Arithmetic
	INTEXT QUESTIONS 1.2
1.	Name the SI Unit of mass
2.	What symbol will represent 1.0×10^{-6} g ?
3.	Name the prefixes used for (i) 10^2 and (ii) 10^{-9}
	(i)
	(ii)
4.	What do the following symbols represent?
	(i) Ms (ii) ms
	(i)
	(ii)

1.6 RELATIONSHIP BETWEEN MASS AND NUMBER OF PARTICLES

Suppose you want to purchase 500 screws. How, do you think, the shopkeeper would give you the desired quantity? By counting the screws individually? No, he would give the screws by weight because it will take a lot of time to count them. If each screw weighs 0.8 g, he would weigh 400 g screws because it is the mass of 500 screws ($0.8 \times 500 = 400$ g). You will be surprised to note that the Reserve Bank of India gives the desired number of coins by weight and not by counting. This process of *counting by weighing* becomes more and more labour saving as the number of items to be counted becomes large. We can carry out the reverse process also. Suppose we take 5000 very tiny springs (used in watches) and weigh them. If the mass of these springs is found to be 1.5 g, we can conclude that mass of each spring is $1.5 \div 5000 = 3 \times 10^{-4}$ g.

Thus, we see that mass and number of identical objects or particles are interrelated. Since atoms and molecules are extremely tiny particles it is impossible to weigh or count them individually. Therefore we need a relationship between the mass and number of atoms and molecules (particles). Such a relationship is provided by 'mole concept'.

1.7 MOLE – A NUMBER UNIT

Mass of an atom or a molecule is an important property. However, while discussing the quantitative aspects of a chemical reaction, the *number* of reacting atoms or molecules is more significant than their masses.

It is observed experimently that iron and sulphur do not react with each other in a simple mass ratio. When taken in 1:1 ratio by mass (Fe:S), some sulphur is left unreacted and when taken in 2:1 ratio by mass (Fe:S) some iron is left unreacted.

Let us now write the chemical equation of this reaction

 $Fe + S \rightarrow FeS$

From the above chemical equation, it is clear that 1 atom of iron reacts with 1 atom of sulphur to form 1 molecule of iron (II) sulphide (FeS). It means that if we had taken equal *number* of atoms of iron and sulphur, both of them would have reacted completely. Thus we may conclude that *substances react in a simple ratio by number of atoms or molecules*.

From the above discussion it is clear that the *number* of atoms or molecules of a substance is more relevant than their masses. In order to express their number we need a number unit. One commonly used number unit is 'dozen', which, as you know, means a collection of 12. Other number units that we use are 'score' (20) and 'gross'(144 or 12 dozens). These units are useful in dealing with small numbers only. The atoms and molecules are so small that even in the minute sample of any substance, their number is extremely large. For example, a tiny dust particle contains about 10^{16} molecules. In chemistry such large numbers are commonly represented by a unit known as **mole.** Its symbol is 'mol' and it is defined as.

A mole is the amount of a substance that contains as many elementary entities (atoms, molecules or other particles) as there are atoms in exactly 0.012 kg or 12 g of the carbon-12 isotope.

The term mole has been derived from the Latin word *'moles'* which means a 'heap' or a 'pile'. It was first used by the famous chemist Wilhelm Ostwald more than a hundred years ago.

Here you should remember that one mole always contains the **same number of entities**, no matter what the substance is. Thus *mole* is a number unit for dealing with elementary entities such as atoms, molecules, formula units, electrons etc., just as *dozen* is a number unit for dealing with bananas or oranges. In the next section you will learn more about this number.

1.8 AVOGADRO'S CONSTANT

In the previous section we have learned that a mole of a substance is that amount which contains as many elementary entities as there are atoms in exactly 0.012 kilogram or 12 gram of the carbon-12 isotope. This definition gives us a method by which we can find out the amount of a substance (in moles) if we know the number of elementary entities present in it or *vice versa*. Now the question arises

MODULE - 1

Some Basic Concepts of Chemistry



Notes

Some Basic Concepts of Chemistry



how many atoms are there in exactly 12 g of carbon-12. This number is determined experimentally and its currently accepted value is 6.022045×10^{23} . Thus 1 mol = 6.022045×10^{23} entities or particles, or atoms or molecules.

For all practical purposes this number is \cdot rounded off to 6.022×10^{23} .

The basic idea of such a number was first conceived by an Italian scientist Amedeo Avogadro. But, he never determined this number. It was determinned later and is known as *Avogadro's constant* in his honour.

This number was earlier known as Avogadro's number. This number alongwith the unit, that is, $6.022 \times 10^{23} \text{ mol}^{-1}$ is known as Avogadro constant. It is represented by the symbol N_A . Here you should be clear that mathematically a number does not have a unit. Avogadro's number 6.022×10^{23} will not have any unit but Avogradro's constant will have unit of mol⁻¹. Thus Avogradro's constant, $N_A = 6.022 \times 10^{23} \text{ mol}^{-1}$.

Significance of Avogadro's Constant

You know that 0.012 kg or 12 g of carbon -12 contains its *one mole* of carbon atoms. A mole may be defined as the amount of a substance that contains 6.022×10^{23} elementary entities like atoms, molecules or other particles. When we say one mole of carbon -12, we mean 6.022×10^{23} atoms of carbon -12 whose mass is exactly 12 g. This mass is called the *molar mass* of carbon-12. The *molar mass is defined as the mass (in grams) of 1 mole of a substance*. Similarly, a *mole of any substance* would contain 6.022×10^{23} particles or elementary entities. The nature of elementary entity, however, depends upon the nature of the substance as given below :

	S.No.	Type of Substance	Elementary Entity
	1.	Elements like Na, K, Cu which	Atom
		exist in atomic form	
	2.	Elements like O, N, H, which	Molecule
		exist in molecular form (O_2, N_2, H_2)	
	3.	Molecular compounds like NH_3 , H_2O , CH_4	Molecule
	4.	Ions like Na ⁺ , Cu ²⁺ , Ag ⁺ , Cl ⁻ , O ^{2–}	Ion
	5.	Ionic compounds like NaCl, NaNO ₃ , K_2SO_4	Formula unit
I			

Formula unit of a compound contains as many atoms or ions of different types as is given by its chemical formula. The concept is applicable to all types of compounds. The following examples would clarify the concept.

Formula	Atoms/ions present in one formula unit
H ₂ O	Two atoms of H and one atom of O
NH ₃	One atom of N and three atoms of H
NaCl	One Na ⁺ ion and one Cl ⁻ ion
NaNO ₃	One Na ⁺ ion and one NO ₃ ⁻ ion
K ₂ SO ₄	Two K ⁺ ions and one SO_4^{2-} ion
$Ba_3(PO_4)_2$	Three Ba ²⁺ ions and two PO_4^{3-} ions

MODULE - 1

Some Basic Concepts of Chemistry



Now, let us take the examples of different types of substances and correlate their amounts and the number of elementary entities in them.

1 mole C	$= 6.022 \times 10^{23}$	C atoms
1 mole O ₂	$= 6.022 \times 10^{23}$	O ₂ molecules
1 mole H ₂ O	$= 6.022 \times 10^{23}$	H ₂ O molecules
1 mole NaCl	$= 6.022 \times 10^{23}$	formula units of NaCl
1 mole Ba ²⁺ ions	$= 6.022 \times 10^{23}$	Ba ²⁺ ions

We may choose to take amounts other than one mole and correlate them with number of particles present with the help of relation :

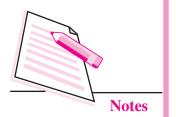
Number of elementary entities = number of moles × Avogadro's constant

1 mole O ₂	$= 1 \times (6.022 \times 10^{23})$	$= 6.022 \times 10^{23}$	³ molecules of O_2
0.5 mole O_2	$= 0.5 \times (6.022 \times 10^{23})$	$= 3.011 \times 10^{23}$	molecules of O_2
0.1 mole O_2	$= 0.1 \times (6.022 \times 10^{23})$	$= 6.022 \times 10^{22}$	molecules of O_2

INTEXT QUESTIONS 1.3

- 1. A sample of nitrogen gas consists of 4.22×10^{23} molecules of nitrogen. How many moles of nitrogen gas are there?
- 2. In a metallic piece of magnesium, 8.46×10^{24} atoms are present. Calculate the amount of magnesium in moles.
- 3. Calculate the number of Cl_2 molecules and Cl atoms in 0.25 mol of Cl_2 gas.

Some Basic Concepts of Chemistry



Atome	Molecule	a ond	Chamica	Arithmetic	
Atoms,	whotecute	s anu	Chemical	AIIIIIICIIC	

1.9 MOLE, MASS AND NUMBER RELATIONSHIPS

You know th	at 1 mol	$= 6.022 \times 10^{23}$ elementary entities
and	Molar mass	= Mass of 1 mole of substance
		= Mass of 6.022×10^{23} elementary entities.

As discussed earlier the elementary entity can be an atom, a molecule, an ion or a formula unit. As far as mole – number relationship is concerned it is clear that one mole of any substance would contain 6.022×10^{23} particles (elementary entities). For obtaining the molar mass, i.e., mole-mass relationship we have to use atomic mass scale.

1.9.1 Atomic Mass Unit

By inernational agreement, a unit of mass to specify the atomic and molecular masses has been defined. This unit is called *atomic mass unit* and its symbol is 'amu'. The mass of one C-12 atom, is taken as exactly 12 amu. Thus, C-12 atom serves as the *standard*. The **Atomic mass unit** is defined as a mass exactly equal to the $1/12^{\text{th}}$ of the mass of one carbon-12 atom.

$$1 \text{ amu} = \frac{\text{Mass of one C-12 atom}}{12}$$

Atomic mass unit is also called **unified atomic mass unit** whose symbol is 'u'. Another name of atomic mass unit is **dalton** (symbol Da). The latter is mainly used in biological sciences.

1.9.2 Relative Atomic and Molecular Masses

You are aware that atomic mass scale is a *relative scale* with C-12 atom (also written as ¹²C) chosen as the standard. Its mass is taken as exactly 12. Relative masses of atoms and molecules are the number of times each atom or molecules

is heavier than $\frac{1}{12}$ th of the mass of one C-12 atom. Often, we deal with elements

and compounds containing isotopes of different elements. Therefore, we prefer to use *average* masses of atoms and molecules. Thus

Relative atomic mass $=$ -	Average mass of 1 atom of the element
	$\frac{1}{12}$ th of the mass of one C - 12 atom
and Relative molecular mass =	Average mass of 1 molecule of the substance
and Relative molecular mass -	$\frac{1}{12}$ th of the mass of one C - 12 atom
Experiments show that and O	16 stom is 1.222 times as heavy as one C. 12 stom

Experiments show that one O-16 atom is 1.333 times as heavy as one C-12 atom. Thus

Relative atomic mass of O-16 = $1.333 \times 12 = 15.996 \approx 16.0$

The relative atomic masses of all elements have been determined in a similar manner. Relative molecular masses can also be determined experimentally in a similar manner . In case we know the molecular formula of a molecule, we can calculate its relative molecular mass by adding the relative atomic masses of all its constituent atoms. Let us calculate the relative molecular mass of water, H_2O .

Relative molecular mass of water, $H_2O = (2 \times \text{relative atomic mass of H}) + (\text{relative atomic mass of O})$

$$= (2 \times 1) + (16) = 2 + 16 = 18$$

The relative atomic and molecular masses are just numbers and dimensionless, unit-less quantities.

1.9.3 Atomic, Molecular and Formula Masses

From the definition of atomic mass unit, we can calculate the atomic masses. Let us again take the example of oxygen-16 whose relative atomic mass is 16. By definition:

Relative atomic mass of O-16 = 16 =
$$\frac{\text{mass of one O - 16 atom}}{\frac{1}{12}$$
 th the mass of one C - 12 atom
Since 1 amu = $\frac{1}{12}$ th the mass of one C - 12 atom
 \therefore 16 = $\frac{\text{mass of one O - 16 atom}}{1 \text{ amu}}$
Mass of one O-16 atom = 16 amu

Or

Atomic mass of O-16 = 16 amu.

From this example we can see that numerical value of the relative atomic mass and atomic mass is the same. Only, the former has no unit while the latter has the

and atomic mass is the same. Only, the former has no unit while the latter has the unit *amu*.

Molecular and formula masses can be obtained by adding the atomic or ionic masses of all the constituent atoms or ions of the molecule or formula unit respectively. Let us understand these calculations with the help of following examples.

Example 1.1 : Calculate the molecular mass of ammonia, NH₃.

Solution : One molecule of NH₃ consists of one N atom and three H atoms.

Molecular mass of $NH_3 = (Atomic mass of N) + 3 (Atomic mass of H)$

CHEMISTRY

MODULE - 1

Some Basic Concepts of Chemistry



Notes

Some Basic Concepts of Chemistry



Atoms, Molecules and Chemical Arithmetic

 $= [14 + (3 \times 1)]$ amu

= 17 amu

Example 1.2: Calculate the formula mass of sodium chloride (NaCl).

Solution : One formula unit of sodium chloride consists of one Na^+ ion and one Cl^- ion.

Formula mass of NaCl = (Ionic mass of Na⁺) + (Ionic mass of Cl⁻)

= 23 amu + 35.5 amu

= 58.5 amu.

You would have noticed in the above example that ionic mass of Na⁺ ion has been taken as 23 amu which is the same as the atomic mass of Na atom. Since loss or gain of few electrons does not change the mass significantly, therefore atomic masses are used as ionic masses. Similarly we have taken ionic mass of Cl^- as 35.5 amu which is the same as the atomic mass of Cl^- .

1.9.4 Molar Masses

We know that molar mass is the mass of 1 mol of the substance. Also, 1 mol of any substance is the collection of its 6.022×10^{23} elementary entities. Thus

Molar mass = Mass of 6.022×10^{23} elementary entities.

(i) Molar mass of an element

You know that the relative atomic mass of carbon–12 is 12. A 12g sample of it would contain 6.022×10^{23} atoms. Hence the molar mass of C-12 is 12 g mol⁻¹. For getting the molar masses of other elements we can use their relative atomic masses.

Since the relative atomic mass of oxygen -16 is 16, a 16 g sample of it would contain 6.022×10^{23} oxygen atoms and would constitute its one mole. Thus, the molar mass of O–16 is 16 g mol⁻¹. Relative atomic masses of some common elements have been listed in Table 1.4

(··F ··· · ·· ·F ·····)							
Element	RelativeElementAtomic Mass		Relative Atomic Mass				
Hydrogen, H	1.0	Phosphorus, P	31.0				
Carbon, C	12.0	Sulphur, S	32.1				
Nitrogen, N	14.0	Chlorine, Cl	35.5				
Oxygen, O	16.0	Potassium, K	39.1				
Sodium, Na	23.0	Iron, Fe	55.9				

Table 1.4 : Relative atomic masses of some elements (upto 1st place of decimal)

(ii) Molar mass of a molecular substance

The elementary entity in case of a molecular substance is the molecule. Hence, *molar mass of such a substance would be the mass of its* 6.022×10^{23} *molecules*, which can be obtained from its relative molecular mass or by multiplying the molar mass of each element by the number of its moles present in one mole of the substance and then adding them.

Let us take the example of water, H₂O. Its relative molecular mass is 18. Therefore, 18 g of it would contain 6.022×10^{23} molecules. Hence, its molar mass is 18 g mol⁻¹. Alternately we can calculate it as :

Molar mass of water, $H_2O = (2 \times \text{molar mass of H}) + (\text{molar mass of O})$

=
$$(2 \times 1 \text{ g mol}^{-1}) + (16 \text{ g mol}^{-1})$$

= 18 g mol⁻¹

Table 1.5 lists molecular masses and molar masses of some substances.

Element or Compound	Molecular mass / amu	Molar mass / (g mol ⁻¹)
0 ₂	32.0	32.0
P ₄	124.0	124.0
S ₈	256.8	256.8
H ₂ O	18.0	18.0
NH ₃	17.0	17.0
HCl	36.5	36.5
CH ₂ Cl ₂	85.0	85.0

Table 1.5 : Molecular masses and molar masses of some substances

(iii) Molar masses of ionic compounds

Molar mass of an ionic compound is the mass of its 6.022×10^{23} formula units. It can be obtained by adding the molar masses of ions present in the formula unit of the substance. In case of NaCl it is calculated as

Molar mass of NaCl = molar mass of Na⁺ + molar mass of Cl⁻

=
$$(23 \text{ g mol}^{-1}) + (35.5 \text{ g mol}^{-1})$$

= 58.5 g mol⁻¹

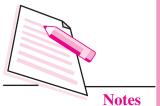
Let us take some more examples of ionic compounds and calculate their molar masses.

Some Basic Concepts of Chemistry



Notes

Some Basic Concepts of Chemistry



Example 1.3: Calculate the molar mass of (i) K_2SO_4 (ii) $Ba_3(PO_4)_2$ **Solution :** (i) Molar mass of $K_2SO_4 = (2 \times \text{molar mass of } K^+) + (\text{molar mass of } SO_4^{2-})$ $= (2 \times \text{molar mass of } K^+) +$ (molar mass of $S + 4 \times molar$ mass of O) $= [(2 \times 39.1) + (32.1 + 4 \times 16)] \text{ g mol}^{-1}]$ $= (78.2 + 32.1 + 64) \text{ g mol}^{-1} = 174.3 \text{ g mol}^{-1}$ (ii) Molar mass of $Ba_3(PO_4)_2 = (3 \times molar mass of Ba^{2+}) +$ 2 (molar mass of PO_4^{3-}) $= (3 \times \text{molar mass of Ba}^{2+}) +$ 2 (molar mass of $P + 4 \times molar$ mass of O) $= [(3 \times 137.3) + 2 (31.0 + 4 \times 16.0)] \text{ g mol}^{-1}$ $= (411.9 + 190.0) \text{ g mol}^{-1} = 601.9 \text{ g mol}^{-1}$ Now you have learned about the mole, mass and number relationships for all

types of substances. The following examples would illustrate the usefulness of these relationships.

Example 1.4 : Find out the mass of carbon -12 that would contain 1.0×10^{19} carbon-12 atoms.

Solution : Mass of 6.022×10^{23} carbon-12 atoms = 12 g Mass of 1.0×10^{19} carbon-12 atoms = $\frac{12 \times 1 \times 10^{19}}{6.022 \times 10^{23}}$ g = 1.99×10^{-4} g

Example 1.5 : How many molecules are present in 100 g sample of NH₃?

Solution : Molar mass of $NH_3 = (14 + 3) \text{ g mol}^{-1} = 17 \text{ g mol}^{-1}$

:. 17 g sample of NH₃ contains 6.022×10^{23} molecules

Therefore, 100 g sample of NH₃ would contain $\frac{6.022 \times 10^{23} \text{ molecule}}{17 \text{ g}} \times 100 \text{ g}$ = $35.42 \times 10^{23} \text{ molecules}$ = $3.542 \times 10^{24} \text{ molecules}$

Atoms, Molecules and Chemical Arithmetic

Example 1.6: Molar mass of O is 16 g mol⁻¹. What is the mass of one atom and one molecule of oxygen?

Solution : Mass of 1 mol or 6.022×10^{23} atoms of O = 16 g

...

Mass of 1 atom of O =
$$\frac{16g}{6.022 \times 10^{23}}$$

= 2.66 × 10⁻²³

g

Since a molecule of oxygen contains two atoms (O₂), its mass = $2 \times 2.66 \times 10^{-23}$ g = 5.32×10^{-23} g.



- Calculate the molar mass of hydrogen chloride, HCl. 1.
- 2. Calculate the molar mass of argon atoms, given that the mass of single atom is 6.634×10^{-26} kg.
- Calculate the mass of 1.0 mol of potassium nitrate, KNO₃ (atomic masses : 3. K = 39 amu; N = 14 amu, O = 16 amu).
- The formula of sodium phosphate is Na_3PO_4 . What is the mass of 0.146 4. mol of Na₃PO₄? (atomic masses : Na = 23.0 amu, P = 31.0 amu; O = 16.0 amu).

1.10 MASS, MOLAR MASS AND NUMBER OF MOLES

Mass, molar mass and number of moles of a substance are inter-related quantities. We know that :

Molar mass (M) = Mass of one mole of the substance.

Molar mass of water is 18 g mol^{-1} . If we have 18 g of water, we have 1mol of it.Suppose we have 36 g water (18×2) , we have 2 mol of it. In general in a sample of water of mass $(n \times 18)$ g, the number of moles of water would be n. We may generalize the relation as

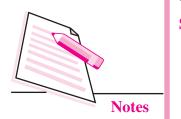
			mass of the substance
N	lumber of moles (amount) of a substance	=	molar mass of the substance
	n	=	$\frac{m}{M}$
r			M : $n \times M$

or

These relations are useful in calculations involving moles of substances.



Some Basic Concepts of Chemistry



Atoms, Molecules and Chemical Arithmetic

Example 1.7 : In a reaction, 0.5 mol of aluminium is required. Calculate the amount of aluminium required in grams? (atomic mass of Al = 27 amu)

Solution : Molar mass of Al = 27 g mol⁻¹ Required mass = no. of moles × molar mass = $(0.5 \text{ mol}) \times (27 \text{ g mol}^{-1})$ = 13.5 g

1.11 MOLAR VOLUME, V_m

Molar volume *is the volume of one mole of a substance.* It depends upon temperature and pressure. It is related to the density, by the relation.

Molar volume = $\frac{\text{Molar mass}}{\text{Density}}$

In case of gases, we use their volumes at **standard temperature and pressure** (STP). For this purpose 0 ⁰C or 273 K temperature is taken as the **standard temperature** and **1bar** pressure is taken as the **standard pressure**. At STP, the molar volume of an ideal gas is 22.7 litre*. You will study that gases do not behave ideally and therefore their molar volume is not exactly 22.7 L. However, it is very close to 22.7 L and for all practical purposes we take the molar volume of all gases at STP as 22.7 L mol⁻¹.

INTEXT QUESTIONS 1.5

- 1. How many moles of Cu atoms are present in 3.05 g of copper (Relative atomic mass of Cu = 63.5).
- 2. A piece of gold has a mass of 12.6 g. How many moles of gold are present in it? (Relative atomic mass of Au = 197)
- 3. In a combustion reaction of an organic compound, 2.5 mol of CO₂ were produced. What volume would it occupy at STP (273K, 1bar) ?

1.12 MOLCULAR AND EMPIRICAL FORMULAE

In your previous classes, you have studied how to write chemical formula of a sustance. For example, water is represented by H₂O, carbon dioxide is represented

^{*} Earlier 1 atmosphere pressure was taken as the standard pressure and at STP (273K, 1atm) the molar volume of an ideal gas was taken as $22.4 \text{ L} \text{ mol}^{-1}$. The difference in the value is due to the change in the standard pressure (1bar) which is slightly less than 1atm.

by CO_2 , methane is represented by CH_4 , dinitrogen penta oxide is represented by N_2O_5 , and so on. You are aware, formula for a molecule uses a symbol and subscript number to indicate the number of each kind of atoms present in the molcule (subscript 1 is always omitted). Such a formula is called **molecular formula** as it represents a molecule of a substance. A molecule of water consists of two hydrogen atoms and one oxygen atom. So its molecular formula is written as H_2O . Thus a **molecular formula shows the actual number of atoms of different elements in a molecule of a compound.**

There is another kind of formula, the empirical formul of a compound, which gives only relative number of atoms of different elements. These numbers are expressed as the simplest ratio. For example, empirical formula of glucose, which consists of carbon, hydrogen and oxygen in the ratio of 1:2:1 is CH₂O (empirical formulae are also called simplest formulae). Molecular formula of a substance is always an integral multiple of its empirical formula (i.e. molecular formula = X_n where X is empirical formula and n is an integer). For example molecular formula of glucose is C₆H₁₂O₆ which is 6 × its empirical formula. Thus, while empirical formula gives only a ratio of atoms, the molecular formula gives the actual number of atoms shown in a molecular formula cannot be reduced to smaller integers. In such cases molecular and empirical formulae are the same, for example, sucrose C₁₂H₂₂O₁₁ which is popularly known as cane-sugar. In case of certain elements, a molecule consists of several atoms for example P₄, S₈, etc. In such cases, empirical formula will be symbol of the element only.

As you know, common salt, which is chemically called sodium chloride is represented as NaCl. This salt is ionic in nature and does not exist in molecular form. Therefore, NaCl is its empirical formula which shows that sodium and chlorine atoms are present in NaCl in the ratio of 1:1. Similar is the case with all ionic substanes. KCl, NaNO₃, MgO are examples of empirical formulae as these are all ionic compounds. Table 1.6 provides a few more examples.

Substance	Molecular formula	Empirical formula
Ammonia	NH ₃	NH ₃
Carbon dioxide	CO ₂	CO ₂
Ethane	C_2H_6	CH ₃
Fructose	$C_6H_{12}O_6$	CH ₂ O
Sulphur	\mathbf{S}_8	S
Benzene	C_6H_6	СН
Sodium chloride		NaCl
Calcium oxide	_	CaO

Table 1.6: Molecular and Empirical Formulae

MODULE - 1

Some Basic Concepts of Chemistry



10105

Some Basic Concepts of Chemistry



Atoms, Molecules and Chemical Arithmetic

1.13 CHEMICAL COMPOSITION AND FORMULAE

How much carbon is present in one kilogram of methane whose molecular formula is CH_4 ? How much nitrogen is present in one kilogram of ammonia, NH_3 ? If we have prepared a substance that is made of 58.8% carbon, 28.4% oxygen, 8.28% nitrogen and 6.56% hydrogen, what is its empirical formula? You have studied **atomic masses, formulae,** and the **mole concept.** Can we solve the problem using these basic concepts? The answer is 'yes'. Atomic masses, formulae and the mole concept are the basic tools needed to solve such problems. What is percentage composition? Let us take up this aspect in a little detail and try to understand.

1.13.1 Percentage Composition

If we know the formula of a compound, we can find out how much of each of the elements is present in a given quantity of the compound. Aluminium is obtained from its oxide. Al_2O_3 (which is found as the ore, bauxite). From the formula we can calculate how much aluminium can be obtained, at least in prinicple, from a given amount of aluminium oxide. Calculation is done by making use of the idea of **percentage composition**

Percentage mass of an element in a compound

mass of element in one molecular formula or

in one empirical formula molecular mass or empirical formula mass of compound

$$= \frac{\text{Mass of element in 1mol of compound}}{\text{Molar mass of compound}} \times 100$$

Let us calculate percentage composition of aluminium oxide, Al₂O₃

Pecentage of aluminium =
$$\frac{\text{Mass of aluminium in 1 mol Al}_2\text{O}_3}{\text{Molar mass of Al}_2\text{O}_3} \times 100$$

Molar mass of $Al_2O_3 = (2 \times 27.0) g + (3 \times 16.0) g = 102.0 g$

Since 1 mol of Al_2O_3 contains 2 mol of Al atoms, the mass of Al is 2×27.0 g = 54.0 g Al

Percentage of Aluminium =
$$\frac{54.0 \text{ g}}{102.0 \text{ g}} \times 100 = 52.9 \%$$

We can calculate percentage of oxygen in the same way. One mole of Al_2O_3 contains 3 mole of O atoms, that is, 3×16.0 g oxygen therefore

Percentage of oxygen =
$$\frac{3 \times 16.0 \text{ g}}{102.0 \text{ g}} \times 100 = 47.1\%$$

Example 1.8: Butanoic acid, has the formula $C_4H_8O_2$. What is the elemental analysis of butanoic acid?

Solution : Molecular formula of the butanoic acid is $C_4H_8O_2$.

In one mole of butanoic acid there are 4 mol of carbon atoms, 8 mol of hydrogen atoms and 2 mol of oxygen atoms. Thus, 1 molar mass of butanoic acid will be equal to the sum of $4 \times$ molar mass of carbon atoms, $8 \times$ molar mass of hydrogen atoms, and $2 \times$ molar mass of oxygen atoms.

Molar mass of butanoic acid = $4 \times 12.0 \text{ g} + 8 \times 1.0 \text{ g} + 2 \times 16.0 \text{ g} = 88.0 \text{ g}$

Percentage of C by mass = $\frac{48.0 \text{ g}}{88.0 \text{ g}} \times 100 = 54.5\%$

Percentage of H by mass= $\frac{8.0 \text{ g}}{88.0 \text{ g}} \times 100 = 9.1\%$

Percentage of O by mass = $\frac{32.0 \text{ g}}{88.0 \text{ g}} \times 100 = 36.4\%$

The percentage of O in butanoic acid can also be calculated as follows :

Percentage of O by mass = 100 – (Percentage of C by mass + Percentage of H by mass)

= 100 - (54.5 + 9.1) = 36.4%

1.14 DETERMINATION OF EMPIRICAL FORMULAE -FORMULA STOICHIOMETRY

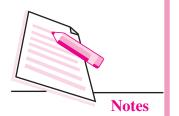
We have just seen that if we know the formula of a compound we can calculate the percentage composition. Now the question arises, can we determine the formula of the compound if we know the percentage composition of a compound. The answer will be 'yes', but this formula will not be molecular formula; instead it would be **empirical formula** as it would give simplest ratio of different atoms present in a compound. Normally we determine the percentage composition of different elements present in an **unknown compound** and determine its formula. Let us take a simple example of water. Water consists of 11.11% hydrogen and 88.89% oxygen by mass. From the data, we can determine empirical formula of water. Now if we assume that we have a 100.00 g sample of water, then the percentage composition tells us that 100.0 g of water contains 11.11 g of hydrogen atoms and 88.89 g of oxygen atoms.

From the atomic mass table, we find that 1 mol of hydrogn atoms has a mass of 1.0g, and 1 mol of oxygen atoms has a mass of 16.0 g. Now we can write **unit conversion factors** so that the mass of hydrogen can be converted to moles of H atoms and the mass of oxygen can be converted to moles of O atoms.

MODULE - 1



Some Basic Concepts of Chemistry



Atoms, Molecules and Chemical Arithmetic

Moles of H =
$$\frac{\text{Mass of H}}{\text{Molar mass of H}} = \frac{11.11 \text{ g}}{1.0 \text{ g mol}^{-1}}$$

Similarly,

Moles of O =
$$\frac{\text{Mass of O}}{\text{Molar mass of O}} = \frac{88.89 \text{ g}}{16.0 \text{ g mol}^{-1}} = 5.55 \text{ mol}$$

Thus in water, the ratio of moles of hydrogen atoms to moles of oxygen atoms is 11.11 : 5.55.

Since a mole of one element contains the same number of atoms as a mole of another element, the ratio of moles of atoms in a compound is also the ratio of the number of atoms. Therefore, the ratio of hydrogen atoms to oxygen atoms is 11.11:5.55. Now by dividing each by the smaller of the two numbers we can convert both numbers to integers

$$\frac{11.11}{5.55}$$
 = 2 and $\frac{5.55}{5.55}$ =1

Thus ratio hydrogen and oxygen atoms in water is 2:1 and empirical formula of water is H_2O .

INTEXT QUESTIONS 1.6

- 1. For the compound Fe_3O_4 , calculate percentage of Fe and O.
- 2. State percent composition for each of the following:

(a) C in $SrCO_3$ (b) SO_3 in H_2SO_4

3. What are the empirical formulae of substances having the following molecular formulae?

H₂O₂, C₆H₁₂, Li₂CO₃, C₂H₄O₂, S₈, H₂O, B₂H₆, O₃, S₃O₉, N₂O₃

4. A compound is composed of atoms of only two elements, carbon and oxygen. If the compound contain 53.1% carbon, what is its empirical formula.

1.15 CHEMICAL EQUATION AND REACTION STOICHIOMETRY

You have studied that a reaction can be represented in the form of a chemical equation. A balanced chemical equation carries a wealth of information qualitative as well as quantitative. Let us consider the following equation and learn what all information it carries.

$$4Fe(s) + 3O_2(g) \rightarrow 2Fe_2O_3(s) \qquad \dots (1.1)$$

1. Qualitative Information

Qualitatively the equation (2.1) tells that iron reacts with oxygen to form iron oxide.

2. Quantitative Information

Quantitatively a balanced chemical equation specifies numerical relationship among the quantities of its reactants and products. These relationships can be expressed in terms of :

- (i) Microscopic quantities, namely, atoms, molecules and formula units.
- (ii) **Macroscopic quantities**, namely, moles, masses and volumes (*in case of gaseous substances*) of reactants and products.

Now let us again take the reaction (1.1) given earlier and get the quantitative information out of it.

1.15.1 Microscopic Quantitative Information

The reaction (1.1)

$$4Fe(s) + 3O_2(g) \rightarrow 2Fe_2O_3(s)$$
 ...(1.2)

tells that *4 atoms* of iron react with 3 *molecules* of oxygen to form 2 *formula units* of iron oxide. Often this information is written below each reactant and product for ready reference as shown below:

$$4\text{Fe}(s) + 3\text{O}_2(g) \rightarrow 2\text{Fe}_2\text{O}_3(s) \qquad \dots (1.2a)$$

4 atoms of Fe 3 molecules of O₂ 2 formula units of Fe₂O₃

1.15.2 Macroscopic Quantitative Information

The microscopic quantitative information discussed in the previous section can be converted into macroscopic information with the help of mole concept which you have learnt in unit 1.

(a) Mole Relationships

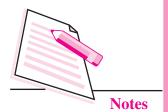
We know that Avogadro number of elementary entities like atoms, molecules, ions or formula units of a substance constitute one mole of it. Let us multiply the number of atoms, molecules and formula masses obtained in the previous section (Eq.2.1a) by Avogadro's constant, N_{A}

4 Fe(s) + 4 atoms of Fe	$3O_2(g)$ 3 molecules of O_2	$ \rightarrow \begin{array}{c} 2Fe_2O_3(s) \\ \textbf{2 formula units of } Fe_2O_3 \end{array} $	(1.3)
$4 \times N_A$ atoms of Fe	$3 \times N_A$ molecules of O ₂	$2 \times N_A$ formula units of Fe ₂ O ₃	
4 mol of Fe	3 mol of O₂	2 mol of Fe₂O₃	

MODULE - 1



Some Basic Concepts of Chemistry



Atoms, Molecules and Chemical Arithmetic

We may rewrite the above equation as

4Fe(s)	+	$3O_2(g)$	\rightarrow	$2\text{Fe}_2\text{O}_3(s)$	(1.3a)
4 mol of Fe		3 mol of O_2		2 mol of Fe ₂ O ₃	

The above equation (1.3a) gives us the mole relationship between reactants and products. Here 4 mol of Fe react with 3 mol of O₂ and produce 2 mol of Fe₂O₃

(b) Mass Relationships

The mole relationships which you have learnt in the previous section, can be converted into mass relationship by using the fact that mass of one mole of any substance is equal to its *molar mass* which can be calculated from its formula with the help of relative atomic masses of its constituent elements.

In the reaction that we are discussing, the relative atomic masses of iron and oxygen are 55.8 and 16.0 respectively. Therefore

(i)	molar mass of Fe	$= 55.8 \text{ g mol}^{-1}$
(ii)	molar mass of O_2	$= 2 \times 16.0 = 32 \text{ g mol}^{-1}$
(iii)	molar mass of $\operatorname{Fe}_2 \operatorname{O}_3$	$= (2 \times 55.8 + 3 \times 16.0) \text{ g mol}^{-1}$
		$= 159.6 \text{ g mol}^{-1}$

Using these molar masses we can convert the mole relationship given by equation 2.1b into mass relationship as given below :

4Fe(s)	+	$3O_2(g) \rightarrow$	$2\text{Fe}_{2}O_{3}(s)$
4 mol Fe		3 mol O ₂	2 mol Fe ₂ O ₃
(4×55.8) g Fe		(3×32) g O ²	(2×159.6) g Fe ₂ O ₃
223.2 g Fe		96 g O ₂	319.2 g Fe ₂ O ₃

Thus 223.2 g iron would react with 96 g oxygen and produce 319.2 g iron oxide, We may rewrite the above equation as

$$\begin{array}{rcl} 4 \mathrm{Fe}(\mathrm{s}) &+& 3 \mathrm{O}_2(\mathrm{g}) \to & 2 \mathrm{Fe}_2 \mathrm{O}_3(\mathrm{s}) \\ \mathrm{223.2 \ g \ Fe} && 96 \ \mathrm{g \ O}_2 && 319.2 \ \mathrm{g \ Fe}_2 \mathrm{O}_3 \end{array} \tag{1.3b}$$

(c) Volume Relationships

We know that one mole of *any gas* occupies a volume of 22.7 L* at STP (standard temperature and pressure, 0°C and 1 bar pressure). We can use this information to arrive at volume relationships between gaseous substances. The reaction that we are considering involves only one gaseous substance, O_2 . We may rewrite the equation (2.1b) as

$$\begin{array}{rll} 4\mathrm{Fe}(\mathrm{s}) & + & 3\mathrm{O}_2(\mathrm{g}) & \rightarrow & 2\mathrm{Fe}_2\mathrm{O}_3(\mathrm{s}) & (2.1\mathrm{b}) \\ \mathbf{4} \ \mathbf{mol} & & \mathbf{3} \ \mathbf{mol} & & \mathbf{2} \ \mathbf{mol.} \\ & & (3 \times 22.7) \ \mathrm{L} \ \mathrm{at} \ \mathrm{STP} \\ & & \mathbf{68.1} \ \mathrm{L} \ \mathrm{at} \ \mathrm{STP} \end{array}$$

^{*} Earlier, the standard pressure was taken as 1 atmosphere and the volume of one mole of gas at STP was taken as 22.4 L.

Thus 4 mol of iron would react with 68.1 L of oxygen at STP to produce 2 mol of iron oxide. (The volume relationship becomes more useful for reactions involving 2 or more gaseous substances).

We can express microscopic as well macroscopic quantitative relationships involved in the above reaction as shown below:

4Fe(s)	+ $3O_2(s)$	\rightarrow	$2\text{Fe}_2\text{O}_3(s)$
4 atoms	3 molecules		2 formula units
4 mol	3 mol		2 mol
223.2 g	96 g		319.2 g
_	68.1 L at STP		-

We may use even mixed relations. For example, we may say 4 mol of iron would react with 68.1 L (at STP) of oxygen to produce 319.2 g of iron oxide.

Let us understand these relationships with two more examples.

(a) Let us work out the mole, mass and volume relationships for the reaction involved in manufacture of ammonia by Haber's process.

Microscopic relationsh Microscopic relationsh	1 2.07	$- 3H_2(g) \xrightarrow{3 \text{ Molecules}}$	2NH ₃ (g)(2.2) 2 Molecules
(i) Moles	1 mol	3 mol	2 mol
(ii) Mass	28 g	$(3 \times 2.0) = 6.0 \text{ g}$	$(2 \times 17.0) = 34$ g
(iii) Volume	1 × 22.7 L = 22.7 L 1 vol	(3 × 22.7) = 68.1 L 3 vol	(2 × 22.7) = 45.4 L 2 vol
or	1 101	3 V01	2 001

(b) Let us take one more reaction, the combustion reaction of butane and work out the different types of relationships. The reaction is :

$2C_4H_{10}(g)$	+	$13O_2(g) \rightarrow$	8CO ₂ (g) +	$10H_2O(g)$
2 molecules		13 molecules	8 molecules	10 molecules
2 mol		13 mol	8 mol	10 mol
$2 \times (4 \times 12 + 10 \times 1)$ g		(13×32) g	$8 \times (12 + 2 \times 16)$ g	$10 \times (2 \times 1 + 16)$ g
116 g		416 g	352 g	180 g
$2 \times 22.7 = 45.4 \text{ L}$		$13 \times 22.7 = 295.1 \text{ L}$	8×22.7 = 181.6 L	$10 \times 22.7 = 227 L$
2 vol		13 vol	8 vol	10 vol

Now let us use the mole, mass and volume relationships to make some calculations.


Example 1.9 : In the manufacture of ammonia by Haber process, nitrogen reacts with hydrogen at high temprature and high pressure in the presence of a catalyst and gives ammonia.

 $N_2(g) + 3H_2(g) \longrightarrow 2NH_3(g)$

How much hydrogen would be needed to produce one metric ton of ammonia?

MODULE - 1

Some Basic Concepts of Chemistry



29

Some Basic Concepts of Chemistry



Atoms, Molecules and Chemical Arithmetic

Solution : We should first find out the mass relationships for the reaction.

$$N_{2}(g) + 3H_{2}(g) \xrightarrow{2 \text{ mol}} 2NH_{3}(g)$$

$$I \mod 3 \mod 2 \mod 1 \times 28g = 28 \text{ g} \quad 3 \times 2g = 6.0 \text{ g} \quad 2 \times 17g = 34 \text{ g}$$

We know that :

1 metric ton = $1000 \text{ kg} = 10^3 \text{ kg} = 10^6 \text{ g}$

From the mass relationship 34 g NH₃ requires 6.0 g H₂ for its manufacture.

$$\therefore 10^{6} \text{g NH}_{3} \text{ would require } \frac{6.0 \times 10^{6}}{34} \text{ g} = 1.76 \times 10^{5} \text{g of H}_{2}.$$

Thus 1 metric ton of ammonia will be obtained by using 1.176×10^5 g of Hydrogen.

Example 1.10 In a rocket motor fuelled by butane, C_4H_{10} , how many kg of O_2 should be provided with each kg of butane to provide for complete combustion?

Solution :

The combustion reaction of butane is

 $2 \times 58 = 116$ g $13 \times 32 = 416$ g

Thus, to completely burn 116 g butane, oxygen required is 416g.

Therefore, to completely burn 1 kg (1000 g) butane, oxygen required will be

$$= \frac{416 \times 1000}{116} \text{ g O}_2$$

= 3586 g O₂
= 3.586 kg O₂ \approx 3.59 kg O₂

Example 1.11 When lead sulphide; PbS and lead oxide, PbO, are heated together the products are lead metal and sulphur dioxide, SO₂,

 $PbS(s) + 2PbO(s) \xrightarrow{heat} 3Pb(1) + SO_2(g)$

If 14.0 g of lead oxide reacts according to the above equation, how many (a) moles of lead (b) grams of lead, (c) atoms of lead and (d) grams of sulphur dioxide are formed?

(Atomic mass : Pb = 207.0, S = 32.1; O = 16.0)

Solution : For each part of the question we will use the balanced equation

$$\frac{\text{PbS}(s)}{\text{Imol}} + \frac{2\text{PbO}(s)}{2\text{mol}} \xrightarrow{\text{heat}} 3\text{Pb}(1) + SO_2(g)$$

Now formula mass of PbO = (207.0 + 16.0) = 223.0 amu

Thus, one mole of lead oxide formula units have a mass of 223.0 g. Therefore,

14.0 g of PbO is $\frac{14.0 \text{ g PbO}}{223.0 \text{ g mol}^{-1} \text{ PbO}} = 6.28 \times 10^{-2} \text{ mol PbO}$

(a) The balanced equation shows that 2 mol of PbO form 3 mol of Pb. Therefore, 6.28×10^{-2} mol of PbO form

 $6.28 \times 10^{-2} \operatorname{mol} PbO \times \frac{3 \operatorname{mol} Pb}{2 \operatorname{mol} PbO} = 9.42 \times 10^{-2} \operatorname{mol} Pb$

(b) The atomic mass of Pb is 207.0 ; this tells us that one mol of lead has a mass 207.0 g. Thus, 9.42×10^{-2} mol of Pb has a mass of

$$9.42 \times 10^{-2} \text{ mol Pb} \times \frac{207.0 \text{ g Pb}}{1 \text{ mol Pb}} = 19.5 \text{ g Pb}$$

(c) 9.42×10^{-2} mol of Pb is

 9.42×10^{-2} mol of Pb $\times 6.022 \times 10^{23}$ atoms mol⁻¹ = 5.67×10^{22} Pb atoms

(d) The balanced equation shows that 2 mol of PbO form 1 mol of SO₂. Therefore, 6.28×10^{-2} mol of PbO formula unit forms

 $6.28 \times 10^{-2} \text{ mol PbO} \times \frac{1 \text{ mol SO}_2}{2 \text{ mol PbO}}$

 $= 3.14 \times 10^{-2} \text{ mol SO}_{2}$

Now the relative molecular mass of $SO_2 = 32.1 + 2(16.0) = 64.1$

Molar mass of $SO_2 = 64.1 \text{ g mol}^{-1}$

Therefore, 3.14×10^{-2} mol of SO₂ molecules have a mass of 3.14×10^{-2} mol × 64.1 g mol⁻¹ = 2.01 g



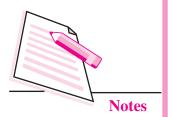
 How many grams of NH₃ can be made according to the reaction N₂(g) + 3H₂(g) → 2NH₃ (g) from (a) 0.207 mol of N₂ (b) 22.6 g of H₂

CHEMISTRY





Some Basic Concepts of Chemistry



2. In reaction

 $C_2H_4(g) + 3O_2(g) \longrightarrow 2CO_2(g) + 2H_2O(\ell)$

How many (a) moles of O_2 are consumed and (b) moles of H_2O are formed when 4.16 X 10⁻² mol of C_2H_4 react?

1.16 LIMITING REAGENT

We generally find that substances which react with each other are not present in exactly the same proportion a reaction mixture as stated by a balanced chemical equation. For example, if 2 mol each of hydrogen and oxygen are mixed and a spark is passed through the mixture, water is formed, according to the equation

$2H_2$	+	O_2	\longrightarrow	$2H_2O$
2 mol		1mol		2 mol

Here, 2 mol of hydrogen react with only 1 mol of oxygen, and 1 mol of oxygen therefore remains unreacted. In this example hydrogen is said to be the **limiting reagent or reactant** because its amount becomes zero and the reaction therefore stops before the other reactant; that is, the oxygen is used up completly. The amount of hydrogen present initially limits the amount of product that is formed.

Example 1.12: 3 mol of sulphur dioxide SO_2 is mixed with 2 mol of oxygen O_2 , and after reaction is over sulphur trioxide, SO_3 is obtained.

(i) Which is the limiting reagent?

(ii) What is the maximum amount of SO₃ that can be formed?

Solution : (i) We must first write the balanced equation

 $2SO_2 + O_2 \rightarrow 2SO_3$

According to the above equation

- (a) 2 mol of SO_3 can be formal from 2 mol of SO_2 .
 - \therefore Amount of SO that can be formed from 3 mol of SO.

$$= (3 \text{ mol } \text{SO}_2) \times \frac{2 \text{mol } \text{SO}_3}{2 \text{mol } \text{SO}_2} = 3 \text{ mol } \text{SO}_3$$

(b) 2 mol of SO_3 can be formed from 1 mol of O_2 . Therefore, the amount of SO_3 that can be formed from 2 mol of O_2 .

$$= (2 \text{ mol } O_2) \times \frac{2 \text{mol } SO_3}{1 \text{mol } O_2} = 4 \text{ mol } SO_3$$

According to the definition, the limiting reactant is that reactant which gives the smallest amount. In this case SO_2 is the limiting reactant.

(ii) The maximum amount of product that can be obtained is the amount formed by the limiting reagent. Thus a the maximum amount of SO_3 that can be obtained is 3 mol.

Example 1.13: 2.3 g of sodium metal is introduced into a 2L flask filled with chlorine gas at STP (273 K, 1bar). After the reaction is over, find :

- (i) What is the limiting reagent in this reaction?
- (ii) How many moles of sodium chloride are formed?
- (iii) Which substance is left unconsumed at the end of the reaction? Find out its mass in grams.
- (iv) What percentage of the substance present in excess is converted into sodium chloride?

(Given : Na = 23, Cl = 35.5)

Solution :

or

(i) Moles of sodium introduced = $\frac{2.3 \text{ g}}{23 \text{ g mol}^{-1}} = 0.1 \text{ mol}$

From the above equation, it is clear that 2 mol NaCl is formed from 2 mol Na

Therefore 0.1 mol Na can produce = $\frac{2 \times 0.1}{2} = 0.1$ mol NaCl

Molar volume at STP = 22.7 L

Therefore moles of chlorine in 2 L volume at STP = $\frac{2L}{22.7 \text{ Lmol}^{-1}} = 0.088 \text{ mol}$

From equation : 1 mol Cl₂ can produce 2 mol NaCl

Therefore 0.088 mol Cl₂ can produce $2 \times 0.088 = 0.176$ mol NaCl.

Since sodium produces less amount of NaCl, it is the limiting reagent.

- (ii) Sodium being the limiting reagent, as calculated in (i), the moles of NaCl produced = 0.1 mol
- (iii) From above equation, 2 mol NaCl is produced from 1 mol Cl₂

Therefore 0.1 mol NaCl is produced from $\frac{1 \times 0.1}{2} = 0.05$ mol Cl₂

Initial moles of $Cl_2 = 0.088$ mol

CHEMISTRY





Some Basic Concepts of Chemistry



Atoms, Molecules and Chemical Arithmetic

Moles of Cl₂ left unconsumed = (0.088 - 0.05) mol = 0.038 mol

Therefore, mass of Cl_2 left unconsumed = 0.038 g × 71.0 g mol⁻¹ = 2.698 g

(because molar mass of $Cl_2 = 2 \times 35.5 = 71.0 \text{ g mol}^{-1}$)

(iv) Moles of Cl_2 consumed = 0.05 mol out of 0.088 mol

:. Percent of Cl₂ consumed and converted into NaCl = $\frac{0.05}{0.088} \times 100 = 56.8 \%$

Example 1.14: 2.0 g mixture of MgCO₃ and CaCO₃ are heated till no further loss of weight takes place. The residue weighs 1.04 g. Find the percentage composition of the mixture. (Mg = 24, Ca = 40, C = 12, O = 16)

Solution : Mixture of $MgCO_3$ and $CaCO_3$ taken = 2.0 g

Let the mass of MgCO₃ be = x g

Therefore the mass of $CaCO_3 = (2.0 - x) g$

The decomposition reactions are

$MgCO_{3}(s) \rightarrow$	$MgO(s) + CO_2(g)$	(i)
(24+12+48) g	(24+16) g	
84 g	40 g (Residue)	
$CaCO_{3}(s) \rightarrow$	$CaO(s) + CO_2(g)$	(ii)
(40 + 12 + 48) g	(40 + 16) g	
100 g	56 g (Residue)	

From the equation (i)

84 g MgCO₃ leaves a residue = 40 g x g MgCO₃ will leave residue = $\frac{40x}{84}$ g

From the equation (ii)

 100 g CaCO_3 leaves a residue = 56 g

$$(2.0 - x)$$
 g CaCO₃ will leave residue = $\frac{56 \times (2.0 - x)}{100}$ g

Total mass of the residue = $\frac{40x}{84} + \frac{56 \times (2.0 - x)}{100} = 1.04 \text{ g (given)}$ $40 \times 100x + 84 \times 56 \times 2 - 84 \times 56x = 84 \times 100 \times 1.04$

4000x + 9408 - 4704x = 8736

9408 - 8736 = (4704 - 4000)x

$$672 = 704x$$

CHEMISTRY

Therefore, mass of MgCO₃ in the mixture = $x = \frac{672}{704} = 0.96$ g

Therefore, percentage of MgCO₃ = $\frac{0.96}{2.0} \times 100 = 48 \%$

and percentage of $CaCO_3 = 100 - 48 = 52 \%$

WHAT YOU HAVE LEARNT

- Chemistry plays an important role in many aspects of our life like health and medicine, energy and environment, materials and technology, food and agriculture.
- Matter has particulate matter.
- According to the law of conservation of mass, in any chemical reaction, the total mass of all the reactants is equal to the total mass of all the products.
- According to the law of definite proportion, in a chemical compound, the proportions by mass of the elements that compose it are fixed and independent of the origin of the compound or its mode of preparation.
- According to the law of multiple proportions when two elements form two or more compounds, the masses of one element that combine with a fixed mass of the other element are in the ratio of small whole numbers.
- John dalton gave the atomic theory in which he proposed that it is the smallest indivisible particle of matter. Atoms of the same element are all identicle while atoms of different elements differ. Atoms of different elements combine in a simple whole number ratio to form a molecule.
- An atom is the smallest particle of an element that retains its chemical properties.
- A molecule is the smallest particle of matter which can exist independently.
- An element is a substance that cannot be separated into simipler substances by chemical means.
- Mole is the amount of a substance which contains as may elementary entities as there are atoms present in 0.012 kg or 12 g of C-12. Thus mole denotes a number.
- The number of elementary entities present in one mole of a substance is 6.022×10^{23} .

Notes

MODULE - 1

Some Basic Concepts of

Chemistry

Some Basic Concepts of Chemistry



Atoms, Molecules and Chemical Arithmetic

- The mass of one mole of a substance is called its molar mass It is numerically equal to relative atomic mass or relative molecular mass expressed in grams per mole $(g \text{ mol}^{-1})$ or kilogram per mole $(kg \text{ mol}^{-1})$.
- Molar volume is the volume occupied by one mole of a substance. One mole of an ideal gas at standard pressure and temperature, STP (273 K and 1 bar) occupies 22.7 litres.
- In ionic substances, molar mass is numerically equal to the formula mass of the compound expressed in grams.
- If the molar mass of a substance is known, then the amount of a substance present in a sample having a definite mass can be calculated. If M is the molar mass, then, the amount of substance n, present in a sample of mass m is

expressed as $n = \frac{m}{M}$.

- A chemical formula is used not only to represent the name of a compound but also to indicate its composition in terms of (i) relative number of atoms and (ii) relative number of moles of atoms.
- A molecular formula of a substance shows(i) the number of atoms of different elements in one molecule.(ii) the number of moles of atoms of different elements in one mole of molecule.
- An empirical formula shows only a ratio of (i) number of atoms, and (ii) moles of atoms in a compound.
- Molecular formula is always an integral multiple of the empirical formula.
- The empirical formula of a compound can be determined from its chemical analysis.
- In order to determine a compound's molecular formula, molecular mass also must be known.
- Stoichiometry is the quantitative study of the composition of chemical compounds (compound or formula stoichiometry) and of the substances consumed and formed in chemical reactions (reaction or equation stoichiometry).
- Chemical equations specify not only the identities of substances consumed and formed in a reaction, but also the relative quantities of these substances in terms of (a) atoms, molecules, and formula units and (b) moles of these entities.
- A balanced chemical equation demonstrates that all the atoms present in the reactants are accounted for in the product; atoms are neither created nor destroyed in a reaction.

• The stoichiometric ratios among the moles of reactants shown in a balanced equation are useful for determining which substance is entirely consumed and which substance(s) is (are) left over.



TERMINAL EXERCISE

- 1. How many atoms are present in a piece of iron that has a mass of 65.0 g/ (atomic mass; Fe = 55.9 amu).
- 2. A piece of phosphorus has a mass of 99.2 g. How many moles of phosphorus, P_4 are present in it? (atomic mass, P = 31.0 amu)
- 3. Mass of 8.46×10^{24} atoms of fluorine is 266.95 g. Calculate the atomic mass of fluorine.
- 4. A sample of magnesium consists of 1.92×10^{22} Mg atoms. What is the mass of the sample in grams? (atomic mass = 24.3 amu)
- 5. Calculate the molar mass in $g \mod^{-1}$ for each of the following:
 - (i) Sodium hydroxide, NaOH
 - (ii) Copper Sulphate $CuSO_4$.5 H_2O .
 - (iii) Sodium Carbonate, $Na_2CO_3 . 10H_2O$
- 6. For 150 gram sample of phosphorus trichloride (PCl₃), calculate each of the following:
 - (i) Mass of one PCl_3 molecule.
 - (ii) The number of moles of PCl_3 and Cl in the sample.
 - (iii) The number of grams of Cl atoms in the sample.
 - (iv) The number of molecules of PCl₃ in the sample.
- 7. Find out the mass of carbon-12, that would contain 1×10^{19} atoms.
- 8. How many atoms are present in 100 g sample of C-12 atom?
- 9. How many moles of CaCO₃ would weigh 5 g?
- 10. If you require 1.0×10^{23} molecules of nitrogen for the reaction N₂ + 3H₂ \rightarrow 2NH₃.
 - (i) What is the mass (in grams) of N_2 required?
 - (ii) How many moles of NH_3 would be formed in the above reaction from 1.0×10^{23} molecules of N_2 ?
 - (iii) What volume would NH₃ gas formed in (ii) occupy at STP?

MODULE - 1

Some Basic Concepts of Chemistry



Notes

Some Basic Concepts of Chemistry



Atoms, Molecules and Chemical Arithmetic

11. Write empirical formulae of the following compounds:

CO, Na₂SO₃, C_4H_{10} , H_2O_2 , KC1

- 12. The empirical formula of glucose is CH_2O which has a formula mass of 30 amu. If the molecular mass of glucose is 180 amu. Determine the molecular formula of glucose
- 13. What is ratio of masses of oxygen that are combined with 1.0 gram of nitrogen in the compound NO and N_2O_3 ?
- 14. A compound containing sulphur and oxygen on analysis reveals that it contains 50.1% sulphur and 49.9% oxygen by mass. What is the simplest formula of the compound?
- 15. Hydrocarbons are organic compound composed of hydrogen and carbon. A, 0.1647 g sample of a pure hydrocarbon on burning in a combustion tube produced 0.5694 g of CO_2 and 0.0845 g of H_2O . Determine the percentage of these elements in the hydrocarbon.
- 16. On combustion 2.4 g of a compound of carbon, hydrogen and oxygen gave 3.52 g of CO₂ and 1.44 g of H₂O. The molecular mass of the compound was found to be 60.0 amu.
 - (a) What are the masses of carbon, hydrogen and oxygen in 2.4 g of the compound?
 - (b) What are the empirical and molecular formulae of the compound?
- 17. (i) What mass of oxygen is required to react completely with 24 g of CH_4 in the following reaction?

 $CH_4(g) + 2O_2(g) \rightarrow CO_2(g) + 2H_2O(1)$

- (ii) How much mass of CH_4 would react with 96 g of oxygen.
- 18. In the reaction $H_2 + C1_2 \rightarrow 2HC1$

How many grams of chlorine, $C1_2$ are needed to react completely with 0.245 g of hydrogen, H_2 , to give hydrogen chloride, HC1? How much HC1 is formed?

- 19. 3.65 g of H_2 and 26.7 g of O_2 are mixed and reacted. How many grams of H_2O are formed?
- 20. Caustic soda NaOH can be commercially prepared by the reaction of Na_2CO_3 with slaked line, $Ca(OH)_2$. How many grams of NaOH can be obtained by treating 2.0 kg of Na_2CO_3 with $Ca(OH)_2$?
- 21. A portable hydrogen generator utilizes the reaction

 $CaH_2 + H_2O \rightarrow Ca(OH)_2 + 2H_2$

How many grams of H₂ can be produced by a 100 g cartridge of CaH₂?

- 22. The reaction $2Al + 3MnO \rightarrow Al_2O_3 + 3Mn$ proceeds till the limiting substance is consumed. A mixture of 220 g Al and 400 g MnO was heated to initiate the reaction. Which initial substance remained in excess and by how much ? (Al = 27, Mn = 55).
- 23. $KClO_4$ may be prepared by means of following series of reactions

 $Cl_2 + 2KOH \rightarrow KCl + KClO + H_2O$

3KClO \rightarrow 2KCl + KClO₃

 $4\text{KClO}_3 \rightarrow 3\text{KClO}_4 + \text{KCl}$

How much Cl_2 is needed to prepare 400 g KClO₄ by the above sequence?

(K = 39, Cl = 35.5, O = 16, H = 1)

- 24. 2.0 g of a mixture of Na_2CO_3 and $NaHCO_3$ was heated when its weight reduced to 1.876 g. Determine the percentage composition of the mixture.
- 25. Calculate the weight of 60 % sulphuric acid required to decompose 150 g of chalk (calcium carbonate). Given Ca = 40, C = 12, O = 16, S = 32)



1.1

- 1. Health, medicine, energy, food, agriculture etc.
- 2. Leucippus and his student Democritus
- 3. In every chemical reaction total masses of all the reactants is equal to the masses of all the products.
- 4. An atom is extremely small particles of matter that retains its identity during chemical reaction.
- 5. Molecule is an aggregate of at least two atoms in a definite arragement held togethrer its chemical forces.
- 6. It is derived from the Latin name of sodium i.e. Natrium
- 7. An elements comprises of atoms of one type only while a compound comprises atoms of two or more types combined in a simple but fixed ratio.

1.2

- 1. Kilogram
- 2. μg

3. (i) h (ii) n

CHEMISTRY



Some Basic Concepts of Chemistry



39

Some Basic Concepts of Chemistry



(i) Megasecond, 10^6 s 4. (ii) millisecond, 10^{-3} s.

1.3

- Moles of N₂ gas = $\frac{4.22 \times 10^{23} \text{ molecules}}{6.022 \times 10^{23} \text{ molecules mol}^{-1}} = 0.70 \text{ mol}$ 1.
- Amount of magnesium (moles) = $\frac{8.46 \times 10^{24} \text{ atoms}}{6.022 \times 10^{23} \text{ atoms mol}^{-1}} = 14.05 \text{ mol}$ 2.
- No. of Cl₂ molecules in 0.25 mol Cl₂ = $0.25 \times 6.022 \times 10^{23}$ molecules 3. = 1.5055×10^{23} molecules

Since each Cl₂ molecule has 2 Cl atoms, the number of Cl atoms = $2 \times 1.5055 \times 10^{23} = 3.011 \times 10^{23}$ atoms.

Atoms, Molecules and Chemical Arithmetic

1.4

Molar mass of hydrogen chloride = molar mass of HCl 1.

- $= 1 \mod \text{of H} + 1 \mod \text{of Cl}$ $= 1.0 \text{ g mol}^{-1} + 35.5 \text{ g mol}^{-1}$ $= 36.5 \text{ g mol}^{-1}$ Molar mass of argon atoms = mass of 1 mol of argon 2. = mass of 6.022×10^{23} atoms of argon. $= 6.634 \times 10^{-26} \text{ kg} \times 6.022 \times 10^{23} \text{ mol}^{-1}$ $= 39.95 \times 10^{-3} \text{ kg mol}^{-1}$ $= 39.95 \text{ g mol}^{-1}$
- Molar mass of KNO_3 = mass of 1 mol of K + mass of 1 mol of N + mass of 3 3. mol of O.

Since molar mass of an element is numerically equal to its atomic mass but has the units of g mol⁻¹ in place of amu = $39.1 \text{ g} + 14.0 \text{ g} + 3 \times 16.0 \text{ g}$

	\therefore Molar mass of KNO ₃	$= 39.1 \text{ g} + 14.0 \text{ g} + 48.0 \text{ g} = 101.1 \text{ g} \text{ mol}^{-1}$
4.	Mass of 1 mol of Na_3PO_4	= $3 \times (\text{mass of 1mol of Na}) + \text{mass of 1 mol}$ of P + $4 \times (\text{mass of 1mol of oxygen})$
		= 3 (23.0 g) + 31.0 g + 4(16.0) g
		= 69.0 g + 31.0 g + 64.0 g = 164.0 g
	: Mass of 0.146 mol of $Na_3PO_4 = 0.146 \times 164.0 \text{ g} = 23.94 \text{ g}$	

1.5

- 1. Moles of Cu atoms in 3.05 g copper = $\frac{3.05 \text{ g}}{63.5 \text{ g mol}^{-1}} = 0.048 \text{ mol}$
- 2. Moles of gold, $Au = \frac{12.6 \text{ g}}{197 \text{ g mol}^{-1}} = 0.064 \text{ mol}$
- 3. Molar volume of any gas at STP (298 K, 1 bar) = 22.7 L
 ∴ Volume occupied by 2.5 mol CO₂ at STP = 2.5 × 22.7 L = 56.75 L

1.6

- 1. Molar mass of $\text{Fe}_{3}\text{O}_{4} = 3 \times 56.0 + 4 \times 16.0$ = (168.0 + 64.0) = 232.0 g mol⁻¹
 - Percentage of Fe = $\frac{168.0}{232.0} \times 100 = 72.41\%$

Percentage of O $= \frac{64.0}{232.0} \times 100 = 27.59\%$

2. (a) Molar mass of $SrCO_3 = 87.6 + 12.0 + 48.0 = 147.6 \text{ g mol}^{-1}$

Percentage of carbon C in SrCO₃ = $\frac{12.0}{147.6} \times 100 = 8.13\%$

(b) Molar mass of $H_2SO_4 = 2.0 + 32.1 + 64.0 = 98.1 \text{ g mol}^{-1}$ Molar mass of $SO_3 = 32.1 + 48.0 = 80.1 \text{ g mol}^{-1}$

Percentage of SO₃ in H₂SO₄ = $\frac{80.1 \times 100}{98.1}$ = 81.65%

3. Substance Empirical formula

H_2O_2	НО
$C_6 H_{12}$	CH ₂
Li ₂ CO ₃	Li ₂ CO ₃
$C_2H_4O_2$	CH ₂ O
S ₈	S
H ₂ O	H ₂ O
$B_2 H_6$	BH ₃
O ₃	O ₃
S ₃ O ₉	SO ₃
N_2O_3	N_2O_3

MODULE - 1



Some Basic Concepts of Chemistry



4. Percentage of carbon = 53.1%Percentage of Oxygen = 46.9%

Suppose we take 100 g of the substance then moles of carbon

$$=\frac{53.1}{12.0}$$
 g = 4.43 mol

Atoms, Molecules and Chemical Arithmetic

mole of oxygen = $\frac{46.0}{16.0}$ = 2.93 mol

molar ratio of C and O = $\frac{4.43}{2.93}$: $\frac{2.93}{2.93}$

= 1.50 : 1 or 3 : 2

Empirical formula of the compound is C₃O₂

1.7

1. In equation + $3H_2(g) \rightarrow 2NH_3(g)$ $N_2(g)$ 3 mol 1 mol 2 mol $0.207 \text{ mol of } N_2 \text{ gives } 0.414 \text{ mol of } NH_3$ $0.414 \text{ mol of } \text{NH}_3 = 0.414 \text{ mol} \times 17.0 \text{ g mol}^{-1} = 7.038 \text{ g of } \text{NH}_3$ 22.6 g of hydrogen = $\frac{22.6}{2.0}$ = 11.3 mol of hydrogen 11.3 mol of hydrogen will give $\frac{2}{3} \times 11.3$ mol of NH₃ = 7.53 mol Therefore, mass of $NH_3 = 7.53 \text{ mol} \times 17.0 \text{ g mol}^{-1} = 128.01 \text{ g}$ 2. $C_2H_4(g) + 3O_2(g)$ $\rightarrow 2CO_2(g)$ $2H_{2}O(g)$ + 1 mol 3 mol 2 mol 2 mol (a) 4.16×10^{-2} mol of C₂H₄ will consume $3 \times 4.16 \times 10^{-2}$ mol of oxygen = 12.48×10^{-2} = 1.248×10^{-1} mol of O₂ (b) moles of H_2O formed = $2 \times 4.16 \times 10^{-2}$ mol $= 8.32 \times 10^{-2} \text{ mol of H}_2\text{O}$

MODULE - II

ATOMIC STRUCTURE AND CHEMICAL BONDING

- 2. Atomic Structure
- 3. Periodic Table and Periodicity in Properties
- 4. Chemical Bonding

2

ATOMIC STRUCTURE

Chemistry has been defined as the study of matter in terms of its structure, composition and the properties. As you are aware, matter is made up of atoms, and therefore an understanding of the structure of atom is very important. You have studied in your earlier classes that the earliest concept of atom (smallest indivisible part of matter) was given by ancient Indian and Greek philosophers (600-400 BC). At that time there were no experimental evidence. The origin of the concept of atom was based on their thoughts on 'What would happen if we continuously keep dividing matter'. John Dalton revived the concept of atom in the beginning of nineteenth century in terms of his **atomic theory** which successfully explained the laws of chemical combination. Later experiments showed that the atom is not indivisible but has an internal structure.

In this lesson you will learn about the internal structure of an atom which will help you to understand the correlations between its structure and properties. You would learn about these in the later lessons.



OBJECTIVES

After reading this lesson you will be able to :

- explain the atomic number, isotopes and isobars;
- recognize the fundamental particles of atom;
- describe Rutherford's experiment and explain its results;
- define electromagnetic radiation;
- list and define the characteristic parameters of electromagnetic radiation;
- discuss line spectrum of hydrogen;
- explain Bohr's postulates and discuss his model;
- draw energy level diagram of hydrogen atom showing different series of lines in its spectrum;

MODULE - 2

Atomic Structure and Chemical Bonding



CHEMISTRY

Atomic Structure and Chemical Bonding

•



- **Atomic Structure**
- to explain the stability of half filled and completely filled orbitals;
- explain wave particle duality of matter and radiation;
- formulate Heisenberg's uncertainty principle;
- explain the need for quantum mechanical model;
- draw probability pictures of an electron in an atom;
- list quantum numbers and discuss their significance;
- draw the shapes of s, p and d orbitals;
- recognize nodal plane;
- explain Pauli's exclusion principle;
- define Aufbau principle;
- explain Hund's rule of maximum multiplicity; and
- explain the stability of half filled and fully filled orbital.

2.1 DISCOVERY OF FUNDAMENTAL PARTICLES OF ATOM

In 1897 J.J. Thomson discovered **electron** as a constituent of atom. He determined that an electron had a negative charge and had very little mass as compared to that of the atom. Since an atom was found to be electrically neutral it was inferred that some source of positive charge must be present in the atom. This soon led to the experimental discovery of the proton, which is a positively charged subatomic particle. Proton was found approximately 1840 times heavier than an electron. Further experiments revealed that the atomic masses were more than that expected from the presence of just protons and electrons in the atom. For example, the mass of helium atom was expected to be double that of hydrogen atom but was actually found to be almost four times the mass of hydrogen atom. This suggested the presence of neutral particles with mass comparable to that of protons in the atom. Sir James Chadwick in 1932 discovered this neutral particle and called **it neutron** subsequently. Thus we may conclude that atoms are not indivisible but are made up of three fundamental particles whose characteristics are given in Table 2.1.

Particle	Symbol	Mass/ kg	Actual Charge / C	Relative charge		
Electron	е	$9.109\ 389 \times 10^{-31}$	$-1.602\ 177 \times 10^{-19}$	-1		
Proton	р	$1.672\ 623 \times 10^{-27}$	$1.602\ 177 \times 10^{-19}$	+1		
Neutron	n	$1.674\ 928 \times 10^{-27}$	0	0		

Table 2.1 Fundamental particles of atom and their characteristics

Since atoms are made up of still smaller particles, they must have an internal structure. In the next section we shall take up some of the earlier ideas about the internal structure of atom.



- 1. Compare the mass of an electron with that of the proton.
- 2. What is a fundamental particle?
- 3. What is the name given to neutral particles in the atom?

2.2 ATOMIC NUMBER, MASS NUMBER, ISOTOPES AND ISOBARS

All atoms can be identified by the number of protons and neutrons they contain. The *atomic number* (Z) *is the number of protons in the nucleus of each atom. of an element.* In, a neutral atom the number of protons is equal to the number of electrons, so the atomic number also indicates the number of electrons present in the atom. The chemical identity of an atom can be determined solely from its atomic number. For example, the atomic number of nitrogen is 7. This means that each neutral nitrogen atom has 7 protons and 7 electrons. Or, viewed another way, every atom in the universe that contains 7 protons is correctly named "nitrogen."

The mass number (A) is the total number of neutrons and, protons present in the nucleus of an atom of an element. Except for the most common form of hydrogen, which has one proton and no neutrons, all atomic nuclei contains both protons and neu-trons. In general the mass number is given by

mass number = *number of protons* + *number of neutrons* = *atomic number* + *number of neutrons*

The number of neutrons in an atom is equal to the difference between the mass mem-ber and the atomic number, or (A - Z). For example, the mass number of fluorine is 19 and the atomic number is 9 (indicating 9 protons in the nucleus). Thus the number of neutrons in an atom of fluorine is 19 - 9 = 10. Note that the atomic number, num-ber of neutrons, and mass number all must be positive integers (whole numbers).

Atoms of a given element do not all have the same mass. Most elements have two or more *isotopes, atoms that have the same atomic number but different mass numbers.* For example, there are three isotopes of hydrogen. One, simply known as hydrogen, has one proton and no neutrons. The *deturium* isotope contains one proton and one neutron, and *tritium* has one proton and two neutrons. The accepted way to denote the atomic number and mass number of an atom of an element (X) is as follows:

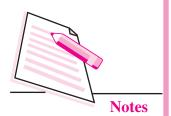
MODULE - 2

Atomic Structure and Chemical Bonding



47

Atomic Structure and Chemical Bonding



Atomic Structure

mass number

AZX atomic number

Thus, for the isotopes of hydrogen, we write

$^{1}_{1}$ H	$^{2}_{1}$ H	$^{3}_{1}$ H
hydrogen	deuterium	tritium

As another example, consider two common isotopes of uranium with mass numbers of 235 and 238, respectively:

$$^{235}_{92}$$
U $^{238}_{92}$ U

The first isotope is used in nuclear reactors and atomic bombs, whereas the second isotope lacks the properties necessary for these applications. With the exception of hydrogen, which has different names for each of its isotopes, isotopes of elements are identified by their mass numbers. Thus the above two isotopes are called uranium-235 (pronounced "uranium two thirty-five") and uranium-238 (pronounced "uranium two thirty-eight").

The chemical properties of an element are determined primarily by the protons and electrons in its atoms; neutrons do not take part in chemical changes under normal conditions. Therefore, isotopes of the same element have similar chemistries, forming the same types of compounds and displaying similar reactivities.

The following example shows how to calculate the number of protons, neutrons, and electrons using atomic numbers and mass numbers.

Example 2.1: Give the number of protons, neutrons, and electrons in each of the following species:

(a)
$${}^{17}_{8}O$$
 (b) ${}^{199}_{80}Hg$ (c) ${}^{200}_{80}Hg$

Solution:

(a) The atomic number is 8, so there are 8 protons. The mass number is 17, SO the number of neutrons is 17 - 8 = 9. The number of electrons is the same as the number of protons, that is, 8.

(b) The atomic number is 80, so there are 80 protons. The mass number is 199, so the number of neutrons is 199 - 80 = 119. The number of electrons is 80.

(c) Here the number of protons is the same as in (b), or 80. The number of neutrons is 200 - 80 = 120. The number of electrons is also the same as in (b), 80. The species in (b) and (c) are chemically similar isotopes of mercury.

2.3 EARLIER MODELS

Once it was established that the atom is not indivisible, the scientists made attempts to understand the structure of the atom. A number of models have been proposed for the internal structure of the atom. The first attempt to describe the structure of atom in terms of a model was made by J.J Thomson.

2.3.1 Thomson's Model

On the basis of his experiments on discharge tubes, Thomson proposed that atoms could be considered as a large positively charged body with a number of small negatively charged electrons scattered throughout it. This model (Fig. 2.1) was called as plum pudding model of the atom.



Fig. 2.1 : A pictorial representation of Thomson's plum-pudding model

The electrons represent the plums in the pudding made of positive charge. It is sometimes also called as **watermelon model**. In this, the juicy pulp of the watermelon represents the positive charge and the seeds represent the electrons.



J.J.Thomson (1856-1940) Won Nobel prize in Physics in 1906



Ernest Rutherford (1871-1937) Won Nobel prize in Chemistry in 1908

2.3.2 Rutherford's Experiment

Ernest Rutherford performed an experiment called 'Gold Foil Experiment' or 'áray scattering experiment' to test the structure of an atom as proposed by Thomson. In this experiment a beam of fast moving alpha particles (positively charged helium ions) was passed through a very thin foil of gold. He expected that the alpha

MODULE - 2



Atomic Structure and Chemical Bonding



Notes

particles would just pass straight through the gold foil and could be detected by a photographic plate. But, the actual results of the experiment (Fig. 2.2) were quite surprising. It was observed that most of the α -particles did pass straight through the foil but a number of particles were deflected from their path. Some of these deflected slightly while a few deflected through large angles and about 1 in 10,000 á- particles suffered a rebound.

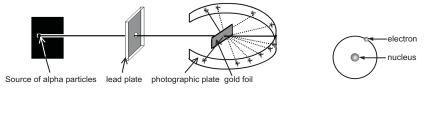


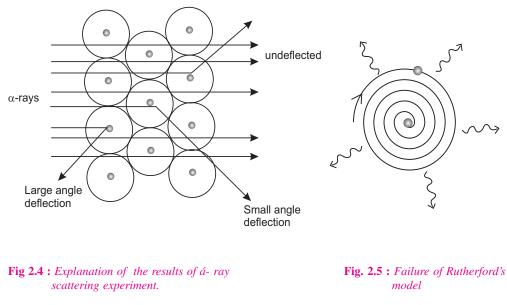
Fig 2.2: Schematic representation of Rutherford's α -ray scattering experiment.

Fig 2.3 : Schematic representation of Rutherford's model

These results led Rutherford to conclude that :

- the atom contained some dense and positively charged region located at the • center of the atom that he called as nucleus.
- all the positive charge of the atom and most of its mass was contained in the nucleus.
- the rest of the atom would be empty space which contained the much • smaller and negatively charged electrons (Fig. 2.3).

The model proposed by Rutherford explained the observation in the α -ray scattering experiments as shown below in Fig 2.4.



However, there was a problem with the Rutherford's model. According to the

Atomic Structure

Maxwell's theory of electromagnetic radiation, a charged particle undergoing acceleration would continuously emit radiation and lose energy. Since the electron in the atom is also a charged particle and is under acceleration, it is expected to continuously lose energy. As a consequence, the electron moving around the nucleus would approach the nucleus by a spiral path (Fig. 2.5) and the atom would collapse. However, since it does not happen we can say that the Rutherford's model failed to explain the stability of the atom.

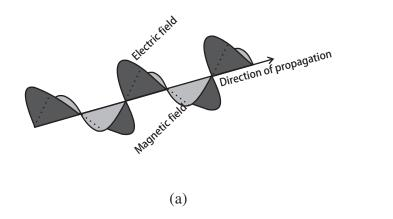
The next attempt to suggest a model for atom was made by Neils Bohr, a student of Rutherford. This model used the concept of quantisation of energy of electrons in the atom. Since this fact was suggested by line spectrum of hydrogen atom it is worthwhile to understand the meaning of a spectrum. For this we begin with the understanding of the nature of an electromagnetic radiation.

INTEXT QUESTION 2.2

- 1. List the three constituent particles of an atom.
- 2. What was the aim of Rutherford's α -rays scattering experiment?
- 3. Briefly describe Rutherford's model of an atom.
- 4. On what basis was the Rutherford's model rejected?

2.4 ELECTROMAGNETIC RADIATIONS

Electromagnetic radiation is a kind of energy, which is transmitted through space in the form of electric and magnetic fields. These do not require any medium to propagate. Visible light, radiant heat, radio waves, X-rays and gamma radiation are some of the examples of electromagnetic radiations. According to the Maxwell's theory, an electromagnetic radiation can be visualised as oscillating electric and magnetic fields. These travel as waves in the planes perpendicular to each other and also to the direction of propagation (Fig. 2.6 (a)). These radiations travel with the velocity of light $(3.0 \times 10^8 \text{ m s}^{-1})$.



MODULE - 2



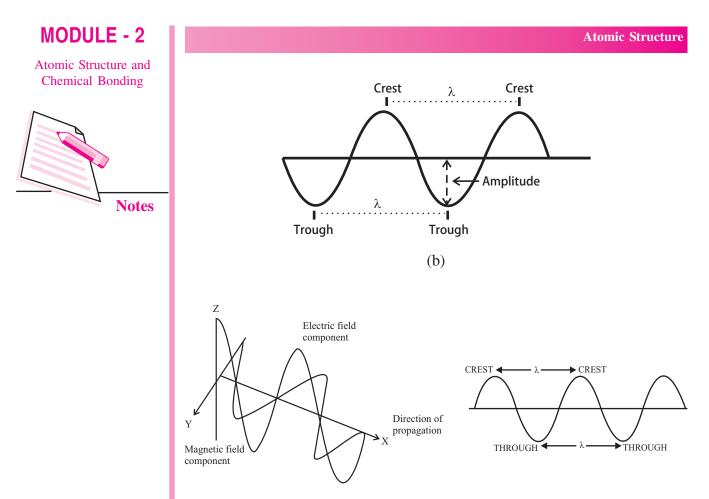


Fig. 2.6 : (a) An electromagnetic wave showing electric and magnetic fields travelling in planes perpendicular to each other and also to the direction of propagation (b) Characteristics of electromagnetic wave

2.4.1 Characteristic Parameters of Electromagnetic Radiations

The electromagnetic radiations are characterized by a number of parameters. These are

Amplitude: This refers to the **maximum height to which the wave oscillates**. It equals the height of the crests or depth of the troughs.

Wavelength : It is the linear **distance between two consecutive wave-crests or wave- troughs** as shown in Fig. 2.6(b). It is represented by a Greek letter lambda (λ) and is expressed in terms of m, cm, nm or Angstrom (1Å = 10⁻¹⁰ m).

Frequency: It is defined as the **number of wave crests or wave troughs that pass through a given point per second**. It is represented by a Greek letter nu (v) and is expressed in terms of s⁻¹(second inverse or per second). It is also called as Hz (Hertz).

Wave number: It equals the number of waves per unit length. It is denoted as \overline{v} (nu bar) and is equal to the reciprocal of the wavelength. The SI unit of \overline{v} is m⁻¹ (meter inverse). However, sometimes it is also expressed as cm⁻¹ (centimeter inverse).

$$\overline{\nu} = \frac{1}{\lambda} \qquad \dots \quad (2.1)$$

Velocity: It is defined as the linear **distance travelled by the wave in one second**. The velocity in meters per second can be obtained by multiplying frequency in Hertz (s^{-1}) with wavelength in meters.

$$c = v \lambda$$
 or $v = \frac{c}{\lambda}$ (2.2)

The velocity of a radiation depends on the medium. In vacuum the velocity is equal to $3.00 \times 10^8 \text{ m s}^{-1}$.

The electromagnetic radiations also show the characteristics of particles. These are called as *quanta*. These quanta are actually bundles of energy. A quantum of visible light is called a *photon*. The energy of the quantum (or photon) is proportional to the frequency of the radiation. The two are related as

$$\mathbf{E} = h\mathbf{v} \qquad \dots (2.3)$$

The energy of the quantum can also be related to the wavelength or wave number as

$$E = h \frac{c}{\lambda}$$
 or $E = h c \overline{v}$... (2.4)

the energy of photon can be readily calculated from these equations if we know the frequency, wavelength or wave number.

Example 2.2 : A microwave radiation has a frequency of 12 gigahertz. Calculate the energy of the photon corresponding to this radiation. ($h = 6.626 \times 10^{-34}$ J s and 1 gigahertz = 10^9 Hz.).

Solution: The energy is given by the expression, E = hvSubstituting the values we get,

 $E = 6.626 \times 10^{-34} \text{ Js} \times 1.2 \times 10^{10} \text{ s}^{-1} = 7.95 \times 10^{-24} \text{ J}$

Example 2.3 : The green light has a wavelength of 535 nm. Calculate the energy of a photon of green light.

Solution: We know that

$$E = hv = \frac{hc}{\lambda} = \frac{(6.626 \times 10^{-34} \,\mathrm{Js}) \times (3.0 \times 10^8 \,\mathrm{ms}^{-1})}{535 \times 10^{-9} \,\mathrm{m}} = 3.71 \times 10^{-19} \,\mathrm{Js}$$

2.4.2 Electromagnetic Spectrum

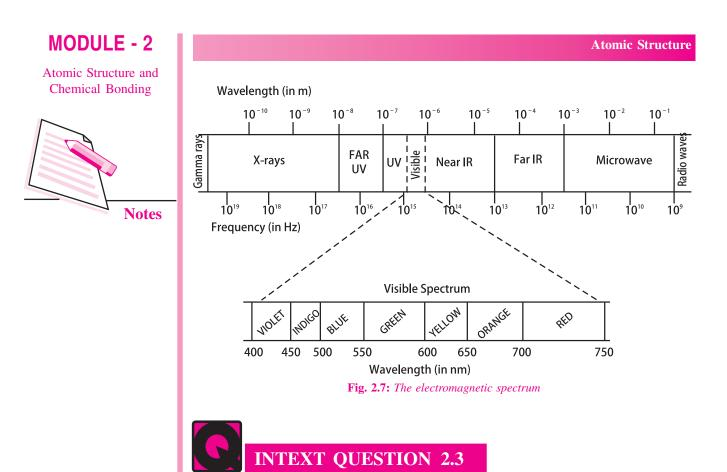
Depending on their characteristics (wavelength, frequency and wave number) electromagnetic radiations are of many types and constitute what is called as an electromagnetic spectrum (Fig. 2.7). The part of the spectrum that we can see is called visible spectrum and is a very small part of the overall spectrum.

CHEMISTRY

Atomic Structure and Chemical Bonding



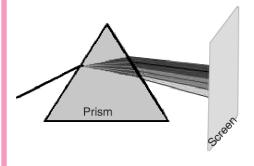
Notes



- 1. What is an electromagnetic radiation?
- 2. List any three characteristics of electromagnetic radiation.
- 3. What is wave number? How is it related to wave length?
- 4. What is the difference between a 'quantum' and a ' photon'?

2.5 LINE SPECTRUM

You know that when we pass a beam of sunlight through a prism we get a range of colours from violet to red (VIBGYOR) in the form of a spectrum (like rainbow). This is called a *continuous spectrum* because the wavelengths of the light varies continuously that is without any break. Let us take another example. You are



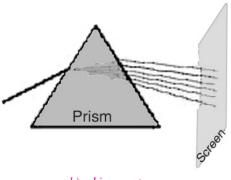


Fig. 2.8: a) a Continuous spectrum

b) a Line spectrum

aware of the flame tests for identifying cations in the qualitative analysis. Compounds of sodium impart a bright yellow colour to the flame, copper gives a green flame while strontium gives a crimson red coloured flame. If we pass such a light through a prism it gets separated into a set of lines. This is called as a *line spectrum*. Fig. 2.8 differentiates between a continuous and a line spectrum.

2.5.1 Line Spectrum of Hydrogen Atom

When an electric discharge is passed through a discharge tube containing hydrogen gas at low pressure, it emits some light. When this light is passed through a prism it splits up into a set of five lines. This spectrum is called the *line spectrum of hydrogen* (Fig. 2.9).

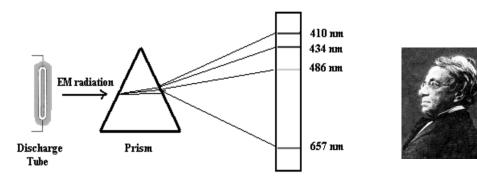


Fig. 2.9: A schematic diagram showing line spectrum of hydrogen in the visible range

Johann Balmer (1825-1898)

On careful analysis of the hydrogen spectrum it was found to consist of a few sets of lines in the ultraviolet, visible and infrared regions. These sets of lines were observed by different scientists. These spectral emission lines could be expressed in the form of a general formula as:

$$\overline{v} = \frac{1}{\lambda} = R_H \left(\frac{1}{n_1^2} - \frac{1}{n_2^2} \right) \text{ cm}^{-1} ; R_H = 109677 \text{ cm}^{-1} \qquad \dots (2.5)$$

Where n_1 and n_2 are positive integers ($n_1 < n_2$) and R_H is called Rydberg's constant. The different sets of lines observed in the hydrogen atom spectrum named after their discoverers and the values of n_1 and n_2 are given in the Table 2.2.

Series	n ₁	n ₂	Region of spectrum
Lyman	1	2,3,4	Ultraviolet
Balmer	2	3,4,5	Visible
Paschen	3	4,5,6	Infrared
Bracket	4	5,6,7	Infrared
Pfund	5	6,7,8	Infrared

T 11 A A C			
Table 2.2 : Summar	v of the emissio	n lines observed i	n hydrogen spectrum

MODULE - 2

Atomic Structure and Chemical Bonding



Notes

Atomic Structure and Chemical Bonding



Notes

The line spectrum of hydrogen atom was explained by Bohr's model, which is discussed in section 2.5.

Example 2.4 : Calculate the wavelength of the Balmer line corresponding to $n_{2} = 3$.

Solution: According to Balmer series $\overline{v} = R_H \left(\frac{1}{2^2} - \frac{1}{n_2^2} \right)$

where $R_{\rm H} = 109,677 \, {\rm cm}^{-1}$

For
$$n_2 = 3$$
; $\overline{\nu} = 109,677 \left(\frac{1}{2^2} - \frac{1}{3^2}\right) = 109,677 \left(\frac{5}{36}\right)$
Since, $\lambda = \frac{1}{\overline{\nu}}; \lambda = \frac{36}{109,677 \times 5}$
= 6.56 x 10⁻⁵ cm
= 656 nm

2.6 BOHR'S MODEL

In 1913, Niels Bohr (1885-1962) proposed another model of the atom where electrons move around the nucleus in circular paths. Bohr's atomic model is built upon a set of postulates, which are as follows :

1. The electrons move in a definite circular paths around the nucleus (Fig 2.10). He called these circular paths as orbits and postulated that as long as the electron is in a given orbit its energy does not change (or energy remains fixed). These orbits were therefore referred to as stationary orbits or stationary states or non radiating orbits.



Fig. 2.10: Bohr's model



Bohr won the Nobel Prize in Physics in 1922 for his work.

2. The electron can change its orbit by absorbing or releasing energy. An electron at a lower (initial) state of energy, E_i can go to a higher (final) state of energy, E_f by absorbing a single photon of energy as given by

$$E = hv = E_f - E_i \qquad \dots (2.6)$$

Similarly, when electron changes its orbit from a higher (initial) state of energy E_i to a lower (final) state of energy E_f , a single photon of energy hi is released (Fig. 2.11).



Fig. 2.11 : Absorption and emission of photon causes the electron to change its energy level.

3. The angular momentum of an electron of mass m_e moving in a circular orbit of radius r and velocity v is an integral multiple of $h/2\pi$.

$$m_e vr = \frac{nh}{2\pi} \qquad \dots (2.7)$$

where *n* is a positive integer, known as the **principal quantum number**.

Bohr obtained the following expressions for the energy of an electron in stationary states of hydrogen atom by using his postulates :

Energy of the orbit,
$$E_n = -R_H\left(\frac{1}{n^2}\right)$$
 ...(2.8)

Bohr could correlate
$$R_{\rm H}$$
 to other properties as $R_{\rm H} = \frac{mz^2 e^4}{8h^2 \varepsilon_0^2}$; ...(2.9)

where,

m = mass of the electronh = Planck's constantz = nuclear charge $\varepsilon_0 = permitivitty of the medium<math>e = electronic charge$ $\epsilon_0 = permitivitty of the medium$

The negative sign in the energy expression means that there is an attractive interaction between the nucleus and the electron. This means that certain amount of energy (called ionisation energy) would be required to remove the electron from the influence of the nucleus in the atom. You may note here that the energies of the Bohr orbits are inversely proportional to the square of the **quantum number** n. As n increases the value of the energy increases (becomes lesser negative or more positive). It means that as we go farther from the nucleus the energy of the orbit goes on increasing.

2.6.1 Explanation of Line Spectrum of Hydrogen Atom

As per the second postulate mentioned above, the energy emitted in the transition of a single electron from an initial stationary state of energy E_i to a final stationary state of energy E_f is given as $hv = E_i - E_f$. Substituting the expressions for energy from eq. 2.8 we can get the formula given in eq.2.5. Thus Bohr's model provides an explanation for the observed line spectrum of hydrogen as summarized in

MODULE - 2

Atomic Structure and Chemical Bonding



Notes

Atomic Structure and Chemical Bonding



Table 2.2. Fig. 2.12 shows the energy level diagram for hydrogen atom and the transitions responsible for the observed line spectrum.

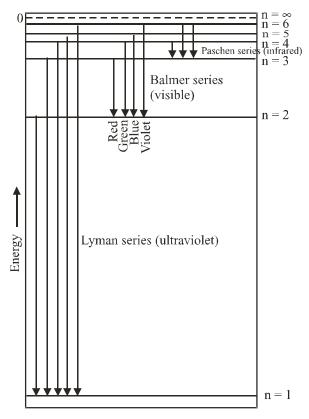


Fig. 2.12: Energy level diagram for H-atom, showing various transitions responsible for the observed line spectrum

INTEXT QUESTION 2.4

- 1. What is the difference between a line spectrum and a continuous spectrum?
- 2. What are the main postulates of Bohr's model?
- 3. How does the energy of a Bohr orbit vary with the principle quantum number 'n'.

2.7 WAVE – PARTICLE DUALITY

In section 2.3 you have learnt about the wave nature of light. As you are aware that some of the properties of light e.g., diffraction and interference can be explained on the basis of its wave nature. On the other hand some other properties like photoelectric effect and scattering of light can be explained only on the basis of particle nature of light. Thus light has a dual nature possessing the properties of both a wave and a particle, i.e., light could under some conditions behave like a particle and under other conditions behave as a wave.

In 1923 a young French physicist, Louis de Broglie, argued that if light can show wave as well as particle nature, why should particles of matter (e.g., electron) not possess wave like characteristics? He proposed that matter particles should indeed have a wave nature and said that a particle of mass *m* moving with a velocity *v* has an associated wavelength, λ (some times called *de Broglie wavelength*) given by the formula;

$$\lambda = \frac{h}{mv}$$
 or $\lambda = \frac{h}{p}$

Where p(=mv) is the momentum of the particle. The de Broglie wavelength of a body is inversely proportional to its momentum. Since the magnitude of *h* is very small, the wavelength of the objects of our everyday world would be too small to be observed. Let us make a calculation to see this.

Example 2.5 : Calculate the de Broglie wavelength associated with a cricket ball weighing 380 g thrown at a speed of 140 km per hour.

Solution: Mass of the cricket ball = $380 \text{ g} = 380 \times 10^{-3} \text{ kg} = 0.38 \text{ kg}$

Speed or Velocity = $140 \text{ km/hr} = (140 \times 1000)/3600$

$$= 38.89 \text{ m s}^{-1}$$

The wavelength associated with the cricket ball will be

$$\lambda = \frac{h}{mv} = \frac{6.626 \times 10^{-34} \text{ JS}}{(0.380 \text{ kg}) (38.89 \text{ m s}^{-1})}$$
$$= 4.48 \times 10^{-35} \text{ m} (\text{J} = \text{kg m}^2 \text{ s}^{-2})$$

de-Broglie (1892-1987) de-Broglie proposed the theory of wave-particle dualism as a part of his PhD thesis in 1924. He got the physics Nobel prize in 1929

If the electrons show wave nature then a beam of these electrons is expected to show diffraction which is a property of waves. In 1927 G.P. Thomson and C.J. Davisson demonstrated the diffraction of electron waves by the crystal lattice of nickel (Fig. 2.13). Thus electrons also show a dual nature. That is, sometimes these show particle nature while at some other times they show wave nature.




Fig. 2.13: Electron diffraction pattern from nickel crystal

MODULE - 2

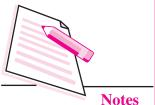
Atomic Structure and Chemical Bonding



...(2.10)

MODULE - 2

Atomic Structure and Chemical Bonding



2.8 HEISENBERG'S UNCERTAINTY PRINCIPLE

An important consequence of the wave-particle duality of matter and radiation was discovered by Werner Heisenberg in 1927 and is called the **uncertainty** principle. According to this principle it is not possible to simultaneously measure both the *position* and *momentum (or velocity)* of an electron accurately. In simple words we may state that more accurately you measure a particle's position, the less accurately you're able to measure its momentum, and vice versa. Mathematically, the Heisenberg principle can be expressed in terms of an inequality

$$\ddot{A}x\ddot{A}p \geq \frac{h}{4\pi}$$



Werner Heisenberg (1901-1976) Heisenberg got the physics. Nobel prize in 1932

$$x \ddot{A}p \geq \frac{h}{4\pi}$$

Where $\ddot{A}x$ and $\ddot{A}p$ are the uncertainities in the measurements of position and momentum respectively. If the position of an object is known exactly (i.e., $\ddot{A}x =$ 0), then the uncertainty in the momentum must be infinite, meaning that we cannot say anything about the velocity. Similarly, if the velocity is known exactly, then the position would be entirely uncertain and the particle could be anywhere. It means that we cannot say anything about the position of the particle. In actual practice none of the two properties can be measured with certainty. Due to the small value of the Planck's constant, $h (6.626 \times 10^{-34} \text{ J s})$ this principle is not relevant while making measurements of large objects like car, bus or aeroplane etc.. It is relevant, only when you are making measurements on very small objects such as electrons.

...(2.11)

Heisenberg's principle questioned the validity of Bohr's model. It is so because according to Bohr's model we can precisely calculate the radius of the orbit (i.e., the position of the electron) and the velocity of electron in it. But it is not possible according to Heisenberg's principle. It motivated many scientists to develop newer models of the atom using the dual nature of the electron. This resulted into the development of a Quantum mechanical model or Wave Mechanical Model of the atom discussed in the next section.

INTEXT QUESTION 2.5

- 1. What do you understand by wave-particle duality?
- 2. Name the experiment that established the wave nature of electron.
- 3. Compute the de-Broglie wavelength associated with an electron moving with a velocity of 100 km /second? ($m_e = 9.1 \times 10^{-31} \text{kg}$)
- 4. State Heisenberg's Uncertainty Principle?

2.9 WAVE MECHANICAL MODEL OF ATOM

Wave Mechanical Model of atom was proposed by Erwin Schrödinger- an Austrian physicist in 1926. This model is basically a formalism or a mathematical recipe, which is based on some postulates that have no foundation in classical physics. The correctness of these postulates can be justified in terms of the correctness of the results predicted by them. According to this model, the motion of electron inside an atom could be described in terms of a mathematical function called, **wave function**, \emptyset (Greek letter, psi). The wave functions are assumed to contain all the information about the electron and are obtained by solving a differential equation called Schrödinger wave equation (SWE). The square of the wave function \emptyset^2 is a measure of the probability of finding an electron in a three dimensional space around the nucleus.

On solving the SWE for hydrogen atom we get a number of wave functions, which are characterized by three quantum numbers viz.,

- Principal quantum number, *n*
- Azimuthal quantum number, *l*
- Magnetic quantum number, m_1

These quantum numbers arise in the process of logically solving the wave equation. Every electron in an atom has a unique (different) set of quantum numbers which help to describe the three dimensional region where there is maximum probability of finding the electron. This region is called as *atomic orbital* or simply *orbital*.

2.9.1 Significance of Quantum Numbers

The three quantum numbers describe the size, shape, and orientation of the atomic orbitals in space. There is an additional quantum number which does not arise from the Schrödinger wave equation but is introduced to account for electron spin. The fourth quantum number thus help in designating the electrons present in the atom. Let us understand the significance of each of these quantum numbers.

Principal quantum number, n

The principal quantum number, n describes the energy level (or principal shell) of the electron within the atom. n can have only positive non zero integral values (i.e., n = 1,2,3,4...). This means that in an atom, the electron can have only certain energies. Thus we may say that n quantizes energy of the electron. The principal quantum number also determines the mean distance of the electron from the nucleus, i.e., its size. Greater the value of n, farther is the electron from the nucleus.



Atomic Structure and Chemical Bonding



Notes

Each principal shell can accommodate a maximum of $2n^2$ electrons, i.e.,

- n =1 number of electrons : 2 n =2 number of electrons : 8
 - n =3 number of electrons : 18 and so on...

Azimuthal quantum number, *l*

The azimuthal quantum number, *l* is related to the geometrical shape of the orbital. The value of *l* may be zero or a positive integer less than or equal to (n-1) (n is the principal quantum number), i.e., l = 0, 1, 2, 3, ..., (n-1). Different values of *l* correspond to different types of **subshells** and each subshell contains orbitals of a given shape.

l = 0, corresponds to s-subshell and contains the orbital with spherical shape called as s orbital.

l = 1, corresponds to **p**-subshell and contains the orbitals with a **dumb-bell shape** called as *p*-orbitals. There are three p-orbitals in each p-subshell

l = 2, corresponds to **d**-subshell and contains the orbitals with a **cloverleaf** shape called as *d*-orbitals.

l = 3, corresponds to **f**-subshell and contain *f*-orbitals. There are seven *f*-orbitals in each *f*-subshell.

The shapes of s, p and d orbitals will be discussed in the next subsection (3, 8, 2).

Magnetic quantum number, m_1

The quantum number, m_l , describes the direction or orientation of the orbital in space. The quantum number m_l may have any integral value from -l to +l. For example, for l = 1; m_l can have the values as -1,0 and 1.

Magnetic spin quantum number, m_s

The quantum number, m_{s_s} describes the spin of the electron i.e., whether it is clockwise or anticlockwise. The quantum number, m_s does not arise while solving SWE. The clockwise and anticlockwise direction of electron spin has arbitrarily been assigned the values as +1/2 and -1/2 respectively.

To sum up, let us take an example of an electron belonging to the third shell (n = 3). This electron can be in an *s*-subshell (l = 0) or a *p*-subshell (l = 1) or a *d*-subshell (l = 2). If it happens to be in a *p*-subshell it may be in any of the three possible *p* orbitals (corresponding to $m_l = -1, 0 + 1$ directed along *x*, *y* or *z*-axis. And within the orbital it may have clockwise $(m_s = +\frac{1}{2})$ or anti-clockwise $(m_s = -\frac{1}{2})$ direction of electron spin. The possible values of different quantum numbers for an electron belonging to the third shell are given in Table 2.3.

Principal quantum number, <i>n</i>	Azimuthal quantum number, <i>l</i>	Magnetic quantum number, <i>m</i> ₁	Magnetic spin quantum number, m _s
3	0	0	+1/2
			-1/2
	1	-1	+1/2
			-1/2
		0	+1/2
			-1/2
		+1	+1/2
			-1/2
	2	-2	+1/2
			-1/2
		-1	+1/2
			-1/2
		0	+1/2
			-1/2
		+1	+1/2
			-1/2
		+2	+1/2
			-1/2

Table 2.3 : The quantum numbers for an electron belonging to the third shell

MODULE - 2

Atomic Structure and Chemical Bonding



Notes

You may note here that the third shell can contain a maximum of 18 electrons and each of them, has a distinct set of four quantum numbers.



- 1. What do you understand by a Wave Function?
- 2. What is the difference between an orbit and an orbital?
- 3. What are quantum numbers? List different quantum numbers obtained from Schrödinger Wave Equation?
- 4. Give the significance of the principal, azimuthal and magnetic quantum numbers?

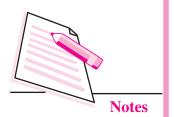
2.9.2 Shapes of Orbitals

We have defined an orbital as "*the three dimensional region of space around the nucleus where there is maximum probability of finding the electron*". Let us try to understand the meaning of an orbital by taking the example of 1s orbital

CHEMISTRY

MODULE - 2

Atomic Structure and Chemical Bonding



(n=1; l=0). This can be understood in terms of a radial probability curve. Such a curve gives the variation of the probability of finding the electron as a function of distance from the nucleus. For 1s orbital the radial probability curve (Fig. 2.14 (a)) shows that the probability of finding the electron in 1s orbital increases as we move away from the nucleus and reaches a maximum at a certain distance (= 0.0529 nm or 52.9 pm for hydrogen atom) and then decreases as we go further away from it and at a certain distance it becomes close to zero. The curve shows the radial probability for a given direction. The probability would be same for all possible directions. If we put all such curves together it would give a spherical distribution of the electron probability. Since the radial probability does not become zero at any distance, we cannot specify the size of the sphere. Therefore, the orbital is represented as a boundary surface diagram, which may be thought as a region of space, which contains 95 % of the probability of finding the electron, as indicated in Fig.2.14(b). Thus the 1s orbital is represented as a sphere.

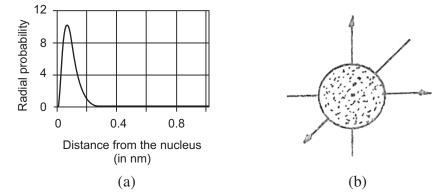


Fig. 2.14: (a) Radial probability curve for 1s orbital (b) Boundary surface diagram for 1s orbital

Similarly, the Fig. 2.15 (a) gives the radial probability curve for a 2s orbital while the Fig. 2.15 (b) shows the boundary surface diagram for the same. You can note two things here. First you may note that for a 2s orbital the boundary surface diagram is bigger as compared to a 1s orbital. Secondly, the radial probability curve shows two maxima. The probability initially increases, reaches a maximum then it decreases and comes close to zero. It increases again and decreases as we

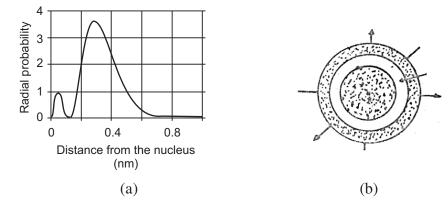
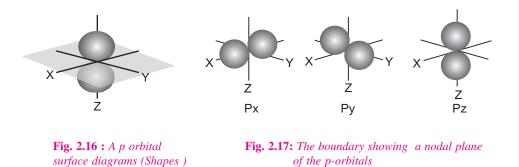


Fig.3.15: (a) Radial probability curve for 2s orbital (b) Boundary surface diagram for 2s orbital

move further away from the nucleus. The region where the probability comes close to zero (before increasing again) is called a *spherical node*. There are n-l-1 spherical nodes in an orbital.

A node is a region in space where the probability of finding the electron is close to zero.

p- orbital : Now when we draw the shape of a *p*-orbital (n = 1; l = 1) we get a shape as shown in the Fig. 2.16. This picture shows the shape of one of the three possible *p*-orbitals which is directed towards the z-axis; p_z . You may note that the probability picture for a p_z orbital consists of two lobes ; one along the positive z-axis and the other along the negative z-axis. Another important feature of a p-orbital is the absence of the electron probability in the XY- plane. Such a plane is called a *nodal plane*. The shapes of the three p-orbitals are given in Fig.2.17.



The Fig.2.18 gives the shapes of five possible *d*-orbitals. The d-orbitals also contain nodal planes. The five d- orbitals have different shapes but they all have same energies i.e., these are degenerate.

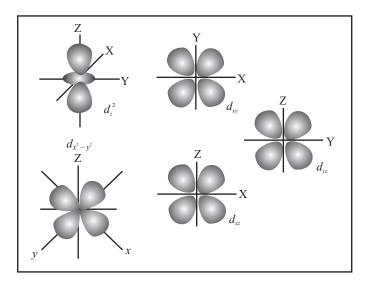


Fig. 2.18: The boundary surface diagrams (shapes) of the five d-orbitals

MODULE - 2

Atomic Structure and Chemical Bonding



Notes

Atomic Structure and Chemical Bonding



INTEXT QUESTIONS 2.7

- 1. What are the shapes of s,p and d orbitals?
- 2. Describe the shape of a 2s orbital. How is it different from that of a 1s orbital?
- 3. What do you understand by
 - (i) a spherical node?
 - (ii) a nodal plane?
- 4. How many spherical nodes will be there in 3s orbital ?

2.10 ELECTRONIC CONFIGURATION OF ELEMENTS

You have so far learnt that an atom consists of a positively charged nucleus surrounded by electrons present in orbitals of different shapes and sizes. These orbitals are part of different shells and sub-shells and are characterized by the three quantum numbers viz. n,l and m_l Let us now take up the distribution of electrons in these shells and sub-shells. Such a distribution of electrons is called **Electronic Configuration** and is governed by three basic rules or principles.

2.10.1 Aufbau (or building up) Principle

This principle is concerned with the energy of the atom and states that the electrons should occupy. The electrons occupy the orbitals in such a way that the energy of atom is minimum. In other words **the electrons in an atom are filled in the increasing order of their energies**. Now, how does one know the increasing order of the orbital energies? You have learnt above that the principal quantum number determines the energy of the orbitals. Higher the value of *n* higher the energy. This is true only for hydrogen atom. For other atoms, we need to consider both *n* and *l*. This means that **different sub-shells in a given shell have different energies**. The order of orbital energies can be determined by the following (n + l) rules.

Rule 1: An orbital with a lower value for (n + l) has lower energy. For example, the 4*s* orbital (n + l = 4+0=4) will be filled before a 3*d* orbital (n + l = 3 + 2 = 5).

Rule 2: If the value of (n + l) is same for two orbitals then the orbital with lower value of *n* will be filled first. For example, the 3*d* orbital (n + l = 3+2=5) will be filled before a 4*p* orbital (n + l = 4 + 1 = 5).

Following these rules the increasing order of the orbital energies comes out to be

1s < 2s < 2p < 3s < 3p < 4s < 3d < 4p < 5s < 4d < 5p < 6s

Atomic Structure

2.10.2 Pauli's Exclusion Principle

This principle concerns the spin of electrons present in an orbital. According to the Pauli's principle, *no two electrons can have all the four quantum numbers to be same*. For example, if a given electron in an atom has the set of four quantum numbers as n = 2, l=1, $m_l=1$ and $m_s = +\frac{1}{2}$ then no other electron in the atom can have the same set of quantum numbers.

As you know that an orbital is characterized by three quantum numbers so the electrons occupying a given orbital would have same values of these three quantum numbers. These electrons are distinguished in terms of their spin quantum number, m_s . Since the spin quantum number can have only two values so *only two electrons can occupy a given orbital*. In fact this fourth quantum number was introduced through Pauli's principle only.

3.10.3 Hund's Rule

This rule concerns the distribution of electrons in a set of orbitals of the same energy, *i.e.* constituents of a subshell. According to this rule if a number of orbitals of the same sub-shell are available then the electrons distribute in such a way that each orbital is first singly occupied with same spin. For example, the six electrons in carbon distribute as

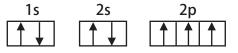
 $1s^2 2s^2 2p_x^1 2p_y^1 2p_z^0$ and not as $1s^2 2s^2 2p_x^2 2p_y^0 2p_z^0$

Since electrons repel each other, they remain as far as possible from one another by occupying different orbitals.

The rules discussed above can be used to write the electronic configuration of different elements. There are two common ways of representing the electronic configurations. These are

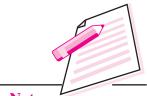
a) Orbital notation method: In this method the filled orbitals are written in the order of increasing energies. The respective electrons in them are indicated as superscripts as shown in the example given below. For example, the electronic configuration of nitrogen atom (atomic number 7) is written as $1s^22s^22p_x^12p_y^12p_z^1$.

b) Orbital diagram method: In this method the filled orbitals are represented by circles or boxes and are written in the order of increasing energies. The respective electrons are indicated as arrows whose direction represents their spin. For example, the electronic configuration of nitrogen in the orbital diagram notation can be written as



Electronic configurations can also be written in a short hand form. In this method the **last completed orbital shell** is represented in terms of a noble gas. For example, the electronic configuration of lithium and sodium can be written as

Atomic Structure and Chemical Bonding



Notes

Atomic Structure and Chemical Bonding



Li	$[\text{He}]2s^1$
Na	$[Ne]3s^{1}$


The electrons in the noble gas configuration are termed as *core electrons* while the ones in the outer shell are called *valence electrons*.

2.11 STABILITY OF COMPLETELY FILLED AND HALF FILLED SUBSHELLS

Aufbau principle helps to determine the electronic configuration of an atom in a periodic table but in certain cases it fails to predict the correct electronic configuration where the energies of neighbouring subshells are quite close e.g., 4s, 3d; 5s, 4d; 4f, 5d etc. There is shifting of energy due to electron-electron interactions e.g., in chromium, the Aufbau predicted configuration is $3d^4 4s^2$ but the actual configuration is $3d^5 4s^1$. Similarly in copper, the Aufbau predicted configuration is $3d^9 4s^2$ but the actual configuration is $3d^{10} 4s^1$. This is due to extra stability of half filled or completed filled orbitals.

1. Symmetry of Orbitals

We know that symmetry leads to stability. Sometimes if we add or remove the electron to make symmetrical distribution of the electrons in the orbital thus the electronic configuration become more stable e.g., the Au'fbau predicted electronic configuration of Chromium is [Ar] $4s^23d^4$ but its actual configuration is [Ar] $4s^1 3d^5$.



The half filled or completely filled 3d orbital is more symmetrical and more stable.

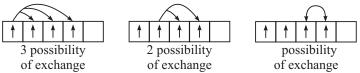
2. Exchange Energy

The stability of half filled and completely filled orbtails is expained by exchange energy i.e., (shifting of or exchange of electrons from one orbital to another of the same subshell). Larger the number of electrons with the same spin larger is the exchange energy. Larger the exchange energy. Larger the exchange energy stabler is the electronic configuration. Consider the outer electron configuration

Atomic Structure

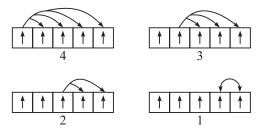
of Cr which is according to Aufbau is $3d^44s^2$ but in reality it is $3d^5 4s^1$. In $3d^4$ $4s^2$ there are 4 electrons with same spin whereas in $3d^5 4s^1$ there are 6 electrons with same spin therefore exchange energy is larger in the latter case the preferred configuration of Cr is $3d^5 4s^1$. Consider the electronic configuration of chromium $Cr - 3d^44s^2$

There are no. of possible ways by which electrons can exchange their position in 3d subshell.



In $3d^4$ arrangements, electron can exchange in 3 + 2 + 1, $\lambda' = 6$ ways, i.e. there are six possibility of exchange electrons with parallel spins.

In $3d^5$ electronic configuration the electron can exchange in 4 + 3 + 2 + 1 =10 ways or there are ten possibility of exchange electrons.



Thus there is increase in exhange energy from $3d^4 4s^2$ to $3d^5 4s^1$ configuration. Greater the exchange energy, greater is the stability of this configuration.



- 1. What do you understand by the electronic configuration of an atom?
- 2. What is Pauli's exclusion principle?
- 3. What is Aufbau principle? What are (n + l) rules?
- 4. Which of the following orbitals will be filled first?
 - i) 2p or 3sii) 3d or 4s
- 5. The electronic configuration of Cr is $(Ar)3d^{5}4s^{1}$ not $3d^{4}4s^{2}$.



Atoms are made up of three fundamental particles namely, electrons, protons and neutrons.

MODULE - 2



Atomic Structure and Chemical Bonding



- J.J Thomson made the first attempt to describe the structure of an atom in terms of a model called **plum pudding model.** According to this atoms can be considered as a large positively charged body (pudding) in which a number of small negatively charged electrons (plums) are scattered..
- According to the Rutherford's model, the positive charge of the atom and most of its mass is contained in the nucleus and the rest of the atom is empty space which contains the negatively charged electrons.
- Electromagnetic radiation is a kind of energy, which is transmitted through space in the form of electric and magnetic fields. It travels with the speed of light and does not need any medium to travel.
- The electromagnetic radiations are characterized by a number of parameters like, amplitude, wavelength, frequency, wave number and velocity.
- Hydrogen gas gives a line spectrum consisting of distinct lines suggesting the quantization of energy in hydrogen atom.
- In 1913, Niels Bohr proposed 'Planetary Model' for atom. According to the model the electrons move in definite circular paths of fixed energy around a central stationary nucleus. The electrons can change their orbits by absorbing or emitting a photon of energy (= hi) equal to the difference of the energies of the orbits.
- Bohr's model did explain for the stability of atom and the line spectrum of hydrogen. The model however was unable to explain the spectra of atoms other than hydrogen.
- Louis de Broglie, argued for the dual nature of electron and proposed that matter particles should have a wave nature. The associated wavelength is

given by the formula; $\lambda = \frac{h}{mv}$ or $\lambda = \frac{h}{p}$

- This was experimentally verified by Thomson and Davisson by diffraction of electron waves passing through the crystal lattice of nickel.
- The wave-particle duality of matter led Werner Heisenberg to propose the **uncertainty principle**. According to which it is not possible to measure simultaneously both the *position* and *momentum* of a particle with a infinite precision.
- The dual nature of electron and Heisenberg's uncertainty principle led to the development of wave mechanical model.
- According to the wave mechanical model, the motion of electron inside the atom can be described in terms of a mathematical function called, wave function, ø. This wave function contains all the information about the system and can be found by solving a wave equation called Schrodinger wave equation.

- The square of the wave function, ϕ^2 is a measure of the probability of finding the electron in a certain three dimensional space around the nucleus. This region is called as *atomic orbital* or simply *orbital*.
- These wave functions are characterized by three quantum numbers. These quantum numbers describe the size, shape, and orientation of the atomic orbitals in space. Every electron in an atom has a unique set of quantum numbers.
- The principal quantum number n concerns the quantisation of the energy of the electron while the azimuthal quantum number, l is related to the shape of the orbital. The magnetic quantum number m_l describes the direction or orientation of the orbital in space.
- An additional quantum number, m_s is introduced to account for electron spin. This quantum number does not follow from the wave mechanical model and describes the spin of the electron.
- Different orbitals have different shapes. An s orbital is spherical; *p*-orbitals are dumb-bell shaped ; *d*-orbitals have cloverleaf shape while *f*-orbitals have a eight lobed shape.
- Electronic Configuration. Why are half filled and fully filled orbital more stable
- The distribution of electrons in the shells and subshells is called **Electronic Configuration.** It is governed by three rules which are Aufbau principle ; Pauli's exclusion principle and Hund's Rule of maximum multiplicity.
- According to Aufbau principle the electrons in an atom are filled in the increasing order of their energies which is determined by (n + l) rules.
- According to the Pauli's exclusion principle, no two electrons can have all the four quantum numbers to be same.
- While filling electrons in the orbitals of same subshell, according to Hund's rule, each orbital is first singly occupied with same spin then the pairing up takes place.
- Half filled and fully filled orbital are more stable.



TERMINAL EXERCISE

- 1. (a) What are the three fundamental particles that constitute an atom?
 - (b) Compare the charge and mass of an electron and of a proton.
- 2. What do you think is the most significant contribution of Rutherford to the development of atomic structure?

MODULE - 2

Atomic Structure and Chemical Bonding



CHEMISTRY

Atomic Structure and Chemical Bonding



- 3. What experimental evidence shows the dual nature of light?
 - (a) Compute the energy of a FM radio signal transmitted at a frequency of 100 MHz.
 - (b) What is the energy of a wave of red light with 1 = 670 nm?
- 4. In what way was the Bohr's model better than the Rutherford's model?
- 5. What are the drawbacks of Bohr's Model?
- 6. What led to the development of Wave Mechanical Model of the atom?
- 7. What do you understand by an orbital? Draw the shapes of s and p orbitals.
- 8. Explain the Hund's rule of maximum multiplicity with the help of an example.

ANSWERS TO INTEXT QUESTIONS

2.1

1 Proton is heavier than electron. The ratio of their masses is

$$= m_{p}/m_{e} = \frac{1.672\ 623 \times 10^{-27}\ kg}{9.109\ 389 \times 10^{-31}\ kg}$$
$$= 1836$$

- 2 Main constituent particles like proton, neutron and electron etc. present in the atom come in the category of fundamental particles.
- 3. Neutron

2.2

- 1 Electron, proton and neutron
- 2 The aim of Rutherford's experiment was to test the Thomson's plum-pudding model.
- 3 According to Rutherford's model for atom, the positive charge of the atom and most of its mass is contained in the nucleus. The rest of the atom is empty space which contains the much smaller and negatively charged electrons.
- 4 Rutherford's model was rejected because it could not explain the stability of the atom.

2.3

1. Electromagnetic radiation is a kind of energy which is transmitted through space in the form of electric and magnetic fields. It travels with the speed of light and does not need any medium to travel.

- 2. The different characteristics of electromagnetic radiation are
 - i) Amplitude,
 - ii) Wavelength,
 - iii) Frequency,
 - iv) Wave number and
 - v) Velocity
- 3. The wave number is defined as the number of waves per centimeter. It is equal to the reciprocal of the wavelength.
- 4. A quantum of visible light is called photon. The energy of the quantum (or photon) is proportional to the frequency of radiation.

2.4

- 1. A line spectrum consists of a series of discrete lines of characteristic wavelengths while a continuous spectrum contains a broad band of radiations containing all possible wavelengths in the range i.e., the wavelengths of the radiation varies continuously.
- 2. The main postulates of Bohr's model are
 - i) The electrons move in a definite circular paths called as **stationary orbits** or **stationary states** around a central stationary nucleus.
 - ii) The electrons can change their orbits by absorbing or emitting a photon of energy (= hi) equal to the difference of the energies of the orbits.
 - iii) The angular momentum of the electron is quantised.
- 3. The energy of a Bohr's orbit increases with an increase in the value of the principal quantum number, n. In fact it becomes lesser and lesser negative.

2.5

- 1. The wave-particle duality refers to the fact that light and the material particles like electrons could sometimes behave as a particle and as a wave at other times.
- 2. The wave nature of electron was established by the diffraction of electron waves by the crystal lattice of nickel.
- 3. Mass of the electron = 9.1×10^{-31} kg

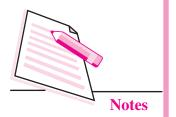
Speed or Velocity = $100 \text{ km s}^{-1} = 10^5 \text{ m s}^{-1}$

CHEMISTRY





Atomic Structure and Chemical Bonding



Using equation, the wavelength associated with the electron will be

$$\lambda = \frac{h}{mv} = \frac{6.626 \times 10^{-34} \text{ J s}}{(9.1 \times 10^{-31} \text{ kg})(10^5 \text{ m s}^{-1})} = 7.28 \times 10^{-9} m$$

4. According to Heisenberg's Uncertainty Principle it is not possible to measure both the *position* and *momentum* of a particle with any degree of certainity. More accurately we measure a particle's position, the less accurately we are able to measure it's momentum, and vice versa.

2.6

- 1. It is a mathematical function that describes the motion of an electron inside the atom. It contains all the information about the system and can be found by solving a wave equation called Schrödinger wave equation.
- 2. An orbit refers to definite circular paths of fixed energy around a central stationary nucleus while an orbital refers to the three dimensional region of space around the nucleus where there is a probability of finding the electron.
- 3. The quantum numbers are integers that characterize the wavefunctions. These are obtained in the process of solving Schrödinger wave equation and every electron in an atom has a different set of quantum numbers. The three quantum numbers obtained from Schrödinger Wave Equation are
 - (i) The principal quantum number, n
 - (ii) Azimuthal quantum number, l and
 - (iii) The magnetic quantum number m_l
- 4. The principal quantum number, *n* is concerned with the energy of the electron in a shell. The quantum number *l* is related to the geometrical shape of the orbital and the quantum, number, m_l describes the orientation of the orbital in space.

2.7

1. s orbital : spherical;

p orbitals : dumb-bell shaped ;

- *d* orbitals : cloverleaf shaped.
- 2. The 2s orbital is spherical in shape similar to the 1s orbital . However there are two differences. Firstly, the size of a 2s orbital is bigger as compared to a 1s orbital and secondly, it contains a spherical node.
- 3. (i) It is a spherical region of zero probability in an s orbital (other than 1s).

- (ii) It is a planar region in an orbital (other than *s* orbitals)where the probability of finding the electron is zero.
- 4. The 3s orbital will have two spherical nodes.
- 4. Because half filled d-orbital is more stable as compared to partially filled orbital.

2.8

- 1. The distribution of electrons in the shells and subshells of an atom is called *Electronic Configuration*.
- 2. Pauli's principle states that in an atom no two electrons can have same set of the four quantum numbers.
- 3. Aufbau principle states that the electrons in an atom are filled in the increasing order of their energies which is determined by (n + l) rules.

There are two (n+l) rules. These are

An orbital with a lower value for (n + l) is filled first.

If the value of (n + l) is same for two orbitals then the orbital with lower value of *n* will be filled first

4. (i) 2p : (n+l) for 2p = 2 + 1 = 3; for 3s (n+l) = 3 + 0 = 3; Rule 2

(ii) 4s : (n+l) for 4s = 4 + 0 = 4; for 3d(n+l) = 3 + 2 = 5; Rule 1

MODULE - 2



Atomic Structure and Chemical Bonding



3

PERIODIC TABLE AND PERIODICITY IN PROPERTIES

We have seen different heaps of onions and potatoes at vegetable shop. Imagine, they are lying mixed and you want to buy 1 kg of onion. What will happen? You will have to wait for long to sort that and then weigh them. When you possess a variety of material substances, you have to keep them classified for an easy access and quick use. You cannot afford to mix clothes with eatables, cosmetics or books. Classification assures you that your eatbles are in the kitchen, books on the study table or rack and your cosmetics are on the dressing table. Shopkeepers, business houses, storekeepers, administrators, managers, information technology experts and scientists etc. have to keep their materials duly classified.

Chemists faced a similar problem when they were to handle a large number of elements. The study of their physical and chemical properties and keeping a systematic record of them had been a great challenge to chemists. Classification of elements finally could be possible due to pioneering work of a few chemists. In the present lesson we shall discuss the need, genesis of classification and periodic trends in physical and chemical properties of elements.

OBJECTIVES

After reading this lesson, you will be able to:

- recongise the need for classification of elements;
- recall the earlier attempts on classification of elements;
- define modern periodic law;
- name the elements with atomic number greater than 100 according to IUPAC nomenclature;

Periodic Table and Periodicity in Properties

- co-relate the sequence of arrangements of elements in periodic table with electronic configuration of the elements;
- recall the designations of the groups (1-18) in the periodic table;
- locate the classification of elements into s-, p-, d- and f- blocks of the periodic table; and
- explain the basis of periodic variations of
 - (a) atomic size
 - (b) ionic size
 - (c) ionization enthalpy
 - (d) electron gain enthalpy within a group or a period.
 - (e) valence

3.1 EARLY ATTEMPTS

Attempts were made to classify elements ever since the discovery of metals or may be even earlier. J.W. Dobereiner in 1817 discovered that when closely related elements are grouped in a set of three, the atomic weight of the middle element was almost the arithmetical mean of the other two elements in that group e.g.,

Element	Lithium	Sodium	Potassium
Atomic weight	6.94	22.99	39.10
Mean atomic weight		23.02	

He called such a group of three elements a triad. He could group only a few elements due to lack of knowledge of correct atomic weights of the elements at that time.

In 1863, J.A.R. Newlands, developed a system of classification of elements and entitled it as **Law of Octaves**. He arranged the elements is such a way that every eighth element had similar properties, like the notes of music. The law could not apply to a large number of known elements. However, the law indicated very clearly the recurrence of similar properties among the arranged elements. Thus the periodicity was visualised for the first time in a meaningful way.

Periodicity: Re-occurrence of properties after regular intervals.

More significant results were obtained when Lother Meyer's work reflecting the periodicity was found to be based on physical properties of the elements. He clearly showed that certain properties showed a periodic trend.

3.2 MENDELEEV'S PERIODIC TABLE

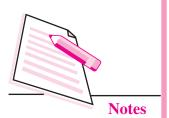
In 1869, Mendeleav, a Russian Chemist made a thorough study of the relation between the atomic weights of the elements and their physical and chemical

MODULE - 2



CHEMISTRY

Atomic Structure and Chemical Bonding



Periodic Table and Periodicity in Properties

properties. He then constructed a table in which elements were arranged in order of their increasing atomic weights. It was also found that every eighth element had properties similar to that of the first element. Thus, there was a periodic occurrence of elements with similer properties.

One of the most striking applications of Mendeleev's classification of elements was that in his periodic table (Table 3.1) he left gaps for elements which were yet to be discovered. He also predicted the properties of these elements. However, Mendeleev's periodic table did not provide any place for isotopes and noble gases which were discovered later on.

Group	I II	III II	I IV	· V		VI	VII	VIII
Oxide Hydride		RO RH ₂						RO_4
Periods ↓	A B	A B	A B	A B	A B	A B	A B	Transition series
	H 1,008							
2	Li 6.939	Be 9.012						
3	Na 22.99	Mg 24.31	Al 29.98	Sl 28.09	P 30.974		Cl 35.453	
series: Second	39.102 Cu		44.96 Ga	47.90 Ge	50.94 As	50.20 Se	54.94 Br	Fe Co Ni 55.85 58.93 58.71
series: Second	85.47 Ag		88.91 In	91.22 Sn	92.91 Sb	95.94 Te	99 I	Ru Rh Pd 101.07 102.91106.4
series: Second	132.90 Au	Ba 137.34 Hg 200.59	138.91 Tl	178.49 Pb	180.95 Bi			Os Ir Pt 190.2 192.2 195.09

Table 3.1 Mendeleev's Table of 1871

The extent of knowledge regarding the chemical properties of the elements and his insight into the system of periodicty possessed by the elements under certain arrangement have no parallel in the history of chemistry. This work laid strong foundation of the fundamental principles of the periodic law. One of his most important conclusions was that the elements if arranged according to their atomic weights, exhibit an evident systematic reoccurence of properties (periodicity of properties) and even the properties of some elements were listed much before their discovery. Mendeleev's periodic Table (Table 3.1) was quite useful till the discovery of atomic number. There existed certain inherent defects which opposed the system.

Periodic Table and Periodicity in Properties

3.3 MODERN APPROACH

Atomic number was discovered in 1913 by a team lead by Mosely. The periodic table based on atomic number is termed as Modern Periodic Table. Moseley arranged all the elements according to increasing atomic number and showed that the properties of elements are periodic function of their atomic numbers.

Modern periodic law: The properties of the elements are periodic function of their atomic numbers.

3.4 LONG FORM OF PERIODIC TABLE

The arrangement of elements in the long form of periodic table is a perfect matching of electronic configuration of the elements on one hand and physical and chemical properties of the elements on the other. Some important considerations of the modern atomic structure applied to the classification of elements are discussed below:

- (i) An atom loses electron(s) from or gains electron(s) in the outermost shell of an atom during a chemical reaction.
- (ii) The sharing of an electron or electrons by an atom with other atom or atoms is largely through the outer most shell. Thus the electrons in the outermost shell of an atom largely determine the chemical properties of the elements.

We may therefore conclude that the elements possessing identical outer electronic comfiguration should possess similar physical and chemical properties and therefore they should be placed together for an easy and systematic study.

Keeping in mind the reasoning given above, when all the known elements are arranged in a table according to their increasing atomic number, the properties of the elements show periodicity (reappear at definite intervals). The periodicity is shown in Table in 3.2.

3.5 STRUCTURAL FEATURES OF THE LONG FORM OF PERIODIC TABLE

- (i) In this table there are 18 vertical columns called **GROUPS**. They are numbered from 1 to 18. Every group has a unique configuration.
- (ii) There are seven horizontal rows. These rows are called **PERIODS**. Thus the periodic table has seven periods, numbered from 1 to 7.
- (iii) There are a total of 114 elements known to us till today. Of all the known elements 90 are naturally occurring and others are made through nuclear transformations or are synthesised artificially. Either way they are Man-made Elements, but you will find the term specifically applied to transuranic elements (elements listed after uranium) only.

MODULE - 2



Atomic Structure and Chemical Bonding



Notes

- (iv) First period consists of only two elements (very short period). Second and third periods consist of only eight elements each (short periods). Fourth and fifth periods consist of 18 elements each (long periods). Sixth period consists of 32 elements (long period). Seventh period is yet incomplete and more and more elements are likely to be added as the scientific research advances.
- (v) There are also nick names given to the groups or a cluster of groups on the basis of the similarity of their properties, as given below:

Group 1 elements except hydrogen, are called Alkali Metals

Group 2 elements are called Alkaline Earth Metals.

Group 3 to 12 elements are called Transition Metals.

Group 16 elements are called Chalcogens

Group 17 elements are called Halogens

Group 18 elements are called Noble Gases.

Apart from what has been said above elements with atomic numbers 58 to 71 are called Lanthanoids - or Inner Transition elements (First series). Elements from atomic numbers 90 to 103 are called actinoids – Inner Transition elements (Second series). All elements except transition and inner transition elements are also collectively called Main Group Elements.

POSITION OF METALS, NON-METALS AND 3.6 METALLOIDS

In order to locate the position of metals, non-metals and metalloids in the periodic table, you may draw a diagonal line joining the element boron (At. no. 5) with that of tellurium (At. no. 52) and passing through silicon and arsenic. Now we are in a position to make the following observations.

- (i) The elements above the diagonal line and to the far right are non-metals (except selenium which shows slightly metallic character also). The nonmetallic character is more marked the farther an element is from the diagonal line and up.
- (ii) The elements below the diagonal line and to the left are metals. (Hydrogen is a non-metal and is an exception)The metallic character is more marked the farther an element is from the diagonal line and down. All lanthanoids and actinoids are metals.
- (iii) The elements along the diagonal line are metalloids and possess the characteristics of metals as well as of non-metals. In addition germanium, antimony and selenium also show the characteristics of metalloids.

18 Noble Gases	2 Helium	He 4.00260	10 Neon	Ne 20.179	18 Argon		Ar 39.948	36 Krypton	Kr 83.80	54 Zenon	Xe 131.29	86 Radon	Rn (222)		- - * 352.	71 Lutetium	Lu 174.967	103 Lawrencium	
1		VIIB	9 Fluome	F 18.9984	17 Chronine		CI 35.453	35 Bromine	Br 79.904	53 lodine	I 126.905	85 Astatine	A (210)			70 Ytterbium	Yb 173.04	102 Ncbelium	
18		18 16	8 Oxygen	0 15.9994	18 Suffur	-	S 32.06	34 Stenium	Se 78.96	52 Tellurium	Te 127.60	84 Polonium	Po (209)	- 6.) - 5.)		69 Thraium	Tm 168.934	101 Mendelevium	
t 2		15	7 Ntrogen	N 14.0067	15 Phosphorus		Р 30.9738	33 Arsenic	As 74.9216	51 Antimony	Sb 121.75	83 Bismuth	Bi 203.980		1000	68 Erbium	Er 167.26	100 Fermium	
4		85 4	6 Carbon	C 12.011			SI 28.0855	32 Germanium	Ge 72.59	22 FE	Sn 118.71	82 Lead	P			67 Hołmium	Ho 164.930	99 Einsteinium	
13		88 13	5 Baron	B 10.81	13 Auminium	s di	AI 26.9815	31 Galfum	Ga 69.72	49 Indium	h 114.82	81 . Thaifum	TI 204.383			B8 Dysprosium	Dy 162.50	98 Californium	
	14 . ⁻ .	ili tett			(1 2	30 Zinc	Zh 65.39	48 Cadmium	Cd 112.41	80 Mercury	Hg 200.59		ipriudi Presid	85 Terbium	Tb 158.925	97 Berkelium	
							9 ₽	29 Copper	Cu 63.546	47 Silver	Ag 107.868	79 Gold	Au 196.967			64 Gadolinium	Gd 157.25	Serium Curium	
					- 		10	28 Nickel	Ni 58.69	46 Palladium	Pd 106.42	78 Platinum	P 195.08		2001	63 Europium	Eu 151.96	95 Americium	
					NTS -	VIIIA	6	27 Cobait	Co 58.9332	45 Rhoidium	Rh 102.906	77 Indium	<mark>ال</mark> 192.22	109 Unnii- ennium	Une (266)	62 Samanium	Sm 150.36	94 Plotonium	
			iber (A)		TRANSITION ELEMENTS		8	26 Iron	Fe 55.847	44 Ruthenium	Ru 101.07	76 Osmium	0 8 190.2	108 Unnit- octium	Uno (285)	61 Promethium	Pm (145)	93 Neptunium	
	5 1	ent	Symbol of element Atomic weight or mass number (A)	1001	NOLLIS		AIA 7	25 Mangahese	Mn 54.9380	43 Technetium	Tc 98.91	75 Rhenium	Re 186.207	107 Unnil- septium	Uns (262)	60 Neodymium	Nd 144.24	92 Uranium	
	Atomic numb	Name of element	Symbol of ele Atomic weigh		TRANS	:	¥ ∞	24 Chromium	Cr 51996	42 Molybdenum	Mo 95.94	74 Woffram - (Tungsten)	W 183.85	. 106 Unnit hexium	Unh (263)	59 Praseo- dymium	Pr 140.908	91 Protactinium	
							ه چ	23 Vandadium	V 50.9415	41 Niobium	Nb 92.9064	73 Tantakum	Ta 180.948	105 Unnik. pentium	Unp (262)	Certum Certum	Ce 140.12	90 Thorium	
	20 4	Calcium	Ca 40:08 ♦				¥ 4	22 Titanium	TT 47.88	40 Zirconium	Zr 91.224	72 Hafnium			Ung (261)	Lanthanide Series	6	Actinide	Series
		-					4 m	21 Scandium	Sc 44.9559	39 Yttrium	۲ 88.9059	57 Lanthanum	La 138.906	89 Actinium	Ac 227.028				
5		N 2	Beryttium	Be 9.01218	12 Magnesium		24.305	20 Calcium	Ca 40.08	38 Strontium	Sr 87.62	56 Barium	Ba 137.33	88 Radium	Ra 226.025				
Goup ←	1 Hydrogen	H 1.0079	3 Lithium	LI 6.941	11 Sodium		22.9898	19 Potassium	K 39.0.983	37 Rubiđum	Rb 85.4678	55 Cesium	Cs 132.905	87 Francium	н (223)				

Atomic Structure and Chemical Bonding



Periodic Table and Periodicity in Properties

INTEXT QUESTIONS 3.1

- 1. Classify the elements of group 14, 15 and 16 into metals, non-metals and metalloids.
- 2. Compare the metallic character of aluminium and potassium.
- 3. Name the group number for the following type of clements
 - (i) Alkaline earth metals
 - (ii) Alkali metals
 - (iii) Transition metals
 - (iv) Halogens
 - (v) Noble gases.
- 4. Name five man made elements.

3.7 CATAGORISATION OF ELEMENTS INTO 's', 'p', 'd', AND 'f' BLOCKS

Grouping of elements in the periodic table can be done in another way also, which is more related to their electronic configuration. Under this categorisation, the location of the **differentiating electron** (the last electron) is most important. If, for example, the electron has gone to 's-subshell', the elements will fall in 's-block' and if the last electron goes to 'p-subshell', then the element will belong to p-block. Similarly if the defferentiating electron enters the 'd-subshell', of an atom, then the elements comprising all such atoms will belong to d-block.

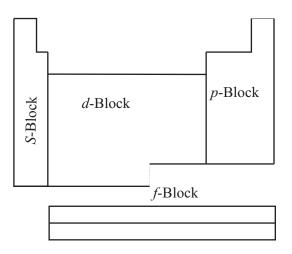


Fig. 3.1 : Blockwise categorization of elements.

There are minor exceptions in Mn and Zn configurations. You will study more about the reasons for such exceptions in Lesson 23.

The grouping of elements explained above can be related to the type of elements discussed earlier:

- (i) *s*-block elements: All alkali metals and alkaline earth metals.
- (ii) *p*-block elements: All elements of group number 13 to group number 18.
- (iii) *d*-block elements: All elements from group no. 3 to group no. 12 except Lanthanoids and Actinoides.
- (iv) *f*-block elements: Lanthanoids (atomic number 58 to 71) and Actinoids (atomic number 90 to 103)

This is shown in Fig. 3.1.

Nomenclature of Elements with Atomic Numbers greater than 100

The naming of the new elements was earlier left entirely to its discoverer. The suggested names were then later ratified by IUPAC. But due to certain disputes that arose over the original discoverer of some of the elements of atomic numbers greater than 104, the IUPAC in 1994 appointed a Commission on Nomenclature of Inorganic Chemisty (CNIC). After consultation with the Commission and the chemists around the world, the IUPAC in 1997 recommeded a nomenclature to be followed for naming the new elements with atomic numbers greater than 103 until their names are fully recognised.

• The names are derived directly from the atomic number of the element using the following numerical roots for 0 and numbers 1–9.

0 = nil	3 = tri	6 = hex	9 = enn
1 = un	4 = quad	7 = sept	
2 = bi	5 = pent	8 = oct	

- The roots are put together in the order of the digits which make up the atomic number and 'ium' is added at the end.
- Names, thus derives, and the IUPAC approved names of some elements with atomic numbers greater than 103 are listed in Table 3.3.

MODULE - 2

Atomic Structure and Chemical Bonding



Notes

Atomic Structure and Chemical Bonding



Periodic Table and Periodicity in Properties

 Table 3.3 : Nomenclature of elements with atomic numbers greater than 103

Atomic number	Name	Symbol	IUPAC approved name	IUPAC symbol
104	Unnilquadium	Unq	Rutherfordium	Rf
105	Unnilpentium	Unp	Dubnium	Db
106	Unnilhexium	Unh	Seaborgium	Sg
107	Unnilseptium	Uns	Bohrium	Bh
108	Unniloctium	Uno	Hassium	Hs
109	Unnilennium	Une	Meitnerium	Mt
110	Ununnillium	Uun	-	_
111	Unununnium	Uuu	-	-
112	Ununbium	Uub	-	_
113	Ununtrium	Uul	-	-
114	Ununquadium	Uuq	-	_
115	Ununpentium	Uup	-	-

3.8 PERIODICITY IN ATOMIC PROPERTIES

The term periodicity is used to indicate that some characteristic properties occur in the periodic table after definite intervals, however with a varying magnitude. Thus after starting from a certain point on the periodic table, we are almost certain that the movement in a particular direction will show steady increase or decrease of a said property.

3.9 ATOMIC SIZE

In homonuclear diatomic molecules the distance from the centre of one nuclus to the centre of another nucleus gives the bond length and half of this bond length is atomic radius (Fig. 3.2). The first member of each period is the largest in size. Thus we can say that the group 1 atom are the largest in their respective horizontal rows. Similarly, atoms of group 2 elements are large but are definitely smaller than the corresponding atoms of group 1. This is due to the reason that the extra charge on the nucleus draws the electrons inward resulting in smaller size for the atoms under reference. This trend of decrease in size of atoms, continues from left to right. An example is shown in Fig. 3.3. However, there may be some exceptions and there will be other reasons to explain them.

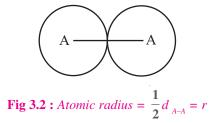






Fig. 3.3: From left to right, size of atoms decrease in the perodic table

In going down the group of elements (in any particular column) the atomic size increases at each step.

This increase may be explained in terms of a new electron shell being added, when we pass from one element to another in a group.

3.10 IONIC SIZE

An ion is formed when an atom undergoes a loss or gain of electrons.

 $M(g) \longrightarrow M^{+}(g) + e^{-} \quad \text{(cation formation)}$ $M(g) + e^{-} \longrightarrow M^{-}(g) \quad \text{(anion formation)}$

A cation is formed when an atom loses the most loosely bound electron from its outermost shell. The atom acquires a positive charge and becomes an ion (a cation). A cation is smaller than its atom. On the removal of an electron, the positive charge of the nucleus acts on lesser number of electrons than in the neutral atom and thus greater pull is exerted by the nucleus, resulting in a smaller size of the cation.

An anion is bigger than its atom because on receipt of an electron in the outermost orbit the number of negative charges increase and it outweighs the positive charges. Thus the hold of the nucleus on the shells decrease resulting in an increase in the size of the anion.

A cation is always smaller than its atom and an anion is always bigger than its atom e.g. Na⁺ is smaller than Na, Cl⁻ is bigger than Cl.

- In the main groups, the ionic radii increase on descending the group. *e.g.*, $Li^+ = 0.76 \text{ Å}$, $Na^+ = 1.02 \text{ Å}$, $K^+ = 1.38 \text{ Å}$, etc. It is due to the addition of extra shell at each step.
- There is a decrease in the ionic radii of the positive ions on moving from left to right across a period in the periodic table. e.g., $Na^+ = 1.02$ Å, $Mg^{2+} = 0.72$ Å, $Al^{3+} = 0.535$ Å, etc. It is due to the increase in the number of charges on the nucleus and also due to the increase in the charge on the ion.
- The ionic radii of the negative ions, also decrease on moving from left to right across a period. e.g., $O^{2-} = 1.40$ Å, $F^- = 1.33$ Å, etc. This is partly due to increase in the number of charges on the nucleus and also due to the decreasing charge on the ion.

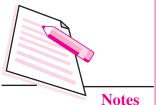
MODULE - 2

Atomic Structure and Chemical Bonding



Notes

Atomic Structure and Chemical Bonding



Periodic Table and Periodicity in Properties

INTEXT QUESTION 3.2

- 1. Write the names of the elements with atomic numbers 105, 109, 112, 115 according to IUPAC nomenclature.
- 2. Arrange the following in the order of increasing size Na⁺, Al³⁺, O²⁻, F⁻
- 3. How does the size of atoms vary from left to right in a period and on descending a group in the periodic table?

3.11 IONIZATION ENTHALPY

Ionization Enthalpy is the energy required to remove the most loosely bound electron from an isolated atom in the gaseous state for one mole of an element. It is expressed in kJ mol⁻¹ (kilojules per mole).

 $M(g) + IE \rightarrow M^+(g) + e^-$

As we move from left to right in the periodic table, there is a nearly regular increase in the magnitude of the ionization enthalpy of elements.

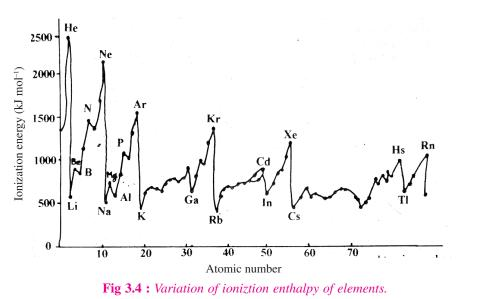
Similarly, on moving down a group the magnitude of the ionization enthalpy indicates a regular decline. The ionization enthalpy of the first member of any group is the highest within that group and the ionization enthalpy of the last member in the same group, is the least. This is shown in table 3.4.

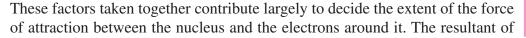
Group	1	2	3	4	5	6	7	8	9	10	11	12	13	14	15	16	17	18
1	Н																	He
	• 1311																	• 2372
2		Be											В	С	N	0	F	Ne
	•												•	•	•	•	•	•
	520	899											801	1086	1403	1410	1681	2081
3	Na	Mg											Al	Si	Р	S	Cl	Ar
	•	•											•	•	•	•	•	•
	496	737											577	786	1012	999	1255	1521
4	Κ	Ca	Se	Ti	V	Cr	Mn	Fe	Co	Ni	Cu	Zn	Ga	Ge	As	Se	Br	Kr
	•	•	•	•	•	•	•	•	•	•	•	•	•	•	•	•	•	•
	419	590	631	656	650	652	717	762	758	736	745	906	579	760	947	941	1142	1351
5	Rb	Sr	Y	Zr	Nb	Мо	Те	Ru	Rn	Pd	Ag	Cd	In	Sn	Sb	Те	Ι	Xe
	•	•	•	•	•	•	•	•	•	•	•	•	•	•	•	•	•	•
	403	549	616	674	664	685	703	711	720	804	731	876	558	708	834	869	1191	1170
6	Cs	Ba	La	Hf	Та	W	Re	Os	Ti	Pt	Au	Hg	TI	Pb	Bi	Ро	At	Rn
	•	•	•	•	•	•	•	•	•	•	•	•	•	•	•	•	•	•
	376	503	541	760	760	770	759	840	900	870	889	1007	589	1007	589	715	703	813
7	Fr	Ra	Ac															
		912 1	1037															

Table 3.4: First ionization enthalpies of the elements (in kJ mol⁻¹)


The variation in the magnitude of ionization enthalpy of elements in the periodic table is mainly dependent on the following factors:

- (a) The size of the atom
- (b) The magnitude of the nuclear charge on the atom,
- (c) The extent of screening
- (d) The type of orbital involved (s, p, d, or f).
- In small atoms, the electrons are tightly held whereas in large atoms the electron are less strongly held. Thus, the ionization enthalpy decreases as the size of the atom increases.
- When an electron is removed from an atom, the effective nuclear charge, i.e., the ratio of the number of charges on the nucleus to the number of electrons, increases. As a result the remaining electrons come closer to the nucleus and are held more tightly. The removal of a second electron, therefore, requires more energy. e.g., Mg⁺ is smaller than the Mg atom The remaining electrons in Mg⁺ are more tightly held. The second ionisation enthalpy is, therefore, more than the first ionisation enthalpy.
- Since the orbitals (s, p, d and f) have different shapes, the ionization enthalpy depends on the type of electrons removed. e.g. an electron in an *s* orbital is more tighly held as compared to an electron in a *p* orbital. It is because an *s* electron is nearer to the nucleus as compared to a *p* electron. Similarly a *p*-electron is more tightly held than a *d*-electron, and a *d*-electron is more tightly held than a *f*-electron. If all other factors are equal, the ionization enthalpies are in the order s > p > d > f.





MODULE - 2



Atomic Structure and Chemical Bonding



Periodic Table and Periodicity in Properties

these factors thus determine the magnitude of ionization enthalpy of any element. You can see the variation in the magnitude of the ionization enthalpy of elements with atomic number in the Fig. 3.4. It is clear from Fig. 3.4 that

(i) the metals of group 1 (Li, Na, K, Rb, etc.) have the lowest ionization enthalpies in their respective periods.

- (ii) the noble gases (He, Ne, Ar, Kr, Xe and Rn) have the highest ionization enthalpies in their respective periods. It is because the energy required to remove an electron from a stable fully filled shell is very large.
- (iii) The values of ionization energies do not increase smoothly. e.g. the first ionization enthalpy of B (boron) is lower than that of Be (beryllium); the ionization enthalpy of Al (aluminium) is lower than that of Mg (magnesium); the first ionization enthalpy of O(oxygen) is lower than that of N (nitrogen). It can be explained as follows.
- The first ionization enthalpies of Be and Mg are higher than those of their preceding elements because the elecrons are removed from the fully filled s-orbitals.
- The first ionization enthalpy of N is higher than that of O because from N, the electron is to be removed from a half-filled *p*-orbitals

Ionization enthalpy is the energy required to remove the most loosely bound electron form an atom (in the gaseous state) for one mole of an element. It is an absolute value and can be determined experimentally.

3.12 ELECTRON GAIN ENTHALPY

Every atom, in general, has a tendency to gain or loose electrons in order to acquire a noble gas configuration. The atom which have five, six or seven electrons in their outermost shell show tendency to accept electrons and attain the nearest noble gas configuration. Halogens, for example, have seven electrons in their outermost orbit. Thus they show a tendency to accept one more electron and attain the nearest noble gas configuration. The energy change (ΔE) for this process is called **electron gain enthalpy** of that atom.

Electron gain enthalpy is the energy released for one mole of neutral atoms in a gaseous state when electron is accepted by each atom.

$$X_{(g)} + e^{-} \longrightarrow X^{-}_{(g)}$$

where X represents an atom.

 $Cl(g) + e^{-} \longrightarrow Cl^{-}(g): \Delta E = -349 \text{ kJ mol}^{-1}$

The negative value shows release of energy and hence tendency to greater stabilisation. The electron gain enthalpy becomes more in negative from left to right in a period. This is because it is easier to add an electron to a smaller atom since the added electron would be closer to the positively charged nucleus. Halogens release maximum energy when they accept an electron. On the other hand, metals do not accept electrons and show a high positive value for ΔE . Thus electron gain enthalpy can be positive or negative.

Electron gain enthalpies becomes less in negative as we go down the group showing that the electropositive character of the atoms increases. This is because the size of the atom increases down the group and the electron added goes to the higher shells. Electron affinity values for some elements are shown in table 3.5, along with their position in the periodic table. The electron gain enthalpy of chlorine is more in negative value as compared to that of fluroine. This is due to the small size of the F atom. As the electron approaches the small F atom, it exprises a repulsion from other electrons.

	Group									
Period	1	2	13	14	15	16	17	18		
1	Н							He		
	-73							+98		
2	Li	Be	В	С	Ν	Ο	F	Ne		
	-59.6	(0)	-26.7	-154	_7	-111	-328	+116		
3	Na						Cl	Ar		
	-53						-349	+ 96		
4	Κ						Br	Kr		
	-48						-325	+ 96		
5	Rb						Ι	Xe		
	-47						-295	+ 77		
6								Rn		
								+ 68		

Table 3.5: Electeron gain enthalpy in kJ mol⁻¹

3.13 ELECTRONEGATIVITY

It is an indicator of the extent of attraction by which electrons of the bond pair are attracted by an atom linked by this bond. The value of electronegativity is assigned arbitrarily to one atom such as hydrogen. Then the value of electronegativity is assigned to all other atoms with respect to hydrogen. One such scale is the **Pauling Scale of electronegativity** (Table 3.6).

Electronegativity is defined as a measure of the ability of an atom to attract the electron pair in a covalent bond to itself.

MODULE - 2



MODULE - 2

Atomic Structure and Chemical Bonding



In a homonuclear diatomic molecule such as hydrogen (H_2) or fluorine (F_2) , the electron pair of the covalent bond in each molecule experiences equal attraction by each atom. Thus none of the two atoms is able to shift the bond pair of electrons to itself. However in a heteronuclear diatomic molecule, the bond pair electrons get shifted towards the atom which is more electronegative than the other. For example, in HF or HCl the bond pair of electrons are not shared equally but the more electronegative atom F or Cl is able to shift the bond pair towards itself, resulting in the polarization of the molecule.

A large difference between electronegativities of the two atoms indicates highly ionic character of the bond between them, for example in Cs^+F^- . On the other hand, zero difference in the electronegativities between the two atoms indicates that the percentage ionic character is zero. Therefore the molecule is purly covalent e.g. H₂, Cl₂, N₂ etc.

Li	Be	В	С	Ν	0	F
1.0	1.5	2.0	2.5	3.0	3.5	4.0
Na	Mg	Al	Si	Р	S	Cl
0.9	1.2	1.5	1.8	2.1	2.5	3.0
Κ	Ca	Se	Ge	As	Sc	Br
0.8	1.0	1.3	1.7	1.8	2.1	2.5
Cs	Ba					
0.7	0.9					

 Table 3.6 : Electronegativities of elements on Pauling scale.

The most electronegative elements have been placed on the farthest right hand upper corner (noble gases are not included). The value of electronegativity decreases as we go down in any group and increases from left to right in the period. Thus fluorine is the most electronegative and caesium is the least electronegative element. (We have not considered Francium being radioactive).

3.14 CONCEPT OF VALENCE OR VALENCY

You that that different elements have different number of electrons in the outermost or the valence shell. These electrons in the outermost shell are known as valence electrons. The number of valence electrons determines the combining capacity of an atom in an element. Valence is the number of chemical bonds that an atom can form with univalent atoms. Since hydrogen is a univalent atom, the valence of an element can be taken by the number of atoms of hydrogen with which one atom of the element can combine. For example, in H_2O , NH_3 , and CH_4 the valencies of oxygen, nitrogen and carbon are 2, 3 and 4, respectively.

The elements having a completely filled outermost shell in their atoms show little or no chemical activity. In other words, their combining capacity or valency is zero. The elements with completely filled valence shells are said to have stable

electronic configuration. The main group elements can have a maximum of eight electrons in their valence shell. This is called **octet rule**; you will learn more about it in lesson 7. You will learn that the combining capacity or the tendency of an atom to react with other atoms to form molecules depends on the ease with which it can achieve octet in its outermost shell. The valencies of the elements can be calculated from the electronic configuration by applying the octet rule.

- If the number of valence electrons is four or less then the valency is equal to the number of the valence electrons.
- In cases when the number of valence electrons is more than four then generally the valency is equal to 8 minus the number of valence electrons.

Thus,

Valency = Number of valence electrons (for 4 or lesser valence electrons)

Valency = 8 - Number of valence electrons (for more than 4 valence electrons)

The composition and electronic configuration of the elements having the atomic numbers from 1 to 18, along with their valencies is given in Table 3.7.

Table 3.7:	composition,	electron	distribution	and	common	valency
of the elements	with atomic	number i	from 1 to 18			

Name of Element	Symbol	Atomic Number	Number of	Number of	Number of			ution Irons	Valency	
			Protons		Electrons	ĸ		M	N	
Hydrogen	н	1	1	-	1	1	-	-	-	1
Heilum	Hie	2	2	2	2	2	-	-	-	0
Lithium	Li	3	3	4	3	2	1	-	-	1
Beryllium	Be	4	4	5	4	2	2			2
Boron	в	5	5	6	5	2	3	-	-	3
Carbon	с	6	6	6	6	2	4	-	-	4
Nitrogen	N	7	7	7	7	2	5			3
Oxygen	0	8	8	8	8	2	6		-	2
Fluorine	F	9	9	10	9	2	7			1
Neon	Ne	10	10	10	10	2	8	-	-	0
Sodium	Na	11	11	12	11	2	8	1		1
Magnesium	Mg	12	12	12	12	2	8	2	-	2
Aluminium	A	13	13	14	13	2	8	3	-	3
Silicon	SI	14	14	14	14	2	8	4	-	4
Phosphorus	Р	15	15	16	15	2	8	5	-	3.
Sulphur	s	16	16	16	16	2	8	6	-	2
Chlorine	CI	17	17	18	17	2	8	7	-	1
Argon	Ar	18	18	22	18	2	8	8		0

*However, the elements in the 3rd and higher periods may show higher valencie, than predicted by octect rule since more than 8 electrons can be accommodate in their outermost shells due to available d orbitas,.

MODULE - 2



Atomic Structure and Chemical Bonding



Notes

3.14.1 Electron Configurations and the Periodic Table

By this time you can see a pattern develop among the ground state electron configurations of the atoms. This pattern explains the periodic table. Consider helium, neon, argon, and krypton, elements in Group 18 of the periodic table. Neon, argon, and krypton have configurations in which a p subshell has just filled. (Helium has a filled 1s subshell; no lp subshell is possible.)

helium	$1s^{2}$
neon	$1s^2 2s^2 2p^6$
argon	$1s^22s^22p^63s^23p^6$
krypton	$1s^22s^22p^6$ $3s^23p^63d^{10}4s^241)^6$

These elements are the members of the group called *noble gases* because of their relative unreactivity.

Look now at the configurations of beryllium, magnesium, and calcium, members of the group of *alkaline earth metals* (Group 2), which are similar, moderately reactive elements.

beryllium	$1s^22s^2$	or	$[He]2s^2$
magnesium	$1s^22s^22p^63s^2$	or	[Ne]3s ²
calcium	Is ² 2s ² 2p ⁶ 3s ² 3p ⁶ 4s ²	or	$[Ar]4s^2$

Each of these configurations consists of a **noble gas core**, that is, *an inner shell* configuration corresponding to one of the noble gases, plus two outer electrons with an ns^2 configuration.

The elements boron, aluminum, and gallium (Group 13) also have similarities. Their configurations are

boron	Is ${}^2 2s^2 2p^1$ or	[He]2s ² 2p ^I
aluminum	$1s^2 2s^2 2p^6 3s^2 3p^1$ or	[Ne]3s ² 3p ¹
gallium	$2s^2 \ 2s^2 2p^6 \ 3s^2 \ 3p^6 \ 3d^{10} 4s^2 \ 4p^1$ or	$[Ar]3d1^{0}4s^{2}4p^{1}$

Boron and aluminum have noble-gas cores plus three electrons with the configuration $ns^2 np^1$. Gallium has an additional filled 3d subshell. *The noble-gas core together with* $(n - 1)d^{10}$ *electrons is* often referred to as a **pseudo-noble gas core**, because these electrons usually are not involved in chemical reactions.

An electron in a core outside the noble-gas or pseudo-noble-gas core is called a **valence electron.** Such electrons are primarily involved in chemical reactions, and similarities among the configurations of valence electrons (the valence-shell *configurations*) account for similarities in the chemical properties among the groups of elements.



INTEXT QUESTIONS 3.3

- 1. What is the correlation between atomic size and ionization enthalpy.
- 2. Which species, in each pair is expected to have higher ionization enthalpy.
 - (i) ₃Li, ₁₁Na (ii) ₇N, ₁₅P
 - (iii) ²⁰Ca, ¹²Mg (iv) ₁₃Al, ₁₄Si
 - (v) $_{17}$ Cl, $_{18}$ Ar (vi) $_{18}$ Ar, $_{19}$ K
 - (vii) 13Al, 14C
- 3. Account for the fact that there is a decrease in first ionization enthalpy from Be to B and Mg to Al.
- 4. Why is the ionization enthalpy of the noble gases highest in their respective periods?
- 5. Name the most electronegative element.



WHAT YOU HAVE LEARNT

- The classification of elements makes their study systematic.
- The arrangement of elements in the long form of the periodic table depends on their electornic configuration.
- The properties of the elements are the periodic function of their atomic number.
- All the known elements are arranged in 18 groups in the long form of periodic table
- There are seven horizontal rows (periods) in the long from of the periodic table.
- Elements of groups 1 and 2 are known as alkali metals and alkaline earth metals respectively.
- Elements of groups 17 and 18 are known as halogens and noble gases respectively.
- *s*, *p*, *d* and *f* are the four blocks in the periodic table classified on the basis of their outer most electrons residing in *s*, *p*, *d* or *f* sub-shell.
- The elements can be classified into metals, non-metals and metalloids on the basis of their properties and their position in the periodic table.
- The atomic size, ionic size, ionization enthalpy, electron gain enthalpy and electronegativity and valence show regular trends along a group and a period.
- Valence can be explained.

CHEMISTRY

NЛ	Λ	n	Ĥ	C.	_	9
IVI	U	υ	U			4



Atomic Structure and Chemical Bonding



Periodic Table and Periodicity in Properties

TERMINAL EXERCISE

- 1. Define modern periodic law.
- 2. Refer the periodic table given in Table 3.2 and answer the following questions.
 - (i) The elements placed in group number 18 are called
 - (ii) Alkali and alkaline earth metals are collectively called block metals.
 - (iii) The general configuration for halogens is
 - (iv) Name a *p*-block element which is a gas other than a noble gas or a hologen.
 - (v) Name the groups that comprise the 's' block of elements.
 - (vi) Element number 118 has not yet been established, to which block, will it belong?
 - (vii) How many elements should be there in total if all the 7s, 7p, 6d and 5f, blocks are to be full?
- 3. Describe the variation of electron affinity and ionization enthalpy in the periodic table.
- 4. Define the following:
 - (a) Electron gain enthalpy (b) Ionization enthalpy
 - (c) Ionic radius (d) Electronegativity.
- 5. What is electronegativity? How is it related to the type of bond formed?
- 6. Why is the electron gain enthalpy of Cl more in negative value as compared to that of F?

ANSEWERS TO INTEXT QUESTIONS

3.1

1.	Metals	Non metals	Metalloids
	Sn, Pb	С	Si, Ge
	Sb, Bi	N, P	As
	Te, Po	O, S	Se

- 2. Potassium is more metallic than aluminum.
- 3. (i) 2
 (ii) 1
 (iii) 3 12
 (iv) 17
 (v) 18

 4. Np,
 Lr,
 No,
 Rf,
 Hs.

3.2

- 1. (i) Unnilpentium,
 - (ii) unnilennium,
 - (iii) Ununbium,
 - (iv) Ununpentium
- 2. Al³⁺, Na⁺, F⁻, O²⁻
- 3. The atomic size decreases from left to right across a period and increases on moving down the group.

3.3

- 1. Ionization enthalpy decreases with increase in atomic size and vice-versa.
- 2. (i) $_{3}Li$ (ii) $_{7}N$ (iii) $_{12}Mg$ (iv) $_{14}Si$ (v) $_{12}Ar$ (vi) $_{18}Ar$ (vii) $_{6}C$
- 3. The electronic configuration of Be is $1s^2 2s^2$ whereas that of B is $1s^2 2s^2 2p^1$. In case of Be, the electron is to be removed from completely filled *s* orbital whereas in case of B it is to be removed from a singly occupied *p* orbital. Fully-filled orbitals are more stable. Hence, ionization enthalpy decreases from Be to B. Similarily it decreases from Mg to Al.
- 4. The noble gases have fully filled shells and are stable. Hence, they have the highest ionization enthalpies in their respective periods.
- 5. Fluorine.

MODULE - 2

Atomic Structure and Chemical Bonding



Notes

Atomic Structure and Chemical Bonding



4

CHEMICAL BONDING

In lesson 2, you have learnt about the structure of atom while in the lesson 3, you studied about the classification of elements and periodicity in properties . You know that molecules are obtained by the combination of two or more than two atoms of the same or different elements. In this lesson you will study

- Why do atoms combine?
- What are the different ways in which the atoms can combine?, and
- What are the shapes of diffe rent molecules?

The answers to these questions are of fundamental importance to the study of chemistry, as you would discover while studying the later parts of this course.



After reading this lesson you will be able to

- explain the formation of bond in terms of potential energy diagram and octet rule;
- list different types of bonds;
- define ionic bond and cite some examples;
- write Lewis structures of some simple molecules;
- list the characteristics of ionic compounds;
- explain Born Haber Cycle;
- define covalent bond and cite some examples;
- list the characteristics of covalent compounds;
- state valence shell electron pair repulsion (VSEPR) theory;

- explain bond polarity and dipole moment;
- explain bond parameters;
- predict the geometry of molecules with the help of VSEPR theory;
- explain the hybridisation of atomic orbitals involving s, p and d orbitals and illustrate with examples;
- tabulate the geometry of some molecules showing sp, sp², sp³, dsp², and dsp³ hybridisation;
- explain the formation of σ and π bonds in CH₄, C₂H₄ and C₂H₂;
- explain resonance;
- explain molecular orbital theory;
- write the molecular orbital configuration of H₂, N₂, O₂ and F₂ molecules;
- define bond length and bond order and relate them and
- explain hydrogen bonding with the help of examples.

4.1 VALENCE ELECTRONS

The electrons in the outer most shell take part in the bond formation and determine the combining capacity or the 'valency' of the atom. Therefore, the outer most shell of any atom is called its **valence shell** and the electrons present in the valence shell are called the **valence electrons**.

4.2 WHAT IS A CHEMICAL BOND?

When two atoms of same or different elements approach each other, the energy of the combination of the atoms becomes less than the sum of the energies of the two separate atoms at a large distance. We say that the two atoms have combined or a bond is formed between the two. The bond is called a **chemical bond**. Thus *a chemical bond may be visualised as an effect that leads to the decrease in the energy*. The combination of atoms leads to the formation of a molecule that has distinct properties different from that of the constituent atoms.

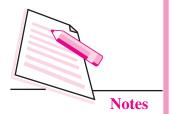
A question arises, "How do atoms achieve the decrease in energy to form the bond". The answer lies in the electronic configuration. As you are aware, the noble gases do not react with other elements to form compounds. This is due to their stable electronic configuration with eight electrons (two in case of helium) in their outermost shells. The formation of a bond between two atoms may be visualised in terms of their acquiring stable electronic configurations. That is when two atoms (other than that of noble gases) combine they will do so in such a way that they attain an electronic configuration of the nearest noble gas.

Atomic Structure and Chemical Bonding



Notes

Atomic Structure and Chemical Bonding



Chemical Bonding

The stable electronic configuration of the noble gases can be achieved in a number of ways; by losing, gaining or sharing of electrons. Accordingly, there are different types of chemical bonds, like,

- Ionic or electrovalent bond
- Covalent bond
- Co-ordinate covalent bond

In addition to these we have a special kind of bond called hydrogen bond. Let us discuss about different types of bonds, their formation and the properties of the compounds so formed.

4.3 IONIC OR ELECTOVALENT BOND

According to Kossel's theory, in the process of formation of ionic bond the atoms acquire the noble gas electronic configuration by the gain or loss of electrons. Let us consider the formation of NaCl in terms of Kossel's Theory.

The electronic configuration of sodium atom (atomic number 11) is 2,8,1. Since it is highly electropositive, it readily loses an electron to attain the stable configuration of the nearest noble gas (neon) atom. It becomes a positively charged sodium cation (Na⁺) in the process

> Na \longrightarrow Na⁺ + e⁻; $\Delta H = 493.8 \text{ kJ mol}^{-1}$ 2,8,1 2,8 (ΔH is enthalpy change)

On the other hand, a chlorine atom (electronic configuration: 2,8,7) requires one electron to acquire the stable electronic arrangement of an argon atom. It becomes a negatively charged chloride anion (Cl⁻) in the process.

Cl + $e^- \longrightarrow Cl^-$; $\Delta H = -379.5 \text{ kJ mol}^{-1}$ 2,8,7 2,8,8

According to **Kossel's** theory, there is a **transfer** of one electron from sodium atom to chlorine atom and both the atoms attain noble gas configuration.

 $\begin{array}{cccc} \operatorname{Na} + \operatorname{Cl} & & \operatorname{Na}^{+} + \operatorname{Cl}^{-} \\ \mathbf{2,8,1} & \mathbf{2,8,7} & & \mathbf{2,8} & & \mathbf{2,8,8} \\ & & & & & \end{array}$

The positively charged sodium ion and the negatively charged chloride ion are held together by electrostatic attractions. The bond so formed is called an **electrovalent** or an **ionic bond**. Thus *the ionic bond can be visualised as the electrostatic force of attraction that holds the cation and anion together*. The compounds so formed are termed as ionic or electrovalent compounds.

4.3.1 Energetics of Ionic Compound Formation

We have just described the formation of an ionic compound (NaCl) as a result of transfer of electrons as proposed by Kossel. You may raise a question here that when **more energy is required** (ionisation energy) to form a sodium ion from sodium atom, **than that released** (electron affinity) in the formation of chloride ion from chlorine atom then how do we say that the formation of NaCl is accompanied by a decrease in energy? Your question is quite justified but let us assure you that there is no anomaly. Let us look at the whole process somewhat closely to clarify your doubts.

Born Harber Cycle

The formation of NaCl from sodium and chlorine can be broken down into a number of steps as :

a) **Sublimation** of solid sodium to gaseous sodium atoms.

Na(s)
$$\longrightarrow$$
 Na(g); $\Delta H = 108.7 \text{ kJ mol}^{-1}$

b) **Ionization** of gaseous sodium atom to give sodium ion.

Na(g) \longrightarrow Na⁺(g) + e⁻; $\Delta H = 493.8 \text{ kJ mol}^{-1}$

c) **Dissociation** of gaseous chlorine molecule into chlorine atoms

$$\frac{1}{2}\operatorname{Cl}_{2}(g) \longrightarrow \operatorname{Cl}(g) ; \qquad \Delta H = 120.9 \text{ kJ mol}^{-1}$$

- d) Conversion of gaseous chlorine atom to chloride ion (addition of electron) $Cl(g) + e^{-} \longrightarrow Cl^{-}(g); \qquad \Delta H = -379.5 \text{ kJ mol}^{-1}$
- e) Formation of NaCl from sodium and chloride ions.(**Crystal or lattice formation**).

 $Na^{+}(g) + Cl^{-}(g) \longrightarrow Na^{+}Cl^{-}(s); \quad \Delta H = -754.8 \text{ kJ mol}^{-1}$

The energy released in this step is **lattice energy**.

The net reaction would be

Na(s) +
$$\frac{1}{2}$$
Cl₂(g) \longrightarrow Na⁺Cl⁻(s); $\Delta H = -410.9 \text{ kJ mol}^{-1}$


The overall energy change can be computed by taking the sum of all the energy changes:

$$\Delta H = (180.7 + 493.8 + 120.9 - 379.5 - 754.8) = -410.9 \text{ kJ mol}^{-1}$$

Thus we see that the net process of formation of NaCl from sodium and chlorine is accompanied by a large decrease in the energy. The approach we have just followed is based on the law of conservation of energy and is known as **Born-Haber cycle**.

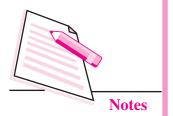
MODULE - 2

Atomic Structure and Chemical Bonding

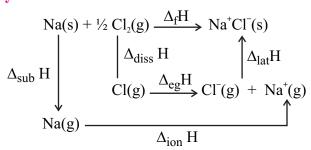


99

Atomic Structure and Chemical Bonding







Of the five different types of energies involved, two (sublimation and dissociation energies) generally have low values than the rest. Therefore, the three energy terms i.e., ionization energy, electron affinity and lattice energy are important in determining the formation of an ionic compound. On the basis of the above discussion we can say that the formation of an ionic compound is favoured by

- i. Low ionisation energy of the metal,
- ii. High electron affinity of the other element (non-metal), and
- iii. High lattice energy

4.3.2 Characteristic Properties of Ionic Compounds

- These exist as crystalline solids in which the ions are arranged in a regular three dimensional structure. The ionic compounds are generally hard and brittle in nature.
- These compounds have high melting and boiling points due to strong electrostatic interactions between the ions.
- These are generally soluble in water and less soluble in non-polar solvents like ether, alcohol, etc.
- These conduct electricity when in molten state or in aqueous solutions.

Kossel's theory explains bonding quite well but only for a small class of solids composed of electropositive elements of Group 1 and 2 with highly electronegative elements. Secondly, this theory is incapable of explaining the formation of molecules like, SO_2 or O_2 , etc. For example in case of O_2 , there is no reason to expect that one atom of oxygen would lose two electrons while the other accepts them. The problem was solved by Lewis theory of covalent bonding.

4.4 COVALENT BOND

Like Kossel, Lewis also assumed that atoms attain noble gas electronic configuration in the process of bond formation. However, the way the noble gas electronic configuration is achieved, is different. Lewis proposed that this is achieved by "sharing of a pair of electrons" between the two atoms. Both the

atoms contribute an electron each to this pair. For example, two hydrogen atoms form a molecule by sharing a pair of electrons. If electrons are indicated as dots, formation of hydrogen molecule can be shown as

 $H. + .H \longrightarrow H : H \longrightarrow H - H$

This shared pair of electrons contributes towards the stability of both the atoms and is said to be responsible for 'bonding' between the two atoms. Such a bond is called **covalent bond** and the compounds so obtained are called covalent compounds.

4.4.1 Lewis Structure

In the process of suggesting the process of chemical bonding Lewis provided a very convenient way of representing bonding in simple molecules. This is called **Lewis electron-dot structures** or simply **Lewis structures**.

In Lewis structure each element is represented by a **Lewis symbol**. This symbol consists of the normal chemical symbol of the element surrounded by number of dots representing the electrons in the valence shell. Since the electrons are represented by dots, these are called electron-dot structures. The Lewis symbols of some elements are as:

•Li; Be•; B•; C•; N•; O•; F; Ne:

You may note here that while writing the Lewis symbols, single dots are placed first on each side of the chemical symbol then they are paired up. The Lewis structure of a molecule is written in terms of these symbols

In terms of Lewis symbols the ionic bond formation in NaCl can be represented as

Na
$$+$$
 $Cl:$ \longrightarrow $[Na]^+$ $[Cl:]^-$

and the covalent bond formation in HFl is represented as

H. +
$$\cdot F$$
: \longrightarrow H:F:

Sometimes the electrons contributed by different atoms are represented by different symbols. For example, formation of HF may also be shown as


$$H_x + F_z \longrightarrow H_x F_z$$

In this case the hydrogen electron is shown as a cross while the electrons of fluorine are represented by dots. There is no difference between electrons; it is just a presentation for the sake of convenience.

CHEMISTRY

MODULE - 2

Atomic Structure and Chemical Bonding



101

MODULE - 2

Atomic Structure and Chemical Bonding



Notes

In terms of Lewis structures the formation of a chlorine molecule from two chlorine
atoms may be represented as

$$: Cl + Cl : \longrightarrow : Cl : Cl : \longrightarrow : Cl - Cl :$$

Here each chlorine atom with seven valence electrons, contributes one electron to the shared pair. In the process of bond formation both the chlorine atoms acquire the electronic configuration of argon. In the same way, the formation of oxygen molecule involves sharing of two pairs of electrons between the two oxygen atoms. In this case both the atoms contribute two electrons each and acquire eight electrons or an octet in their valence shell.

$$: 0 \cdot + \cdot 0 : \longrightarrow 0 :: 0 \longrightarrow 0 = 0$$

You may have noticed that in the process of bond formation, the elements of second period acquire eight electrons in their valence shell. This is called 'Octet rule'. You may also note that in case of H₂ and Cl₂ the atoms are linked by a single line while in case of O₂ the atoms are linked by two lines. These lines represent bonds. When two atoms are bound by sharing a single pair of electron, they are said to be joined by a single bond. And when, two pairs of electrons are shared (as in case of O_2), the two atoms are said to be bound by a double bond. In nitrogen (N_2) the two atoms are joined by a triple bond as they share three pairs of electrons.

In a Lewis representation the electrons shown to be involved in the bond formation are called bonding electrons; the pair of electrons is called 'bond pair' and the pairs of electrons not involved in the bonding process are called 'lone pairs'. The nature of the electron pair plays an important role in determining the shapes of the molecules. This aspect is discussed later in Section 4.4.

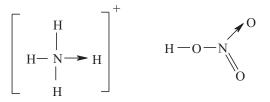
4.4.2 Coordinate Covalent Bond

You have learnt that in the formation of a covalent bond between the atoms, each atom contributes one electron to the shared electron pair, However, in some cases both the electrons of the shared pair are contributed by only one species (atom, molecule or ion) A common example is the formation of a bond between boron trifluoride (BF₃) and ammonia (NH₃). BF₃ is an electron deficient molecule and can accept a pair of electrons. The molecule of ammonia on the other hand is electron rich. It has a lone pair of electrons on the nitrogen atom and that can be donated. Electron rich ammonia donates a pair of electrons to electron deficient BF₃ Such electron donor-acceptor bonds are called coordinate covalent or dative bonds.

$$H: N: \longrightarrow B: F OR H: N: B: F$$

$$H: N: \longrightarrow F H F$$

A coordinate bond is normally represented by an arrow pointing from a donor atom to the acceptor atom. A coordinate bond is identical to a covalent bond in terms of its polarity and strength. The two are different only in the way they are formed. We cannot distinguish between covalent and coordinate covalent bond, once these are formed. HNO₃ and NH₄⁺ ion are some more common examples of formation of a coordinate bond.





- 1. Define electrovalent bond.
- 2. Show the formation of a nitrogen molecule from two nitrogen atoms in terms of Lewis theory.
- 3. What do you understand by a polar covalent bond? Give two examples.
- 4. What is a coordinate covalent bond ? How is it different from a covalent bond?

4.4.3 Characteristic properties of Covalent Compounds


- The covalent compounds have low melting and boiling points due to weak forces of interaction between the molecules.
- The covalent compounds are poor conductors of electricity as these lack ionic species.
- The covalent compounds are generally insoluble in water and dissolve in nonpolar solvents like benzene, carbon tetrachloride etc.

4.4.4 Polar Covalent Bond

In a chemical bond the shared electron pair is attracted by the nuclei of both the atoms. When we write the electron dot formula for a given molecule this shared electron pair is generally shown in the middle of the two atoms indicating that the two atoms attract it equally. However, actually different kinds of atoms exert different degrees of attraction on the shared pair of electrons. A more electro-

MODULE - 2

Atomic Structure and Chemical Bonding



103

Atomic Structure and Chemical Bonding



Chemical Bonding

negative atom has greater attraction for the shared pair of electrons in a molecule. As a consequence in most cases the sharing is not equal and the shared electron pair lies more towards the atom with a higher electronegativity. For example, in HCl, the shared pair of electron is attracted more towards more electronegative chlorine atom. As a result of this unequal sharing of the electron pair , the bond acquires polarity or partial ionic character.

H : Cl : $H^{\delta_{+-}} C l^{\delta_{-}}$

In an extreme case, the difference in the electronegativity may be so high that the electron pair is practically under the influence of a single atom. In other words the polarization of the bond is complete i.e., we have a case of ionic bonding. Thus, though the Lewis theory talks about covalent bonding it can account for the formation of ionic compounds also.

4.4.5 Bond Polarity and Dipole Moment

A covalent bond is formed by sharing of a pair of electrons by the two atomseach one of which contributes one electron. If the two atoms have the same electronegativity, then the sharing of the two bonded atoms is equal, see Fig. 4.1. This situation is encountered when both the atoms are of the same element as in H₂, Cl₂, O₂, N₂ etc. Such a bond is pure covalent bond. It is *non-polar* in nature. However, if the electronegativities of the two bonded atoms are different as in HCl, then the shared pair of electrons lies more towards the more electronegative atom i.e. chlorine. As a result, a small negative charge (δ -) develops on Cl atom and an equal positive charge (δ +) develops on H atom. The covalent bond in HCl is a *polar covalent bond*. It is not a pure covalent bond as it has some ionic character.

$$\begin{array}{ccc} & \delta^+ & \delta_- \\ H : H & H : Cl \\ (a) & (b) \end{array}$$

Fig. 4.1: Non-polar or pure covalent bond; (b) polar covalent bond

The extent of shift of the shared pair of electrons and hence the magnitude of ionic character depends upon the difference in electronegativities of the two bonded atoms. If it is 1.7, then the bond has 50% ionic character. If it is less than 1.7, then ionic character is less than 50% and if the difference is more than 1.7, then the ionic character is more than 50%.

Dipole Moment

Charge separation in a covalent bond results in the formation of an electrical dipole (two equal but opposite charges with a small distance between them). Each electrical dipole is characterized by its **dipole moment** which is defined as

Dipole Moment (μ) = Magnitude of charge (Q) × Distance of Separation (r)

It is commonly measured in the unit '**debye**', symbol D. The SI unit of dipole moment is Coulomb-metre (Cm). The two units are related as

$$1D = 3.336 \times 10^{-30} \text{ cm}$$

The dipole moment depends upon the difference in electronegativities of the two bonded atoms. It can be seen from the data given below

Bond	Electronegativity of halogen atom	Dipole moment/D
H–F	4.0	1.90
H–Cl	3.0	1.04
H–Br	2.8	0.79
H–I	2.5	0.38

Dipole moment is a vector quantity since it has direction and magnitude both. By convention, the symbol (+--+) is used to represent the dipole moment with tail on the positive centre and the head pointing towards the negative centre. The dipole moment of HCl is represented as

$$H - Cl$$

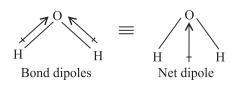
Like forces, dipole moment vectors can be added and subtracted. By doing so, the overall dipole moment of a molecule can be calculated. Let us consider some examples to understand it.

(i) Carbon dioxide, CO₂


 CO_2 molecule is a linear triatomic molecule. Each C = O bond is polar with the oxygen atom having the negative end of the bond dipole

The dipole moments of both the C = O bonds have the same magnitude but are in opposite directions hence they cancel each other. The net dipole moment of CO_2 is zero.

(ii) Water, H₂O



MODULE - 2



Atomic Structure and Chemical Bonding

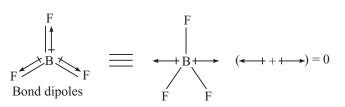


Chemical Bonding

 $\rm H_2O$ is a non-linear or bent diatomic molecule. Each H–O bond is a polar covalent bond and has a dipole moment. Although dipole moments of both the bonds are equal is magnitude, but due to non-linear shape, they do not cancel each other. The net dipole moment of H₂O molecule is 1.85D (or 6.17×10^{-30} cm)

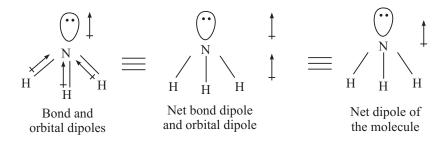
(iii) Boron trifluoride, BF₃

The net dipole moment for BF_3 is zero due to its symmetrical planar structure as shown below, although the B–F bonds are polar.



(iv) Ammonia, NH₃

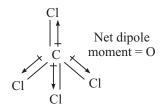
 NH_3 has a pyramidal structure which makes the arrangement of three N– H bonds unsymmetrical. In each N–H bond, nitrogen is the negative centre and hydrogen is the positive centre. In addition to three N–H bonds, nitrogen atom has a lone pair of electrons. which also has an orbital dipole moment in which the electron pair is the negative centre.



The net dipole moment of NH₃ is 1.47D (4.90 × 10^{-30} Cm).

(v) Carbon tetrachloride, CCl₄

It has a net zero dipole moment due to its symmetrical tetrahedral shape



4.4.6 Covalent Character of Ionic Bond

In the earlier discussion, we have seen that most of the covalent bonds have some ionic character. Similarly, ionic bonds also have some covalent character. The origion of covalent character of an ionic bond lies in the distortion of electron cloud under the influence of an electric charge. This property of an electron cloud to get distorted is called its **polarizability** and the process of distortion of electron cloud is called **polarization**. The power of an electric charge to distort an electron cloud is called its **polarizing power**. In an ionic compound cations and anions are formed as a result of loss and gain of electrons, respectively. Each ion tries to polarize the electron cloud of the other.

Generally, cations have greater polarizing power due to their small size and hence high charge density. Anions are more easily polarized. Due to their large size, the electrons in anions are more loosely bound to the nucleus than in cations. Cation attracts the electron cloud of the anion and this results in its polarization and the electron cloud spreads out towards cation in between the two ions. Thus the electron lost by cation does not fully belong to the anion but partially comes back towards cation and is shared by it. This results in some covalent character in the ionic bond. The more the polarization, the more is the covalent character.

Fajan proposed some empiprical rules that deal with the polarization process. These rules are known as **Fajan's rules** which are given below. The following factors increase the covalent character of an ionic bond

- (i) small cation
- (ii) large anion
- (iii) high positive charge on cation
- (iv) cations with electronic configuration $(n-1)d^{x}ns^{0}$ (typically transition metal cations) as compared to cations with same size and charge but having $ns^{2}np^{6}$ (noble gas) configuration.

4.4.7 Covalent Bond Parameters

Each covalent bond is characterized by the following parameters which are called covalent bond parameters.

(1) Bond order

Bond order is the number of bonds present between two atoms in a molecule or ion. Generally, bond order has an integral value. For example,



Atomic Structure and Chemical Bonding



Chemical Bonding

Bond order = 1

Bond order is 1 (one) when there is only **one covalent bond** (sigma bond) between the two bonded atoms. H_2 , Cl_2 , NH_3 are some such examples. These are called single bonds.

 $\begin{array}{cccc} H - H & \vdots \ddot{C}l - \ddot{C}l \vdots & H - \ddot{N} - H \\ (H_2) & (Cl_2) & \downarrow \\ H (NH_3) \end{array}$

In NH₃ molecule, there are three single N–H bonds.

Bond order = 2

Bond order is 2 (two) when there are **two covalent** bonds between the two bonded atoms. Of the two, one is a sigma bond and the other is a pi bond. These are called double bonds. Examples are as follows.

Bond Order = 3

Bond order is 3 (three) when there are three bonds between the two bonded atoms. Out of these, one is a sigma bond and two are pi bonds. These are called triple bonds. Examples are given below.

$$\begin{array}{ccc} C \equiv 0: & H - C \equiv C - H \\ (CO) & (C_2H_2) \end{array}$$

(2) Bond Length

Bond length is the distance between the nuclei of the two bonded atoms. It is expressed in picometer (pm). Bond length depends upon the sizes of the bonded atoms and the bond order of the bond linking them. The greater the bond order, the smaller is the bond length.

Bond	Bond Length/pm	Bond	Bond Length/pm
H–H	74	O=O	121
H–F	92	N≡N	109
H–Cl	127	С–С	154
H–Br	141	C=C	134
H–I	160	C≡C	120
		C=O	122

(3) Bond Angle

It is the angle between the two bonds in a molecule. Since covalent bonds are formed through overlapping of orbitals, it may also be defined as the angle between the two orbitals that contain bonding electrons and overlap with atomic orbitals of other atoms. Bond angle between two bonds or bonding orbitals is shown below



The bond angle between two O–H bonds in H_2O molecule is 104.5°, between N-H bonds in NH₃ molecule is 107.3° and between C-H bonds in CH₄ is 109°28'.

(4) Bond Enthalpy $\Delta_a H$

It is the amount of energy required for breaking one mole of bonds of a particular type in gaseous molecules. It is also called bond dissociation enthalpy, and is applicable to simple molecules, containing only one bond of the particular type. For example, the bond enthalpy of Cl–Cl bond in Cl₂ is 243 kJ mol⁻¹, of O=O in O₂ is 498 kJ mol⁻¹ and of N=N bond in N₂ is 946 kJ mol⁻¹.

A difficulty arises in using this definition in case of molecules that contain more than one bond of the same type. H₂O molecule has two O-H bonds and the two bonds require different amounts of energies to break.

> $H_2O(g) \longrightarrow H(g) + OH(g) \quad \Delta_a H_1^0 = 502 \text{ kJ mol}^{-1}$ $OH(g) \longrightarrow H(g) + O(g) \quad \Delta_a H_2^0 = 427 \text{ kJ mol}^{-1}$

Likewise, there are three N-H bonds in NH₃ and four C-H bonds in CH₄. Each one of these bonds requires a different amount of energy to break. In such cases, average bond enthalpy is considered. It is defined as the average energy per bond required to dissociate one mole of bonds in gaseous atoms.


	Total energy required to break
	all the bonds of a particular type
Average bond enthalpy =	in one mole of gaseous molecules
Average bond enunarpy –	Total no. of moles of bonds broken.

For example in case of water molecule

Average bond enthalpy of O–H bond = $\frac{502 + 427}{2}$ = 464.5 kJ mol⁻¹

Some bond enthalpy values are given below:

MODULE - 2





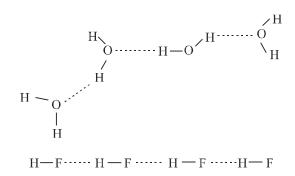
Atomic Structure and Chemical Bonding



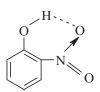
			Chemical Bonding
Bond	Bond Enthalpy/kJ mol ⁻¹	Bond	Bond Enthalpy/kJ mol ⁻¹
H–H	436	N≡N	946
H–C	414	O=O	498
H–N	391	C–C	347
H–O	464	C=C	611
N–N	159	C≡C	837
0–0	138	C≡N	891
F–F	157	C–Cl	330

4.5 HYDROGEN BONDING

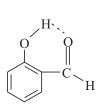
It is a special type of attraction between a hydrogen atom bonded to a strongly electronegative atom (like nitrogen, oxygen or fluorine) and the unshared pair of electrons on another electronegative atom. Hydrogen bond is a weak bond, the strength being just about 4-25 kJ mol⁻¹. It is quite small as compared to the covalent bond, which needs a few hundreds of kJ mol⁻¹ of energy to break. However, it is strong enough to be responsible for the high boiling points of H_2O and HF etc. In fact it is due to hydrogen bonding only that water exists as a liquid. The low density of ice also can be explained in terms of hydrogen bonding.



Due to the difference in the electronegativity between hydrogen and the other electronegative atom, the bond connecting them becomes polar. The hydrogen atom acquires a partial positive charge while the electronegative atom bears the partial negative charge. Hydrogen bonding results from the electrostatic interaction between the positively charged hydrogen atom and the negatively charged electronegative atom. The second electronegative atom may be a part of the same molecule or it may belong to a different molecule. Accordingly, there are two types of hydrogen bonds. If the hydrogen bond is formed between two different molecules it is called **intermolecular hydrogen bond**. When the hydrogen bond exists within the same molecule, it is called **intramolecular hydrogen bond**. Salicyldehyde ad o-nitrophenol are two common examples of the molecules showing intramolecular hydrogen bonding whereas in water, intermolecular hydrogen bonding exists.



o-nitrophenol



Salicyldehyde

Hydrogen bonding plays an important role in the structure and function of many biomolecules like proteins and nucleic acids.

4.6 VALENCE SHELL ELECTRON PAIR REPULSION (VSEPR) THEORY

In a molecule the constituent atoms have definite positions relative to one another i.e., the molecules have a definite shape. The theories of bonding that we have discussed so far do not say anything about the shape of the molecules. A simple theory called VSEPR theory was put forth by Sidgwick and Powell in 1940 to explain the shapes of molecules. It was later refined and extended by Nyholm and Gillespie in1957. This theory focuses on the electron pairs present in the valence shell of the central atom of the molecule and can be stated in terms of two postulates:

POSTULATE 1

The electron pairs (both bonding and non-bonding) around the central atom in a molecule arrange themselves in space in such a way that they minimize their mutual repulsion. In other words, the chemical bonds in the molecule will be energetically most stable when they are as far apart from each other as possible. Let us take up some examples.

BeCl₂ is one of the simple triatomic molecules. In this molecule, the central atom, beryllium has an electronic configuration of $1s^2 2s^2$. That is it has two electrons in its valence shell. In the process of covalent bond formation with two chlorine atoms two more electrons are contributed (one by each chlorine atom) to the valence shell. Thus there are a total of 4 valence electrons or two pairs of valence electrons. According to the postulate given above, these electron pairs would try to keep as far away as possible. It makes the two electron pairs to be at an angle of 180° which gives the molecule a linear shape.



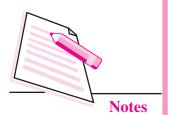
MODULE - 2

Atomic Structure and Chemical Bonding



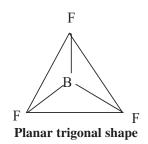
Notes

Atomic Structure and Chemical Bonding



Other molecules of this type would also have a similar shape.

 BF_3 : In boron trifluoride, the central atom, boron has an electronic configuration of $1s^2 2s^2 2p^1$. That is, it has three electrons in its valence shell. In the process of covalent bond formation with three fluorine atoms three more electrons are contributed (one by each fluorine atom) to the valence shell. Thus there are a total of 6 valence electrons or three pairs of valence electrons. According to the VSEPR postulate, these electron pairs would try to keep as far apart as possible. It makes the three electron pairs to be located at an angle of 120° which gives the molecule a planar trigonal shape.



Thus different molecules would have different shapes depending on the number of valence shell electrons involved. The geometric shapes associated with various numbers of electron pairs surrounding the central atom are given in Table 4.1.

Table 4.1: Geometric arrangements	of electron pairs around central atom.
-----------------------------------	--

Molecule Type	Number of electron pairs	Predicted geometry	Representative structure	Examples
AX ₂	2	Linear $-\frac{180^{\circ}}{X}$		HgCl ₂ , BeCl
AX ₃	3	Planer trigonal	///	
AX4	4	Tetrahedral		CCl ₄ , CH ₄ , SiCl ₄
AX ₅	5	Trigonal bipyramidal	: 120° 	PCl ₅ , PF ₅
AX ₆	6	Octahedral		SF ₆ , PF ₆ ⁻
				CHEMISTRY

112

POSTULATE 2

The repulsion of a lone pair of electrons for another lone pair is greater than that between a bond pair and a lone pair which in turn is greater than between two bond pairs. The order of repulsive force between different possibilities is as under.

lone pair - lone pair > lone pair - bond pair > bond pair - bond pair

The shapes of the molecules given in Table 4.1. correspond to the molecules containing only bond pair electrons. The shapes of molecules containing a combination of lone pairs and bond pairs would be distorted from the above mentioned shapes.

Let us take an example of three molecules namely, methane, ammonia and water. All the three contain a total of 4 electron pairs around their central atom. But the nature of these is different in the three cases. In methane molecule the central carbon atom has 4 valence electrons and it shares 4 electrons with four hydrogen atoms. So there are a total of 4 bond pairs and according to Table 4.1 it should have a tetrahedral shape. In case of ammonia also there are four pairs of electrons but their nature is different. Three of these are bond pairs, while one is a lone pair. Similarly, in case of water again there are four pairs of electrons ; two are bond pairs, while two are lone pairs. Due to the differences in the mutual repulsion between bond pair - bond pair and lone pair - bond pair the molecular shape would be slightly distorted from the expected tetrahedral shape. The number and nature of electron pairs and the geometries of these three molecules are given in Table 4.2.

Table 4.2: Molecular geometries of molecules with 4 electron pairswith different combinations of lone pairs and bond pairs.

Molecule		Number of lone pairs		Molecular Shape	Bond angle (in degrees)
CH ₄	4	0	tetrahedral	$\begin{array}{c} H \\ H \\ H \\ \end{array} \xrightarrow{C} \underbrace{ \sim}{ \sim} H \\ H \end{array}$	109.5
NH ₃	3	1	trigonal pyramidal	$\mathbf{H}_{\mathbf{H}}^{\mathbf{H}}$	107.3
H ₂ O	2	2	angular or bent	н н~ ⁰ , "	104.5

We have so far learnt that a chemical bond formation between two atoms can occur by transfer (ionic bonding) or sharing (covalent bonding) of electrons.

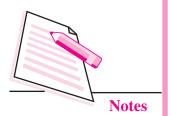
MODULE - 2

Atomic Structure and Chemical Bonding



Notes

Atomic Structure and Chemical Bonding



The processes of bond formation and the bonding in simple molecules can be conveniently represented in terms of electron dot structures. Further, the VSEPR theory provides a good idea of the shapes of the molecules. But have you noticed that we have been representing electrons as well defined dots i.e., localized particles. This is in contradiction with the probabilistic (orbital) representation of the electron that you have learnt in lesson 2. Let us learn how do we explain the process of bond formation in terms of modern theories that incorporate the wave mechanical representation of atom.

INTEXT QUESTION 4.2

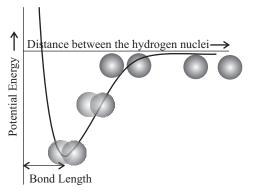
- 1. What are the basic postulates of VSEPR theory?
- 2. Predict the shape of methane (CH_4) on the basis of VSEPR theory.
- 3. It is a molecule the difference between the electro-negativity of two atom is 1.7. How much % will be ionic and covalent character?

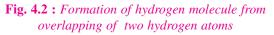
4.7 MODERN THEORIES OF CHEMICAL BONDING

The theories of chemical bonding proposed (in 1916) by Kossel and Lewis are known as classical theories of bonding. These do not take into account the wave mechanical or quantum mechanical principles. After the development of quantum mechanical description of atomic structure two more theories were proposed to explain the bonding between atoms. These are called modern theories of chemical bonding. These are Valence Bond Theory (VBT) and Molecular Orbital Theory (MOT). Let us discuss these theories in brief.

4.7.1 Valence Bond Theory

Valence bond theory was proposed by Heitler and London in 1927, to describe the formation of hydrogen molecule from its atoms. Linus Pauling and others further developed it. In this approach the process of chemical bond formation can be visualised as the overlapping of atomic orbitals of the two atoms as they approach each other. The strength of the bond depends on the effectiveness or extent of the overlapping. Greater the overlapping





of the orbitals, stronger is the bond formed. Let us take the example of bonding in hydrogen molecule to understand the VB approach.

Chemical Bonding

Suppose that the two hydrogen atoms are at infinite distance from each other. Their electrons are in their respective 1s orbitals and are under the influence of the corresponding nuclei. As the two atoms approach each other their 1s orbitals begin to overlap which lead to decrease in energy, Fig. 4.1. At a distance equal to the bond length the overlapping is maximum and the energy is minimum. The overlapping can be equated to the sharing of electrons between the atoms. The electrons occupying the shared region of orbitals are under the influence of both the nuclei.

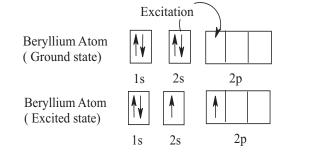
This simple approach can be used to explain the bonding in simple diatomic molecules like HF, F_2 etc.. However, to explain bonding in molecules containing more than two atoms some additional concepts like excitation and hybridisation need to be used.

4.7.1.1 Hybridisation


"Hybridisation is the process of forming new orbitals by mixing of atomic orbitals in a particular atom. The new hybrid orbitals that are formed are all equivalent orbitals and have the same energy. The phenomenon is know as hybridisation". Two main characteristics of hybridisation are:

- (i) The number of hybrid orbitals formed is the same as the number of atomic orbitals undergoing hybridisation.
- (ii) All the new hybrid orbitals that are formed are exactly identical in their shapes and energy.

Let us take up the example of bonding in a triatomic molecule; say, beryllium hydride (BeH₂) to understand the concept of hybridisation of orbitals and the need for the same. The atomic number of beryllium is 4. Its electronic configuration is $1s^2 2s^2$. In order to form bonds with two hydrogen atoms the valence electrons $(2s^2)$ of beryllium atom must overlap with the 1s electrons of the two hydrogen atoms. Since the valence shell of beryllium atom contains both the electrons in the same orbital (i.e., 2s) it cannot overlap with the 3p orbital of hydrogen atoms containing one electron.[You know that an orbital can contain a maximum of two electrons with opposite spin]. Pauling got over this problem by suggesting that in the process of bond formation an electron from the 2s orbital of beryllium atom gets momentarily excited to the empty 2p orbital as shown below.



MODULE - 2



MODULE - 2

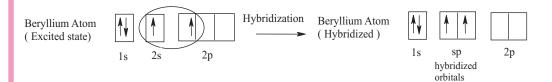
Atomic Structure and Chemical Bonding



Now the two valence electrons are in two singly occupied orbitals which can overlap with the 1s orbitals of the two hydrogen atoms and form two bonds. The problem is still not over. The two bonds formed by these overlaps would be of different nature. One of these would involve overlapping of 2s orbital of beryllium with 3p orbital of chlorine while the other would involve overlapping of 2p orbital of beryllium with 2p orbital of chlorine. However, experimentally the two bonds are found to be equivalent.

This problem is solved with the help of a concept called **hybridisation** of orbitals. According to this two or more than two non equivalent orbitals (having different energies and shapes) of comparable energies mix or hybridize and give rise to an equal number of equivalent (same energies and shapes) hybrid orbitals.

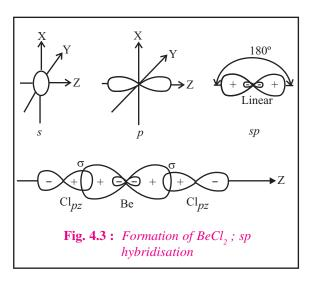
In case of BeCl_2 the two singly occupied orbitals (2s and 2p) hybridize to give two sp-hybrid orbitals. This is called **sp hybridisation**. These hybrid orbitals lie along the *z*-direction and point in opposite directions.



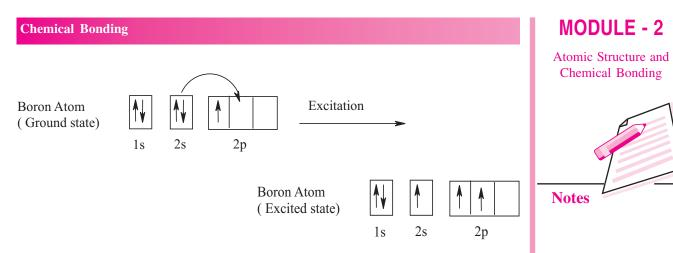
These hybrid orbitals can now overlap with the 3p orbitals of chlorine atoms to give the linear molecule of $BeCl_2$ as shown below, Fig. 4.3.

The concept of hybridisation as illustrated above can be used to describe the bonding and shapes of different molecules by considering hybridisation of suitable orbitals. Let us take up some more cases involving hybridisation of *s* and *p* orbitals.

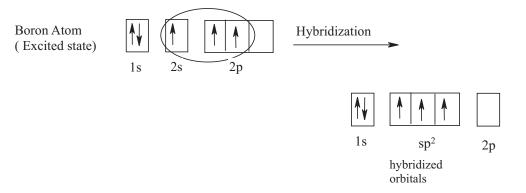
Boron trichloride $(sp^2$ **hybridisation) :** In boron there are five electrons and the electronic configuration is $1s^2$, $2s^2$, $2p^1$. There are three electrons in the valence shell of boron



atom. In order to form bonds with three chlorine atoms one of the electrons from the 2s orbital of boron atom is excited to its 2p orbital.



One 2s orbital and two 2p orbitals hybridise to give three sp^2 hybridized orbitals. This is called **sp² hybridisation**.



The three hybridized orbitals are coplanar and directed towards the corners of an equilateral triangle. These **hybrid** orbitals then form bonds with the p –orbitals of chlorine atoms as shown below, Fig. 4.4.

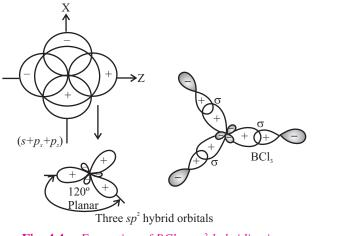


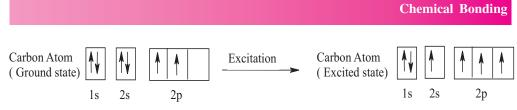
Fig. 4.4 : Formation of BCl₃; sp² hybridisation.

Bonding in Methane (sp³ hybridisation) : In case of methane the central atom, carbon, has an electronic configuration of $1s^2$, $2s^2$, $2p^2$. In order to form bonds with four hydrogen atoms one of the electrons from the 2s orbital of carbon atom is excited to the 2p orbital.

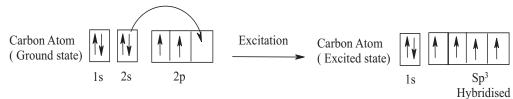
CHEMISTRY

Atomic Structure and Chemical Bonding

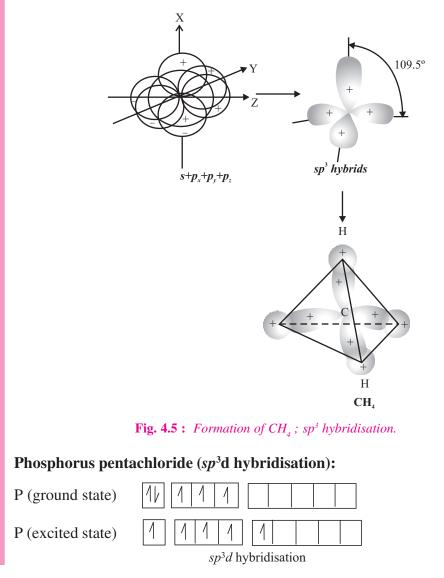




One 2s orbital and three 2p orbitals of the carbon atom then hybridise to give four sp³ hybridised orbitals. This is called **sp³ hybridisation.**



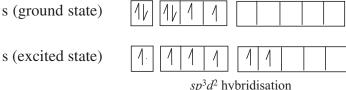
These four sp^3 hybrid orbitals are directed towards the corners of a regular tetrahedron. These **hybrid** orbitals then form bonds with the 1s orbitals of hydrogen atoms to give a methane molecule as shown below, Fig. 4.5.



Five sp³d hybrid orbitals are formed which are directed towards the corners of a trigonal bipyramid (Fig. 4.5a). These orbitals overlap with singly filled p-orbitals of five chlorine atoms and five σ bonds are formed. Thus PCl_s molecule has a trigonal bipyramidal geometry. Three P-Cl bonds (equatorial) make an angle of 120° with each other and lie in one plane. The other two P-Cl bonds (axial) are at 90° to the equatorial plane, one lying above and the other lying below the plane.

SF₆ (sp^3d^2 hybridisation):

s (ground state)



Six $sp^{3}d^{2}$ hybrid orbitals are formed which are directed towards the corners of a regular octahedron. These orbitals overlap with singly filled orbitals of six F atoms and form σ bonds giving a regular octahedral geometry (Fig. 4.5 b)

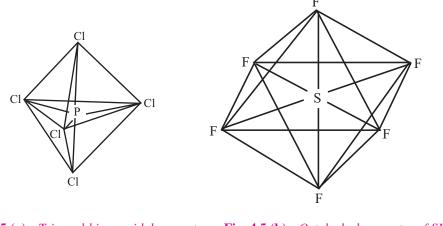


Fig. 4.5 (a) : *Trigonal bipyramidal geometry* **Fig. 4.5 (b) :** Octahedral geometry of SF_{6} of PCl_z molecule. molecule

4.7.1.2 Hybridisation and Multiple Bonds

So far we have discussed the bonding in those molecules in which the orbitals on a single central atom are hybridized. Let us see how does the concept of hybridisation help us in understanding bonding between pairs of such atoms. In the case of bonding in ethane (C_2H_6) , two carbon atoms are bonded to each other and each carbon atom is bonded to three hydrogen atoms. You would recall that in the case of methane the valence orbitals of carbon atom undergo sp³ hybridisation. In ethane each carbon atom undergoes sp³ hybridisation to give four sp^3 hybridized orbitals. The two carbon atoms form a carbon – carbon bond by $sp^3 - sp^3$ overlapping. The remaining six sp^3 hybridized orbitals overlap with 1s orbitals of hydrogen atoms to give a molecule of *ethane*, C_2H_6 as shown in Fig.



MODULE - 2

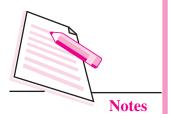
Atomic Structure and

Chemical Bonding

Notes

MODULE - 2

Atomic Structure and Chemical Bonding



4.6. The C-C bond so formed is along the internuclear axis. Such a bond is called a **ó bond.**

Bonding in ethene: In case of ethene, the relevant orbitals of the carbon atoms undergo sp^2 hybridisation. Here, only two of the three *p* orbitals of the carbon atoms hybridize with the 2*s* orbital to form three sp^2 hybrid orbitals each. The remaining p-

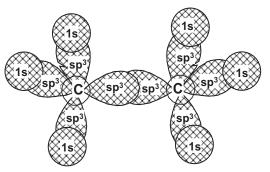


Fig. 4.6 : Formation of ethane molecule

orbitals (one on each carbon atom) do not take part in hybridisation. A carbon – carbon bond is formed by overlapping of sp^2 orbital on the two carbon atoms [Fig. 4.7(a)]. The remaining four sp^2 hybridized orbitals overlap with the 1s orbitals of hydrogen atoms to give the basic skeleton of the molecule. This leaves an un-hybridized p orbital each on both the carbon atoms[Fig. 4.7(b)]. These are perpendicular to the molecular plane and undergo sideways overlap to give an electron cloud in the plane above and below the molecule [Fig. 4.7(b and c)]. This is called a π - **bond**. In ethene there are two bonds between the carbon atoms (one sigma and one pi bond).

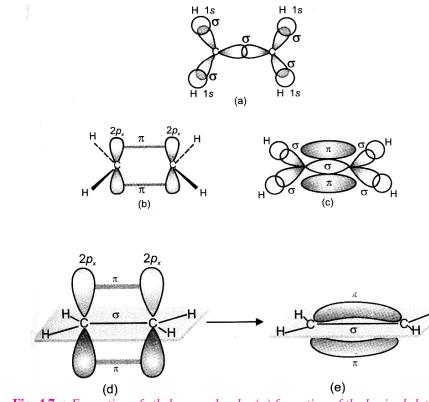


Fig. 4.7 : Formation of ethylene molecule: (a) formation of the basic skeleton of the molecule (b) sideways overlapping of the unhybridized p orbitals and (c) a π - bond (d) and (e) complete picture of ethylene molecule.

Bonding in ethyne (acetylene): In case of acetylene the bonding can be explained in terms of sp-hybridisation in carbon atoms. One 2s and one 2p orbitals hybridize to give two sp-hybridized orbitals. This leaves two mutually perpendicular unhybridised p orbitals each on both the carbon atoms. The carbon – carbon bond is formed by sp - sp overlapping with each other. The remaining sp orbital on each carbon overlaps with the 1s orbital of hydrogen to give C-H bonds (Fig. 4.8). The unhybridised p orbitals each on both the carbon atoms overlap sideways to give two π -bonds.

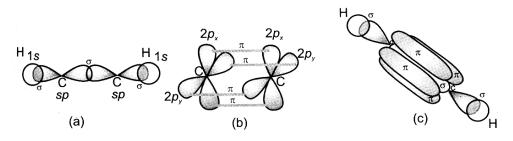


Fig. 4.8 : Formation of acetylene molecule : (a) formation of the basic skeleton of the molecule (b) sideways overlapping of two pairs of un-hybridized p orbitals and (c) two mutually perpendicular π -bonds.


4.7.1.3 Resonance

Some times it is possible to write more than one Lewis structure of a compound that agree with the electronic requirements. For example, we can write two Lewis structures for ozone molecules, O_3 .

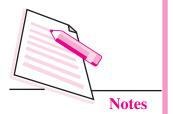
Both of these structures satisfy the octet rule and have a double bond on one side and single bond on the other side of the central oxygen. According to these structures one oxygen-oxygen bond (O=O) would be shorter than the other (O–O). However, this is not the case. Experimentally both the oxygen-oxygen bonds are found to have the same bond length (128 pm) which is in between the bond lengths of a (O=O) double bond (121 pm) and a (O–O) single bond (148 pm).

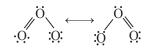
These experimental observations can be explained with the help of the concept of *resonance*. The alternate Lewis structures are called **canonical structures**. These are separated by a double headed arrow(\leftrightarrow) All canonical structures must have similar positions of nuclei, similar number of bonding and non-bonding electrons and similar energy. The actual structure is the **resonance hybrid** of all the contributing canonical or resonating structures. The structure of O₃ molecule is represented as

Atomic Structure and Chemical Bonding



Atomic Structure and Chemical Bonding





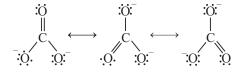
Resonance does not mean that the molecule constantly changes from one canonical structure to the other. The structure is stable and the bond lengths and energies have values which are intermediate between those of single and double bonds. The concept of the resonance is necessary because of the limitations in the way *we write* the structures. Some times the structure of a resonance hybrid is shown with help of representation of bonds by broken lines or dashes. The structure of resonance hybrid of O_3 is shown below:

In molecules or ions containing more than two atoms and having double bonds or triple bonds, there are **pi** (π) **bonds.** The electrons involved in π -bonds are not localized between two atoms, but are spread over the entire structure (or the portion of the structure) which has only sigma-(σ) bonds. This spreading of π -electrons is known as the delocalization of the electrons. Broken lines or dashes depict the region of delocalization of the π -electrons. Delocalization results in stabilizing the structure. Therefore, the resonance hybrid is more stable than the contributing canonical structures.

Some examples of resonance structures:

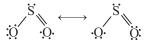
(1) Carbonate ion $\left(CO_3^{2-} \right)$

The three possible canonical structures of carbonate ion are



(2) Sulphur dioxide (SO₂)

The two canonical structures of sulphur dioxide are shown below



(3) Dinitrogen oxide (N₂O)

The three canonical structure of dinitrogen oxide are shown below

$$\dot{N} = N = \dot{O} \leftrightarrow N \equiv N = \dot{O} \leftrightarrow \dot{N} = N$$



- 1. What do you understand by the term, 'hybridisation'?
- 2. How would you explain the shape of ammonia molecule on the basis of hybridisation?
- 3. Draw the canonical structures of CO_3^2 and SO_2 .

4.7.2 Molecular Orbital Theory

You have just learnt about valence bond theory. It describes bond formation as a result of overlapping of the atomic orbitals belonging to the constituent atoms. The overlapping region responsible for bonding is situated between the two atoms i.e., it is localised. Molecular orbital theory (MOT) was developed by F.Hund and R.S.Mulliken in 1932. In contrast to the localized bonding in VBT, the molecular orbital theory visualises the bonding to be delocalised in nature i.e., spread over the whole molecule. According to MOT, in the process of bond formation

- The atomic orbitals of the constituent atoms combine to generate new types of orbitals (called molecular orbitals). These are spread over the whole molecule i.e., they are delocalised. In other words these new orbitals, do not "belong" to any one atom but extend over the entire region of the bonded atoms.
- These molecular orbitals are created by Linear Combination of Atomic Orbitals (LCAO) approach in which, the atomic orbitals of comparable energies and of suitable symmetry combine to give rise to an equal number of molecular orbitals.
- The available electrons then fill these orbitals in the order of increasing energy as in the Aufbau principle used in the electron configurations of atoms.

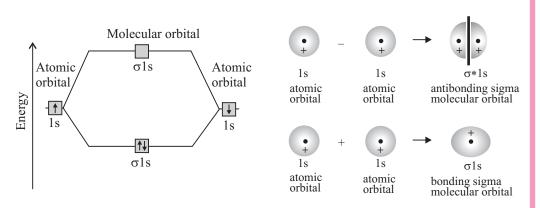


Fig. 4.9: Formation of bonding (σ) and anti bonding (σ^*) molecular orbitals

MODULE - 2

Atomic Structure and Chemical Bonding



CHEMISTRY

MODULE - 2

Atomic Structure and Chemical Bonding



Let us take the example of hydrogen molecule to understand the molecular orbital approach to chemical bonding. The two hydrogen atoms have one electron each in their respective 1s orbitals. In the process of bond formation the atomic orbitals of two hydrogen atoms can combine in two possible ways. In one, the MO wavefunction is obtained by addition of the two atomic wave functions whereas in the other the MO is obtained by subtraction of the wave function. The combination of the 1s orbitals on the two hydrogen atoms are shown in Fig. 4.9.

The molecular orbital obtained by the addition of atomic orbitals is of lower energy than that of the atomic orbitals and is called a **bonding orbital**. On the other hand, the orbital obtained by subtraction of atomic orbitals is of higher energy and is called an **anti-bonding orbital**. You can note here that the molecular orbitals obtained here are symmetric around the bond axis (the line joining the two nuclei). Such molecular orbitals are called **sigma** (σ) molecular orbitals. The bonding orbital obtained above is denoted as σ 1s while the anti- bonding orbital is denoted as σ *1s. Here σ indicates the type of molecular orbital; 1s tells about the atomic orbital involved and * is indicative of the anti-bonding nature of the MO. There are a total of 2 electrons in a hydrogen molecule; according to Aufbau principle these are filled into σ_{1s} orbital. Since the σ_{1s} orbital is a bonding orbital, its getting filled leads to stability or the bond formation.

Like electronic configuration of atoms we write MO electronic configuration for molecules. The MO configuration of hydrogen molecule is given as $(\sigma 1s)^2$. The molecular orbital energy level diagram is given in Fig. 4.10(a).

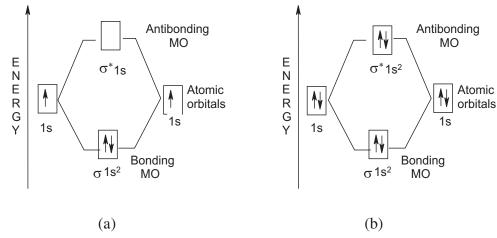


Fig. 4.10 : Molecular orbital energy level diagram for a) H, and b) He, molecules

Bond Order: we may define a new parameter called bond order as

Bond order = $(b.o.) = \frac{1}{2}(n_{b} - n_{a})$

Where, n_b and n_a refer to the number of electrons present in bonding and antibonding molecular orbitals, respectively. For hydrogen molecule the bond order will be $\frac{1}{2}(2-0) = 1$, i.e., there is a single bond between two hydrogen atoms.

Helium (He,) molecule

In case of He₂ also, there will be linear combination of 1s orbitals leading to the formation of σ 1s and σ^* 1s orbitals. The four electrons would be distributed as per the MO electronic configuration : $(\sigma 1s)^2 (\sigma^* 1s)^2$. The molecular orbital energy level diagram is given in Fig. 4.10 (b). This gives a bond order of $\frac{1}{2}(2-2) = 0$, that is there is no bond between two helium atoms. In other words He₂ molecule does not exist.

Li₂ and Be₂ molecules

The bonding in Li_2 and Be_2 can be explained by combining the 1s and 2s orbitals to give appropriate MO's. The molecular orbital diagrams for Li_2 and Be_2 are given in Fig. 4.11.

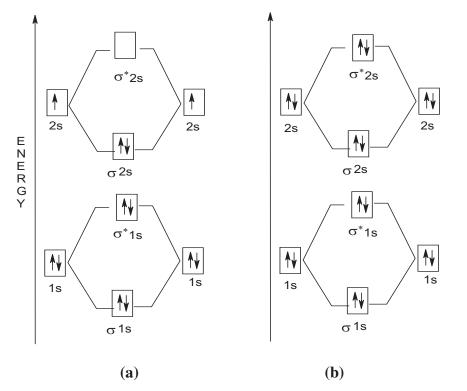


Fig. 4.11: Molecular orbital energy level diagram for a) Li₂ and b) Be₂ molecules

4.7.2.1 Molecular Orbital Bonding in Diatomic Molecules of Second Period

So far we have talked about bonding in the elements in which the MO's were obtained from the linear combination of s orbitals. In case of the atoms of second period (beyond Be) elements both s and p orbitals are involved in the formation of molecular orbitals. In such a case a number of different molecular orbitals are obtained depending on the type and symmetry of the atomic orbitals involved in

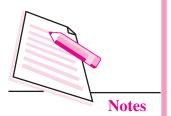
MODULE - 2

Atomic Structure and Chemical Bonding



MODULE - 2

Atomic Structure and Chemical Bonding



the process. Let us try to understand the nature of MO's obtained in this case.

Here also the 1s and 2s orbitals of the two atoms would combine to give corresponding bonding and anti-bonding molecular orbital as shown in Fig. 4.11 (b). Let us learn about the formation of MO's from the combination of p orbitals

As mentioned above, in LCAO, the atomic orbitals of **comparable energies** and of **suitable symmetry** combine to give molecular orbitals. A suitable symmetry means that the combining orbitals should have same symmetry about the molecular axis. It is nomally assumed that the bond formation takes place along the z-direction. You have learnt in the first unit that the three *p* orbitals are directed towards three mutually perpendicular directions namely the x, y and z directions. Therefore the p_z orbitals of the two atoms would combine along the bond axis to give two molecular orbitals as shown below Fig. 4.12. Since these molecular orbitals are symmetric around the molecular axis these are called σ orbitals. The designation of the orbitals would be σ_{2pz} and σ_{2pz}^* .

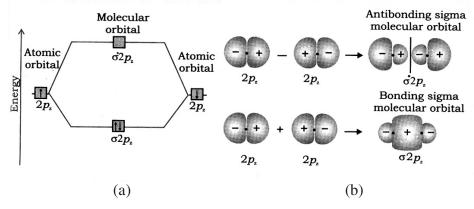


Fig. 4.12: Overlapping of two 2p, orbitals to give molecular orbitals

Combination of a p_z **-orbital with either a** p_x **or a** p_y **orbital would not lead to any bonding.** On the other hand a p_x orbital will combine with a p_x and the p_y with a p_y as shown in Fig. 4.13.

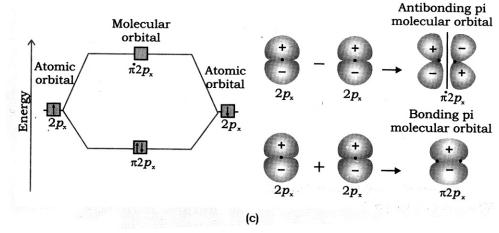
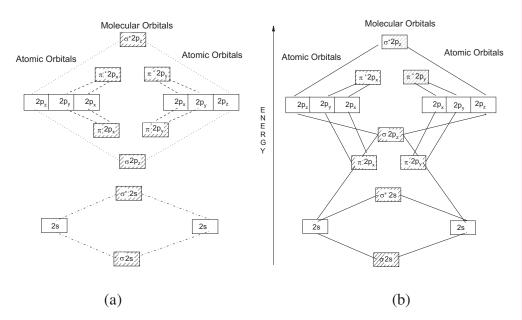


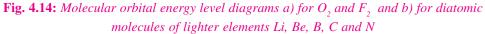
Fig. 4.13 : Formation of molecular orbitals from two 2p_x atomic orbitals.

CHEMISTRY

You may note here that these orbitals combine in a lateral fashion and the resulting molecular orbitals are not symmetric around the bond axis. These MO's are called π - molecular orbitals. These have large electron density above and below the internuclear axis. The anti-bonding π orbital, $\pi^* 2p_v$ (or $\pi^* 2p_v$) have a node (a region of zero electron density) between the nuclei.

The molecular orbitals obtained as a result of combination of respective AO's of two atoms can be represented in the form of following energy level diagram, Fig. 4.14(a). The MO's obtained from the combination of 1s orbitals are not shown.(these belong to the inner core and are completely filled) The electrons in these molecular orbitals are filled in accordance with Aufbau principle and Hund's rule.





However, this energy level diagram is valid for the diatomic molecules O_2 and F_2 only; For the diatomic molecules of the lighter elements like, B, C and N this energy level diagram is somewhat modified. It is so because in case of lighter elements the difference in the energy of 2s and 2p orbitals is very low and s and p orbitals on the two atoms get mixed up. In place of normal pure 2s-2s or 2p-2pcombinations we may have s-p combinations; for example 2s orbital of first atom can have a reasonable overlapping with $2p_{z}$ orbital of the second atom and vice versa. The modified energy level diagram is given in Fig. 4.14 (b).

4.7.2.2 MO Electronic Configuration and Properties of a Molecule

The MO energy level diagram discussed above can be used to find out the MO electronic configuration of a molecule. This in turn provides the information about

MODULE - 2

Atomic Structure and **Chemical Bonding**



Notes

Atomic Structure and Chemical Bonding



Notes

some properties of the molecule. Let us take the example of nitrogen molecule. An atom of nitrogen has five valence electrons; since there are two atoms, we have a total of ten valence electrons that need to be filled in the MO's. Using Fig. 4.14, the MO electronic configuration can be written as $\sigma 2s^2$, $\sigma^* 2s^2$, $\pi 2p_r^2$, π $2p_{v}^{2}\sigma^{2}p_{z}^{2}$

Bond order : $\frac{1}{2} [n_b - n_a] = \frac{1}{2} [8-2] = \frac{1}{2} [6] = 3$; this means that in nitrogen molecule, a triple bond exists between the two nitrogen atoms.

Magnetic nature: molecules show magnetic behaviour depending on their MO electronic configuration. If all the MO's are doubly occupied the substance shows diamagnetic behaviour. In case one or more MO's are singly occupied, the substance shows paramagnetic behaviour. The MO electronic configuration of O_2 (with 12 valence electrons) is $\sigma 2s^2$, $\sigma^* 2s^2$, $\sigma 2p_z^2$, $\pi 2p_x^2$, $\pi 2p_y^2$, $\pi^* 2p_x^1$, π^* $2p_{y}^{1}$; Since it contains unpaired electrons, oxygen shows paramagnetic behaviour. This has been found to be so experimentally also. In fact, the explanation of the paramagnetic behaviour of oxygen is an achievement of MOT.

The bond order and the magnetic behaviour of the diatomic molecular cations and anions can also be obtained in the same way. In such cases we add one electron for every negative charge and for every +ve charge we subtract an electron. For example, O_2^2 -(oxygen molecule dianion) would have a total of 14 valence electrons (12 + 2) while oxygen molecule cation O_2^+ would have 12-1 = 11valence electrons.

INTEXT QUESTION 4.4

- 1. What is the basic difference between the valence bond and molecular orbital theories?
- 2. Calculate the bond orders for Li_2 and Be_2 molecules using the molecular orbital diagrams given in Fig. 4.12.
- 3. Predict the magnetic behaviour of O_2 .


WHAT YOU HAVE LEARNT

- A chemical bond may be visualised as an effect that leads to the decrease in the energy of the combination of two atoms when they come closer.
- The atoms combine in such a way so as to attain stable electronic configuration of noble gases.
- According to Kossel, transfer of an electron from one atom to the other achieves the stable configuration. This leads to formation of ions, which are held together by electrostatic interactions called ionic bond.

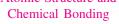
- According to Lewis, the stable configuration is achieved by sharing of electron pairs between the bonding atoms. This leads to the formation of a covalent bond.
- Bonding in simple molecules can be conveniently represented in terms of Lewis electron-dot structures.
- In some covalently bound atoms the shared pair of electron is more towards the atom with greater electronegativity and leads to partial ionic character in the molecule.
- Valence shell electron pair repulsion (VSEPR) theory is very helpful in predicting the shapes of simple molecules. It is based on the interactions between the electron pairs around the central atom in the molecule.
- Valence bond theory (VBT) and Molecular orbital theory (MOT) are two modern theories of chemical bonding. These are based on the wave mechanical model of atom.
- According to the valence bond theory the process of chemical bond formation can be visualised as the overlapping of atomic orbitals of the two atoms as they approach each other. The overlap increases the electron charge density in the inter-nuclear region.
- In order to explain bonding in molecules containing more than two atoms, Pauling proposed the concept of hybridisation. In hybridisation, the atomic orbitals of the valence shell of the central atom ' hybridise' or merge and give newer orbitals with proper orientations, which explain the shape of the molecule.
- According to the Molecular orbital theory the atomic orbitals of comparable energies and of suitable symmetry combine to give rise to an equal number of molecular orbitals. These molecular orbitals extend over the entire region of the molecule i.e., these are delocalised over the whole molecule.
- When two atomic orbitals combine it gives a pair of molecular orbitals; one is called bonding molecular orbital of lower energy and the other of higher energy is called anti-bonding orbital.
- The electrons present in the molecule are filled in these orbitals in the order of increasing energy (Aufbau principle) to give the MO electronic configuration.
- The number of bonds between the two atoms is called bond order and is defined as Bond order = b.o. = $\frac{1}{2}(n_b n_a)$
- The MO electronic configuration can be used to predict the magnetic nature of the molecule. If all the MO's are doubly occupied the substance shows diamagnetic behaviour and if one or more MO's are singly occupied the substance shows paramagnetic behaviour.

MODULE - 2

Atomic Structure and Chemical Bonding



MODULE - 2 Atomic Structure and





TERMINAL EXERCISE

- 1. What do you understand by a chemical bond?
- 2. Explain the process of bond formation as a decrease in energy.
- 3. What do you understand by the term, 'bond length' ?
- 4. Describe the two possible ways in which the noble gas electronic configuration is achieved in the process of bond formation.
- 5. What are Lewis electron dot symbols ? Show the formation of MgCl₂ in terms of Lewis symbols.
- 6. Define a coordinate bond and give some examples.
- 7. What is VSEPR theory ? predict the shape of SF_6 molecule using this theory.
- 8. Why do we need the concept of hybridisation ? How does it help in explaining the shape of methane ?
- 9. Give the salient features of molecular orbital theory.
- 10. Be, molecule does not exist. Explain on the basis of molecular orbital theory.
- 11. Write down the molecular orbital electronic configuration of the following species and compute their bond orders.

 $O_{2}; O_{2}^{+}; O_{2}^{-}; O_{2}^{2-}$

- 12. BF3 is a polar molecule but it does not show dipole moment. Why?
- 13. Atom A and B combine to form AB molecule. If the difference in the electronegativity between A and B is 1.7. What type of bond do you expect in AB molecule?
- 14. Write down the resonating structures of N_2O , SO_4^{2-} , CO_3^{2-} and BF_3 .

ANSWERS TO INTEXT QUESTIONS

4.1

1. An electrovalent bond is formed when one or more electrons are transferred from one atom to another atom or atoms.

- 2. $N + N \rightarrow N = N = N = N$
- 3. In a covalent bond the shared pair of electrons is closer to the more electronegative atom. This leads to charge separation in the molecule and the bond becomes polar
- 4. A bond in which both the bonding electrons are contributed by one atom only.

4.2

- 1. The two postulates of VSEPR theory are
 - i) The electron pairs (both bonding and non-bonding) around the central atom in a molecule arrange themselves in space in such a way that they minimize their mutual repulsion
 - ii) The repulsion of a lone pair of electrons for another lone pair is greater than that between a bond pair and a lone pair which in turn is stronger than that between two bond pairs The order of repulsive force between different possibilities is as under.

lone pair - lone pair > lone pair - bond pair > bond pair - bond pair

- 2. In methane the central carbon atom would have four pairs of electrons in its valence shell. According to VSEPR theory these would be placed tetrahedrally around the carbon atom. Hence the methane molecule would have a tetrahedral shape.
- 3. 50% ionic and 50% covalent character.

4.3

- 1. Hybridisation is a concept which is quite useful in explaining the shapes of molecules. According to this two or more than two non equivalent orbitals with comparable energies and different shapes mix and give rise to an equal number of equivalent hybrid orbitals in an atom. The hybrid orbitals have identical energies and shapes.
- 2. In ammonia the 2s and three 2p orbitals hybridize to give four sp³ hybridized orbitals. Three of these overlap with the 1s orbitals of hydrogen and one remains nonbonding containing a lone pair. The sp³ hybridized orbitals are directed towards the corners of a regular tetrahedron. But due to the difference in the repulsion between lone pair bond pair and bond pair bond pair the ammonia molecule has a distorted tetrahedral shape which is some what like a trigonal pyramid.


MODULE - 2

Atomic Structure and Chemical Bonding

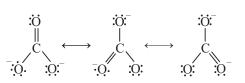


Notes

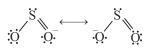
Atomic Structure and Chemical Bonding



The Cannonical structure of CO_3^{2-} ion are represented as.



Sulphur dioxide is as-



4.4

3.

- 1. Valence bond theory visualises the bond formation to be localized whereas according to MOT it is delocalised.
- 2. Bond order = b.o. = $\frac{1}{2}(n_b n_a)$ for Li₂; Bond order = $\frac{1}{2}[4 - 2] = \frac{1}{2}[2] = 1$ for Be₂; Bond order = $\frac{1}{2}[4 - 4] = \frac{1}{2}[0] = 0$
- 3. MO configuration of O₂ is $\sigma 2s^2$, $\sigma * 2s^2$, $\sigma 2p_z^2$, $\pi 2p_x^2 = \pi 2p_y^2$

```
\pi^* 2p_{x}^1 = \pi^* 2p_{y}^1
```

Due to 2 unpaired electrons O_2 molecule is paramagnetic.

Chemical Bonding

MODULE - III STATES OF MATTER

- 5. The Gaseous and Liquid State
- 6. The Solid State
- 7. Solutions
- 8. Colloids

5

THE GASEOUS AND LIQUID STATE

We know that matter exist in three* different states namely solid, liquid and gas. The most familiar example to show these different states of matter is water. Water exists as a solid (ice), a liquid (water) and a gas (steam) under different conditions of temperture and pressure. The difference between these three states of matter is due to the difference in their intermolecular distances and intermolecular forces. In addition to these, temperture and pressure also play an important role in deciding the states of matter.

In this lesson we shall first discuss the differences in properties of the solid, liquid and gaseous state and the factors due to which these differences arise. We shall also study the effect of pressure and temperature on the volume of the given amount of gas. These are governed by the gas laws namely Boyles' law, Charles' law and Avogadros' law.

You are familiar with gases, liquids and solids in your daily life. You are aware that water can exist as a liquid, a solid (ice) or as a gas (vapour). These are called three *states of matter*. The properties of gaseous state can be explained in terms of large separation of molecules and very weak intermolecular forces. In this lesson, we shall also study about the intermolecular forces in liquids and see how their properties can be explained in terms of these forces.



After reading this lesson, you will be able to:

• differentiate between the three states of matter - solid, liquid and gas;



MODULE - 3

^{*} There is fourth state of matter called Plasma. In this state matter exists as ionised gas. This occur at very high temperature. For example matter in the sun is in the Plasma State.

States of Matter



- The Gaseous and Liquid State
- describe various intermolecular interactions;
- list the characteristic properties of gases;
- state the gas laws (Boyle's law, Charle's law, Gay Lussac's law and Avogadro's law) and express these mathematically;
- draw the *p*-*V*, *p*-*1*/*V*, *p*-*pV* and *V*-*T* graphs;
- interpret the effect of temperature and pressure on the volume of a gas from the graph;
- derive the ideal gas equation from the gas laws;
- state the Dalton's law of partial pressure and explain its significance;
- state Graham's law of diffusion;
- explain the role of Gay Lussac's law of combining volumes and Avogtadso's law in developing the concept of molecule;
- state the postulates of Kinetic Molecular Theory of gases;
- explain the Maxwell's distribution of velocities; and effect of temperature and molar mass of gas on it.
- differentiate between u_{rms} , u_{mp} and u_{av} ;
- explain the deviation of real gases from ideal behaviour in term of compressibility factor;
- state the van der Waal's equation and explain the significance of van der Waals constants and
- explain the liquifaction of gases with the help of Andrews curves.
- explain the properties of liquids in terms of their structure (molecular arrangement and intermolecular forces);
- differentiate between evaporation and boiling;
- define vapour pressure of a liquid and correlate it with its boiling point;
- define surface tension and explain the effect of various factors on it;
- explain the consequences of surface tension and
- define viscosity of a liquid and correlate it with intermolecular forces.

5.1 THE THREE STATES OF MATTER

At any given conditions of temperature and pressure, matter exists in one of the three states namely solid, liquid and gas. The characteristic properties of solid, liquid and gaseous state are listed in Table 5.1.

The Gaseous and Liquid State

Table 3.1 . 110perfield of uniferent states of matter				
Property	Solid	Liquid	Gas	
Shape	Definite	Indefinite; takes up the shape of the vessel.	Indefinite	
Volume	Definite	Definite	Indefinite (fills the container completely)	
Density	High	Less than solids but much higher than gases.	Low	
Compressibility	Incompressible	largely incompressible	Highly compressible	

Table 5.1 : Properties of different states of matter

The different characteristics of the three states of matter as listed above depend upon the relative closeness of particles that make up the substance. In solid state, the particles are held close together in a regular pattern by strong intermolecular forces. In liquid state, intermolecular forces are weak as compared to solid state hence the particles are less tightly held and allow them to move away from each other. In the gaseous state, the molecules are farthest apart as compared to solid and liquid states and the intermolecular forces are negligible so the particles move randomly. A simplified picture of particles in solid, liquid and gaseous states is represented in Fig. 5.1.

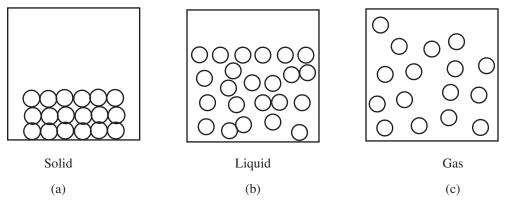


Fig. 5.1 : A simplified picture of particles in solid, liquid and gaseous state

5.2 INTERMOLECULAR INTERACTIONS

Intermolecular interactions are the interactions or forces that operate between the constituent particles of a substance, which may be atoms, molecules or ions. These forces are very weak as compared to intramolecular forces–the forces that operate within a molecule i.e. covalent and ionic bonds. These forces, though weak, are responsible for the existence of condensed phases, namely, liquids and solids.

5.2.1 Types of Intermolecular Interactions

There are four types of intermolecular interactions or forces: (i) London forces; (ii) Dipole – dipole forces; (iii) Dipole – induced dipole forces and (iv) Hydrogen

CHEMISTRY

MODULE - 3



States of Matter



bonding. Out of these four, the first three are collectively called **van der Waals forces**. Hydrogen bonding is a type of strong dipole – dipole forces and is *not* included in van der Waals forces. Let us now learn about these forces.

(i) London forces.

Normally we assume that electrons are evenly distributed around nucleus (Fig. 5.2(a)). However, since electrons constantly move around the nucleus, at a particular instant, the distribution of electrons may become uneven around the nucleus (Fig. 5.2 (b)) and result in generation of a dipole with a slight negative charge on one side and an equal positive charge on the opposite side. Thus, an ordinarily non-polar species like an atom of a noble gas like argon or neon becomes a polar species for an instant. This instantaneous dipole would induce dipoles in its neighbours. (Fig 5.3). These dipoles attract each other as their oppositely charged poles are near each other. The very next instant of time, this dipole disappears as the electronic distribution once again becomes symmetrical in this particular atom or molecule. With this, all the induced dipoles also disappear. However, a new instantaneous dipole appears in some other atom or molecule which induces dipoles in its neighbours.

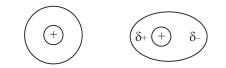


Figure 5.2: Development of instantaneous dipole

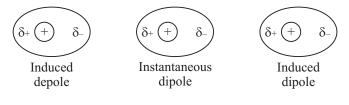


Fig. 5.3: Induced dipoles in neighbours of an atom or a molecule with instantaneous dipole.

This phenomenon continues for ever. At any given instant, a large number of such atoms or molecules distributed randomly develop instantaneous dipoles which induce dipoles in their neighbours. This results in the presence of weak interactions in the substance.

These forces are named after the Germany born physicist Fritz London. London forces are the weakest of all intermolecular forces and operate at extremely short distances. These are also called **dispersion forces**. These are the only forces that are present in atoms or non-polar molecules and are responsible for the existence of their condensed phases. These forces are present universally in all types of molecules, polar or non-polar and contribute majorly toward intermolecular forces present in them.

The Gaseous and Liquid State

(ii) Dipole – Dipole Forces

If molecules of a substance are polar in nature, the positive $(\delta+)$ end of one dipole attracts the negative $(\delta-)$ end of the other (Fig. 5.4) Magnitude of these forces depends upon the dipole moment of the substance. These interactions are quite strong as compared to London forces and increase the melting and boiling points of polar compounds (such as ethers) as compared to those of similar non-polar compounds (such as hydrocarbons) that have nearly the same molar mass



Fig. 5.4: Dipole-dipole forces

	Compound	Molar Mass /(g mol ⁻¹)	Melting Point/K	Boiling point/K
n-Butane (non-polar)	C ₄ H ₁₀	58	135.2	272.6
Propanone (polar)	$(CH_3)_2C = O$	58	179.4	329.3

In addition to the dipole-dipole forces, London or dispersion forces also operate between polar molecules.

(iii) Dipole – Induced Dipole Forces

This type of forces operate in mixtures (solutions) of two substances, out of which one is polar in nature and the other is non-polar. The polar molecules induce a dipole in the neighbouring non-polar molecules and an electrostatic force of attraction starts operating between them (Fig 5.5). Magnitude of these forces depend upon two factors

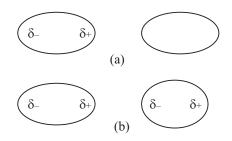


Fig. 5.5 Dipole-induced dipole forces: (a) A pair of polar and a non-polar molecules (b) Induced dipole in the non-polar molecule

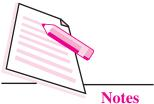
(a) Dipole moment of the polar molecule. Greater the dipole moment, stronger is the attractive force.

MODULE - 3





States of Matter



(b) Polarizability of the non-polar molecule. More polarizable is the non-polar molecule, greater is the dipole moment of the induced dipole and stronger is the attractive force.

Dispersion or London forces also operate between polar and non-polar molecules and they experience the cumulative effect of both types of forces.

(iv) Hydrogen Bonding

Hydrogen boding is responsible for abnormally high melting and boiling points of water, ethanol, ammonia, hydrogen fluoride etc. The following table gives the boiling points of hydrides of group 14, 15, 16, and 17 elements. In each group the boiling point of hydrides is increasing with molar mass from top to bottom. The trend is clearly seen in hydrides of group 14. In other groups, the trend can be seen in all the hydrides, except that of the first element in each group i.e. NH₃ (Group 15), H₂O(Group 16) and HF (Group 17) respectively. Their boiling points are exceptionally high due to the presence of hydrogen bonding in these hydrides.

Grou	p 14	Grou	p 15	Grou	p 16	Grou	p 17
Hydride	B. P./K	Hydride	B.P./K	Hydride	B.P./K	Hydride	B.P./K
CH_4	109	NH ₃	240	H ₂ O	373	HF	293
SiH_4	161	PH ₃	183	H ₂ S	212	HCl	188
GeH ₄	183	AsH ₃	218	H ₂ Se	232	HBr	207
SnH_4	221	SbH ₃	255	H ₂ Te	271	HI	238

Boiling Points of some Hydrides

Hydrogen bonding is responsible for some unusual properties of water, like its existence in liquid state over a wide range of one hundred degrees (273 K to 373 K), high heats of fusion and vaporization and its solid form (ice) being lighter than liquid water. Hydrogen bonding plays a crucial role in the structure of DNA by holding together the two helical nucleic acid chains.

5.3 GENERAL BEHAVIOUR OF GASES: THE GAS LAWS

The volume of a given mass of a gas depends upon the temperature and pressure under which the gas exists. It is, therefore, possible to describe the behaviour of gases in terms of the four variables: temperature, T; pressure p; volume V and amount (number of moles, n). For a given amount of gas the volume of gas changes with change in variables such as temperture and pressure. The relationship between any two of the variables is studied, keeping the other variable constant by various laws which are described below.

The Gaseous and Liquid State

5.3.1 Effect of Pressure on the Volume of the Gas (Boyle's law)

The effects of pressure on the volume of gas for a given amount of gas at constant temperture was studied by Robert Boyle in 1662 for different gases. He observed that if the volume of gas is doubled the pressure is halved and vice versa. Boyle's law states that at constant temperature, the volume of a given amount of a gas is inversely proportional to its pressure.

Mathematically Boyle's law is expressed as shown below:

 $V \propto \frac{1}{p}$ $p_1 V_1 = p_2 V_2$

(at constant T and n)

or

CHEMISTRY

when the pressure of the gas, p is plotted against volume of the gas, V the exponential curve is obtained (Fig. 5.6). However when the pressure, p of the gas is plotted against $\frac{1}{V}$ a straight line is obtained (Fig. 5.7). If the product of pressure and volume (pV) is plotted against pressure (p) a straight line parellel to x-axis (pressure is axis) is obtained (Fig. 5.8).

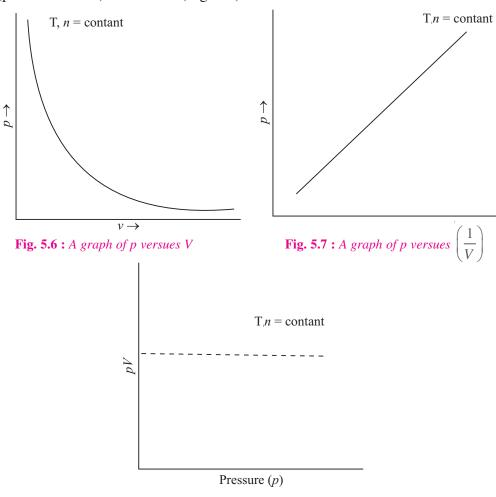



Fig. 5.8 : A graph of pV versues p

MODULE - 3



States of Matter



Example 5.1 : The volume occupied by a given mass of a gas at 298 K is 24 mL at 1 atmospheric pressure. Calculate the volume of the gas if the pressure is increased to 1.25 atmosphere keeping temperature constant.

Solution : Given that

$V_1 = 25 \text{ mL}$	$p_1 = 1 \text{ atm}$
V ₂ = ?	$p_2 = 1.25$ atm

According to Boyle's Law, $p_1 V_1 = p_2 V_2$

substituting the values of p_1 , V_1 and p_2 in the above expression we get

$$V_2 = \frac{p_1 V_1}{p_2} = \frac{(1 \text{ atm}) (25 \text{ mL})}{(1.25 \text{ atm})} = 20 \text{ mL}$$

The volume occupied by the gas is 20 mL at 298 K and 1.25 atm pressure.

Example 5.2 : The volume of a certain amount of a gas is decreased to one fifth of its initial volume at a constant temperature. What is the final pressure?

Solution : Let

Initial volume = V_1	Initial pressure = p_1
Final volume $V_2 = V_1/5$	Final pressure = p_2
By Boyle's law, we know that	at constant temperature

$$p_{1}V_{1} = p_{2}V_{2}$$

$$p_{2} = \frac{p_{1}V_{1}}{V_{2}} = \frac{p_{1} \times V_{1}}{\frac{V_{1}}{5}} = 5p_{1}$$

Thus when volume is decreased to $\frac{1}{5}$ th of its initial volume, the pressure is increased by 5 times of the initial voluem.

5.3.2 Effect of Temperature on the Volume of Gas (Charles' Law)

The effects of temperature on the volume of the gas was studied by Jacques Charles in 1787 and Gay Lussac in 1802 at constant pressure for different gases. Their conclusion can be given as Charles' law which states that at a constant pressure, the volume of a given amount of gas is directly proportional to the absolute temperature.

So, according to Charles' Law, the volume of a gas increases as its absolute temperature is being raised, if its absolute temperature is lowered, its volume will consequently decrease. Mathematically, Charles' Law is expressed as shown below:

$V \propto t$	(at constant p and n)
$V = k \cdot t$	(<i>k</i> is a constant)

The Gaseous and Liquid State

Therefore,

$$V_1/t_1 = V_2/t_2$$

Graphical representation of Charles' Law is a straight line pointing away from the origin of the graph as shown in Fig. 5.9.

Here graph of the volume of a gas (V) plotted against its temperature at constant pressure and amount (in moles). Notice that the graph is a straight line with a positive gradient (slope).

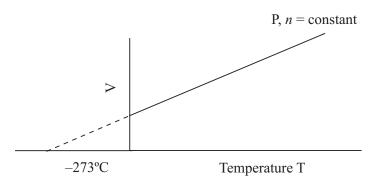


Fig. 5.9 : A graph of V versues T

Mathematically volume of a gas at temperature t is given as

$$v_t = v_0 + \frac{v_0}{273} \times t = v_0 \left(1 + \frac{t}{273}\right) = v_0 \left(\frac{273 + t}{273}\right)$$

 $t = -273^{\circ}$ C

Thus at

$$v_t = -273 \text{ C}$$
$$v_t = v_0 \left(\frac{273 - 273}{273}\right) = 0$$

This means that at -273° C, the volume of the gas is reduced to zero i.e., the gas ceases to exist. Thus this temperature (-273° C) at which the gas hypothetically ceases to exist is called **Absolute zero**. It is represented by zero K.

This is the theoretically lowest possible temperature. In actual practice, we cannot reduce the temperature of the gas to zero kelvin.

Kelvin Scale of Temperatue

The scale of temperature which has -273 °C as zero is called Kelvin Scale. Degree celsius is converted to Kelvin by adding 273. Thus

$$t/^{\circ}C + 273 = T/K$$

where

T =temperature in Kelvin

t = temperature in celcius

For example 15°C can be converted in K by adding 273 to 15.

MODULE - 3



States of Matter



5.3.3 Effect of Temperature on Pressure (Gay-Lussac's Law)

This law states that.

Pressure of given amount of a gas at constant volume is directly proportional to its absolute temperature.

 $p \alpha T$ p = kT

Example 5.3 : A given amount of a gas is maintained at constant pressure and occupies a volume of 2 litres at 1000°C. What would be volume if gas is cooled to 0°C keeping pressure constant.

Solution : Given that,

Initial volume $V_1 = 2L$	$T_1 = 1000 + 273 = 1273 K$
Final volume $V_2 = ?$	$T_2 = 0 + 273 = 273 K$
Now using Charle's Law	$V_1/T_1 = V_2/T_2$ or $V_2 = (V_1/T_1) \times T_2$

On substituting the values we get

 $V_2 = (V_1/T_1) \times T_2 = (2L/1273 \text{ K}) \times 273 \text{ K} = 0.4291 \text{ L}$

5.3.4 Avogadros' Law

The Italian physicist Amadeo Avogadro was the first to propose, in 1811, a relationship between the volume of a gas and the number of molecules present in it. This, relationship is known as Avogadros' Law. It states that :

Equal volumes of all gases at the same temperature and pressure contain equal number of molecules.

Mathematically, Avogadros' law is expressed as :

 $V \alpha N$ (at constant temperature and pressure)

Where V and N are volume and number of molecules respectively.

At a given temperature and pressure, the number of molecules present in the gas is directly proportional to the number of moles.

therefore, $N \propto n$

Where n is the number of moles

 $\therefore \qquad V \propto n$ or $\frac{V}{n} = \text{constant}$

Also
$$\frac{V_1}{n_1} = \frac{V_2}{n_2}$$

He also found that the number of molecules present in 1 mole of any substance (22.4 litre of any gas at 273 K temperature and 1 atmosphere pressure) is 6.022 $\times 10^{23}$ molecules. This number is known as **Avogadros' number**.

It is the number of molecules (6.022×10^{23}) of any gas present in a volume of 22.4 L (at 273 K and 1 atm) and it is the same for the lightest gas (hydrogen) as for a heavy gas such as carbon dioxide or bromine.

Example 5.4 : 0.965 mol of a gas occupies a volume of 5.0 L at 298 K temperature and 1 atm pressure. What would be the volume of 1.80 mol of the gas at the same temperature and pressure?

Solution :

$$V_1 n_2 = V_2 n_1$$

$$V_2 = \frac{V_1 n_2}{n_1} = \frac{(5.0 \text{ L}) (1.8 \text{ mol})}{(0.965 \text{ mol})}$$

 $V_2 = 9.33 \text{ L}$

Example 5.5 : Compare the volumes of 16 g of oxygen and 14 g nitrogen at the same temperature and pressure.

Solution :Number of moles of $O_2 = 16 \text{ g/}{32} \text{ g mol}^{-1} = 0.5 \text{ mol}$

Number of moles of $N_2 = 14 \text{ g}/28 \text{ g mol}^{-1} = 0.5 \text{ mol}$

Since the two gases are at the same temperature and pressure, and contain equal number of mole, hence according to the Avogadro's Law they should also occupy the same volume.



INTEXT QUESTION 5.1

- 1. The density of a gas is usually less than that of the liquid. Explain.
- 2. Calculate the pressure (atm) required to compress 500 mL of gas at 0.20 atm into a volume of 10 mL.
- 3. Equal volumes of oxygen gas and an unknown gas weigh 2.00 and 1.75 g respectively under the same experimental conditions. What is the molar mass of the unknown gas?
- 4. What type of intermolecular interactions are present in (a) Ne gas (b) Carbon monoxide.


MODULE - 3

States of Matter



CHEMISTRY

States of Matter



5.3 THE IDEAL GAS EQUATION

Boyle's Law, Charles' Law and Avogadro's Law can be combined to give a single equation which represents the relation between the pressure, volume and kelvin temperature of a given amount of a gas under different conditions. Thus

 $V \propto 1/p$ at constant temperature (Boyles' Law)

 $V \propto T$ at constant pressure (Charles' Law)

 $V \propto n$ at constant temperature and pressure (Avogadros' Law)

All the three expressions can be combined into a single expression

 $V \propto nT/P$ or $pV \propto nT$

or $pV = \text{constant} \times n T$

The constant in this equation is called **'universal gas constant'** or **'molar gas constant'**, represented by *R*. Thus we can write for 1 mole of a gas

pV = RT

Correspondingly, for n moles of a gas we have

pV = n RT

This is known as the ideal gas equation because it holds only when gases are behaving as 'ideal' gases.

Since for a given mass of gas we can write

pV/T = a constant, we have

 $p_1 V_1 / T_1 = p_2 V_2 / T_2$

Where p_1 , V_1 and T_1 refer to one set of conditions and p_2 , V_2 and T_2 refer to a different set of conditions.

The numerical value of *R* can be found by substituting experimental quantities in the equation. At STP, T = 273.15 K, p = 1 bar (10⁵ Pa) and for 1 mol of gas (n = 1), V = 22.711 L. Consequently,

$$R = pV/nT = (10^5 \text{ Pa}) (22.711 \times 10^{-3} \text{ m}^3) / (1 \text{ mol}) (273.15 \text{ K})$$

 $= 8.314 \text{ J K}^{-1} \text{ mol}^{-1}$

At STP conditions used earlier (0°C and 1 atom pressure) the volume occupied by 1 mol of gas is 22.414 L

The value of *R* depends on the units adopted for the quantities in the equation pV = nRT. The various values are:

 $R = 8.314 \text{ J K}^{-1} \text{ mol}^{-1}$

 $R = 0.082057 \text{ L atm } K^{-1} \text{ mol}^{-1} \text{ (for calculation purpose the value is taken as } 0.0821 \text{ L atm } K^{-1} \text{ mol}^{-1}\text{)}$

 $R = 8.314 \times 10^7 \text{ erg } \text{K}^{-1} \text{ mol}^{-1}$

 $R = 1.987 \text{ cal } \text{K}^{-1} \text{ mol}^{-1}$

Example 5.6 : At 273 K, 10 mol of a gas is confined in container of volume 224 L. Calculate the pressure of the gas. R = 0.0821 L atm mol⁻¹ K⁻¹.

Solution : The ideal gas equation pV = nRT will be used here

 $n = 10 \text{ mol}, R = 0.0821 \text{ atm L } \text{K}^{-1} \text{ mol}^{-1}$

V = 224 L T = 273 K p = ?

On substituting these values in the above equation we get

 $p = nRT/V = (10 \text{ mol} \times 0.0821 \text{ atm } \text{L mol}^{-1} \text{ K}^{-1} \times 273 \text{ K}) / 224 \text{L} = 0.99998 \text{ atm}$ = 1 atm

5.4 DALTONS' LAW OF PARTIAL PRESSURE

The behaviour observed when two or more non-reacting gases are placed in the same container is given by Dalton's Law of partial pressures. Dalton's Law states that.

The total pressure exerted by a mixture of non-reacting gases is equal to the sum of the partial pressures of the various gases present in the mixture.

The partial pressure is defined as the pressure the gas would exert if it was alone in the container. Suppose a sample of hydrogen is pumped into a one litre box and its pressure is found to be 0.065 atm. Suppose, further a sample or argon is pumped into a second one litre box and its pressure is found to be 0.027 atm. If both samples are now transferred to a third one litre box, the pressure is observed to be 0.092 atm. For the general case, Daltons' Law can be written as

$$p_{\text{total}} = p_{\text{A}} + p_{\text{B}} + p_{\text{C}} + \dots$$

Where p_A , p_B , p_C ,.... are the partial pressure of gases A, B, C, respectively. This gas laws provide a simple way of calculating the partial pressure of each component, given the composition of the mixture and the total pressure. First we introduce the mole fractions X_A and X_B . These are defined as

$$X_A = \frac{n_A}{n}$$
 and $X_B = \frac{n_B}{n}$

Where n_A and n_B are the number of moles of gas A and B respectively and $n = n_A + n_B$.

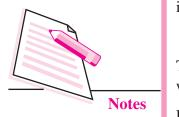


States of Matter



147

States of Matter



Since

$$p_{A} = n_{A} RT/V, p_{B} = n_{B} RT/V \text{ and } p = n RT/V,$$

it follows that

$$p_A = X_A p$$
 and $p_B = X_B p$

This is an exceptionally useful (and simple) way of calculating at partial pressures when the composition and total (measured) pressure of a mixture of gas is known.

Example 5.7 : Atmosphere is often considered mainly as a mixture of nitrogen and oxygen: 76.8% by mass of nitrogen and 23.2% by mass of oxygen. Calculate the partial pressure of each gas when the total pressure is 1 atm.

Solution : The number of moles of each component is

$$p_{N_2} = 76.8 \text{ g} / 28 \text{ g mol}^{-1} = 2.74 \text{ mol}$$

$$p_{o_2} = 23.2 \text{ g} / 32 \text{ g mol}^{-1} = 0.725 \text{ mol}$$

The mole fractions of the components are therefore

$$X_{N_2} = \frac{2.74}{2.74 + 0.725} = 0.791 ; X_{O_2} = \frac{0.725}{2.74 + 0.725} = 0.209$$

The partial pressures are therefore given by

$$p_{N_2} = 0.791 \times 1 \text{ atm} = 0.791 \text{ atm}$$

 $p_{O_2} = 0.209 \times 1 \text{ atm} = 0.209 \text{ atm}$

5.5 GRAHAM'S LAW OF DIFFUSION

If we open a bottle of perfume in one corner of a room or burn an incense stick we can feel the smell of the perfume or the incense stick all over the room also. The smell of perfume or incense stick spreads from one point of the room to the other by mixing with air. This free intermingling of gases when placed in contact with each other is known as **diffusion**.

Diffusion occurs in liquids as well as in gases. **Effusion** is the escape of a gas through a small hole, as in case of a puncture in a tyre.

The experimental observation of the rate of effusion of gases through a small hole in the side led Graham (1829) to formulate the following law:

At constant temperature and pressure, the rate of diffusion of a gas is inversely proportional to the square root of its density. Graham's law is applicable to both diffusion and effusion.

If the time for a given volume of gas A to escape is t_A , while the time for the same volume of gas B to escape is t_B , it follows, that,

The Gaseous and Liquid State

 $t_A/t_B = (\text{rate})_B / (\text{rate})_A = \sqrt{\rho_A / \rho_B}$ where ρ_A and ρ_B are the densities of gases A and B respectively.

The ratio of the densities of the gases is the same as the ratio of the molecular masses of the gases at the same temperature and pressure.

hence, $t_A/t_B = (\text{rate})_B / (\text{rate})_A = \rho_A / \rho_B = \sqrt{M_A/M_B}$ where M_A and M_B are the molecular masses of gases A and B respectively.

INTEXT QUESTIONS 5.2

- 1. What is the difference between diffusion and effusion.
- 2. Explain why Daltons' law is not applicable to a system of ammonia and hydrogen chloride gas.
- 3. The rates of diffusion of CO_2 and O_3 were found to be 0.29 and 0.271. What is the molecular mass of O_3 if the molecular mass of CO_2 is 44.
- 4. Calculate the pressure exerted by 5.0 mol of carbon dioxide in a 1 litre flask at 47°C using ideal gas equation.

5.6 GAY LUSSAC'S LAW OF COMBINING VOLUMES

One of the laws of chemical bomination is Gay Lussac's law of combining volumes.

This law states that in any chemical reaction involving gases the volumes of gaseous reactants and products (if any) bear a simple ratio to one another, when measured under similar conditions of pressure and temperature in the reaction

$$\begin{array}{ccc} N_2(g) + 3H_2(g) \longrightarrow 2NH_3(g) \\ 1 \text{ vol} & 3 \text{ vol} & 2 \text{ vol} \end{array}$$

The ratio of volumes of nitrogen, hydrogen and ammonia is 1 : 3 : 2 when their volumes are measured at the same temperature and pressure. Similarly, in the reaction

 $\begin{array}{ccc} 2H_2(g) \ + \ O_2(g) \longrightarrow 2H_2O(l) \\ 2 \ vol & 1 \ vol \end{array}$

hydrogen and oxygen always react in the ratio 2 : 1 by volume.

This law is nothing but the law of definite proportions stated in terms of volume. Gay Lussac's law when combined with gas laws led to the concept of molecules.

Gay Lussac's Law and the concept of molecule

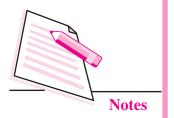
Prior to the Avogadro's law, a similar hypothesis was put forward by Berzelius. "Equal volumes of all gases, under similar conditions of temperature and

CHEMISTRY

MODULE - 3



States of Matter



pressure contain equal number of **atoms**." This hypothesis, when combined with the Gay-Lussac's law led to conclusions which contradicted Dalton's atomic theory. For example consider the gas phase reaction between hydrogen and chlorine to form hydrogen chloride

 $Hydrogen(g) + Chlorine(g) \longrightarrow Hydrogen chloride(g)$ $1 \text{ vol} \qquad 1 \text{ vol} \qquad 2 \text{ vol} (\text{same } T \text{ and } P)$

Gay Lussac's law (experimental result)

Berzelius hypothesised	<i>x</i> number of hydrogen atoms	<i>x</i> number of chlorine atoms	2 <i>x</i> number of compound atoms of hydrogen chloride
Divided by <i>x</i>	1 atom of hydrogen	1 atom of chlorine	2 compound atoms of hydrogen chloride
Divided by 2	$\frac{1}{2}$ atom of hydrogen	$\frac{1}{2}$ atom of chlorine	1 compound atom of hydrogen chloride

('Compound atom' was the term used by Dalton for the smallest particle of compounds before of molecule was developed)

Thus, one compound atom of hydrogen chloride contains one-half atom of each of hydrogen and chlorine. This contradicts the Dalton's atomic theory according to which atoms are indivisible. Therefore fractional atoms ($\frac{1}{2}$ atom each of H and Cl) cannot be present in hydrogen chloride. Due to this contradiction Avogadro modified the Berzelius hypothesis by replacing the term 'atom' by 'molecule'. According to Avogadro's law, equal volumes of all gases, under similar conditions of temperature and pressure contain equal number of **molecules**". This law when applied to the same reaction as earlier, modifies the conclusion.

Hydrogen (g) + Chlorine (g) \longrightarrow Hydrogen chloride (g) 1 vol 1 vol 2 vol

Gay Lussac's Law

Avogadros lav	x' x' molecules	'x' molecules	' $2x$ ' molecules of
	of hydrogen	of chlorine	hydrogen chloride
Divide by $2x$	$\frac{1}{2}$ molecule	$\frac{1}{2}$ molecule	1 molecule of
	of hydrogen	of chlorine	hydrogen chloride

Thus, now, one molecule of hydrogen chloride, is made from one-half molecule each of hydrogen and chlorine. 'Molecule' was accepted as the smallest stable

The Gaseous and Liquid State

particle of matter (element or compound) which has the same properties as the bulk of the matter. Further, it was suggested that each molecule of an element may contain more than one atom of the element. Later studies showed that both, hydrogen and chlorine molecules are diatomic and contain two atoms each. Their chemical formulae are H_2 and Cl_2 respectively; one-half molecule, now, would mean one atom of H or Cl. Thus one molecule (rather than compound atom) of hydrogen chloride would be formed by one atom each of hydrogen and chlorine and its formula becomes HCl. Now we may write the reaction as

$H_2(g)$	+	$Cl_2(g)$	\longrightarrow	2HCl(g)
1 vol		1 vol		2 vol
x' molecules		x' molecules		' $2x$ ' molecules
$\frac{1}{2}$ molecule		$\frac{1}{2}$ molecule		1 molecule
1 atom		1 atom		1 molecule

Thus Gay-Lussac's law and Avogadro's Law led to the concept of 'molecule'.

5.7 KINETIC MOLECULAR THEOY OF GASES (ACCOUNTING FOR THE GAS LAWS)

To explain the behaviour of the gases theoretically, Clausius, Maxwell and Boltzmann made the following assumptions:

- (1) Gases consist of large number of tiny particles called molecules.
- (2) The gas molecules are so small and so far apart that the total volume of the molecules is a negligible fraction of the total volume occupied by the gas.
- (3) The molecules are in a state of constant, rapid and random motion colliding with one another and with the walls of the container.
- (4) There are no attractive or repulsive forces between the molecules of the gas.
- (5) The collisions of the molecules among themselves and with the walls of the containing vessel are perfectly elastic, so that there is no loss of energy during collisions.
- (6) The pressure exerted by a gas is due to the bombardment of the molecules on the walls of the containing vessel.
- (7) The kinetic energy of a gas is a directly proportional to the absolute temperature of the gas.

On the basis of this model, it is possible to derive the following expression for a gas:

$$pV = \frac{1}{3}m N\overline{C^2}$$

Where *p* is pressure, *V* denotes volume, *m* is the mass of a gas molecule, *N* is the total number of molecules, and \overline{C} is the root mean square velocity of the gas molecules.

CHEMISTRY

MODULE - 3



States of Matter



The Gaseous and Liquid State

5.7.1 Root Mean Square Velocity

Root mean square velocity is the square root of the average of the squares of all the molecular velocities. Mathematically,

RMS Velocity =
$$\sqrt{(C_1^2 + C_2^2 + ... + C_N^2)}/N$$

where C_1, C_2, \dots, C_N the molecular velocities.

5.7.2 Average Velocities

This is defined as

$$u_{av} = \frac{u_1 + u_2 + \dots + u_N}{N}$$

and is given by the expression

$$u_{av} = \sqrt{\frac{8 RT}{\pi M}}$$

5.8 DISTRIBUTION OF MOLECULAR SPEEDS

ı

According to Maxwell in a gas all the molecules are in a state of constant rapid random motion and they collide with one another and with the walls of the vessel. During collision the resdistribution of the energy takes place. As a result their speed and the kinetic energy changes. Therefore at any instant different molecules have different speed and hence different kinetic energy. At the given temperature even though the speed of the individual molecule constinuously changes, the fraction of the molecules having the same speed remains constant and this is known as **Maxwell–Bolttzmann Distribution Law.**

At the given temperature this fraction is denoted by $\frac{dN}{N}$ where dN is number of molecules having the same velocity and N is the total number of the molecules present in the gas. At the given temperature this fraction of the molecule is plotted against the molecular speed as shown as figure 5.10.

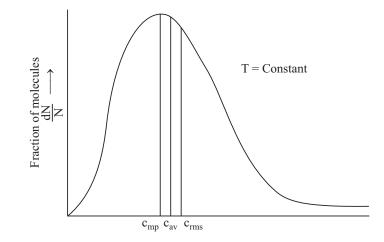


Fig. 5.10: Maxwells distribution of speeds of molecules at a constant temperature

In the above Fig. 5.10, the maximum in the distribution curve corresponds to the speed possessed by the highest fraction of molecules. This is known as the **most probable speed** c_{mp} . Also shown in the figure are the **average speed**, c_{av} and the **root mean square (rms) speed** c_{rms} These types of speeds are related to the temperatures, T and the molar mass, M of the gas by the following relations

 $c_{\rm mp} = \sqrt{\frac{2RT}{M}}$ $c_{\rm av} = \sqrt{\frac{8RT}{\pi M}}$ $c_{\rm rms} = \sqrt{\frac{3RT}{M}}$

The relative values of these speeds are

$$c_{\rm mp}$$
 : $c_{\rm av}$: $c_{\rm rms}$
1 : 1.13 : 1.22
0.82 : 0.92 : 1

Or

From any of the above relations it can be seen that these speeds are related to the temperature and molar mass of the gas.

Dependence of molecular speeds on temperature

The temperature dependence of molecular speeds is shown in Fig. 5.11. On increasing the temperature the fraction of molecules with higher speeds increases and with somes speeds decreases. The maxima shifts to higher velocity side but its height decreases.

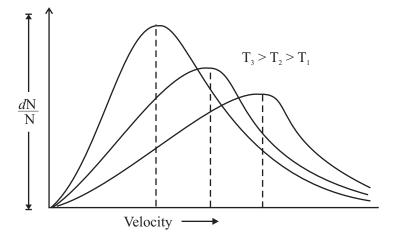



Fig. 5.11: Effect of temperature on distribution of velocities.

MODULE - 3



States of Matter



Dependence of molecular speeds on molar mass of the gas

At a constant temperature any of the three types of speeds is inversely proportional to the square root of the molar mass of the gas, that is,

$$C_{\rm mp} \propto \sqrt{\frac{1}{M}}$$

Hence, at the same temperature, the most probable speed of a lighter gas would be more than that of a heavier gas. Figure 5.12 a shows the distribution curves of H_2 and N_2 gases.

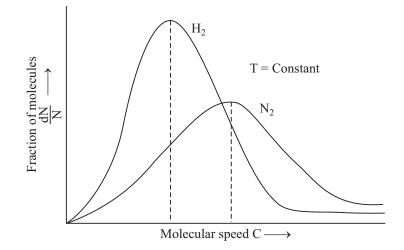


Fig. 5.12 A: Effect of molar mass of the gas on distribution of speeds.

5.9 DEVIATION FROM IDEAL GAS BAHAVIOUR

The gas laws mentioned above are strictly valid for an ideal gas under all conditions of temperature and pressure. Real gases show deviations from these laws at low temperature and high pressure. These deviations can be shown clearly by plotting

 $\frac{pV}{nRT}$ as a function of pressure at constant temperature,

$$\frac{pV}{nRT} = \frac{V_{observed}}{V_{ideal}} = Z \text{ (compressibility factor)}$$

Such a plot is shown in Fig. 5.13 for an ideal gas and a few real gases. you may note that for in ideal gas pV = nRT hence $\frac{pV}{nRT} = z = 1$. Thus a straight line obtained for ideal gas in this plot, but for real gases different curves are obtained. Gases deviate from ideal behaviour due to the following faulty assumptions of kinetic theory :

- 1. Volume of the molecules of a gas is negligibly small in comparison to the space occupied by the gas.
- 2. There is no force of attraction between the molecules of a gas.

Contrary to assumption(1), the volume occupied by the molecules of a gas becomes significant at high pressures. If nb is the volume occupied by the molecules, the actual volume of the gas is (V - nb). Assumption (2) too doesn't hold good as at high pressures molecular interactions start operating. Molecules are dragged back by other molecules which affects the pressure exerted by them on the walls of the container.

$$P_{\text{ideal}} = P_{\text{real}} + \frac{an^2}{V^2}$$

(P_{real} is observed pressure and $\frac{an^2}{V^2}$ is correction term)

In view of the corrections for pressure and volume, ideal gas equation can be rewritten as

$$\left(p + \frac{an^2}{V^2}\right) (V - nb) = nRT$$

This is known as van der Waals' equation

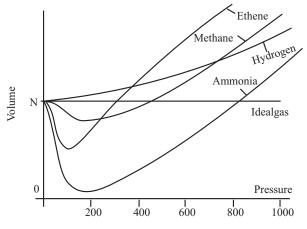


Fig. 5.13 : The plot volume versus P for real gases

5.10 LIQUEFACTION OF GAS

Any gas can be liquified at atmospheric pressure if it is cooled sufficiently. Many gases (but not all) can be liquified at ordinary temperature by compressing them.

The conditions of temperature and pressure under which gases liquify were first investigated by Andrews in 1869.


Andrews subjected CO_2 to various pressures at different temperatures and plotted the effect of pressure on volume (Fig. 5.14). The curve obtained at a given temperature is called an *isotherm*. As can be seen in the figure, at 321 K the volume of the gas decreased with the increased pressure approximately in accordance with the Boyle's Law. At 294 K, however, the volume first decreases in accordance with Boyle's Law until the pressure was increased to about 60 atm. At this pressure there was a sudden break in the curve and liquid carbon dioxide appeared. The pressure remained constant until all the gas had been converted into liquid. Subsequent increase of pressure caused practically no change

CHEMISTRY

MODULE - 3



MODULE - 3 States of Matter



in volume. In accordance with the general rule that extremely high pressures are required to compress liquids appreciably.

Liquefaction of Gases

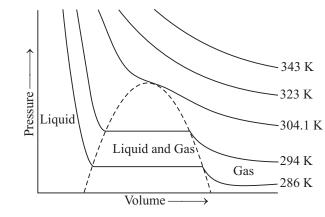


Figure 5.14: Isotherms of carbon dioxide

Similar changes took place when the isotherms were constructed for temperatures below 294 K, except that the pressure required to liquify the gas became smaller as the temperature decreased. Andrews found that liquifaction could be brought about at all temperatures below 304.1 K. But above this temperature no liquifaction occured no matter how much pressure was increased. This temperature was therefore called the **critical temperature** for CO_2 . The pressure required to liquify the gas at the critical temperature was called **critical pressure**, and the volume of 1 mole of the substance at the critical temperature and pressure, the **critical volume**.

The temperature above which a gas cannot be liquified, however large the pressure may be is known as critical temperature.

Table 5.2 list values of the critical temperature and pressure critical volume for some common substances.

Substance	Critical Temperature (K)	Critical Pressure (atm)	
Water, H ₂ O	647	217.7	
Sulphur dioxide, SO ₂	430	77.7	
Ammonia, NH ₃	406	112.5	
Hydrogen Chloride, HCl	324	81.6	
Carbon dioxide, CO_2	304	73.0	
Oxygen, O ₂	154	49.7	
Nitrogen, N ₂	126	33.5	
Hydrogen, H ₂	33	12.8	

Table 5.2 :	Critical	temp	eratures	and	critical	pressures



- 1. What are the conditions under which real gases behave as ideal gas.
- 2. Which term in van der waals equation accounts for the molecular volume.
- 3. Calculate the root mean square velocity of ozone kept in a closed vessel at 20°C and 1 atm pressure.
- 4. What is compressibility factor.

5.11 NATURE OF LIQUIDS

Look at Figure 5.1 in which the molecular arrangement has been shown in the three states of matter. What do you notice?

In figure 5.1a, you would find that the molecules are far apart. A gaseous state can be represented by this arrangement. In liquid state (figure 5.1b), molecules are closer as compared to gaseous state. You would notice that they have very little spaces between them. However, there is no order in arrangement of molecules. Further we say that, these molecules can move about, but with lesser speeds than those in gases. They can still collide with one another as in the gaseous state. You would recall that the molecules in gases have very little attraction between them. But in liquid state the attraction between the molecules is comparatively much stronger as compared to that in the gaseous state. The attractions are strong enough to keep the molecules in aggregation. Contrary to this, in solids (Fig. 5.1a) you notice that the molecules are arranged at the closest possible distance.


Solid state is a well ordered state and has very strong intermolecular forces. You would learn more about solids in lesson 8.

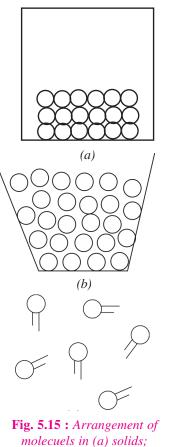
We would say, in a gas there is complete chaos due to very weak intermolecular forces, whereas

in solids there is a complete order due to strong forces. Liquids fall between gases and solids. Liquid molecules have some freedom of gases state and some order of solid state. Intermolecular forces in liquids are strong enough to keep the molecules close to one another but not strong enough to keep them in perfect order.

MODULE - 3


States of Matter





(b) liquids and (c) gases

States of Matter



5.12 PROPERTIES OF LIQUIDS

In this section you would learn how the properties of liquids can be explained in terms of molecular arrangement and intermolecular forces. Let us consider a few properties of liquids as examples.

5.12.1 Volume and Shape

You would recall that the liquids (for example water) take the shape of the container in which they are kept. However, they have a definite volume. How can you explain the properties of definite volume and variable shape? In liquids, the attractive forces are strong enough to keep the molecules moving within a definite boundary. Thus, they maintain a definite volume. These intermolecular forces are not strong enough to keep them in definite positions. The molecules can, therefore, move around and take the shape of the container in which they are kept.

5.12.2 Compressibility

Compressibility of a substance is its ability to be squeezed when a force is applied on it. Let us study the compressibility of liquids with the help of the following activity.



Aim: To study the compressibility of water.

What is required?

A 5 mL syringe and water.

What to do?

(i) Take the syringe and fill it with water by pulling out the plunger.

(ii) Note the volume of water.

(iii) Press the plunger while blocking the nozzle of the syringe with a finger.

What to observe?

Observe the volume of water in the syringe while pressing the plunger. Does the volume of water change by pressing the plunger? You would observe that it does not change.

The above activity clearly shows that liquids are largely incompressible. It is because there is very little empty space between the molecules. In contrast, the gases are highly compressible because of large empty spaces between their molecules.

The large difference in the free space in gaseous and liquid states becomes evident from the fact that the volume occupied by a given amount of a substance in liquid state is *100-1000 times less* than that in the gaseous state.

5.12.3 Diffusion

Diffusion is the process of spreading of a substance from a region of higher concentration to a region of lower concentration. Let us study the phenomenon of diffusion in liquids with the help of the following activity.



Aim : To study the phenomenon of diffusion through water.

What is required?

A glass, water, blue ink and a dropper.

What to do?

- (i) Take some water in the glass.
- (ii) Add a few drops of blue ink into water with the help of a dropper.

What to observe?

Observe the water and ink in the beaker.

Initially the ink does not mix with water. After some time it starts spreading slowly. After a few hours the whole of water in the glass becomes coloured due to diffusion of ink through water.

The above activity demonstrates that diffusion occurs in liquids. Why does it happen? Because the molecules of both the liquids are moving and help in the diffusion process.

5.12.4 Evaporation

You know that water left in an open pan evaporates slowly until the pan becomes dry. Evaporation is the process by which a liquid changes into vapour. It occurs at all temperatures from freezing point to boiling point of the liquid.

In a liquid, at any temperature, a small fraction of the molecules is moving with relatively high velocity. Such molecules have high kinetic energy. These can overcome the intermolecular attractive forces and escape through the surface of the liquid.

Rate of evaporation of a liquid depends on a number of factors. For example, more is the surface area, faster will be the evaporation. For faster drying, we

CHEMISTRY




States of Matter



Notes

MODULE - 3 States of Matter



increase the surface area by spreading the wet clothes. If we supply heat to the liquid, evaporation is faster. The wet clothes dry faster in the sun. The increase in temperature increases the kinetic energy of the molecules of the liquid and the liquid evaporates at a faster rate. We feel cool after the bath. Why do we feel so? It is because during evaporation water takes the heat from our body and we feel cold.


Now let us compare the rate of evaporation of two liquids, for example, water and alcohol. Which of these two liquids evaporates faster? You must have experienced that alcohol evaporates faster. Why does this happen? The number of molecules escaping from a liquid depends upon the attractive forces. When these forces are stronger, fewer molecule escape. In alcohol, these attractive forces are weaker than those in the water. Hence, alcohol evaporates faster than water.

5.13 VAPOUR PRESSURE AND BOILING POINT

In the previous section you have learnt that liquids evaporate when kept in an open vessel. Different liquids evaporate to different extent under similar conditions. The extent of evaporation of a liquid is measured with the help of **vapour** pressure of a liquid. In this section, you will study about it and also about the boiling point of a liquid.

5.13.1 Vapour Pressure of a Liquid

You know that a liquid placed in an open vessel evaporates completely. If, however, the liquid is allowed to evaporate in a closed vessel, say in stoppered bottle or a bell jar, evaporation occurs, but after sometime the level of the liquid does not change any further and becomes constant. Let us understand how does it happen. In the closed vessel, the molecules evaporating from the liquid surface are confined to a limited space. These molecules may collide among themselves or with the molecules of air and some of them may start moving towards the surface of the liquid and enter into it. This is known as condensation. In the



eavporation and condensation become equal

Fig. 5.16 : Establishing (vapour liquid) equilibrium under a evacuated jar

CHEMISTRY

beginning, rate of evaporation is greater than the rate of condensation. But as more and more molecules accumulate in the space above the liquid, rate of condensation gradually increases. After some time, rate of evaporation becomes equal to the rate of condensation and an equilibrium state is reached (Fig. 5.16). The number of molecules in the vapour above the liquid becomes constant. These molecules exert certain pressure over the surface of the liquid. This pressure is known as **equilibrium vapour pressure, saturated vapour pressure** or simply as **vapour pressure**. The vapour pressure of a liquid has a characteristic value at a given temperature. For example, vapour pressure of water is 17.5 Torr and that of benzene is 75.00 Torr at 20° C. The vapour pressure of a liquid increases with increase in temperature. It is so because at a higher temperature more molecules have sufficiently high energy to overcome the forces of attraction and escape to form vapour. A plot of vapour pressure as a function of temperature is called **vapour pressure curve**. Figure 5.17 depicts the vapour pressure curves of some liquids.

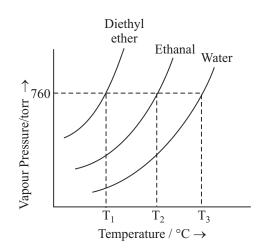


Fig. 5.17 : Vapour pressure curves of some liquids.

What would happen if we remove some of the vapour from the closed vessel. Would the vapour pressure of the liquid increase, decrease or remain constant? Vapour pressure of the liquid would remain constant at that temperature. In the beginning, the vapour pressure would decrease after the removal of the vapour, but soon more liquid would evaporate to maintain the equilibrium and the original vapour pressure would be restored. So the vapour pressure of a liquid has a definite value at a particular temperature.

5.13.2 Boiling

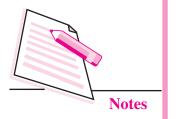
You must have seen the formation of bubbles at the base of a vessel, in which a liquid is heated. The rate of formation of bubbles increases with increse in heat supplied. What are the bubbles made up of? The first bubbles that you see are of the air, which is driven out of the liquid by increase in temperature. After some

CHEMISTRY

MODULE - 3



MODULE - 3 States of Matter



time, bubbles of the liquid are formed throughout vapour. These bubbles rise to the surface and break. When this happens, we say that the liquid is boiling. The bubbles in the liquid the liquid rise and break form only if its vapour pressure is equal to the atmospheric pressure.

The temperature at which boiling occurs is called the **boiling point** of the liquid. At this temperature the vapour pressure of the liquid is equal to the atmospheric pressure. The boiling point, therefore, depends upon the atmospheric pressure. For example, water boils at 100°C at 760 Torr and at 97.7°C at 700 Torr.

The normal boiling point of a liquid is defined as the temperature at which the vapour pressure of a liquid is equal to one atmosphere or 760 Torr.

The boiling point of a liquid depends upon its nature. A more volatile liquid would boil at a lower temperature than a less volatile liquid. You can again refer to figure 5.3 and note that diethyl ether boils at a much lower temperature than water, because it is highly volatile liquid. The boiling point of ethanol lies in between those of diethyl ether and water. Vapour pressures or boiling points of liquids give us an idea of the strength of attractive forces between molecules in liquids. Liquids having lower boiling points have weaker attractive forces in comparison to those having higher boiling points.

You can make a liquid boil at temperature other than its normal boiling point. How? Simply alter the pressure above the liquid. If you increase this pressure, you can increase the boiling point and if you can decrease this pressure you decrease the boiling point. On the mountains, the atmospheric pressure decreases and therefore boiling point of water also decreases. People living on hills face problem in cooking their meals. They, therefore, use pressure cooker. How food is cooked faster in it? The lid of pressure cooker does not allow water vapours to escape. On heating the water vapours accumulate and the inside pressure increases. This makes the water boil at a higher temperature and the food is cooked faster.

5.13.3 Evaporation and Boiling

Evaporation and boiling, both involve conversion of a liquid into vapour and appear to be similar. However, they differ from each other in some aspects. Evaporation occurs at all temperatures from freezing point of a liquid to its boiling point, while boiling occurs at a definite temperature only i.e., at its boiling point. Evaporation occurs slowly while boiling is a fast process. Evaporation of a liquid occurs at its surface alone while boiling occurs throughout the liquid. These differences between evaporation and boiling have been summarized in Table 5.3.

Table 5.3 : Differences between evaporation and boiling

S.No.	Evaporation	Boiling
1.	It takes place at all temperatures.	It takes place at a definite temperature.
2.	It is a slow process.	It is a fast process
3.	It occurs only at the surface of the liquid.	It occurs throughout the liquid.



1. Match the following.

Column I

- (i) Liquids have a definite (volume.
- (ii) Liquids acquire the shape of (their container.
- (iii) Liquids are largely incompressible.

Column II

- (A) The molecules in a liquid can move about.
- (B) The molecules in liquids are close and have very little free space.
- (C) The inter molecular forces liquids strong enough to keep the molecules moving with in a definite space.
- 2. When a liquid is heated till it starts boiling.
 - (i) What are the small bubbles that appears initially at the bottom and sides of the vessel made up of?
 - (ii) What are the large bubbles that form in the boiling liquid made up of?
- 3. Liquids A, B and C boil at 65°C, 120°C and 90°C respectively. Arrange them in the decreasing order of the strength of intermolecular forces.

5.14 SURFACE TENSION

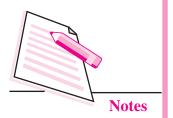
Liquids show the effects of inter molecular forces most dramatically in another property, namely, **surface tension**. Any molecule in the interior of liquid is equally attracted by neighbour molecules from all sides and it does not experience any 'net' force. On the other hand, any molecule at the surface of a liquid is attracted by other molecules at the surface of the liquid or below it. Due to the





MODULE - 3

States of Matter



imbalance of forces, any molecule at the surface experiences a net inward pull (Figure 5.18). As a result, the surface is under tension as if the liquid were covered with a tight skin (or stretched membrane). The phenomenon is called *surface tension*. Quantitatively, the **surface tension** *is defined as the force acting on an imaginary line of unit length drawn on the surface of the liquid and acting perpendicular to it towards the liquid side* as shown in Figure 5.5. It is represented by the Greek letter *gamma*, γ . Its SI unit is newton per metre (N m⁻¹) and CGS unit is dyne per centimetre (dyne cm⁻¹). The two units are related as : 1 N m⁻¹ = 10³ dyne cm⁻¹

_							+	_	_	5				
-	-	-	-	-	-	-	ì	4	2	Z	-	-	-	-
-	-	-	-	-	-	-		`√		-	-	-	-	-
=	Ξ	Ξ	Ξ	Ξ	Ξ	Ξ	Ξ	Ξ	Ξ	Ξ	Ξ	Ξ	Ξ	=
_	_	_	_	_	_	_	_	-	_	_	_	_	_	_
-	-	-	-	-	-	-	-	-	-	-	-	-	-	-
-	-	-	-	-	-	-	-	-	-	-	-	-	-	-
_	_	_	_	_	Ξ.	-	个	-	-	_	_	_	_	_
=	Ξ.	Ξ.	Ξ	Ξ	_	\sim	5	1	Ξ	Ξ	Ξ	Ξ	Ξ	Ξ
_	_	_	_	_	-	Ľ	P	4	-	_	_	_	_	_
-	-	-	-	-	-	-	₩.	Ξ	-	-	-	-	-	-
-	-	-	-	-	-	-	-	-	-	-	-	-	-	-
_	Ξ	Ξ	Ξ	Ξ	Ξ	Ξ	Ξ	Ξ	Ξ	Ξ	Ξ	Ξ	Ξ	Ξ
_	_	_	_	_	_	_	-	_	_	_	_	_	_	-
-	-	-	-	-	-	-	-	-	-	-	-	-	-	-
ϵ	-	-	-	-	-	-	-	-	-	-	-	-	-	7
	-	-	-	-	-	-	-	-	-	-	-	~	_	

Fig. 5.18 : Forces acting on molecules, at the surface and in bulk of liquids

Surface molecules of a liquid experience a constant inward force. Therefore they have a higher energy than the molecules in the bulk of the liquid. Due to this reason liquids tend to have minimum number of molecules at their surface. This is achieved by *minimising the surface area*. In order to increase the *surface area* more molecules must come to the surface. This can happen only if some energy is supplied or work is done. *The energy supplied (or work done) for increasing the surface area of a liquid by a unit amount is known as its* **surface energy.** Its units are joule per square metre J m⁻² or N m⁻¹ (since 1J = 1N m). Thus dimensionally, the surface tension and surface energy are similar quantities and they have the same numerical value.

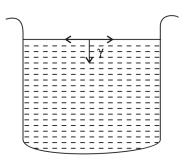


Fig. 5.19 : Surface tension force acting on the surface of a liquid.

Effect of Temperature

On raising the temperature surface tension of a liquid decreases. It completely vanishes at the critical temperature. This happens due to the following two factors:

- (i) On heating, the liquids expand. This increases the intermolecular distances.
- (ii) On heating, the average kinetic energy of molecules and hence their chaotic motion increases.

Due to both of these factors, the intermolcular forces become weak and the surface tension decreases.

Effect of Adding Surface Active Solutes

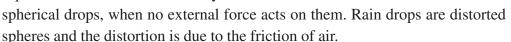
The solutes which get more concentrated on the surface of the liquid than in the bulk are called **surface active solutes** or **surfactants**. Alcohols are examples of such substances. Their addition to a liquid lowers its surface tension. The cleaning action of soaps and detergents is based on this fact.

Some Effects of Surface Tension

Surface tension results in many interesting and important properties of liquids. Let us now study some of them.

(i) Spherical Shape of liquid drops

You have already learnt that liquids tend to have a minimum surface area. For a given volume, the geometrical shape having minimum surface area is a sphere. Hence, liquids have a natural tendency to form



(ii) Wetting and Non-wetting properties

When a drop of liquid is placed on a solid surface, the force of gravity should cause it to spread out and form a thin layer (Fig. 5.20). Such a liquid is called a **wetting liquid.** This happens in case of most of the liquids. For example, drops of water or alcohol spread out on the surface of glass. Some liquids behave differently. When a drop of mercury is placed on the surface of glass, it does not spread out (Fig. 5.20). Such liquids are called **non-wetting liquids**.

MODULE - 3

States of Matter



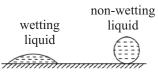



Fig. 5.20 : Wetting and non-wetting liquids on the surface of a solid.

States of Matter



The Gaseous and Liquid State

Wetting or non-wetting nature of a liquid depends upon two types of forces. The intermolecular attractive forces between molecules of a liquid are called **cohesive force** while those between the molecules of the liquid and the solid (whose surface is in contact with the liquid) are called **adhesive forces**. If adhesive forces are stronger than cohesive forces, the liquid would be wetting in nature and when cohesive forces are stronger than adhesive forces it would be non-wetting in nature on the surface of a particular solid.

(iii) Capillary Action

Let us carry out the following activity.



Aim : To study the capillary action.

What is required?

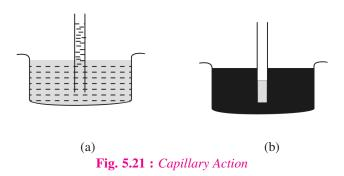
Glass capillary tubes, water, mercury and two petri dishes.

What to do?

- (i) Take some water in a petri dish
- (ii) Dip one end of a 3-4 cm long capillary in it.
- (iii) Take some mercury in another petri dish.
- (iv) Dip one end of another 3-4 cm long capillary in it.

What to observe?

Observe the levels of water and mercury in the capillaries. Is it below or above the levels of the liquids in petri dishes?



You would observe that when one end of a capillary tube is dipped in water, it rises in the capillary as shown in Fig. 5.21(a). On the other hand when one end of

a capillary tube is dipped in mercury, its level falls in the capillary as in Fig. 5.21(b).

The phenomenon of rise or fall of a liquid in a capillary is known as **capillary action**. The rise of water in the glass capillary is due to its wetting nature as the adhesive forces are stronger than cohesive forces. Water tends to increase the area of contact with glass wall of the capillary by rising in it. Mercury being nonwetting with respect of glass (its cohesive forces are stronger than adhesive forces) tends to minimise the area of contact by depressing inside the capillary

(iv) Curved meniscus

When a wetting liquid such as water is taken in a glass tube, the liquid tends to rise slightly along the walls of the tube for increasing its area of contact with glass. The surface of the liquid (meniscus) becomes curved. It is concave in shape [Fig. 5.22(a)]. When a non-wetting liquid like mercury is taken a glass tube, it tends to decrease its area of contact and depresses along the walls of the glass tube. The meniscus is convex in shape in this case [Fig. 5.22(b)].

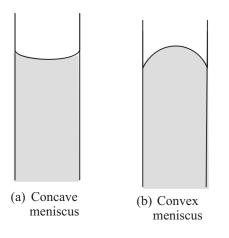


Fig. 5.22 : Curved meniscus of liquids


5.15 VISCOSITY

Every liquid has the ability to flow. It is due to the fact that molecules in a liquid move freely, although within a limited space. Water flows down a hill *under gravitational force* or through pipes when forced by a pump. Some external force is always required for a liquid to flow. Some liquids like glycerol or honey flow slowly while others like water and alcohol flow rapidly. This difference is due to the *internal resistance to flow* which is called **viscosity**. The liquids with higher viscosity flow slowly and are more viscous in nature like glycerol or honey. Water and alcohol have lower viscosity and are less viscous in nature.

CHEMISTRY


MODULE - 3





Notes

They flow more rapidly.



The Gaseous and Liquid State

Fig. 5.23 : Flow of different layers of a liquid

The viscosity is related to the intermolecular forces. Stronger the intermolecular forces more viscous are the liquids. Let us understand this with the help of Figure 5.9. When a liquid flows steadily, it flows in different layers with one layer sliding over the other. Such a flow is known as **laminar flow**. Consider a liquid flowing steadily on a plane surface. The layer closest to it is almost stationary due to adhesive forces. As the distance of the layer from the surface increases, is velocity increases. Thus different layers move with different velocities. Due to intermolecular forces (cohesive forces) each layer experiences a force of friction from its adjacent layers. This force of friction, f between two layers depends upon:

(i) area of contact between them A.

(ii) distance between the layers, dx.

(iii) difference in velocity between the layers, du.

These quantities are related as

$$f = \eta A \frac{du}{dx}$$

Here η (Greek letter 'eeta') is called the coefficient of viscosity and $\frac{du}{dx}$ is the *velocity gradient* between the layers.

If $A = 1 \text{ cm}^2$, $du = 1 \text{ cm s}^{-1}$ and dx = 1 cm, then

 $f = \eta$

Thus, coefficient of viscosity is the force of friction between two parallel layer of the liquid which have 1 cm^2 area of contact, are separated by 1 cm and have a velocity difference of $1 \text{ cm} \text{ s}^{-1}$. It may be noted that *f* is also equal to the **external force** which is required to overcome the force of friction and maintain the steady flow between two parallel layers having *A* area of contact, and which are *dx* distance apart and moving with a velocity difference of *du*.

Units

CGS unit of viscosity is dyne $cm^{-2}s$. This unit is also known as **poise** (**P**). The SI unit of viscosity is N m⁻²s or Pa s. The two units are related as :

The unit poise is found to be too large and its submultiples **centipoise** (1 cP = 10^{-2} P) and **milli poise** (1 mP = 10^{-3} P) are used for liquids and micropoise (μ P = 10^{-6} P) is used for gases.

Effect of Temperature

Viscosity of a liquid decreases on raising the temperature. It is due to decrease in intermolecular forces on heating as discussed in previous section (Section 5.4).



INTEXT QUESTIONS 5.5

- 1. Fill in the blanks.
 - (i) A molecule at the surface of a liquid has energy than the one within the liquid.
 - (ii) Surface tension of liquid on cooling.
 - (iii) Meniscus of a non-wetting liquid is in shape while that of a wetting liquid is in shape.
 - (iv) When one end of a glass capillary tube was dipped in a liquid, the level of liquid inside the capillary was observed to fall. The adhesive forces in this liquid are than the cohesive forces between the liquid and glass.
 - (v) Liquid X is more viscous than liquid Y. The intermolecular forces in Y are than in X.
- 2. What are the SI units of
 - (i) Surface tension.
 - (ii) Coefficient of viscosity
- 3. Why do liquids have a tendency to acquire minimum surface area?



- Matter exists in three states, namely, solid, liquid and gas.
- The three states of matter differ in the relative closeness of the molecules constituting them.

MODULE - 3

States of Matter



CHEMISTRY

States of Matter



- Intermolecular interactions present depend upon the nature of the substance.
 Various types of interactions are London or dispersion forces, dipole-dipole dipole induced dipole forces and hydrogen bonding.
- There exists a definite relationship between the pressure, volume, temperature and number of moles of a gas and they are given by Boyle's law, Charle's law and Avogadro's law.
- The gases obeying gas laws are known as ideal gases.
- Dalton's law give the relationship between partial pressures exerted by the non-reacting gases to the total pressure.
- Gay Lussac's law of combining volume and Avogadre's law led to the concept of molecule.
- Most of the gases deviate from the ideal behaviour. The deviations of gases from ideal behaviour is due to the wrong assumptions of kinetic molecular theory.
- Real gases can be liquified under appropriate conditions.
- In liquids the intermolecular force are quite strong as compared to gases but weak enough to allow the molecules to move within a limited space and the intermolecular distance is short.
- Liquids have definite volume but no definite shape, are almost incompressible and can diffuse.
- Liquids evaporate and exert a definite vapour pressure at specified temperature.
- Boiling point is the temperature at which the vapour pressure of the liquid becomes equal to the external pressure.
- Surface tension is the force acting on an imaginary line of unit length drawn on the surface of the liquid and acting perpendicular to it towards the liquid side.
- Due to surface tension, liquids tend to have minimum surface area and show the phenomena of capillary rise or fall and curved meniscus.
- Viscosity is the internal force of friction to the flow of liquid.

TERMINAL EXERCISE

- 1. Draw the graphs of the following :
 - a) p vs V at constant T and n
 - b) 1/V vs p at constant T and n
 - c) T vs V at constant p

- 2. What is the volume occupied by one mole of a gas at STP (0° C, 1 bar pressure)?
- The volume of a sample of a gas is 500 mL at a pressure of 1.5 atm. If the temperature is kept constant, what will be the volume of that gas at

 (i) 1 atm.
 (ii) 5.0 atm.
- 4. List the wrong assumptions of kinetic theory of gases which led to van der Waal's equation.
- 5. What is the standard temperature and pressure?
- 6. What is the lowest possible temperature?
- 7. CO₂ can not be liquefied at 35°C, however large the pressure may be, Why?
- 8. A sample of nitrogen gas weighing 9.3 g at a pressure 0.99 atm occupies a volume of 12.4 litres when its temperature is 55K. What will be its volume when the temperature is 220 K? Assume pressure is kept constant.
- 9. Calculate the volume of one mole of oxygen at 27°C and 2 atm pressure, given that the volume of oxygen at STP is 22.4 litres.
- 10. What is the Maxwell-Boltzmann Law?
- 11. Explain the following properties of liquids on the basis of their structure:(i) Volume (ii) Shape (iii) Compressibility (iv) Ability to flow
- 12. Why diffusion can occur in liquids. Explain.
- 13. Define (i) vapour pressure and (ii) boiling point.
- 14. Differentiate between evaporation and boiling.
- 15. Explain the effect of temperature on vapour pressure of a liquid.
- 16. Define surface tension and give its CGS and SI units.
- 17. What is surface energy?
- 18. Why is energy required to increase the surface area of a liquid?
- 19. What is the effect of addition of a surface active substance on the surface tension of a liquid.
- 20. Why are liquid drops spherical in shape?
- 21. What are wetting and non-wetting liquids?
- 22. The cohesive forces acting in liquids A and B are C_1 and C_2 respectively and $C_1 > C_2$ Which of them would have higher surface tension.
- 23. Liquid A rises in glass capillary tube. If one drop of it is put on a plane glass surface, would it spread out or not. Explain.
- 24. A liquid forms a convex meniscus in glass tube. Comment on its nature.
- 25. Define viscosity.
- 26. What is coefficient of viscosity?





States of Matter



- 27. Give CGS and SI units of coefficient of viscosity.
- 28. What is the effect of temperature on (i) vapour pressure (ii) surface tension and (iii) viscosity of a liquid?

ANSWERS TO INTEXT QUESTIONS

5.1

- 1. Due to more intermolecular distances in gaseous molecule compared to liquid.
- 2. Boyle Law equation is

$$p_1 V_1 = p_2 V_2$$

 $(.20 \text{ atm}) (500 \text{ mL}) = p_2 (10 \text{ mL})$

$$p_2 = \frac{(0.20 \text{ atm}) (500 \text{ ml})}{10 \text{ ml}}$$

 $p_2 = 10 \text{ atm.}$

3. By Avogadro's Law

moles of O_2 = moles of unknown gas

$$\frac{2.00 \text{ g}}{32 \text{ g mole}^{-1}} = \frac{1.75 \text{ g}}{\text{Molecular weight of unknown gas}}$$

Molar mass of unknown gas = $\frac{1.75 \times 32}{2.00} = 28 \text{ g mol}^{-1}$

Molar mass of unknown gas is 28.

4. (a) Dispersion or London Forces (b) dipole-dipole interactions and dispersion forces.

5.2

1. Movement of gas molecules through another gas is called diffusion.

When gas escapes from a container through a very small opening it is called effusion.

2. Ammonia and hydrogen chloride gases are reacting gases and Dalton's Law is applicable to mixture of non-reacting gases.

3.
$$\frac{r_{O_3}}{r_{CO_2}} = \left(\frac{M_{CO_2}}{M_{O_3}}\right)^{1/2}$$
$$\frac{0.271}{0.290} = \left(\frac{44}{M_{O_3}}\right)^{1/2}$$

Squaring both sides

$$\frac{(0.271)^2}{(0.290)^2} = \frac{44}{M_{o_3}}$$
$$M_{o_3} = \frac{44 \times 0.29 \times 0.29}{0.271 \times 0.271} = 50.4$$

Molecular mass of $O_3 = 50.4$

4. By ideal gas equation

$$pV = nRT$$

$$p \times 1.0 = (5.0 \text{ mol}) (0.0821 \text{ L atm } \text{K}^{-1} \text{ mol}^{-1}) 320 \text{ K}$$

$$p = \frac{(5.0 \text{ mol}) (0.0821 \text{ L atm } \text{K}^{-1} \text{ mol}^{-1}) 320 \text{ K}}{1.0 \text{ L}}$$

$$p = 131.3 \text{ atm.}$$

5.3

- 1. Low pressure and high temperature.
- 2. b

3.
$$u_{rms} = \sqrt{\frac{3RT}{M}}$$

 $= \sqrt{\frac{3 (8.314 \text{ Jk}^{-1} \text{ mol}^{-1}) (293 \text{ K})}{(0.048 \text{ kg mol}^{-1})}}$
 $= \sqrt{\frac{(8.314 \text{ Kg m}^2 \text{s}^{-2} \text{ K}^{-1} \text{ mol}^{-1}) (293 \text{ K})}{0.048 \text{ Kg mol}^{-1}}}$
 $= 390.3 \text{ ms}^{-1}$

4. $Z = \frac{pV_m}{RT}$ = where V_m = molar volume Z is compressibility factor.

5.4

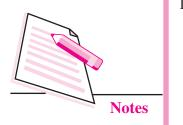
- 1. (i) C; (ii) A; (iii) B
- 2. (i) Air (ii) Liquid.

3.
$$B > C > A$$





States of Matter



The Gaseous and Liquid State

5.5

- 1. (i) more
 - (ii) increases

(iii) convex; concave

(iv) stronger

(v) weaker

- 2. (i) N m⁻¹; (ii) N m⁻²s
- 3. Molecules in the surface of a liquid have higher energy due to an inward force on them. Therefore liquids tend to have minimum number of molecules in the surface or have minimum surface area.

CHEMISTRY

6

THE SOLID STATE

You are aware that the matter exists in three different states viz., solid, liquid and gas. In these, the constituent particles (atoms, molecules or ions) are held together by different forces of attraction between them. However, the nature and magnitude of the forces varies. In the first two lessons of this module you have learnt about the gaseous and the liquid states of matter. In this lesson you would learn about solid state- a compact state of matter. The solids are distinguished from a liquid or gas in terms of their rigidity which makes them occupy definite volume and have a well defined shape. In solid state, the constituent particles are in close contact and have strong forces of attraction between them. Here, you would learn about structure, classification and properties of solids.



After reading this lesson, you should be able to:

- explain the nature of solid state;
- explain the properties of solids in terms of packing of particles and intermolecular attractions;
- differentiate between crystalline and amorphous solids;
- explain the melting point of a solid;
- classify the crystalline solids according to the forces operating between the constituent particles;
- define the terms crystal lattice and unit cell;
- describe different types of two dimensional and three dimensional unit cells;
- explain different types of packing in the solids;
- define coordination number;

CHEMISTRY



MODULE - 3



States of Matter



- calculate the number of particles in simple cubic, face-centrad cubic and body centered cubic unit cells;
- relate the density of a solid to the properties of its unit cell;
- calculate the packing efficiency of simple cubic body central cubic and CCP/ HCP lattices;
- define radius ratio;
- correlate the radius ratio with the structure of solids;
- explain the structure of simple ionic compounds;
- explain Frenkel and Schottky defects;
- classify solids on the basis of their electrical and magnetic properties; and
- explain the effect of doping of semiconductors by electron deficit and electron rich impurities.

6.1 NATURE OF SOLID STATE

You have learnt in lesson 6 that according to *Kinetic Molecular Theory*, the gases consist of a large number of molecules, which are in constant random motion in all directions in the available space. These molecules have very weak or negligible forces of attraction between them. A sample of gas can be compressed, as there is a lot of free space between the molecules Fig. 6.1(a) In liquids Fig. 6.1(b) on the other hand the molecules are also in constant motion but this motion is relatively restricted. Since there is very little free space available between the molecules the liquids are relatively incompressible.




Fig. 6.1: A pictorial representation of the three states of matter: (a) gas (b) liquid and (c) solid state.

In solid state the constituent particles are arranged in a closely packed ordered arrangement Fig. 6.1 (c) with almost no free space. They can just vibrate about their fixed positions. These are in close contact and cannot move around like the molecules of a gas or a liquid. As a consequence, the solids are incompressible, rigid and have a definite shape. Like liquids, the volume of a solid is independent of the size or the shape of the container in which it is kept.

The Solid State

6.2 CLASSIFICATION OF SOLIDS

On the basis of nature of arrangements of the constituent particles the solids are classified into amorphous and crystalline solids.

6.2.1 Amorphous and Crystalline Solids

In **crystalline solids** the constituent particles are arranged in a regular and periodic pattern and give a well defined shape to it. The term 'crystal' comes from the Greek word, *krustallos* meaning ice. The regular pattern extends throughout the solid and such solids are said to have **long range order**. On the other hand, some solids have only a short range of order. This means that the particles are arranged regularly in only some regions of the solid and are relatively disordered in other regions. Such solids are called **amorphous solids**. In Greek, *a* means without and *morph* means form. Thus the word *amorphous* means without form. Sodium chloride and sucrose are common examples of crystalline solids while glass, fused silica, rubber and high molecular mass polymers are some examples of amorphous solids.

An important difference between the amorphous and crystalline solids is that while amorphous solids are **isotropic** in nature (i.e., these exhibit same value of some physical properties in all directions) the crystalline solids are **anisotropic** (i.e., the values of some physical properties are different in different directions). Refractive index and coefficient of thermal expansion are typical physical properties, which have different values when measured along different directions of a given crystal. Another difference between amorphous and crystalline solids is that while crystalline solids have a sharp or definite melting point, whereas the amorphous solids do not have definite melting point, these melt over a range of temperature.

The crystalline solids can be further classified on the basis of nature of interaction between the constituent particles as discussed below.

6.2.2 Classification of Crystalline Solids

In crystalline solids the constituent particles are arranged in an ordered arrangement and are held together by different types of attractive forces. These forces could be coulombic or electrostatic, covalent, metallic bonding or weak intermolecular in nature. The differences in the observed properties of the solids are due to the differences in the type of forces between the constituting particles. The types of forces binding the constituent particles can be used as a basis for classification of crystalline solids. On this basis, the crystalline solids can be classified into four different types- ionic, molecular, covalent and metallic solids. The characteristics and the properties of different types of solids are compiled in Table 6.1. **MODULE - 3**

States of Matter



Notes

States of Matter



T	he	So	lid	S	a	te
		~ ~ .		~		~

Table 6.1: Characteristics and properties of different types of solids.

Type of Solid	Constituent Particles	Nature of interaction between the particles	Appearance	Melting Point	Examples
Ionic	Ions	Coulombic	Hard and brittle	High	Sodium chloride, zinc sulphide, etc
Molecular	Molecules				
Non polar Polar		van der Waals Dipole-dipole	Soft brittle	low	Iodine, naphthalene water carbon dioxide.
Covalent	Atoms	Covalent bond- ing	Hard	Very high	Diamond, graphite, silica, etc.
Metallic	Atoms	Metallic bonding	Hard and malleable	Variable	Copper, silver, etc.

Sodium chloride is an example of an ionic solid because in this case the sodium ions and chloride ions are attracted to each other by electrostatic interactions. Iodine on the other hand is an example of a molecular solid because in this the molecules are held together by weak van der Waals forces. Diamond, with strong covalent bonds between the constituent carbon atoms is an example of covalent solids while in metals a large number of positive cores of the atoms are held together by a sea of electrons.

6.3 PROPERTIES OF CRYSTALLINE SOLIDS

You are familiar with the following properties of solids on the basis of handling solids in day to day work.

- Solids are rigid in nature and have well defined shapes
- Solids have a definite volume irrespective of the size and shape of the container in which they are placed
- Solids are almost incompressible.

You are familiar with a number of crystalline solids like sugar, rock salt, alum, gem stones, etc. You must have noticed that such solids have smooth surfaces. These are called 'faces' of the crystal. These faces are developed in the process of crystal formation by ordered arrangements of the constituent particles. It is generally observed that the faces of crystals are developed unequally. The internal angle between a pair of faces is called **interfacial angle** and is defined as the angle between the normals to the intersecting faces. An important characteristic of crystalline solids is that irrespective of the size and shape of the crystal of a given substance, the interfacial angle between a pair of faces is always the same.

The Solid State

This fact was stated by Steno as *the law of constancy of interfacial angles* (Fig. 6.2).




Fig. 6.2 *The constancy of interfacial angles*

6.3.1 Melting Point of a Solid

What is the effect of heat on a solid? You would have observed that when a solid is heated it becomes hot and eventually gets converted into a liquid. This process of conversion of a solid to a liquid on heating is called **melting.** You would also have observed that different solids need to be heated to different extents to convert them to liquids. The temperature at which a solid melts to give a liquid is called its **melting point.** Every solid is characterized by a definite melting point. This in fact is a test of the purity of the solid. The melting point of a solid gives us an idea about the nature of binding forces between constituent particles of the solid. Solids like sodium chloride (m.p = 1077 K) have very high melting points due to strong coulombic forces between the ions constituting it. On the other hand molecular solids like naphthalene (m.p = 353 K) have low melting points.

The effect of heat on a solid can be understood in terms of energy and motion of the constituent particles. You are aware that in a solid the constituent particles just vibrate about their mean position. As the heat is supplied to the solid, the constituent particles gain energy and start vibrating more vigorously about their equilibrium positions. As more and more heat is supplied, the energy keeps on increasing and eventually it becomes greater than the binding forces between them. As a consequence the solid is converted into a liquid.

INTEXT QUESTIONS 6.1

- a) Differentiate between solid, liquid and gaseous state.
- b) How are solids classified on the basis of the intermolecular forces.
- c) What is Steno's law of constancy of interfacial angles?

6.4 CRYSTAL LATTICE AND UNIT CELLS

You know, the crystalline solids have long-range order and the closely packed constituent particles are arranged in an ordered three dimensional pattern. The

CHEMISTRY

MODULE - 3

States of Matter





179





structure of the crystalline solids can be represented as an ordered three dimensional arrangement of points. Here each point represents the location of a constituent particle and is known as **lattice point** and such an arrangement is called a **crystal lattice** or **space lattice** or simply a **lattice**.

6.4.1 Two Dimensional Lattice and Unit Cells

To understand the meaning of the term *lattice*, let us first start with a two dimensional lattice. A two dimensional lattice has a set of points arranged in a regular pattern on a plane or a surface (in two dimensions). One such lattice is shown in Figure 6.4(a). The arrangement of lattice points is as shown in Fig. 6.4(a). When these lattice points are joined, the geometry of the lattice becomes clear (Fig. 6.4(b). The entire pattern can be generated by repeating a set of four points. On joining these points we get a **unit cell** of the lattice (shown in dark). The unit cell of a two dimensional lattice is a parallelogram which is defined in terms of two sides *a* and *b* and the angle between them γ . Only five types of unit cells are possible in two dimensional lattice. These are shown in Fig. 6.4(b).

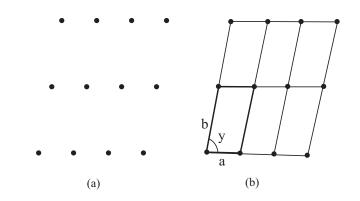
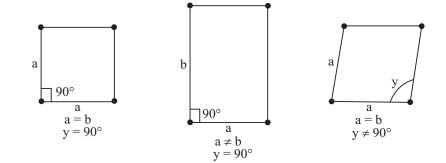


Fig. 6.3 (a) A two dimensional lattice (b) and its unit cell



The Solid State

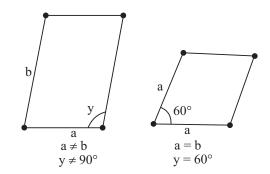


Fig. 6.4: Five types of two dimensional unit cells

6.4.2 Three Dimensional Lattice and Unit Cells

In three dimensions, the crystal structure of a solid is represented as a three dimensional array of lattice points. Remember that the lattice points represent the positions of the constituent particles of the solid (Fig. 6.5(a)).

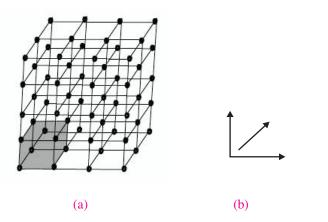


Fig. 6.5: Schematic representation of a three dimensional crystal lattice.

In a crystal lattice we can select a group of points which can be used to generate the whole lattice. Such a group is called **repeat unit** or the **unit cell** of the crystal lattice. The shaded region in the Fig. 6.5(a) represents a unit cell of the crystal lattice. The unit cell is characterized by three distances along the three edges of the lattice (a, b and c) and the angles between them (α , β and γ) as shown in the Fig. 6.5(b). We can generate the whole crystal lattice by repeating the unit cell in the three directions.

On the basis of the external appearance the known crystals can be classified into seven types. These are called **crystal systems**. In terms of the internal structure also the crystal lattices contain only seven types of unit cells. The seven crystal systems and the definition of their unit cells in terms of their unit distances and the angles are compiled in Table 6.2. The seven simple unit cells are given in Fig. 6.6.



MODULE - 3

States of Matter



The Solid State

Table 6.2:The s	seven crystal	systems and	their poss	sible lattice	types.
-----------------	---------------	-------------	------------	---------------	--------

Systems	Axes	Angles	Possible lattice types
Cubic	a = b = c	$a = \beta = \gamma = 90^{\circ}$	P, F, I
Tetragonal	$a = b \neq c$	$a = \beta = \gamma = 90^{\circ}$	P, I
Orthorhombic	$a \neq b = c$	$a = \beta = \gamma = 90^{\circ}$	P, F, I, C
Rhombohedral	a = b = c	$a = \beta = \gamma \neq 90^{\circ}$	Р
Hexagonal	$a = b \neq c$	$a = \beta = 90^\circ; \gamma = 120^\circ$	Р
Monoclinic	$a \neq b = c$	$a = \gamma = 90^{\circ}; \ \beta \neq 90^{\circ}$	P, I
Triclinic	$a \neq b \neq c$	$a \neq \beta \neq \gamma \neq 90^{\circ}$	Р

* P= primitive, I= body centered, F= face centered and C= side centered

The unit cell shown in Fig. 6.5 and the ones given in Fig. 6.5 have the lattice points at the corners only.

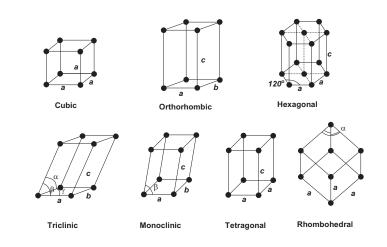


Fig. 6.6 : The primitive unit cells; the relative dimensions of the three repeat distances (a, b and c) and the angles between them (a, β and γ) are given in Table 6.2.

Such unit cells are called **primitive** (P) unit cells. Sometimes, the unit cell of a crystal contains lattice point(s) in addition to the ones at the corners. A unit cell containing a lattice point each at the centers of its faces in addition to the lattice points at the corners is called a **face centered** (F) unit cell. On the other hand a unit cell with lattice points at the center of the unit cell and at the corners is called a **body centered** unit cell (I). In some cases, in addition to the lattice points at the corners there are two lattice points located at the centers of any two opposite faces. These are called as **end centered** (C) unit cells. The possible lattice types in different crystal systems are also indicated in Table 6.2. The seven crystal systems when combined with these possibilities give rise to 14 lattice types. These are called **Bravais lattices**.

The Solid State

6.5 NUMBER OF ATOMS IN CUBIC UNIT CELLS

Of the seven crystal systems, let us discuss unit cells belonging to the cubic crystal system in somewhat details. As you can see from Table 6.2 that in the cubic crystal system the three repeat distances are equal and all the three angles are right angles. The unit cells of three possible lattice types viz., primitive or simple cubic, body centered cubic and the face centered cubic, belonging to cubic crystal system are shown in Figure 6.7.

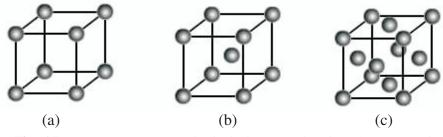


Fig. 6.7: (a) primitive or simple (b) body centered and (c) face centered cubic unit cells.

Number of atoms per unit cell

As you know that in unit cells the atoms can be on the corners, in the body center and on face centers. All the atoms do not belong to a single unit cell. These are shared amongst different unit cells. It is important to know the number of atoms per unit cell. Let us learn how to compute these for different cubic unit cells.

(a) Simple Cubic Unit Cell

The simple or primitive unit cell has the atoms at the corners of the cube (Fig. 6.7 (a)). A lattice point at the corner of the unit cell is shared by eight unit cells as you can see from the encircled atom in the Fig. 6.8. Therefore, the contribution of an atom at the corner to the unit cell will be 1/8. The number of atoms per unit cell can be calculated as follows:

Number of corner atoms = 8

Contribution of each corner atom = $\frac{1}{9}$

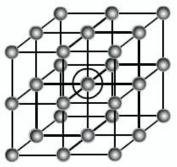


Fig. 6.8: A corner lattice point is shared by eight unit cells


The number of atoms in a simple cubic unit cell = $8 \times \frac{1}{8} = 1$

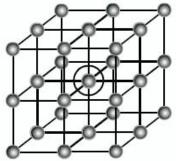
(b) Body Centered Cubic Unit Cell

A body centered cubic (bcc) unit cell has lattice points not only at the corners but

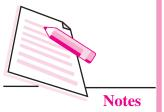
CHEMISTRY







States of Matter



also at the center of the cube(Fig. 6.7 (b)). The atom in the center of the cube belongs entirely to the unit cell, i.e., it is not shared by other unit cells. Each corner atom, on the other hand, as in the case of simple cubic unit cell, is shared by eight unit cells. Thus the number of atoms per unit cell can be calculated as

Number of corner atoms = 8

Contribution of each corner atom = $\frac{1}{8}$

:. Contribution of all the corner atoms to the unit cell = $8 \times \frac{1}{8} = 1$

Number of atoms at the center of the cube = 1

Contribution to the unit cell = 1 (as it is not shared)

The number of atoms in a body centered cubic unit cell = 1 + 1 = 2

(c) Face Centered Cubic Unit Cell

A face centered cubic (fcc) unit cell has atoms not only at the corners but also at the center of each face. Thus it has eight lattice points at the corners and six at the face centers (Fig. 6.7 (c)). A face centered lattice point is shared by two unit cells, as shown in Fig. 6.9.

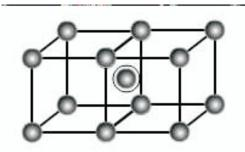


Fig. 6.9: A face centered lattice point is shared by two unit cells

Number of corner atoms = 8

Contribution of each corner atom = $\frac{1}{8}$

Contribution of all the corner atoms to the unit cell = $8 \times \frac{1}{8} = 1$

Number of atoms at the face center = 6

Contribution of each atom at the face centre = $\frac{1}{2}$

Contribution of all the face centered atoms to the unit cell = $6 \times \frac{1}{2} = 3$ The number of atoms points in a face centered cubic unit cell = 1 + 3 = 4

The Solid State

The number of atoms per unit cell in different types of cubic unit cells is given in Table 6.3.

Table. 6.3: Number of atoms per unit cell

S.No.	Type of unit cell	No. of atoms per unit cell
1.	Simple cubic	1
2.	Body centered cubic	2
3.	Face centered cubic	4

6.6 CALCULATION OF DENSITY OF UNIT CELL

Density =
$$\frac{Mass}{Volume}$$

(i) Volume of Unit cell

If the edge length of the cubic unit cell is 'a' its volume is a^3

(ii) Mass of the Unit cell

Let the molar mass of substance = M

$$\therefore \text{ Mass of one atom or molecule} = \frac{M}{N_A}$$

Where N_A = Avogadro's constant.

Let the number of atoms or molecules of the substance present per unit cell = z (See table 6.3 for values of z for different type of cubic unit cells)

:. Mass of unit cell = (number of atoms/molecules present per unit cell)

 \times (mass of one atom/molecule)

$$=\frac{z\cdot M}{N_A}$$

(iii) Density

Density =
$$\frac{\text{Mass of one unit cell}}{\text{Volume of one unit cell}}$$

$$d = \frac{z \cdot M}{a^3 \cdot N_A}$$

Density of the unit of cell of a substance is the same as the density of the substance. In case of ionic substances, the formula unit is taken as one particle. (For example, formula unit of NaCl = $1Na^+ + 1Cl^-$ ions; of Na₂SO₄ = $2Na^+ + 1SO_4^{2-}$ ions).

MODULE - 3



States of Matter

MODULE - 3

Notes

The above relation can be used to calculate z and hence the nature of cubic lattice if d and M are known or M if d and z are known

Example. The unit cell of a metallic element is face centred cubic and the side of the cube is 540.2 pm. Calculate the density of the metal in gcm^{-3} if its relative atomic mass is 202.4.

 $d = \frac{z \cdot M}{a^3 \cdot N_A}$

Given:

Solution

Side of the cube = $a = 540.2 \text{ pm} = 540.2 \times 10^{-10} \text{ cm}$

Number of atoms per unit cell of a face-centred cubic unit cell = z = 4

Molar mass of the element, $M = 202.4 \text{ g mol}^{-1}$

Putting these values in the above relation

$$d = \frac{4 \times 202.4 \text{ g mol}^{-1}}{(540.2 \times 10^{-10} \text{ cm})^3 \times (6.022 \times 10^{-23} \text{ mol}^{-1})}$$

= 8.53 g cm⁻³

6.7 CLOSE PACKED STRUCTURES OF SOLIDS

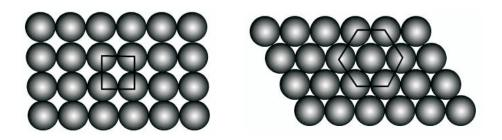
In the process of the formation of a crystal the constituent particles get packed quite closely. The crystal structures of the solids can be described in terms of a close packing of identical spheres as shown in Fig. 6.10. These are held together by forces of attraction. Let us learn about the possible close packed structures of solids and their significance.



Fig. 6.10 : Arrangement of identical spheres in one dimension

A linear horizontal arrangement of identical spheres in one dimension forms a row (Fig. 6.10). A two dimensional close packed structure can be obtained by arranging a number of such rows to form a layer. This can be done in two possible ways. In one of these, we can place these rows in such a way that these are aligned as shown in (Fig. 6.11 (a)). In such an arrangement each sphere is in contact with four other spheres. This arrangement in two dimensions is called **square close packing.**

The Solid State



(a) (b) **Fig. 6.11 :** (a) Square close packing and (b) hexagonal close packing of identical spheres in two dimensions

In the other way we can place the spheres of the second row in the depressions of the first row and so on and so forth (Fig. 6.11(b)). You may notice that in such an arrangement each sphere is in contact with six other spheres. Such an arrangement in two dimensions is called hexagonal **close packing.** In such a packing, the spheres of the third row are aligned with the first row. You may also have noticed that in the hexagonal close packed the spheres are more efficiently packed. In Fig. 6.11 an equal number of identical spheres are arranged in two different types of packing.

A three dimensional structure can be generated by placing such two dimensional layers on top of each other. Before we move on to the three dimensional packing let us look at the hexagonal close packed layer some what more closely (Fig. 6.12).

You may note from Fig. 6.12 that in a hexagonal close packed layer there are some unoccupied spaces or voids. These are triangular in shape and are called **trigonal voids**. You can further note that there are two types of triangular voids, one with the apex pointing upwards and the other with the apex pointing downwards. Let us call these as X type and Y type voids respectively as marked in the Fig. 6.12.

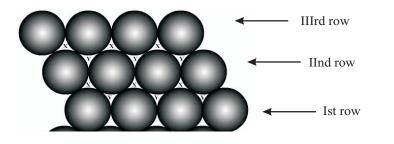


Fig. 6.12 : A hexagonal Close Packed layer showing two types of triangular voids.

Close Packed Structures in three dimensions

Let us take a hexagonal close packed layer and call it A layer and place another hexagonal close-packed layer (called the B layer) on it. There are two possibilities.

CHEMISTRY

MODULE - 3

States of Matter



187

States of Matter



- 1. In one, we can place the second layer in such a way that the spheres of the second layer come exactly on top of the first layer.
- 2. In other, the spheres of the second layer are in such a way that these are on the depressions of the first layer. The first possibility is similar to square close packing discussed above and is accompanied by wastage of space. In the second possibility when we place the second layer into the voids of the first layer, the spheres of the second layer can occupy either the X or Y type trigonal voids but not both. You may verify this by using coins of same denomination. You would observe that when you place a coin on the trigonal void of a given type, the other type of void becomes unavailable for placing the next coin (Fig. 6.13).

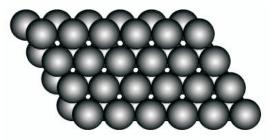
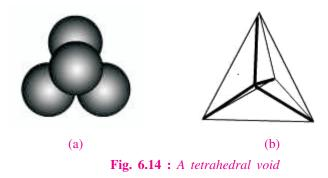


Fig. 6.13 : Two layers of close packed spheres, the second layer occupies only one type (either X or Y) of triangular voids in the first layer.

In this process, the sphere of second layer covers the trigonal voids of the first layer. It results into voids with four spheres around it, as shown in Fig. 6.14(a). Such a void is called a **tetrahedral void** since the four spheres surrounding it are arranged on the corners of a regular tetrahedron, Fig. 6.14(b). Similarly, the trigonal voids of the second layer will be placed over the spheres of the first layer and give rise to tetrahedral voids.

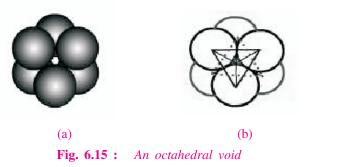


In a yet another possibility, the trigonal voids of the first layer have another trigonal void of the opposite type (X type over Y and Y type over X type) from the second layer over it. This generates a void which is surrounded by six spheres, Fig. 6.15 (a). Such a void is called an **octahedral void** because the six spheres

MODULE - 3

States of Matter

Notes



surrounding the void lie at the corners of a regular octahedron, Fig..6.15 (b).

A closer look at the second layer reveals that it has a series of regularly placed tetrahedral and octahedral voids marked as 't' and 'o' respectively in Fig. 6.16.

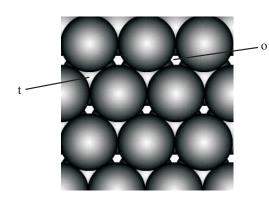
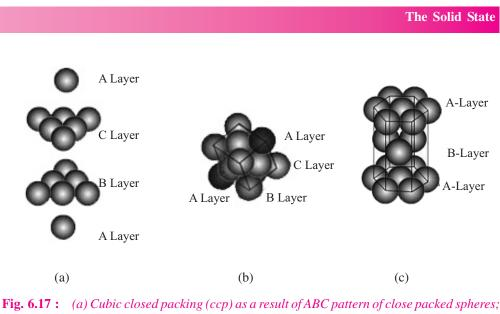


Fig. 6.16 : The top view of the second layer showing the tetrahedral and octahedral voids.

Now, when we place the third layer over the second layer, again there are two possibilities i.e., either the tetrahedral or the octahedral voids of the second layer are occupied. Let us take these two possibilities. If the tetrahedral voids of the second layer are occupied then the spheres in the third layer would be exactly on top (i.e., vertically aligned) of the first or A layer The next layer (4th layer) which is then placed would align with the B layer. In other words, every alternate layer will be vertically aligned. This is called AB AB pattern or AB AB repeat. On the other hand if the octahedral voids of the second layer are occupied, the third layer is different from both the first as well as the second layer. It is called the C layer. In this case the next layer, i.e., the fourth layer, howsoever it is placed will be aligned with the first layer. This is called ABC ABC pattern or ABC ABC..... repeat. In three dimensional set up the AB AB pattern or repeat is called hexagonal closed packing (hcp) (Fig. 6.10(c)) while the ABC ABC pattern or repeat is called cubic closed packing (ccp) (Fig. 6.17 (a)).

MODULE - 3 States of Matter

Notes



(a) Cubic closed packing (ccp) as a result of ABC pattern of close packed spheres;
 (b) the layers in (a) tilted and brought closer to show fcc arrangement
 (c) hexagonal closed packing (hcp) as a result of ABAB pattern of close packed spheres.

This process continues to generate the overall three dimensional packed structure. These three dimensional structures contain a large number of tetrahedral and octahedral voids. In general there is one octahedral and two tetrahedral voids per atom in the close packed structure. These voids are also called as **interstices**. As mentioned earlier, the identical spheres represent the positions of only one kind of atoms or ions in a crystal structure. Other kind of atoms or ions occupy these interstices or voids.

In the close packed structures (*hcp* and *ccp*) discussed above, each sphere is in contact with six spheres in its own layer (as shown in Fig. 6.12) and is in contact with three spheres each of the layer immediately above and immediately below it. That is, each sphere is in contact with a total of twelve spheres. This number of nearest neighbor is called its **coordination number**. The particles occupying the interstices or the voids will have a coordination number depending on the nature of the void. For example an ion in a tetrahedral void will be in contact with four neighbors i.e., would have a coordination number of four. Similarly the atom or ion in an octahedral void would have a coordination number of six.

INTEXT QUESTIONS 6.2

- (a) What is the difference between the square close packed and hexagonal close packed structures?
- (b) Which of the above two, is more efficient way of packing?
- (c) Clearly differentiate between, trigonal, tetrahedral and octahedral voids.

6.8 PACKING EFFICIENCY

In all closed packed structures there are always some *voids* or empty spaces. The percentage of the total space that is filled by the constituent particles is called the **packing efficiency.** It is calculated from the following relation:

Packing efficiency = $\frac{\text{filled space}}{\text{total space}} \times 100\%$

It depends upon the nature of crystal lattice. For the three types of cubic lattices, the calculations are given below:

(1) Packing Efficiency of Simple Cubic Lattice

In simple cubic lattice, the constituent particles occupy only the corner positions of the cubic unit cell. These particles touch one another *along the edge of the cube* as shown in the Figure 6.18. Let a be the edge length of the cube and r the radius of the particle then

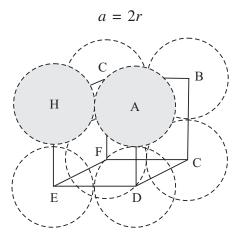


Fig. 6.18: Simple cubic unit cell

The volume of the cube = $(\text{edge length/side})^3 = a^3 = (2r)^3 = 8r^3$ No. of constituent particles present in each unit cell = 1

The volume of the filled space = volume of 1 particle = $\frac{4}{3}\pi r^3$

Packing efficiency =
$$\frac{\text{filled space}}{\text{total space}} \times 100$$

= $\frac{\frac{4}{3}\pi r^3}{8r^3} \times 100 = \frac{\pi}{6} \times 100$
= 52.36% = 52.4%


MODULE - 3

States of Matter



191

CHEMISTRY



(2) Packing Efficiency of Body Centred Cubic Lattice

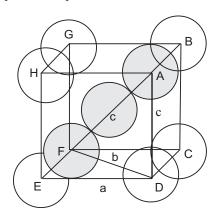


Fig. 6.19. Body centred cubic until cell.

The body centred cubic unit cell has constitutent particles present at all its corners as well as at its body centre. The particle at the body-centre touches the particle at corner positions. Thus, the particles are in contact along the bodydiagonal of the cube. Consider the body-diagonal AF along which the contact between the central particles with those at corners A and F has been shown in Fig. 6.19.

: Length of body-diagonal AF = c = 4 r(6.1)

(Whole of the central particle (2r) and one-half of each of the two corner particle (r + r) occupy the body-diagonal)

Length of the body-diagonal

In the triangle EFD on the face CDEF, $EF \perp ED$.

...

$$FD^2 = EF^2 + ED^2$$
$$h^2 = r^2 + r^2 = 2r^2$$

Where *a* is the edge-length or side of the cube.

In the triangle AFD, $AD \perp FD$

 $b^2 = a^2 + a^2 = 2a$

 $AF^2 = AD^2 + FD^2$... $c^{2} = a^{2} + b^{2} = a^{2} + 2a^{2} = 3a^{2}$ $c = \sqrt{3}a$ (6.2)... But c = 4r

$$a = \frac{4r}{\sqrt{3}} \tag{6.3}$$

The number of constituent particles in a body-centred cubic unit cell = 2

:. Volume of filled space =
$$2 \times \frac{4}{3} \pi r^3$$
 (6.4)

Volume of the cubic unit cell = $a^3 = \left(\frac{4r}{\sqrt{3}}\right)^3$

Packing efficiency =
$$\frac{\text{filled space}}{\text{total space}} \times 100 = \frac{2 \times \frac{4}{3} \pi r^3}{\left(\frac{4r}{\sqrt{3}}\right)^3} \times 100$$

= $\frac{\frac{8}{3} \pi r^3}{\frac{64}{3\sqrt{3}} r^3} \times 100 = \frac{\sqrt{3}\pi}{8} \times 100 = 68.0\%$

(3) Packing Efficiency of CCP and HCP Lattices

Cubic close packed or *face centred cubic (FCC)* and *hexagonal close packed* lattices have equal packing efficiency. Packing efficiency of face centred cubic (*FCC*) or cubic close packing (*CCP*) unit cell can be calculated with the help of Figure 6.20. Let the edge length or the side of the cubic unit cell be *a* and its face diagonal AC be *b*. In the triangle ABC, $AB \perp BC$, therefore,

$$AC^{2} = AB^{2} + BC^{2}$$

 $b^{2} = a^{2} + a^{2} = 2a^{2}$
 $b = \sqrt{2}a.$ (6.6)

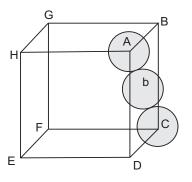


Fig. 6.20: Face centred cubic or cubic close packing unit cell

CHEMISTRY

or



(6.5)

193

MODULE - 3

States of Matter

b =

States of Matter



Unit cell of fcc (or ccp) lattice has constituent particles at all the corners and at the centre of each face.

The particle of face-centre touches the particles occupying the corner positions of the same face.

:. Length of the face diagonal AC = b = 4r (6.7)

Where *r* is the radius of the constitutent particle (whole of central particle, 2r, and one-half of each of the two corner particles, r + r)

From equations 1 and 2

 $b = 4r = \sqrt{2}a$ $a = \frac{4r}{\sqrt{2}} = 2\sqrt{2}r$ (6.8)

or

The number of constituent particles in a face centred cubic unit cell = 4

 \therefore The Volume of filled space = $4 \times \frac{4}{3} \pi r^3$

Volume of the cubic unit cell = $(\text{side})^3 = a^3 = (2\sqrt{2}r)^3$

Packing efficiency =
$$\frac{\text{filled space}}{\text{total space}} \times 100 = \frac{4 \times \frac{4}{3} \pi r^3}{(2\sqrt{2}r)^3} \times 100$$
$$= \frac{\frac{16}{3}\pi}{16\sqrt{2}} \times 100 = \frac{\pi}{3\sqrt{2}} = 74\%$$

Packing efficiencies of the three types of cubic lattices are summarized in the table 6.4.

Table 6.4:	Packing	efficiency	of	cubic	unit	cells
-------------------	---------	------------	----	-------	------	-------

S.No.	Lattice	Packing Efficiency %
1.	Simple Cubic	52.4%
2.	Body Centred Cubic	68.0%
3.	Face Centred Cubic or Cubic close packing	74.0%

6.9 STRUCTURES OF IONIC SOLIDS

In case of ionic solids that consist of ions of different sizes, we need to specify the positions of both the cations as well as the anions in the crystal lattice. Therefore, structure adopted by an ionic solid depends on the relative sizes of the two ions. In fact it depends on the ratios of their radii (r+/r-) called **radius ratio**. Here r+ is the radius of the cation and r- is that of the anion. The radius ratios and the corresponding structures are compiled in Table 6.5.

MODULE - 3

States of Matter



Table 6.5 :	The radius ratios	(r + / r –)	and the corresponding structures
-------------	-------------------	----------------------------	----------------------------------

Radius ratio (r+/r-)	Coordination number	Structure adopted
0.225 - 0.414	4	Tetrahedral
0.414 - 0.732	6	Octahedral
0.732 - 0.91	8	Body centered cubic
>=1.00	12	Cubic Close Packed structure

The common ionic compounds have the general formulae as MX, MX_2 , and MX_3 , where M represents the metal ion and X denotes the anion. We would discuss the structures of some ionic compounds of MX and MX_2 types.

6.9.1 Structures of the Ionic Compounds of MX Type

For the MX type of ionic compounds three types of structures are commonly observed. These are sodium chloride, zinc sulphide and caesium chloride structures. Let us discuss these in some details.

(a) Caesium Chloride Structure

In CsCl the cation and the anions are of comparable sizes (the radius ratio = 0.93) and has a bcc structure in which each ion is surrounded by 8 ions of opposite type. The Cs⁺ ions is in the body center position and eight Cl⁻ ions are located at the corners (Fig. 6.21) of the cube. Thus it has a coordination number of 8.

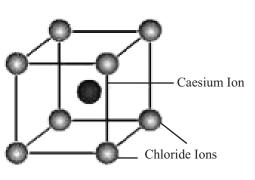
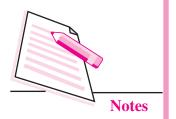


Fig. 6.21: Caesium chloride structure

(b) Sodium Chloride Structure

In case of NaCl the anion (Cl⁻) is much larger than the cation (Na⁺). It has a radius ratio of 0.52. According to Table 3.3 it should have an octahedral arrangement. In sodium chloride the(Cl⁻) form a *ccp* (or *fcc*) structure and the sodium ion occupy the octahedral voids. You may visualise the structure having

MODULE - 3 States of Matter



chloride ions at the corners and the face centers and the sodium ions at the edge centers and in the middle of the cube (Fig. 6.22).

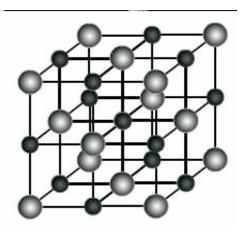


Fig. 6.22 : Sodium chloride structure.

(c) Zinc Sulphide Structure

In case of zinc sulphide the radius ratio is just = 0.40. According to Table 3.3 it should have an tetrahedral arrangement. In Zinc sulphide structure, the sulphide ions are arranged in a ccp structure. The zinc ions are located at the corners of a tetrahedron, which lies inside the cube as shown in the Fig. 6.23. These occupy alternate tetrahedral voids.

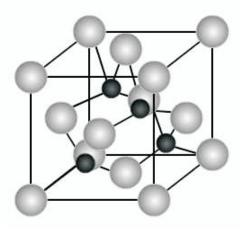


Fig. 6.23 : Zinc Sulphide structure.

6.9.2 Structure of Ionic Compounds of MX₂ type

(a) Calcium fluoride or fluorite structure

In this structure the Ca^{2+} ions form a *fcc* arrangement and the fluoride ions are located in the tetrahedral voids (Fig. 6.24).

MODULE - 3

States of Matter

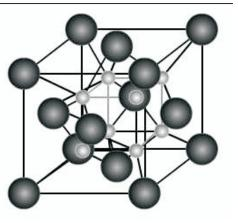


Fig. 6.24 : Calcium fluoride or Fluorite structure; calcium ions occupy the corners of the cube and face centers The F⁻ ions are on the corners of the smaller cube which dipict the positions of tetrahedral void.

(b) Antifluorite Structure

Some of the ionic compounds like Na_2O have antifluorite structure. In this structure the positions of cations and the anions in fluorite structures are interchanged. That is why it is called antifluorite structure. In Na_2O the oxide ions form the ccp and the sodium ions occupy the tetrahedral voids (Fig. 6.25).

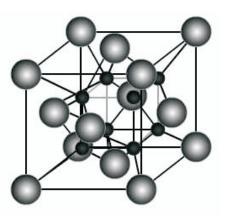


Fig. 6.25: Antifluorite structure adopted by Na_2O ; The oxide ions occupy the corners of the cube and face centers and the Na^+ ions (shown in black) are on the corners of the smaller cube.

6.10 DEFECTS IN IONIC CRYSTALS

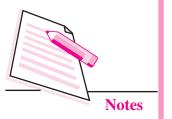
You have learnt that in a crystalline solid the constituent particles are arranged in a ordered three dimensional network. However, in actual crystals such a perfect order is not there. Every crystal has some deviations from the perfect order. These deviations are called imperfections or defects. These defects can be broadly grouped into two types. These are **stoichiometric** and

CHEMISTRY



Notes





non-stoichiometric defects depending on whether or not these disturb the stoichiometry of the crystalline material. Here, we would deal only with stoichiometric defects. In such compounds the number of positive and negative ions are in stoichiometric proportions. There are two kinds of stoichiometric defects, these are

- Schottky defects
- Frenkel defects

(a) Schottky defects : This type of defect are due to the absence of some positive and negative ions from their positions. These unoccupied lattice sites are called holes. Such defects are found in ionic compounds in which the positive and negative ions are of similar size e.g., NaCl and CsCl. The number of missing positive and negative ions is equal. The presence of Schottky defects decreases the density of the crystal [Fig. 6.26(a)].

(b) Frenkel defects : This type of defect arise when some ions move from their lattice positions and occupy interstitial sites. The interstitial sites refer to the positions in between the ions. When the ion leaves its lattice site a hole is created there. ZnS and AgBr are examples of ionic compounds showing Frenkel defects. In these ionic compounds the positive and negative ions are of quite different sizes. Generally the positive ions leave their lattice positions, as these are smaller and can accommodate themselves in the interstitial sites. The Frenkel defects do not change the density of the solids [Fig. 6.26(b)].

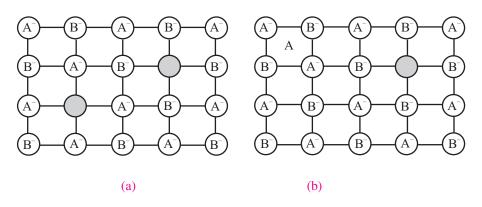


Fig. 6.26: Stoichiometric defects a) Schottky and b) Frenkel defects

These defects cause the crystal to conduct electricity to some extent. The conduction is due to the movement of ions into the holes. When an ion moves into a hole it creates a new hole, which in turn is occupied by another ion, and the process continues.



INTEXT QUESTIONS 6.3

- (a) What do you understand by crystal lattice?
- b) What is a unit cell ?
- c) How many atoms are there in a fcc unit cell?

6.11 ELECTRICAL PROPERTIES

Conductance of electricity is an important property of a substance. Solids show a very wide range of conductivities from a high of 10^7 to a low of 10^{-20} sm⁻¹, thus spanning 27 orders of magnitude. Based upon their ability to conduct electricity, solids may be classified into three categories; conductors, insulators and semiconductors.

6.11.1 Conductors' Insulators and Semiconductors

(i) Conductors

These are the solids with conductivities ranging from 10^4 to 10^7 S m⁻¹. Metals conduct electricity through movement of their electrons and are called *electronic conductors*. Ionic solids conduct electricity when in molten state or dissolved in water, through movement of their ions. They are called *electrolytic conductors*.

(ii) Insulators

These are the solids with extremely low conductivities ranging from 10^{-20} to 10^{-10} S m⁻¹. Insulators are used to provide protective covering on conductors.


(iii) Semiconductors

These are the solids with intermediate conductivities ranging from 10^{-6} to 10^4 S m⁻¹. Although semiconductors have low conductivities, they find vide applications in solid state devices like diodes and transistors. Their conductivities can be modified by introduction of a suitable impurity.

6.11.2 Conduction of Electricity in Metals

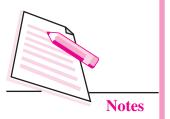
Metals conduct electricity through movement of their electrons. In unit 5 you have learnt that when two atoms come closer, their atomic orbitals overlap and they form an equal number of molecular orbitals. One-half of these have lower energy while the other half have higher energy than the energy of the atomic orbitals. As the number of molecular orbitals increases, the energy-separation between them decreases.

States of Matter

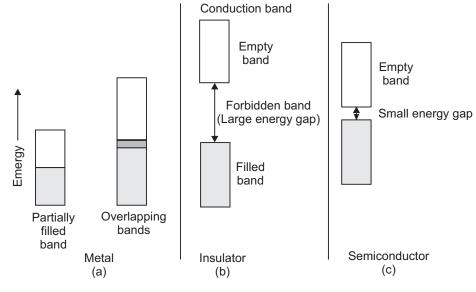


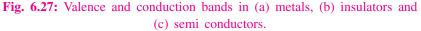
MODULE - 3

States of Matter



In a piece of metal, the number of metal atoms is very large and so is the number of their valence orbitals. This results in formation of an equally large number of molecular orbitals which are so close to one-another that they form a continuous *band*. The band in which the valence electrons are present is called **valence band**. Electrons present in this band are strongly bound to the nucleus and cannot conduct electricity. The band formed by vacant molecular orbitals of higher energy is called **conduction band**. When electrons reach conduction band from valence band on excitation, they become loosely bound to the nucleus and can conduct electricity by moving under the influence of an electric field. Such electrons are also called *free electrons*. Conductivity of a solid depends upon how easy or difficult it is for the valence electrons to jump to the conduction band. See figure 6.27.





- (i) **In conductors** either the valence band is only partially filled or it overlaps a vacant conduction band of slightly higher energy. In both the cases its electrons can easily flow under the influence of electric field and the solid behaves as a conductor (Fig. 6.27(a))
- (ii) In **insulators** the gap between the valence band and conduction band is large. Due to this the valence electrons *cannot* jump to the conduction band and conduct electricity (Fig. 6.27(b))
- (iii) **In semiconductors** the gap between the valence band and nearest conduction band is small (Fig. 6.27(c)). On applying the electric field, some electrons can jump to the conduction band and provide low conductivity. On increasing the temperature more electrons can jump to the conduction band and the conductivity increases. Silicon and germanium show this type of behaviour. They are called **intrinsic semiconductors**.

6.11.3 Doping of Semiconductors

Conductivities of silicon and germanium are too low to be put to any practical use. Their conductivities can be improved by introduction of controlled quantities of impurities which are either electron-rich or electron-deficit with respect to these elements. This process is known as **doping**.

(a) Doping with electron-rich impurities

Silicon and germanium both belong to group 14 of the periodic table and have 4 valence electrons each. In their crystal lattice each silicon (or germanium) atom forms four covalent bonds with its neighbours (Fig. 6.23(a)) when it is doped with a group 15 element like As or P, whose each atom carries 5 valence electrons which is one more than Si. After sharing its four electrons with four neighbouring Si atoms, it has 9 electrons in its valence shell (Fig. 6.28(b)) which is highly unstable electronic configuration. The ninth electron being highly unstable roams freely in the whole of the crystal lattice randomly. In the presence of an electric field this electron (*mobile electron*) moves from negative to positive terminal and increases the conductivity of Si (or Ge). Since the increased conductivity of Si (or Ge) is due to **negatively charged** mobile electrons, the Si doped with electron rich impurity becomes a *n*-type semiconductor.

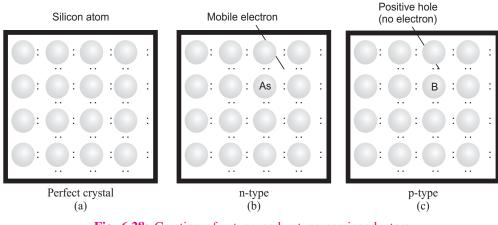


Fig. 6.28: Creation of *n*-type and *p*-type semiconductors

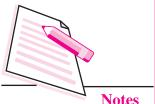
(b) Doping with electron-deficit impurities. When Si (or Ge) is doped with a group 13 element like B or Al containing 3 valence electrons (1 electron less than Si/Ge), this results in creation of one-electron vacancy in the structure which is called an electron hole (Fig. 6.28(c)). An electron from its neightbouring atom can come and occupy it, leaving a hole at its original position. Electrons can randomly occupy holes and the hole would appear to move randomly. On applying an electric field, the electrons move from negative to positive terminal and the *hole* would appear move in the opposite direction, i.e., from positive to negative terminal and would behave as if it is *positively charged*. Such semiconductors are called *p*-type semiconductors. The movement of electrons and the hole increases the conductivity of Si. Semiconductors like Si, doped

MODULE - 3 States of Matter



Notes

States of Matter



with electron-deficit or electron-rich impurities are called extrinsic semiconductors.

Applications of *n*-type and *p*-type semiconductors

Due to their special properties, n-and p-type semiconductors find several applications.

- (i) *Diodes:* Diode is a combination of a *n*-type and a *p*-type semiconductor. Diodes are used as rectifier to convert an AC signal to a DC signal.
- (ii) Transistors. Transistors are made by combination of 3 layers of semiconductors. Transistor of *n-p-n* type is made by sandwiching a layer of *p*-type semiconductor between two layers of *n*-type semiconductors and of p-n-p type by sandwiching a layer of n-type semiconductors between two layers of *p*-type semiconductor. Transistors are used as detectors and amplifiers of radio or audio frequency signals. They are used in circuits of solid state devices.
- (iii) Solar cells. Solar cells are photo diodes which have a special property of emitting electrons when sunlight falls on them. They are used to convert solar energy into electricity.

6.12 MAGNETIC PROPERTIES

All substances are affected (attracted or repelled) by a magnetic field. Magnetic properties present in any substance are due to the electrons present in it. Each electron in an atom behaves like a tiny magnet. Electrons are negatively charged particles. When an electron revolves around nucleus and spins about its own axis, two types of magnetic moments are created - orbital magnetic moment due to its revolution around the nucleus and *spin magnetic moment* due to its spin. Overall magnetic properties of a substance depend upon the orientation of these tiny magnets.

On the basis of magnetic properties, all substances can be classified into five categories:

(i) paramagnetic, (ii) diamagnetic, (iii) ferromagnetic, (iv) antiferromagnetic and (v) ferrimagnetic

6.12.1 Paramagnetic Substances

On placing these substances in a magnetic field, these are weakly attracted by it. O_2 , Cu^{2+} , Fe^{3+} and Cr^{3t} are some examples of paramagnetic substances Paramagnetism is due to the presence of one or more unpaired electrons in an atom, molecule or ion.

6.12.2 Diamagnetic Substances

When placed in a magnetic field, diamagnetic substances are weakly repelled by it. H_2O , NaCl and C_6H_6 are some examples of such substances. Diamagnetism is shown by substances in which all the electrons are paired.

6.12.3 Ferromagnetic Substances

When placed in a magnetic field, ferromagnetic substances are strongly attracted by it. Fe, Ni, Co, Gd, MnAs, $CrBr_3$ and CrO_2 are such substances. These substances can be permanently magnetized. In solid state, the metal ions of ferromagnetic substances are grouped together into small regions called *domains*. In each domain, the individual magnetic moments of the metal ions are directed in the same direction and they add up. As a result, each domain acts as a tiny magnet. Ordinarily, these domains are randomly oriented which cancels out their magnetic moment. When




Fig. 6.29 Arrangement of magnetic moments of domains in (a) ferromagnetic, (b) anti ferromagnetic and (c) ferrimagnetic substances

placed in a magnetic field, all the domains get oriented in the direction of the magnetic field. This adds up their magnetic moments and makes them strong magnets (Fig. 6.29(a)). They lose their ferromagnetism on being given mechanical jerks or on heating above a certain temperature, called *Curie temperature* they become paramagnetic.

6.12.4 Antiferromagnetic Substances

Some substance that have domains in them like ferromagnetic substances but their domains are oppositely oriented and cancel out the magnetic moments of each other (Fig. 6.29 (b)) are caled antiferro magnetic substances. FeO, $MnCl_2$, MnO, Mn_2O_3 and MnO_2 are examples of antiferromagnetic substances. They also become paramagnetic on heating above a certain temperature.

6.12.5 Ferrimagnetic Substances.

Some substances like Fe_3O_4 (magnetite) and ferrites (MFe₂O₄ where M is a bivalent cation like Cu²⁺, Zn²⁺) show an intermediate behavior between that

States of Matter



Notes

MODULE - 3

States of Matter



of ferromagnetic and antiferromagnetic substances. These substances are quite strongly attracted by magnetic field as compared to paramagnetic substances but weakly as compared to ferromagnetic substances. Their domains are aligned in parallel and antiparallel directions in unequal numbers (Fig. 6.29(c)). They also become paramagnetic on heating above a certain temperature.

WHAT YOU HAVE LEARNT

- In solid state the constituent particles are arranged in a closely packed ordered arrangement with almost no free space. These are held together by strong forces of attraction and vibrate about their fixed positions. Solids are incompressible and rigid and have definite shapes.
- Solids are classified into amorphous and crystalline solids. The crystalline solids have long range order while amorphous solids have only short range order.
- The crystalline solids can be classified into four different types- ionic, molecular, covalent and metallic solids on the basis of nature of forces of attraction between the constituent particles.
- The temperature at which a solid melts to give a liquid is called its melting point.
- The three dimensional internal structure of a crystalline solid can be represented in terms of a crystal lattice in which the location of each constituent particle is indicated by a point.
- The whole crystal lattice can be generated by moving the unit cell in the three directions.
- The crystal structures of the solids can be described in terms of a closepacking of identical spheres.
- In three dimensions there are two ways of packing identical spheres. These are hexagonal closed packing (hcp) and cubic closed packing (ccp). The hcp arrangement is obtained by ABAB repeat of the two dimensional layers whereas the ccp arrangement is obtained by ABCABC repeat.
- On the basis of the external appearance the known crystals can be classified into seven types called crystal systems.
- The unit cells of cubic crystal system has three possible lattice types. These are simple cubic, body centered cubic and the face centered cubic.
- The atoms at the corner of a cubic unit cell is shared by eight unit cells while a face centered atom is shared by two unit cells. The atom at the body center, on the other hand is exclusive to the unit cell as it is not shared.

- The number of atoms per unit cell for the simple cubic, bcc and fcc unit cells are 1,2 and 4 respectively.
- The structure adopted by an ionic solid depends on the ratios of their radii (r+/r-), called radius ratio.
- The structures of some simple ionic solids can be described in terms of ccp of one type of ions and the other ions occupying the voids.
- Actual crystals have some kind of imperfections in their internal structure. These are called defects.
- There are two types of defects called stoichiometric and non-stoichiometric defects depending on whether or not these disturb the stoichiometry of the crystalline material.
- There are two kinds of stoichiometric defects, these are called Schottky defects and Frenkel defects.
- Solid can be classified as conductors, insulators and semiconductors on the basis of their electrical conductivities.
- Electrical properties of solids can be explained with the help of band theory.
- On the basis of their interaction with external magnetic field, solids can be classified as paramagnetic, diamagnetic, ferromagnetic, ferrimagnetic and antiferromagnetic substances.



- 1. Outline the differences between a crystalline and an amorphous solid.
- 2. How can you classify solids on the basis of the nature of the forces between the constituent particles?
- 3. What do you understand by the melting point of a solid ? What information does it provide about the nature of interaction between the constituent particles of the solids?
- 4. What do you understand by coordination number? What would be the coordination number of an ion occupying an octahedral void.?
- 5. Explain the following with the help of suitable examples.
 - (a) Schottky defect
 - (b) Frankel defect
- 6. Explain why a particular solid behaves as conductor or semiconductor or insulator on the basis of band theory.
- 7. What are (i) paramagnetic (ii) diamagnetic and (iii) ferromagnetic substances?

MODULE - 3

States of Matter



MODULE - 3

States of Matter





6.1

1. Solids have definite shape and definite volume.

Liquids have indefinite shape but define volume.

Gases have indefinite shape and indefinite volume.

- 2. Coulombic forces, dipole-dipole attractions, covalent bonding and metallic bonding.
- 3. Irrespective of the size and shape of the crystal of a substance, the interfacial angle between a pair of faces is always the same

6.2

- 1. Refer to section 6.7.
- 2. Hexagonal close packed.
- 3. Refer to sections 6.7.

6.3

- 1. Ordered three dimensional arrangement of points representing the location of constituent particles.
- 2. A select group of points which can be used generate the whole lattice. Unit cell is characterised by three edges of the lattice and angles between them.
- 3. Four.

7

SOLUTIONS

You know that when sugar or salt is added to water, it dissolves. The resulting mixture is called a solution. Solutions play an important role in our life. In industry, solutions of various substances are used to carry out a large number of chemical reactions.

Study of solutions of various substances is very interesting.

In this lesson, let us learn about the various components of a solution and the ways in which concentration of solutions is expressed. We shall also learn about some properties of solutions which are dependent only on the number of solute particles. (you will learn about solute in this lesson)



After reading this lesson, you will be able to:

- identify the components of different types of solution;
- express the concentration of solutions in different ways;
- list different types of solutions;
- state Henry's law;
- define vapour pressure;
- state and explain Raoult's law for solutions;
- define ideal solutions;
- give reasons for non-ideal behaviour of solutions;
- state reasons for positive and negative deviations from ideal behaviour;
- explain the significance of colligative properties;

CHEMISTRY



MODULE - 3

States of matter

States of matter



- state reasons for the elevation of boiling point and depression in freezing point of solutions;
- explain the abnormal colligative properties;
- define osmosis and osmotic pressure;
- define Van't Hoff factor;
- correlate the degree of dissociation of solute and
- solve numerical problems.

7.1 COMPONENTS OF A SOLUTION

When we put sugar into water, it dissolves to form a solution. We do not see any more sugar in it. Like sugar, a large number of other substances such as common salt, urea, potassium chloride etc dissolve in water forming solution. In all such solutions, water is the solvent and substances which dissolve are the solutes.

Thus, solute and solvent are the components of a solution. Whenever a solute mixes homogeneously with a solvent, a solution is formed

solute + solvent \rightarrow solution

A solution is a homogeneous mixture of two or more substances .

Solvent is that component of a solution that has the same physical state as the solution itself.

Solute is the substance that is dissolved in a solvent to form a solution.

7.1.1 The Concentration of a Solution

Some of the properties of solutions, e.g.. the sweetness of a sugar solution or the colour of a dye solution, depend on the amount of solute compared to that of the solvent in it. This is called the solution concentration. There are several ways for describing concentration of solution. They include molarity, molality, normality, mole fraction and mass percentage.

Molarity: Molarity is defined as the number of moles of solute dissolved per litre of solution and is usually denoted by *M*. It is expressed as :

$$M = \frac{n}{V}$$

Where *n* is the number of moles of solute and V is the volume of the solution in litres. A 2.0 molar solution of sulphuric acid would be labelled as $2.0 M H_2 SO_4$.

It is prepared by adding 2.0 mol of H_2SO_4 to water to make a litre of solution. Molarity of a solution changes with temperature because of expansion or contraction of the solution.

Molality : It is defined as the number of moles of solute dissolved per kilogram of solvent.

It is designated by the symbol m. The label $2.0 \text{ m H}_2\text{SO}_4$ is read "2 molal sulphuric acid" and is prepared by adding 2.0 mol of H_2SO_4 to 1 kg of solvent. Molality is expressed as:

$$m = \frac{1000 \, n_{\rm B}}{W_{\rm A}}$$

where $n_{\rm B}$ is the number of moles of the solute and $W_{\rm A}$ is the mass in grams of solvent. The molality of a solution does not change with temperature.

Example 7.1 : Find out the molarity of the solution which contains 32.0 g of methyl alcohol (CH₃OH) in 200 mL solution.

Solution : Molar mass of $CH_3OH = 12 + 1 \times 3 + 16 + 1 = 32 \text{ g mol}^{-1}$

Number of moles of $CH_3OH = \frac{32 \text{ g}}{32 \text{ g mol}^{-1}} = 1 \text{ mol}$

Volume of the solution = 200 mL = 0.2 litre

$$\therefore \qquad \text{Molarity} = \frac{\text{No. of moles of solute}}{\text{Volume of solution in litres}} = \frac{1}{0.2} = 5 \text{ M}$$

Example 7.2 : What is the molality of a sulphuric acid solution of density 1.20 g/cm³ containing 50% sulphuric acid by mass.

Solution : Mass of 1 cm^3 of $H_2 \text{SO}_4$ solution = 1.20 g

Mass of 1 litre (1000 cm³) of H_2SO_4 solution = $1.20 \times 1000 = 1200$ g

Mass of H_2SO_4 in 100 g solution of $H_2SO_4 = 50$ g


Mass of H_2SO_4 in 1200 g solution of $H_2SO_4 = \frac{50}{100} \times 1200 = 600$ g

: Mass of water in the solution = 1200 - 600 = 600 g

Molar mass of $H_2SO_4 = 98 \text{ g mol}^{-1}$

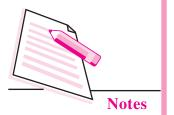
No. of moles of
$$H_2SO_4 = \frac{Mass in grams}{Molar mass} = \frac{600 \text{ g}}{98 \text{ g mol}^{-1}}$$

States of matter



States of matter

...



Molarity =
$$\frac{\text{No. of moles of H}_2\text{SO}_4}{\text{Mass of water in grams}} \times 1000$$

= $\frac{600}{98} \times \frac{1}{600} \times 1000 = 6.8 \text{ m}$

Normality : Normality is another concentration unit. It is defined as the number of gram equivalent weights of solute dissolved per litre of the solution.

The number of parts by weight of a substance (element or compound) that will combine with or displace, directly or indirectly 1.008 parts by weight of hydrogen, 8 parts by weight of oxygen and 35.5 parts by weight of chlorine is known as equivalent weight. Like atomic weight and molecular weight, equivalent weight is also a number and hence no units are used to express it. However, when equivalent weight is expressed in grams, it is known as gram equivalent weight of the substance.

Equivalent weight = $\frac{\text{Atomic or}}{1}$	Atomic or molecular weight Valency		
Equivalent weight –			
Equivalent weight of an acid =	Molecular weight Basicity		
Equivalent weight of a base =	Molecular weight Acidity		
Equaivalent weight of a salt =	Molecular weight Total valency of the metal atom		

oxidising and reducing agents may have different equivalent weights if they react to give different products under different conditions. Thus, the equivalent weight of such substances can be calculated from the reactions in which they take part.

Normality is denoted by the symbol *N*.

$$\therefore \text{ Normality } (N) = \frac{\text{No. of gram equivalent weights of the solute}}{\text{volume of the solution in litres}}$$

=	$\frac{\text{Mass of the solute in grams}}{\text{Equivalent weight of the solute}} \times \frac{1}{\text{volume of the solution in litres}}$
=	Strength of solution in grams/litre Equivalent weight of the solute

The label 0.5 N KMnO₄ is read "0.5 normal" and represents a solution which contains 0.5 gram equivalent of KMnO₄ per litre of solution.

CHEMISTRY

Mole Fraction : The mole fraction of a component in a solution is the ratio of its number of moles to the total number of moles of all the components in the solution. If a solution contains 2 mol of alcohol and 3 mol of water, the mole fraction of

alcohol is $\frac{2}{5}$, and that of water $\frac{3}{5}$. The sum of mole fractions of all the components of a solution is equal to one. The mole fraction (x_A) of a component A in solution with B is :

$$x_{\rm A} = \frac{n_{\rm A}}{n_{\rm A} + n_{\rm B}}$$

Where $n_{\rm A}$ and $n_{\rm B}$ are the number of the moles of A and B respectively.

Mass Percentage : Mass percentage is the mass of solute present in 100 g of solution. Thus 5% solution of $KMnO_4$ in water means that 5 g of $KMnO_4$ is present in 100 g of the aqueous solution of $KMnO_4$.

Example 7.3 : A solution contains 36.0 g water and 46.0 g ethyl alcohol (C_2H_5OH). Determine the mole fraction of each component in the solution.

Solution : Molar mass of water = 18 g mol^{-1}

Molar mass of $C_2H_5OH = 46 \text{ g mol}^{-1}$

No. of moles of water = $\frac{36 \text{ g}}{18 \text{ g mol}^{-1}} = 2.0 \text{ mol}$

No. of moles of $C_2H_5OH = \frac{46 \text{ g}}{46 \text{ g mol}^{-1}} = 1.0 \text{ mol}$

Total number of moles in the solution = 2.0 + 1.0 = 3.0

Mole fraction of water = $\frac{\text{No. of moles of water}}{\text{Total no. of moles in the solution}} = \frac{2.0}{3.0} = 0.67$

Mole fraction of $C_2H_5OH = \frac{\text{No. of moles of } C_2H_5OH}{\text{Total no. of moles in the solution}} = \frac{1.0}{3.0} = 0.33$

Example 7.4 : Calculate the normality of a solution of NaOH if 0.4 g of NaOH is dissolved in 100 ml of the solution.

Solution : Mass of NaOH present in 100 mL of the solution = 0.4 g

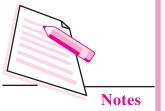
:. Mass of NaOH present in 1000 mL of the solution = $\frac{0.4}{100} \times 1000 = 4.0$ g Mol. wt. of NaOH = 23 + 16 + 1 = 40 amu

CHEMISTRY





States of matter



Eq. wt. of NaOH =
$$\frac{\text{Mol. Wt.}}{\text{Acidity}} = \frac{4.0}{1} = 40$$

 \therefore Normality = $\frac{\text{Strength in g/litre}}{\text{Eq. wt.}} = \frac{4}{40} = \frac{1}{10}$ N
Hence, the normality of the solution = $\frac{1}{10}$ N or 0.1 N

INTEXT QUESTIONS 7.1

- 1. List the various methods of expressing the concentration of a solution?
- 2. Define the following
 - (i) Molarity (ii) Molality (iii) Normality

7.2 TYPES OF SOLUTIONS

Solutions can be solid, liquid or gaseous. Depending upon the physical state of the solute and the solvent, there are nine possible types of solutions consisting of two components (binary solutions) Different types of solutions are given in Table 7.1.

Table 7.1 Different Types of Solutions

_	SOLUTE	SOLVENT	SOLUTION		
	Gas	Gas	Air		
	Gas	Liquid	Soda water		
	Gas	Solid	Hydrogen in palladium		
	Liquid	Gas	Humidity in air		
	Liquid	Liquid	Alcohol in water		
	Liquid	Solid	Mercury in gold		
	Solid	Gas	Camphor in air		
	Solid	Liquid	Sugar in water		
	Solid	Solid	Alloys such as brass (zinc in copper)		
			and bronze (tin in copper)		

Generally, we come across only the following three types of solutions:

(a) Liquids in Liquids: In the solution of liquids in liquids such as alcohol in water, the constituent present in smaller amounts is designated as solute and the constituent present in larger amounts is called the solvent. When two liquids are mixed, three different situations may arise:

CHEMISTRY

Solutions

- (i) Both the liquids are completely miscible, i.e., when, two liquids are mixed, they dissolve in each other in all proportions, e.g., alcohol and water, benzene and toluene.
- (ii) The liquids are partially miscible, i.e., they dissolve in each other only to a certain extent, e.g., water and phenol.
- (iii) The liquids are immiscible, i.e., they do not dissolve in each other, e.g., water and benzene, water and toluene.

The solubility of liquids in liquids generally increases with rise in temperature.

- (b) Gases in Liquids: Gases are generally soluble in liquids. Oxygen is sufficiently soluble in water, which allows the survival of aquatic life in ponds, rivers and oceans. Gases like CO_2 and NH_3 are highly soluble in water. The solubility of a gas in a liquid depends on the pressure, temperature and the nature of the gas and the solvent. These factors are discussed below in detail :
 - (i) Effect of Pressure: The variation of solubility of a gas in a liquid with pressure is governed by *Henry's* law. *Henry's* law states that

The mass or mole fraction, of a gas dissolved in a solvent is directly proportional to the partial pressure of the gas.

Henry's law is represented by


x = Kp

where K is a constant, p is the partial pressure of the gas and x is the mole fraction of the gas in the solution. Let us now see what are the conditions for the validity of Henry's law.

- (i) **Conditions for validity of Henry's law:** It is found that gases obey Henry's law under the following conditions.
 - (i) the pressure is not too high.
 - (ii) the temperature is not too low.
 - (iii) the gas does not dissociate, associate or enter into any chemical reaction with the solvent.
- (ii) Effect of temperature: The solubility of a gas in a liquid at constant pressure decreases with rise in temperature. For example, the solubility of CO₂ in water at 20°C is 0.88 cm³ per cm³ of water, where as it is 0.53 cm³ per cm³ of water at 40°C. This happens because on heating a solution, containing a dissolved gas, some gas is usually expelled from the solution.
- (iii) Effect of the nature of the gas and the solvent: Gases like CO_2 , HCl and, NH₃ are highly soluble in water where as H₂, O₂ and N₂, are sparingly soluble.

MODULE - 3

States of matter



States of matter



(c) Solids in liquids: When a solid is dissolved in a liquid, the solid is referred as the solute and the liquid as the solvent. For example, in a solution of sodium chloride in water, the solute is sodium chloride and water is the solvent. Different substances dissolve to different extent in the same solvent.

7.3 VAPOUR PRESSURE

If we keep an inverted beaker over a small beaker containing a pure liquid, it is found that the molecules of the liquid start evaporating in the form of vapours and fill the empty space above the beaker containing the liquid. A time comes when the number of molecules evaporating per unit time is equal to the number of molecules condensing during that time (Fig. 7.1). An equilibrium is thus established between the vapour and the liquid phase. The pressure exerted by the vapour of the liquid in such a case is called the vapour pressure of the liquid.

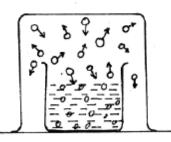


Fig.7.1 : Vapour pressure of a liquid

7.4 RAOULT'S LAW FOR SOLUTIONS

Did you ever think that if you mix two miscible volatile liquids A and B, what would be the vapour pressure of the resulting solution? The relationship between vapour pressure of a liquid and its mole fraction is given by Raoult's law.

Raoult's law states that for a solution of volatile liquids, the partial vapour pressure of each liquid in the solution is directly proportional to its mole fraction.

Raoult's law is applicable only if the liquids are miscible. The vapour phase now consists of vapours of both the liquids A and B. The partial vapour pressure of each liquid will depend upon its mole fraction in the solution. Let the mole fractions of the liquids A and B be X_A and X_B respectively. Also, if P_A and P_B are the partial vapour pressures of A and B respectively, then

Similarly,

 $P_A \propto X_A \text{ or } P_A = P_A^0 X_A$ $P_B = p_B^0 X_B$

where p_A^0 and p_B^0 represent the vapour pressures of pure liquids A and B respectively.

If the values of P_A and P_B are plotted against the values of X_A and X_B for a solution, two straight lines are obtained as shown in Fig. 7.2 the total vapour pressure P of the solution is given by the sum of partial vapour pressures P_A and P_B .

Thus,

or

$$P = P_A + P_B$$
$$p = p_A^0 X_A + p_B^0 X_B$$

The total vapour pressure (P) of a solution is represented by the line joining p_A^0

and p^{0}_{B} . The solutions which obey Raoult's law are known as **ideal solutions.**

A solution which obeys Raoult's law over the entire range of concentration at all temperatures is called an ideal solution.

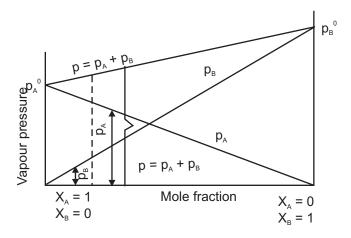


Fig. 7.2 : Relationship between vapour pressure and mole fraction in a solution



- 1. State Raoult's law.
- 2. State Henry's law and list the conditions necessary for the validity of Henry's law

7.5 RAOULT'S LAW FOR SOLUTIONS CONTAINING NON-VOLATILE SOLUTE

If we have an aqueous solution containing a non-volatile solute, such as sugar or salt, what do you think about the vapour pressure exerted by such a solution? The vapour phase of such a solution consists of vapours of solvent (A) only because the solute is non-volatile. Since the mole fraction of the solvent in solution is less than one, therefore according to RaouIt's law, the vapour pressure of the

States of matter



Notes

MODULE - 3

States of matter

therefore,

for a binary mixture

solution will be less than the vapour pressure of the pure solvent. If the total vapour pressure of the solution is *P*, then

$$P_{A} = p_{A}^{0} X_{A} \qquad \dots (7.1)$$

 $X_A + X_B = 1$

 $X_{A} = 1 - X_{B}$

Substituting the value of X_A in equation (7.1) we get

$$P_A = p_A^0 = p_A^0 (1 - X_B)$$

$$\frac{P_A}{P_A^0} = 1 - X_B$$

therefore,

In the above equation, $(P_{A}^{0} - P_{A})$ represents the lowering of the vapour pressure

 $\frac{p_A^0 - p_A}{P_A^0} = X_B$

and $\frac{p_A^0 - p_A}{P_A^0}$ is called the relative lowering of the vapour pressure of the solution.

An alternative statement of Raoult's law for solutions of non-volatile solute is :

The relative lowering of vapour pressure for a solution is equal to the mole fraction of the solute, when only the solvent is volatile.

7.6 IDEAL AND NON-IDEAL SOLUTIONS

Ideal solutions obey Raoults Law and during their formation there is no change in heat and volume.

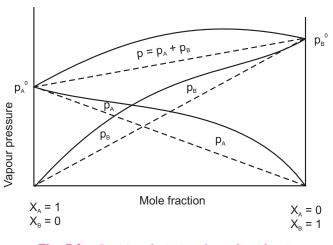
Non-ideal solutions are those solutions which do not obey Raoult's law and whose formation is accompanied by changes of heat and volume.

Most of the real solutions are non-ideal. They show considerable deviation from the ideal behaviour. Generally deviations are of two types;

(i) **Positive deviation:** Positive deviations are shown by liquid pairs for which the A-B molecular interactions are weaker than the A-A and or B-B molecular interactions. The total vapour pressure for such solutions is greater than predicted by RaouIts law. The total vapour pressure for such a solution will be maximum for a particular intermediate composition (Fig. 7.3)

Examples of non-ideal solutions showing positive deviation from the ideal behaviour are mixtures of liquids such as water-propanol, ethanol-chloroform, acetone- carbon disulfide, ethanol-cyclohexane etc.





States of matter



Fig. 7.3 : Positive deviation for a liquid pair

(ii) Negative Deviation: Negative deviations are shown by liquid pairs for which the A-B molecular interactions-are stronger than A-A or B-B molecular interactions. The total vapour pressure for such solutions is less than that predicted by Raoult's law. For a particular intermediate composition, the total vapour pressure of such a solution will be minimum (Fig. 7.4). Examples of such liquid pairs are chloroform acetone, water-sulphuric acid, phenol-aniline, water- HCI etc.

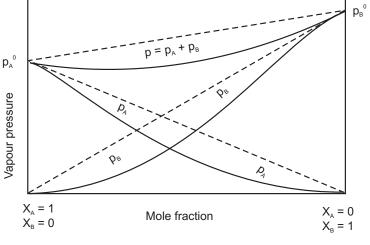


Fig. 7.4 : Negative deviation for a liquid pair

7.7 COLLIGATIVE PROPERTIES

Do you know that there are certain properties of dilute solutions which depend only on the number of particles of solute and not on the nature of the solvent and the solute? Such properties are called **colligative properties.** There are four colligative properties : relative lowering of vapour pressure, elevation in boiling point, depression in freezing point and osmotic pressure.

We shall discuss these colligative properties in detail in the following sections.

States of matter



7.7.1 Relative Lowering of Vapour Pressure

According to Raoult's law for solutions containing non-volatile solute

$$\frac{P_A^0 - P_A}{P_A^0} = X_B \text{ (see section 7.5)} \qquad \dots(i)$$

Also

 $X_{\rm B} = \frac{n_{\rm B}}{n_{\rm A} + n_{\rm B}}$

In a dilute solution $n_{\rm B} << n_{\rm A}$ Therefore the term $n_{\rm B}$ can be neglected in the denominator.

Hence,

$$X_{\rm B} = \frac{n_{\rm B}}{n_{\rm A}} = \frac{\frac{W_{\rm B}}{M_{\rm B}}}{\frac{W_{\rm A}}{M_{\rm A}}} = \frac{W_{\rm B} \cdot M_{\rm A}}{W_{\rm A} \cdot M_{\rm B}}$$

Therefore equation (i) can be written as

$$\frac{P_A^0 - P_A}{P_A^0} = X_B = \frac{W_B \cdot M_A}{W_A \cdot M_B}$$

The above expression can be used to determine the molecular mass of the solute B, provided the relative lowering of vapour pressure of a solution of known concentration and molecular mass of the solvent are known. However, the determination of molecular mass by this method is often difficult because the accurate determination of lowering of vapour pressure is difficult.

Example 7.5: The relative lowering of vapour pressure produced by dissolving 7.2 g of a substance in 100g water is 0.00715. What is the molecular mass of the substance?

Solution: We know that

$$\frac{\mathbf{P}_{A}^{0} - \mathbf{P}_{A}}{\mathbf{P}_{A}^{0}} = \frac{\mathbf{W}_{B}}{\mathbf{M}_{B}} \times \frac{\mathbf{M}_{A}}{\mathbf{W}_{A}}$$

Substituting the values we get

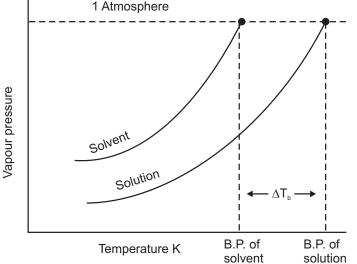
0.00715 =
$$\frac{7.2 \times 18}{M_B \times 100}$$
 or $M_B = \frac{7.2 \times 18}{0.00715 \times 100}$

 \therefore Molecular mass of the substance = 181.26 amu

7.7.2 Elevation of Boiling Point

Boiling point of a liquid is the temperature at which the vapour pressure of the liquid becomes equal to the atmospheric pressure.

As you know, the vapour pressure of a pure solvent is always higher than that of its solution. So, the boiling point of the solution is always higher than that of the pure solvent. If you see the vapour pressure curves for the solvent and the solution (Fig. 7.5), you will find that there is an elevation in the boiling point of the solution.



MODULE - 3

States of matter



Fig. 7.5 : Vapour pressure curves for solvent and solution

Now let $\Delta T_{\rm b}$ be the elevation in boiling point and Δp be the lowering in vapour pressure. Then,

$$\Delta T_{\rm b} \alpha \,\Delta p \,\alpha \,X_{\rm B} \,\text{or} \,\Delta T_{\rm b} = K \,X_{\rm B} \tag{i}$$

K is the proportionality constant

Thus,

$$X_{\rm B} = \frac{n_{\rm B}}{n_{\rm A} + n_{\rm B}}$$

In a dilute solution, $n_{\rm B} << n_{\rm A}$ and thus the term $n_{\rm B}$ is neglected in the denominator.

$$X_{B} = \frac{n_{B}}{n_{A}} = \frac{\frac{W_{B}}{M_{B}}}{\frac{W_{A}}{M_{A}}} = \frac{W_{B}}{M_{B}} \times \frac{M_{A}}{W_{A}} = n_{B} \times \frac{M_{A}}{W_{A}}$$

Substituting the value of $X_{\rm B}$ in the equation (i) we get

$$\Delta T_{b} = K \times n_{B} \times \frac{M_{A}}{W_{A}}$$

CHEMISTRY

MODULE - 3





If we take the mass of the solvent W_A in kilograms the term $\frac{n_B}{W_A}$ is molality *m*. Thus

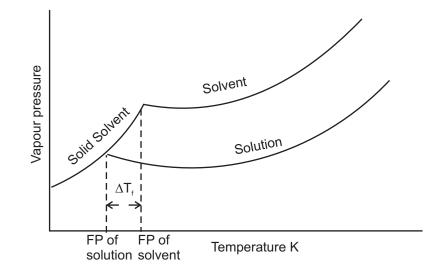
$$\Delta T_{\rm b} = K M_{\rm A} \cdot {\rm m} = {\rm K}_{\rm B} {\rm m}$$

The constant K_b is called the **molal elevation constant** for the solvent. K_b may be defined as **the elevation in boiling point when one mole of a solute is dissolved in one kilogram of the solvent.** K_b is expressed in degree per molality.

7.7.3 Depression in Freezing Point

Freezing point is the temperature at which the solid and the liquid forms have the same vapour pressure

The freezing point of the solution is always less than that of the pure solvent. Thus, there is a depression in the freezing point of the solution This is because the vapour pressure of the solution is always less than that of the pure solvent.





Let ΔT_f be the depression in freezing point. Then:

$$\Delta T_f \alpha X_B$$
$$\Delta T_f = KX_B \qquad \dots (ii)$$

Where K the proportionality constant

You know that
$$X_{\rm B} = \frac{n_{\rm B}}{n_{\rm A} + n_{\rm B}}$$

In dilute solutions $n_{\rm B} << n_{\rm A}$

or

Therefore, the term $n_{\rm B}$ can be neglected from the denominator. Thus,

$$X_{B} = \frac{n_{B}}{n_{A}} = \frac{W_{B} / M_{B}}{W_{A} / M_{A}} = \frac{W_{B}}{M_{B}} \times \frac{M_{A}}{W_{A}} = n_{B} \times \frac{M_{A}}{W_{A}}$$
$$\left(\text{since } n_{B} = \frac{W_{B}}{M_{B}} \right)$$

Substituting the value of X_{B} in equation (ii) we get

$$\Delta T_{f} = K \times n_{B} \times \frac{M_{A}}{W_{A}}$$

If the mass of the solvent W_A is taken in kg, then the term $\frac{n_B}{W_A}$ becomes

molality m.

Thus, $\Delta T_f = K M_A \cdot m = K_f \cdot m$

The constant (K_f) for a solution is known as molal depression constant or molal cryoscopic constant for the solvent. K_f may be defined as the depression in freezing point of a solution when one mole of a solute is dissolved in 1 kilogram of the solvent.

Example 7.6: Find the (i) boiling point and (ii) freezing point of a solution containing 0.520 g glucose ($C_6H_{12}O_6$) dissolved in 80.2g of water.($K_f = 1.86$ K/ m, $K_b = 0.52$ k/m.)

Solution: Molality of glucose = $\frac{\text{Wt. of glucose}}{\text{mol. Wt.}} \times \frac{1000}{\text{Wt. of solvent}}$ = $\frac{0.52}{180} \times \frac{1000}{80.2} = 0.036$ $\Delta T_b = K_b m = 0.52 \times 0.036 = 0.018 \text{ K}$ \therefore Boiling point = 373 + 0.018 = 373.018 = 373.02 \text{ K} (ii) $K_f = 1.86 \text{ K/m}$ $m = \frac{0.52}{180} \times \frac{1000}{80.2} = 0.036$ $\therefore \Delta T_f = 1.86 \times 0.036 = 0.66 \text{ K}$

:. Freezing point = 273 - 0.66 = 272.34 K

7.7.4 Osmosis and Osmotic Pressure

You must have observed that if rasins are soaked in water for some time, they swell. this is due to the flow of water into the rasins through its skin which acts

MODULE - 3

States of matter



MODULE - 3

States of matter



as a semipermeable membrane (permeable only to the solvent molecules). This phenomenon is also observed when two solutions of different concentrations in the same solvent are separated by a semipermeable membrane. In this case the solvent flows from a solution of lower concentration to a solution of higher concentration. The process continues till the concentrations of the solutions on both sides of the membrane become equal.

The spontaneous flow of the solvent from a solution of lower concentration (or pure solvent) to a solution of higher concentration when the two are separated by a semipermeable membrane is known as **osmosis**.

The flow of solvent into the solution of higher concentration from a solution of lower concentration (on pure solvent) can be stopped if some extra pressure is applied to that side of the solution which has a higher concentration. The pressure that just stops the flow of the solvent is called **osmotic pressure**.

Thus, osmotic pressure may be defined as the excess pressure that must be applied to the solution side to just prevent the passage of pure solvent into it when the two are seprated by a perfect semipermeable membrane. This is illustrated in Fig. 7.7.

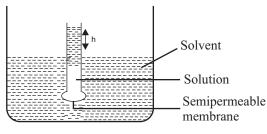


Fig. 7.7 : Osmosis

The pressure that must be applied to the solution side to prevent it from rising in the tube is the osmotic pressure. It is also equal to the hydrostatic pressure of the liquid column of height h.

If the two solutions have the same osmotic pressure, they are known as **isotonic** solutions. The osmotic pressure is a colligative propertly. It depends on the number of particles of solute present in the solution and not on their nature. At a given temperature T, the osmotic pressure (π) of a dilute solution is experimentally found to be proportional to the concentration of the solution in moles per litre.

Mathematically, $\pi = CRT$

where π is the osmotic pressure and R is the gas constant

or
$$\pi = \frac{n_B}{V}$$
 RT

where n_{B} is the number of moles of solute present in V litres of the solution

or

$$\pi V = \frac{w}{M_{solute}} RT$$

where w in the mass of solute dissolved in V litres of the solution and M_{solute} is the molar mass of the solute. Thus, knowing π , V and w, the molar mass of the solute can be calculated.

Thus, the molar masses of the solutes can be determined by measuring the osmotic pressure of their solutions. This method has been widely used to determine the molar masses of macromolecules, proteins, etc., which have large molar masses and limited solubility. Therefore their solutions have very low concentrations and the magnitudes of their other colligative properties are too small to measure. yet their osmotic pressures are large enough for measurements. As the osmotic pressure measurements are done at around room temperature, this method is particularly useful for determining the molar masses of biomolecules as they are generally not stable at higher temperature.

Example 7.7 : The osmotic pressure of an aqueous solution of a protein containing 0.63 g of a protein in 100 g of water at 300 K was found to be 2.60×10^{-3} atm. Calculate the molar mass of the protein. R = 0.082 L atm K⁻¹ mol⁻¹.

We know that osmotic pressure of a solution in given by the expression

$$\pi V = \frac{w}{M_{solute}} RT$$
$$M_{solute} = \frac{w}{\pi V} RT$$

or

Substituting the values, we get

Msolute =
$$\frac{(0.63g) \times (0.082 \text{ L} - \text{atm } \text{K}^{-1} \text{mol}^{-1}) \times (300 \text{ K})}{(2.60 \times 10^{-3} \text{ atm}) \times (0.100 \text{ L})}$$

$$= 61022 \text{ g mol}^{-1}$$

Thus, molar mass of the protein is 61022 g mol⁻¹.

Reverse Osmosis and Water Purification

If a pressure higher than the osmotic pressure is applied to the solution side, the direction of flow of the solvent can be reversed. As a result, the pure solvent flows out of the solution through the semipermeable membrane. This process is called **reverse osmosis.** It is of great practical application as it is used for desalination of sea water to obtain pure water.

MODULE - 3 States of matter



Notes

States of matter



		INTEXT	QUESTIONS	7.3
--	--	--------	-----------	-----

- 1. Define colligative property. List two colligative properties.
- 2. What type of liquid pairs show (i) positive deviations (ii) negative deviations.
- 3. Why is the determination of osmotic pressure a better method as compared to other colligative properties for determining the molar masses of biomolecules.

7.8 ABNORMAL COLLIGATIVE PROPERTIES

The colligative properties of the solutions depend only upon the number of solute particles present in the solution and not on their nature But sometimes while measuring colligative properties abnormal results are obtained due to the following reasons :

- (i) If the solution is very concentrated, the particles of the solute start interacting with each other. Therefore, the solution should not be concentrated.
- (ii) In case of **association** two or more solute molecules associate to form a bigger molecule. The number of effective molecules in the solution, therefore decreases. Consequently, the value of the collgative property (relative lowering of vapour pressure, elevation of boiling point, depression of freezing point, osmotic pressure) is observed to be less than that calculated on the basis of unassociated molecules. Since, the colligative property is inversely proportional to the molar mass, the molar mass of such solutes calculated on the basis of collgative property will be greater than the true molar mass of the solute.
- (iii) In case of dissociation of the solute in the solution, the number of effective solute particles increases. In such cases the value of the observed collgative property will be greater than that calculated on the basis of undissociated solute particles. The molar mass of the solute calculated from the measurement of collgative property will be lower than the true molar mass of the solute.

Van't Hoff factor

In order to account for extent of association or dissociation Van't Hoff introduced a factor 'i'.

$$i = \frac{\text{Observed colligative property}}{\text{Normal (calculated or expected) colligative property}}$$

Since the colligative property is proportional to the number of solute particles or the number of moles of solute

 $i = \frac{\text{Total number of moles of solute in the solution}}{\text{Expected (calculated) number of moles of solute}}$

CHEMISTRY

Also, since colligative properties vary inversely as the molar mass of the solute, it follows that

 $i = \frac{\text{Normal (calculated or expected) molar mass}}{\text{Observed molar mass}}$

Here the observed molar mass is the experimentally determined molar mass whereas the normal molar mass is the molar mass calculated on the basis of chemical formula of the solute. In case of association the value of van't Hoff factor, i, is less than unity while for dissociation it is greater than unity. For example, benzoic acid associates in benzene to form a dimer. The value of i is, therefore, close to 1/2. The value of <u>i</u> for aqueous NaCl is close to 2.0 because NaCl dissociates in water to form Na⁺ and Cl⁻ ions.

The inclusion of van't Hoff factor, *i*, modifies the equations for the colligative properties as follows :

$$\frac{P_{A}^{0} - P_{A}}{P_{A}^{0}} = i X_{B}$$
$$\Delta T_{b} = i K_{b} m$$
$$\Delta T_{f} = i K_{f} m$$
$$\pi V = i CRT$$

Degree of Association

Degree of association may be defined as the fraction of the total number of molecules which associate to form a bigger molecule. Let us consider the association of benzoic acid in benzene. In benzene two molecules of benzoic acid associate to form a dimer. It can be represented as

 $2C_6H_5COOH \implies (C_6H_5COOH)_2$

If *x* represents the degree of association of benzoic acid in benzene (i.e out of one molecule of benzoic acid, x molecules associate to form a dimer), then at equilibrium.

No. of moles of unassociated benzoic acid = 1 - x


No of moles of associated benzoic acid = $\frac{x}{2}$

Total number of effective moles of benzoic acid = $1 - x + \frac{x}{2} = 1 - \frac{x}{2}$

CHEMISTRY

MODULE - 3

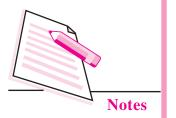
States of matter



225

MODULE - 3

States of matter



$$\underline{i} = \frac{\text{Total number of moles of solute in the solution}}{\text{Expected (calculated) number of moles of solute}} = \frac{1 - \frac{\lambda}{2}}{1}$$

Example 7.8 : Acetic acid (CH₃COOH) associates in benzene to form double molecules 1.60 g of acetic acid when dissolved in 100 g of benzene (C₆H₆) raised the boiling point by 273.35 K. Calculate the van't Hoff factor and the degree of association of benzoic acid. K_b for C₆H₆ = 2.57 K kg mol⁻¹.

Solution :

$$\Delta T_{\rm b} = i \, k_b \, m = \frac{1000 \, i \, K_b \, W_B}{W_A M_B}$$

Normal molar mass ($M_{\rm B}$) of CH₃COOH = 60 g mol⁻¹

Van't Hoff factor, *i*, is
$$= \frac{\Delta T_b \times W_A \times M_B}{1000 \times K_b \times W_B}$$
$$= \frac{0.35 \times 100 \times 60}{1000 \times 2.57 \times 1.60}$$
$$= 0.51$$

Since, acetic acid associates in benzene to form double molecules, the following equilibrium exists in the solution.

$$2CH_3COOH \implies (CH_3COOH)_2$$

If *x* represents the degree of association of the solute, then we would have (1 - x) mol of acetic acid left unassociated and x/2 moles of acetic acid at equilibrium.

Therefore, total number of particles at equilibrium = 1 - x + x/2

 $=1-\frac{x}{2}$

The total number of partiles at equilibrium equal van't Hoff factor. But van't Hoff factor (i) is equal to 0.51.

$$\therefore 1 - \frac{x}{2} = 0.51$$

or
$$\frac{x}{2} = 1 - 0.51 = 0.49$$

 $x = 0.49 \times 2 = 0.98$

Therefore, degree of association of acetic acid in benzene is 98%,.

Degree of dissociation

Degree of dissociation may be defined as the fraction of the total number of particles that dissociate, i.e., break into simpler ions. Consider a solution of KCl in water. When KCl is dissolved in water, it dissociates into K^+ and Cl^- ions.

$$KCl \implies K^+ + Cl$$

let x be the degree of dissociation of KCl, then at equilibrium, number of moles of undissociated KCl = 1 - x

According to the dissociation of KCl shown above, when $x \mod of KCl$ dissociates, $x \mod of K^+ \mod x \mod of Cl^- \mod x \mod x$

Thus, the total number of moles in the solution after dissociation

$$= 1 - x + x + x = 1 + x$$

Hence,

 $i = \frac{\text{Total number of moles of solute in the solution}}{\text{Expected (calculated) number of moles of solute}} = \frac{1+x}{1}$

Example 7.9 : A 0.5 percent aqueous solution of potassium chloride was found to freeze at 272.76 K. Calculate the van't Hoff factor and the degree of dissociation of the solute at this concentration. (K_e for $H_2O = 1.86$ K kg mol⁻¹).


Solution : Normal molecular weight of KCl = 39 + 35.5 = 74.5 g mol⁻¹

$$\label{eq:observed} Observed molecular weight, M_{_B} = \ \frac{1000 \times W_B \times K_f}{\Delta T_f \times W_A}$$

$$= \frac{1000 \times 0.5 \text{g} \times 1.86 \text{ K kg mol}^{-1}}{(0.24 \text{ K}) \times 100 \text{ g}}$$
$$= 38.75 \text{ g mol}^{-1}$$
van't Hoff factor (i) = $\frac{\text{Normal molecular weight}}{\text{Observed molecular weight}}$
$$= \frac{74.5 \text{ g mol}^{-1}}{38.75 \text{ g mol}^{-1}} = 1.92$$

MODULE - 3

States of matter



MODULE - 3

States of matter



Potassium chloride in aqueous solution dissociates as follow.

 $KCl \implies K^+ + Cl^-$

Let *x* be the degree of dissociation of KCl. Thus at equilibrium,

No. of moles of KCl left undissociated = (1 - x) mol

No. of moles of $K^+ = x \mod x$

No. of moles of $Cl^- = x \mod x$

Total number of moles at equilibrium = 1 - x + x + x = 1 + x

Van't Hoff factor =
$$\frac{1+x}{1}$$
 =

= 1.92

or

...

 \therefore Degree of dissociation of KCl = 92%

WHAT YOU HAVE LEARNT

- Solution is a homogeneous mixture of two or more substances.
- Solvent is that component of a solution that has the same physical state as the solution itself.

x = 1.92 - 1 = 0.92

- Solute is the substance that is dissolved in a solvent to form a solution.
- Molarity is expressed as the number of moles of solute per litre of solution.
- •. Molality is expressed as the number of moles of solute per kilogram of solvent.
- Normality is a concentration unit which tells the number of gram equivalents of solute per litre of solution.
- Mole fraction is the ratio of the number of moles of one component to the total number of moles in the solution.
- Solutions can be solid, liquid or gaseous.
- Henry's law states that mass or mole fraction of a gas dissolved in a solvent is • directly proportional to the partial pressure of the gas.
- Raoult's law states that for a solution of volatile liquids, the partial pressure of each liquid in the solution is directly proportional to its mole fraction.
- A solution which obeys Raoult's law over the entire range of concentration at all temperatures is called an ideal solution.

- The relative lowering of vapour pressure for a solution is equal to the mole fraction of the solute, when only the solvent is volatile.
- Those properties of dilute solutions which depend only on the number of particles of solute and not on their nature are known as colligative properties.
- Molal elevation constant is the elevation in boiling point when one mole of solute is dissolved in one kilogram of the solvent.
- Boiling point of a liquid is the temperatures at which the vapour pressure of the liquid becomes equal to the atmospheric pressure.
- Freezing point is the temperature at which the solid and the liquid forms of the substance have the same vapour pressure.
- Abnormal result are obtained when the solute associates or dissociates in the solution.
- Van't Hoff factor is defined as the ratio of normal molar mass to experimentally determined molar mass.

TERMINAL EXERCISE

- 1. What do you understand by ideal and non-ideal solutions?
- 2. Define freezing point and boiling point.
- 3. Derive the relationship $\Delta T_{b} = K_{b} m$
- 4. A solution containing 7 g of a non-volatile solute in 250 g of water boils at 373.26 K. Find the molecular mass of the solute.
- 5. 2 g of a substance dissolved in 40 g of water produced a depression of 274.5 K in the freezing point of water. Calculate the molecular mass of the substance. The molal depression constant for water is 274.85 K per molal.
- 6. Calculate the mole fraction of the solute in a solution obtained by dissolving 10 g of urea (mol wt 60) in 100 g of water.
- 7. A solution containing 8.6 g of urea (molar mass = 60 per dm³) was found to be isotonic with a 5 per cent solution of an organic non-valatile solute. Calculate the molar mass of the non-valatile solute.
- 2 g of benzoic acid (C₆H₅COOH) dissolved in 25 g of benzene shows a depression in freezing point equal to 1.62 K. Molar depression constant for benzene in 4.9 K kg mol⁻¹. What is the percentage association of C₆H₅COOH if it forms double molecules in solution.

MODULE - 3

States of matter



States of matter



- **Solutions**
- 9. The freezing point depression of 5.0×10^{-3} M solution of Na₂SO₄ in water was found to be 0.0265°C. Calculate the degree of dissociation of the salt at this concentration. (K_f for H₂O is 1.86 K kg mol⁻¹)



7.1

- Molarity, Molality, Normality, Mole fraction, Mass percentage. Molarity is the number of moles of solute dissolved per litre of the solution.
- 2. Molality is the number of moles of solute dissolved per kg of solvent. Normality is the number of gram equivalents of solute dissolved per litre of solution.

7.2

- 1. For a solution of volatile liquids the partial vapour pressure of each liquid is proportional to its mole fraction.
- 2. The mass of a gas dissovled in a solvent is directly proportional to its partial pressure. Pressure should not be too high Temperature should not be too low. The gas should not associate or dissociate.

7.3

- 1. Properties that depend upon the number of particles of solute and not on the nature of solute. e.g. Elavation of boiling point, depression of fruzing point.
- 2. For which A–B molecular interactions are:
 - (i) weaker than A–A and B–B interactions.
 - (ii) stronger than A-A and B-B interactions.
- 3. At low concentration the magnitude of osmotic pressure is large enough for measurement.

States of Matter



You are familiar with solutions. They play an important role in our life. A large number of substances such as milk, butter, cheese, cream, coloured gems, boot polish, rubber, ink also play an important role in our daily life. They are mixtures of special type. They are colloidal solutions. The term colloid has been derived from two terms, namely colla and oids. 'Kolla' means glue and 'Oids' means like i.e. glue-like. The size of the particles in colloidal solutions is bigger than the size of particles present in solutions of sugar or salt in water but smaller than the size of particles in suspensions. In this lesson you will learn about the methods of preparation, properties and applications of colloidal solutions.

COLLOIDS



OBJECTIVES

After reading this lesson you will be able to:

- explain the difference between true solution, colloidal solution and suspension;
- identify phases of colloidal solution;
- classify colloidal solutions;
- describe methods of preparation of colloids;
- explain some properties of colloidal solutions;
- explain Hardy Schultz Rule;
- recognise the difference between gel and emulsion;
- cite examples of the application of colloids in daily life; and
- define nano materials and list some of their properties.

8.1 DISTINCTION BETWEEN A TRUE SOLUTION, COLLOIDAL SOLUTION AND SUSPENSION

You may recall that solution of sugar in water is homogeneous but milk is not. When you closely look at milk you can see oil droplets floating in it. Thus, although it appears to be homogenous it is actually heterogenous in nature. The nature of

CHEMISTRY

States of Matter



the solution formed depends upon the size of the solute particles. If the size of the solute particles is less than 1 nm it will form *true solution* but when the size is between 1 to 100 nm then it will form colloidal solution. When the size of solute particles is greater than 100 nm it will form a suspension. Therefore we may conclude that colloidal solution is an intermediate state between true solution and suspension (Table 8.1).

S.No.	Name of Property	True Solution	Colloids Solution	Suspension
1.	Size	Size of particles is less than 1 nm	Size of particles is between 1nm and 100 nm.	Size of particles is greater than 100 nm.
2.	Filterability	Pass through ordinary filter paper and also through animal membrane.	Pass through ordinary filter paper but not through animal membrane.	Do not pass through filter paper or animal membrane.
3.	Settling	Particles do not settle down on keeping	Particles do not settle down on their own but can be made to settle down by centrifugation.	Particles settle down on their own under gravity.
4.	Visibility	Particles are invisible to the naked eye as well as under a microscope.	Particles are invisible to the naked eye but their scattering effect can be observed with the help of a microscope.	Particles are visible to the naked eye.
5.	Separation	The solute and solvent cannot be separated by ordinary filteration or by ultra filteration.	The solute and solvent cannot be separated by ordinary filteration but can be separated by ultra-filteration.	The solute and solvent can be separated by ordinary filteration.
6.	Diffusion	Diffuse quickly	Diffuse slowly	Do not diffuse

Table 8.1: Some important properties of true solutions, colloids and suspensions

8.2 PHASES OF COLLOIDS SOLUTION

Colloids solutions are heterogenous in nature and always consist of at least two phases : the **dispersed phase** and the **dispersion medium**.

• **Dispersed Phase :** It is the substance present in small proportion and consists of particles of colloids size (1 to 100 nm).

Solutions

• **Dispersion Medium :** It is the medium in which the colloids particles are dispersed. For example, in a colloidal solution of sulphur in water, sulphur particles constitute the 'dispersed phase' and water is the 'dispersion medium'.

Each of the two phases namely, dispersed phase and dispersion medium can be solid, liquid or gas. Thus, different types of colloidal solutions are possible depending upon the physical state of the two phases. Different types of colloidal solutions and their examples are shown in Table 8.2. You should note that gases cannot form a colloidal solution between themselves, because they form homogenous mixtures.

S.No.	Dispersed Phase	Dispersion Medium	Type of Colloidal Solution	Examples
1.	Solid	Solid	Solid sol.	Gemstones,
2.	Solid	Liquid	Sol	Paints, muddy water, gold sol, starch sol, arsenious sulphide sol.
3.	Solid	Gas	Aerosol of solids	Smoke, dust in air
4.	Liquid	Solid	Gel	Jellies, Cheese
5.	Liquid	Liquid	Emulsion	Milk, Cream
6.	Liquid	Gas	Aerosol	Mist, fog, cloud
7.	Gas	Solid	Solid foam	Foam rubber, pumice stone
8.	Gas	Liquid	Foam	Froth, whipped cream

Table 8.2 : Types of Colloidal Solutions

Out of the various types of colloidal solutions listed above, the most common are **sols** (solid in liquid type), **gels** (liquid in solid type) and **emulsions** (liquid in liquid type). If the dispersion medium is water then the 'sol' is called a **hydrosol**; and if the dispersion medium is alcohol then the 'sol' is called an **alcosol**.



INTEXT QUESTIONS 8.1

- 1. Classify the following into suspension, colloidal solution and true solution. milk, sugar in water, clay in water, blood, boot polish, sand in water, face cream, jelly, foam.
- 2. Give one example each of
 - (a) Sol (b) Gel (c) Aerosol (d) Emulsion
- 3. What is the difference between an alcosol and hydrosol?
- 4. How does colloidal solution differ from true solution.

CHEMISTRY

States of Matter



Notes

States of Matter



8.3 CLASSIFICATION OF COLLOIDS

Colloidal solutions can be classified in different ways :

- (a) on the basis of interaction between the phases.
- (b) on the basis of molecular size.

8.3.1 Classification Based Upon Interaction

Depending upon the interaction between dispersed phase and the dispersion medium colloidal solutions have been classified into two categories.

(a) Lyophilic colloids : The word 'Lyophilic' means solvent lover. Lyophilic colloidal solutions are those in which the dispersed phase have a great affinity (or love) for the dispersion medium. Substances like gum, gelatine, starch etc when mixed with suitable dispersion medium, directly pass into colloidal state and form colloidal solution. Therefore, such solutions are easily formed simply by bringing dispersed phase and dispersion medium in direct contact with each other. However, these colloidal solutions have an important property i.e. they are reversible in nature. This means that once lyophilic colloidal solution has been formed then dispersed phase and dispersion medium can be separated easily. Once separated these can again be formed by remixing the two phases. These sols are quite stable.

If water is used as dispersion medium then it is termed as hydrophilic colloid.

(b) Lyophobic Colloids : The word 'Lyophobic' means solvent hating. Lyophobic colloidal solutions are those in which the dispersed phase has no affinity for the dispersion medium. Metals like Au, Ag and their hydroxides or sulphides etc., when simply mixed with dispersion medium do not pass directly into colloidal state. These sols have to be prepared by special methods. These sols can be readily precipitated and once precipitated they have little tendency to go back into the colloidal state. Thus these sols are irreversible in nature. Also they are not very stable and require a stabilizing agent to remain in the colloidal form. In case water is used as dispersion medium it is called as hydrophobic sol.

8.3.2 Classification Based on Molecular Size

Depending upon the molecular size the colloids have been classified as

(a) Macromolecular colloids – In this type of colloids the size of the particles of the dispersed phase are big enough to fall in the colloidal dimension as discussed earlier (i.e. 1–100 nm)

Examples of naturally occurring macromolecular colloids are starch, cellulose, proteins etc.

- (b) Multi molecular colloids Here individually the atoms are not of colloidal size but they aggregate to join together forming a molecule of colloidal dimension. For example sulphur sol contains aggregates of S₈ molecules which fall in colloidal dimension.
- (c) Associated colloids These are substances which behave as normal electrolyte at low concentration but get associated at higher concentration to form miscelle and behave as colloidal solution. Soap is an example. Soap is sodium salt of long chain fatty acid R COONa. When put in water, soap forms RCOO- and Na⁺. These RCOO- ions associate themselves around dirt particles as shown below forming a miscelle (Fig. 8.1).

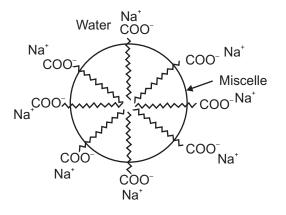


Fig.8.1 : Aggregation of RCOO⁻ ions to form a micelle.

8.4 PREPARATION OF COLLOIDAL SOLUTIONS

As discussed earlier, the lyophilic sols can be prepared directly by mixing the dispersed phase with the dispersion medium. For example, colloidal solutions of starch, gelatin, gum etc. are prepared by simply dissolving these substances in hot water. Similarly, a colloidal sol of cellulose nitrate is obtained by dissolving it in alcohol. The resulting solution is called collodion.

However, lyophobic colloids cannot be prepared by direct method.

Hence two types of methods are used for preparing lyophobic colloids. These are:

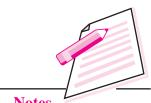
- (i) Physical methods
- (ii) Chemical methods

(i) Physical methods


These methods are employed for obtaining colloidal solutions of metals like gold, silver, platinum etc. (Fig. 8.2)

States of Matter

MODULE - 3



Notes



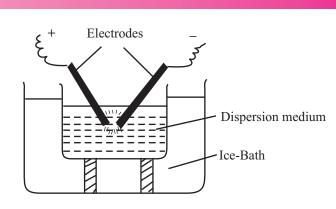


Fig. 8.2 : Preparation of colloidal solution by Bredig's Arc Method

An electric arc is struck between the two metallic electrodes placed in a container of water. The intense heat of the arc converts the metal into vapours, which are condensed immediately in the cold water bath. This results in the formation of particles of colloidal size. We call it as metal sol. e.g. gold sol.

Peptisation : Peptisation is the process of converting a freshly prepared precipitate into colloidal form by the addition of a suitable electrolyte. The electrolyte is called peptising agent. For example when ferric chloride is added to a precipitate of ferric hydroxide, ferric hydroxide gets converted into reddish brown coloured colloidal solution. This is due to preferential adsorption of cations of the electrolyte by the precipitate. When FeCl₃ is added to Fe(OH)₃, Fe³⁺ ions from FeCl₃ are adsorbed by Fe(OH)₃ particles. Thus the Fe(OH)₃ particles acquire + ve charge and they start repelling each other forming a colloidal solution.

(ii) Chemical Methods : By oxidation

Sulphur sol is obtained by bubbling H_2S gas through the solution of an oxidizing agent like HNO_3 or Br_2 water, etc. according to the following equation :

 $\mathrm{Br}_2 + \mathrm{H}_2\mathrm{S} \rightarrow \mathrm{S} + 2 \mathrm{HBr}$ 2 HNO₃ + H₂S \rightarrow 2 H₂O + 2 NO₂ + S

Fe(OH)₃ sol, As₂ S₃ sol can also be prepared by chemical methods.

8.5 PURIFICATION OF COLLOIDAL SOLUTION

When a colloidal solution is prepared it contains certain impurities. These impurities are mainly electrolytic in nature and they tend to destabilise the colloidal solutions. Therefore colloidal solutions are purified by the following methods:

(i) Dialysis

(ii) Electrodialysis

Dialysis : The process of dialysis is based on the fact that colloidal particles cannot pass through parchment or cellophane membrane while the ions of the

Solutions

electrolyte can. The colloidal solution is taken in a bag of cellophane which is suspended in a tub full of fresh water. The impurities diffuse out leaving pure coloidal solution in the bag (Fig. 8.3). This process of separating the particles of colloids from impurities by means of diffusion through a suitable membrane is called *dialysis*.

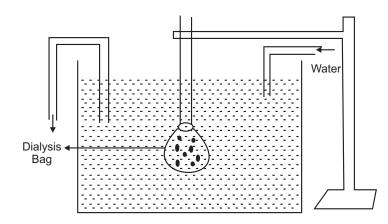


Fig. 8.3 : A dialyser

Electrodialysis : The dialysis process is slow and to speed up its rate, it is carried out in the presence of an electrical field. When the electric field is applied through the electrodes, the ions of the electrolyte present as impurity diffuse towards oppositely charged electrodes at a fast rate. The dialysis carried out in the presence of electric field is known as electrodialysis (Fig. 8.4).

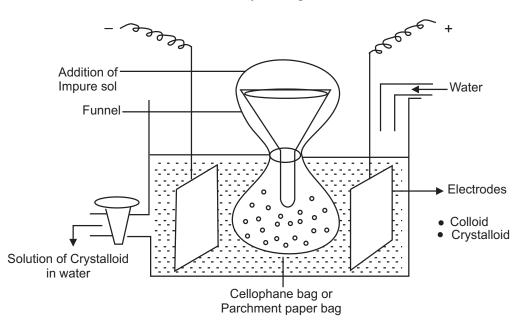


Fig. 8.4 : Electrodialysis

MODULE - 3

States of Matter



237





The most important use of dialysis is the purification of blood in the artificial kidney machine. The dialysis membrane allows the small particles (ions etc.) to pass through, whereas large size particles like haemoglobin do not pass through the membrane.

INTEXT QUESTIONS 8.2

- 1. Name two colloids that can be prepared by Bredig's Arc method.
- 2. Name two colloids that can be prepared by chemical methods.
- 3. Differentiate between (a) Lyophilic and Lyophobic sol. (b) macromolecular and multimolecular colloids.
- 4. Explain the formation of miscelle.

8.6 PROPERTIES OF COLLOIDS

The properties of colloids are discussed below :

- a) Heterogeneous character : Colloidal particles remain within their own boundary surfaces which separates them from the dispersion medium. So a colloidal system is a heterogeneous mixture of two phases. The two phases are dispersed phase and dispersion medium.
- **b) Brownian movement :** It is also termed as Brownian motion and is named after its discoverer Robert Brown (a Botanist.)

Brownian Motion is the zig-zag movement of colloidal particles in continuous and random manner (Fig. 8.5). Brownian motion arises because of the impact of the molecules of the dispersion medium on the particles of dispersed phase. The forces are unequal in different directions. Hence it causes the particles to move in a zig-zag way.

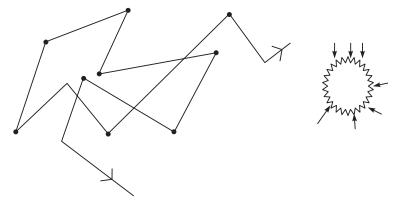
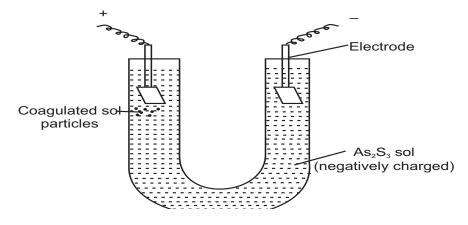


Fig. 8.5 : Brownian Movement

c) **Tyndall Effect :** Tyndall in 1869, observed that if a strong beam of light is passed through a colloidal solution then the path of light is illuminated. This phenomenon is called Tyndall Effect. This phenomenon is due to scattering of light by colloidal particles (fig.8.6). The same effect is noticed when a beam of light enters a dark room through a slit and becomes visible. This happens due to the scattering of light by particles of dust in the air.





d) **Electrical Properties :** The colloidal particles are electrically charged and carry the same type of charge, either negative or positive. The dispersion medium has an equal and opposite charge. The colloidal particles therefore repel each other and do not cluster together to settle down. For example, arsenious sulphide sol, gold sol, silver sol, etc. contain negatively charged colloidal particles whereas ferric hydroxide, aluminium hydroxide etc. contain positively charged colloidal particles. Origin of charge on colloidal particles is due to:

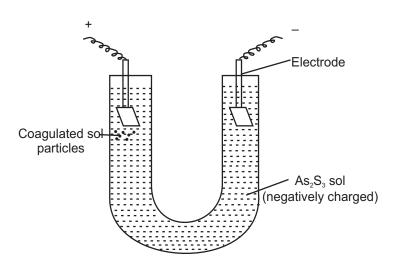


Fig. 8.7 : *A set up for Electrophoresis*

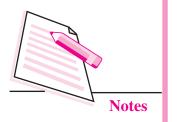
MODULE - 3

States of Matter





States of Matter



- (a) Preferential adsorption of cations or anions by colloidal particles.
- (b) Miscelles carry a charge on them due to dissociation.
- (c) During the formation of colloids especially by Bredig arc method, colloidal particles capture electrons and get charged. The existence of charge on a colloidal particle is shown by a process called **electrophoresis**.

Electrophoresis is a process which involves the movement of colloidal particles either towards cathode or anode under the influence of electrical field. The apparatns used is as shown in Fig 8.7.

8.7 COAGULATION OR PRECIPITATION

The stability of the lyophobic sols is due to the presence of charge on colloidal particles. If, somehow, the charge is removed, the particles will come nearer to each other to form aggregates (or coagulate) and settle down under the force of gravity.

The process of settling of colloidal particles is called coagulation or precipitation of the sol.

The coagulation of the lyophobic sols can be carried out in the following ways:

- (i) *By electrophoresis*: The colloidal particles move towards oppositely charged electrodes, get discharged and precipitated.
- (ii) By mixing two oppositely charged sols: Oppositely charged sols when mixed in almost equal proportions, neutralise their charges and get partially or completely precipitated. Mixing of hydrated ferric oxide (+ve sol) and arsenious sulphide (-ve sol) bring them in the precipitated forms. This type of coagulation is called mutual coagulation.
- (iii) *By boiling*: When a sol is boiled, the adsorbed layer is disturbed due to increased collisions with the molecules of dispersion medium. This reduces the charge on the particles and ultimately lead to settling down in the form of a precipitate.
- (iv) *By addition of electrolytes*: When excess of an electrolyte is added, the colloidal particles are precipitated. The reason is that colloids interact with ions carrying charge opposite to that present on themselves. This causes neutralisation leading to their coagulation.

The ion responsible for neutralisation of charge on the particles is called the coagulating ion. A negative ion causes the precipitation of positively charged sol and vice versa. It has been observed that, generally, the greater the valence of the flocculating ion added, the greater is its power to cause precipitation.

This is known as **Hardy-Schulze rule**. In the coagulation of a negative sol, the flocculating power is in the order:

Al³⁺>Ba²⁺>Na⁺

Similarly, in the coagulation of a positive sol, the flocculating power is in the order:

 $[Fe(CN)6]^{4-} > PO4^{3-} > SO4^{2-} > Cl^{-}$

The minimum concentration of an electrolyte in millimoles per litre required to cause precipitation of a sol in two hours is called coagulating value. The smaller the quantity needed, the higher will be the coagulating power of an ion.

8.7.1 Coagulation of lyophilic sols

There are mainly two factors which are responsible for the stability of lyophilic sols. These factors are the charge and solvation of the colloidal particles. When these two factors are removed, a lyophilic sol can be coagulated. This is done (i) by adding an electrolyte and (ii) by adding a suitable solvent. When solvents such as alcohol and acetone are added to hydrophilic sols, the dehydration of dispersed phase occurs. Under this condition, a small quantity of electrolyte can bring about coagulation.

Protection of colloids

Lyophilic sols are more stable than lyophobic sols. This is due to the fact that lyophilic colloids are extensively solvated, i.e., colloidal particles are covered by a sheath of the liquid in which they are dispersed.

Lyophilic colloids have a unique property of protecting lyophobic colloids. When a lyophilic sol is added to the lyophobic sol, the lyophilic particles form a layer around lyophobic particles and thus protect the latter from electrolytes. Lyophilic colloids used for this purpose are called protective colloids.

8.8 APPLICATIONS OF COLLOIDAL SOLUTIONS

Colloids play a very important role in our daily life. Some of these applications are discussed below:

(i) Sewage disposal : Colloidal particles of dirt, etc. carry electric charge. When sewage is allowed to pass through metallic plates kept at a high potential,


CHEMISTRY

MODULE - 3

States of Matter



Notes



the colloidal particles move to the oppositely charged electrode and get precipitated there. Hence sewage water is purified.

(ii) **Purification of Water in Wells :** When alum is added to muddy water, the negatively charged particles of the colloid are neutralized by Al³⁺ ions. Hence the mud particles settle down and the water can be filtered and used.

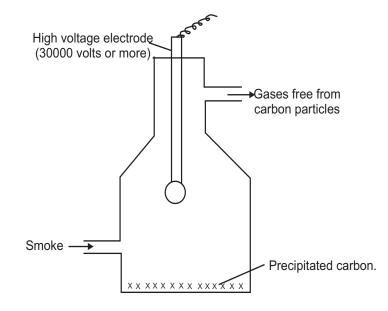


Fig.8.8 : Cottrell smoke precipitator

(iii) Smoke Precipitation : Smoke particles are actually electrically charged colloidal particles of carbon in air. Precipitation of this carbon is done in a Cottrell's Precipitator. Smoke from chimneys is allowed to pass through a chamber having a number of metallic plates connected to a source of high potential as shown in Fig. 8.8. Charged particles of smoke get attracted to the oppositively charged electrode and get precipitated and hot purified air passes out.

Other applications in day to day life are :

- (i) **Photography :** A colloidal solution of silver bromide in gelatin is applied on glass plates or celluloid films to form photo-senstive plates in photography.
- (ii) Clotting of Blood : Blood is a colloidal solution and is negatively charged. On applying a solution of FeCl_3 bleeding stops and clotting of the colloidal particles of blood takes place.
- (iii) **Rubber Plating :** Latex is a colloidal solution of negatively charged rubber particles. The object to be rubber plated is made the anode in the rubber plating bath. The negatively charged rubber particles move towards the anode and get deposited on it.

(iv) Blue Colour of Sky : Have you ever wondered why is the sky blue? It is because the colloidal dust particles floating about in the sky scatter blue light, that makes the sky appear blue. In the absence of these colloidal particles the sky would have appeared dark throughout.

8.8 EMULSION AND GEL

Emulsions are colloidal solutions in which both the dispersed phase and dispersion medium are liquids. However, the two liquids are immiscible, as miscible liquids will form true solution.

Emulsion are of two kinds :

- (a) *Oil-in-water emulsion :* Here the dispersed phase is oil while the dispersion medium is water. Milk is an example of this kind as in milk liquid fats are dispersed in water. Vanishing cream is another example.
- (b) Water-in-oil emulsion : Here dispersed phase is water and dispersion medium is oil. Butter, cod- liver oil, cold creams are examples of this type.

The liquids forming emulsion i.e. oil and water will separate out on keeping as they are immiscible. Therefore an emulsifying agent or emulsifier is added to stabilise the emulsion. Soap is a common *emulsifier*. The preparation of emulsion in the presence of an emulsifier is called emulsification.

How does an emulsifier work? It is believed that an emulsifier gets concentrated at the interface between oil and water i.e. the surface at which oil and water come in contact with each other. It acts as a binder between oil and water.

Applications of Emulsions - Emulsions play very important role in our daily life. Some of the common applications are given below :

- 1. The cleansing action of soap and synthetic detergents for washing clothes, bathing etc is based upon the formation of oil in water type emulsion.
- 2. Milk is an emulsion of fat in water. Milk cream and butter are also emulsions.
- 3. Various cold creams, vanishing creams, body lotions etc. are all emulsions.
- 4. Various oily drugs such as cod liver oil are administered in the form of emulsion for their better and faster absorption. Some ointments are also in the form of emulsions.
- 5. The digestion of fats in the intestine occurs by the process of emulsification.
- 6. Emulsions are used for concentrating the sulphide ores by froth flotation process. Finely powdered ore is treated with an oil emulsion and the mixture is vigorously agitated by compressed air when the ore particles are carried to the surface and removed.

MODULE - 3

States of Matter



States of Matter

MODULE - 3



Gels - Gels are the type of colloids in which the dispersed phase is a liquid and the dispersion medium is a solid. Cheese, jelly, boot polish are common examples of gel. Most of the commonly used gels are hydrophilic colloidal solution in which a dilute solution, under suitable conditions set as elastic semi solid masses. For example 5% aqueous solution of gelatin in water on cooling forms the jelly block.

Gels may shrink on keeping by loosing some of the liquid held by them. This is known as **syneresis** or resetting on standing.

Gels are divided in two categories elastic gels and non elastic gels. Elastic gels are reversible. When partly dehydrated on loosing water, they change back into the original form on addition of water. The non elastic gels are not reversible.

Gels are useful in many ways. Silica, cheese, jelly, boot polish, curd are commonly used gels. Solidified alcohol fuel is a gel of alcohol in calcium acetate.

In recent past nano materials have attracted enormous interest because of their potential for wide ranging applications in number of fields like medicine, electronics and various industries. They can be metals, ceramics, polymeric materials or composite materials.

A material containing particles with dimension in the size range 1 nm - 100 nm in atleast one direction is termed as **nano material.** One nanometre is 10^{-9} m which is extremely small in size. It is about the size of three to five atoms lined up in a row.

Nano materials have been produced and in use for hundreds of years. The beautiful ruby red colour of some types of glass is due to the presence of nano particles of gold in it. The decorative lusture found on some articles of medieval pottery is due to nano particles of some metals in the glaze.

Nano materials fall in two categories (i)fullerenes and (ii) inorganic nano materials.

(i) Fullerenes

Fullerenes are allotropes of carbon which are hollow carbon spheres consisting of large number of carbon atoms bonded chemically like C_{60} .

(ii) Inorganic nano particles

Inorganic nano particles are made of metals, semiconductors or oxides with peculiar electrical, mechanical, optical or chemical properties.

Properties

Nanomaterials are available in great variety and the range of their properties and possible applications is enormous.

- (i) They are used for making miniature batteries, super absorbents, extremely tiny electronic devices, parts of automobiles and as packaging films.
- (ii) Nanocapsules and nanodevices present new possibilities for drug delivery, gene therapy, and medical diagnostics.
- (iii) Nanocomposites are obtained by mixing a small quantity of nano material to polymers. For example, adding such small amounts as 2% by volume of silicate nanoparticles to a polyimide resin increases the latter's strength by 100%. Addition of nanoparticles not only improves the mechanical properties, but has also been shown to improve thermal stability.
- (iv) Nano materials generally have high plasticity.
- (v) Due to their large surface, nanoparticles made of transition element oxides exhibit catalytic properties
- (vi) Magnetic nanoparticles show super paramagnetism and have lead to the discovery of a new class of permanent magnetic materials.

WHAT YOU HAVE LEARNT

- Size of the particles in the colloidal state is intermediate between that of suspension and true solution.
- There are eight different types of colloidal systems.
- Sols are classified on the basis of (a) interaction between dispersed phase and dispersion medium (b) molecular size of dispersed phase.
- Colloidal solutions are prepared by physical and chemical methods.
- The zig zag motion of colloidal particles is called Brownian motion.
- Colloidal size particles scatter light and so the path of light becomes visible in a semi darkened room due to dust particles.
- Colloidal particles may carry electric charge.
- A colloidal dispersion of a liquid in another liquid is called an emulsion.
- A colloidal solution of a liquid dispersed in a solid medium is called a gel.
- Colloids are extremely useful to mankind both in daily life and in industry.
- Nano materials contain particles with dimension of 1–100 mm in atleast in one direction. They have special properties and find many applications.

MODULE - 3

States of Matter



States of Matter

MODULE - 3



3.



- List three differences between a true solution and a colloidal solution. 1.
- 2. Describe one method of preparation of
 - (a) a lyophilic colloid (b) a lyophobic colloid
 - What are associated colloids?
- 4. What is Brownian motion? How does it originate?
- 5. Why bleeding from a fresh cut stops on applying alum?
- 6. Two beakers A and B contain ferric hydroxide sol and NaCl solution respectively. When a beam of light is allowed to converge on them, (in a darkened room), beam of light is visible in beaker A but not in breaker B. Give the reason. What is this effect called?
- 7. Define the following terms and give two examples of each
 - (ii) Sol (i) Gel
- 8. Describe two important applications of colloidal solutions.
- 9. Give two examples of emulsions used in daily life.
- 10. Explain the role of emulsifier in an emulsion?
- 11. What are nano materials? Give their three applications.

ANSWERS TO THE INTEXT QUESTIONS

8.1

1.	Suspension	_	Clay in water, Sand in water
	Colloidal	_	Milk, Blood, Boot polish, Face Cream, Jelly, Foam.
	True Solution	_	Sugar in water
2.	Sol	_	Starch in water
	Gel	_	Silica gel
	Aerosol	_	Fog
	Emulsion	_	Milk
3.	Alcosol	_	When alcohol is the dispersion medium.
	Hydrosol	_	When water is the dispersion medium.

Solutions

- 4. True solution
 - 1. Size of solute in less than 1 nm.
 - 2. Form transparent solution and allows light to pass through them.

8.2

- 1. Gold sol, Platinum sol
- 2. As_2S_3 , $Fe(OH)_3$ (Arsenious sulphide sol, ferric hydroxide sol)
- 3. (a) **Lyophilic sol :**
 - 1. easy to prepare
 - 2. affinity between dispersed phase and dispersion medium.
 - 3. Reversible

Lyophobic

- 1. special method used for preparation
- 2. No affinity between the two phases.
- 3. Not reversible
- (b) **Macromolecular** The size of the colloidal particles large enough to fall in the colloidal dimensions.

Multimolecular – Individually the particles are not of colloidal dimensions but they aggregate to join together to form molecules of colloidal size.

4. Refer to section 8.3.2 (c)

- 1. Particle size (1–100) nm.
- 2. Path of light becomes visible.





MODULE - 3

States of Matter

MODULE - IV CHEMICAL ENERGETICS

- 09. Chemical Thermodynamics
- 10. Spontaneity of Chemical Reactions

9

MODULE - 4

Chemical Energetics

Notes

CHEMICAL THERMODYNAMICS

When a chemical reaction occurs, it is accompanied by an energy change which may take any of several different forms. For example, the energy change involved in the combustion of fuels like kerosene, coal, wood, natural gas, etc., takes the form of heat and light. Electrical energy is obtained from chemical reactions in batteries. The formation of glucose, $C_6H_{12}O_6$ by the process of photosynthesis requires the absorption of light energy from the sun. Thus, we see that the energy change that accompanies a chemical reaction can take different forms. In this lesson, you shall study the reactions in which heat is either evolved or absorbed.



After reading this lesson, you will be able to:

- define the commonly used terms in thermodynamics;
- differentiate between exothermic and endothermic reactions;
- explain the first law of thermodynamics;
- explain internal energy;
- define enthalpy and enthalpy change;
- state the relationship between enthalpy change and internal energy change;
- define enthalpies of formation, combustion, neutralisation, atomisation, transition, solution and ionisation;
- state the relationship between enthalpy of reaction and enthalpies of formation of reactants and products;

Chemical Energetics



- solve numerical problems based on the enthalpy changes;
- state Lavoisier-Laplace law and Hess's law;
- calculate enthalpy of a reaction using Hess's law;
- define bond enthalpy and bond dissociation enthalpy and
- calculate enthalpy of a reaction using bond enthalpy data.

9.1 SOME COMMONLY USED TERMS

In this lesson you would come across some frequently used terms. Let us understand the meaning of these terms first.

9.1.1 System and Surrounding

If we are studying the reaction of two substances A and B kept in a beaker, the reaction mixture of A and B is a system and the beaker and the room where it is kept are surroundings as shown in figure 9.1

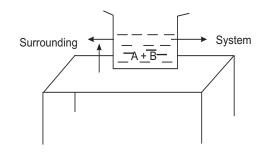


Fig 9.1 : System and surroundings

System is the part of the physical universe which is under study, while the rest of the universe is surroundings.

You know that hot tea/milk (let us call it a system) kept in a stoppered thermos flask remains hot for a couple of hours. If this flask is made of perfect insulating material, then there would be no exchange of matter or energy between the system and the surroundings. We call such a system an *isolated system*.

Isolated system is a system which can exchange neither matter nor energy with the surroundings.

If we keep hot tea/milk in a stoppered stainless steel flask, it will not remain hot after some time. Here energy is lost to the surroundings through the steel walls, but due to stopper, the matter will not be lost. We call this system a *closed system*.

Closed system is a system which can exchange energy but not matter with the surroundings.

If we keep stainless steel flask or thermos flask open, some matter will also be lost due to evaporation along with energy. We call such a system an open system. Plants, animals, human beings are all examples of open systems, because they continuously exchange matter (food, etc) and energy with the surroundings.

Open system is a system which can exchange both energy and matter with surroundings.

9.1.2. State of a System

We describe the state of a system by its measurable properties. For example, we can describe the state of a gas by specifying its pressure, volume, temperature etc. These variable properties are called state variables or state functions. Their values depend only on the initial and final state of the system and not on the path taken by the system during the change. When the state of a system changes, the change depends only on the initial and the final state of the system (Fig 9.2).

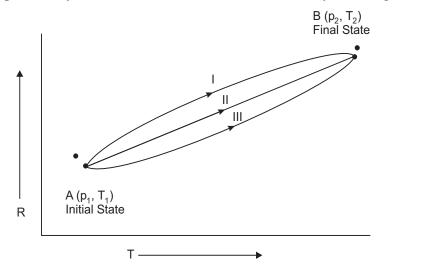


Fig. 9.2 : Change of state from initial state to final state through three paths I, II and III. The difference $p_2 - p_1$ and $T_2 - T_1$ are independent of the path since pressure and temperature are state functions.

State functions are those functions which depend only on the state of the system.

Change in state of a system is defined by giving the initial and the final state of the system. We can understand it by considering another example. We travel from one point to another. The distance travelled depends on the path or the route we take. But the separation between these two points on the earth is fixed. Thus, separation is a state function, but not the distance travelled.

9.1.3 Properties of a System

As stated earlier, the measurable properties of a system are called state variables. They may be further divided into two main types.



Chemical Energetics



Chemical Energetics

MODULE - 4

Notes

- (i) **Extensive property** (variable) is one whose value depends upon the size of the system. For example, volume, weight, heat, etc.
- (ii) **Intensive property** (variable) is one whose value is independent of the size of the system. For example, temperature, pressure, refractive index, viscosity, density, surface tension, etc.

You may note that an extensive property can become an intensive property by specifying a unit amount of the substance concerned. For example, mass and volume are extensive properties, but density (mass per unit volume) and specific volume (volume per unit mass) are intensive properties.

9.1.4 Types of Processes

Let us first understand what do we mean by a process. Suppose we want to raise the temperature of the system. We may do it by *heating* it. Here, heating is the process.

The method of bringing about a change in state is called process.

Processes could be of different types. The different types of processes are explained below.

(i) **Isothermal process**: Ice melts at 273 K and 1 atm pressure. The temperature does not change as long as the process of melting goes on. Such processes are examples of isothermal process. We can define *isothermal process* as followes.

When the temperature of the system remains constant during various operations, then the process is said to be isothermal. This is attained either by removing heat from the system or by supplying heat to the system.

(ii) Adiabatic Process: If an acid is mixed with a base in a closed thermos flask, the heat evolved is retained by the system. Such processes are known as adiabatic processes because the thermos flask does not allow exchange of heat between the system and the surroundings. Adiabatic process can be defined as follows:

In an adiabatic process there is no exchange of heat between the system and the surroundings. Thus, in adiabatic processes there is always a change in temperature.

(iii) **Reversible Process:** In a reversible process, the initial and the final states are connected through a succession of equilibrium states. All changes occuring in any part of the process are exactly reversed when it is carried out in the opposite direction. Thus both the systems and its surroundings must be restored exactly to their original state, when the process has been performed and then reversed.

Let us understand it by an example. Imagine a liquid in equilibrium with its vapour in a cylinder closed by a frictionless piston, and placed in a constant temperature bath as shown in figure. 9.3. If the external pressure on the piston is increased by an infinitesimally small amount, the vapours will condense, but the condensation will occur so slowly that the heat evolved will be taken up by the temperature bath. The temperature of the system will not rise, and the pressure above this liquid will remain constant. Although condensation of the vapor is taking place, the system at every instant is in the state of equilibrium. If the external pressure is made just smaller than the vapour pressure, the liquid will vaporize extremely slowly, and again temperature and pressure will remain constant.

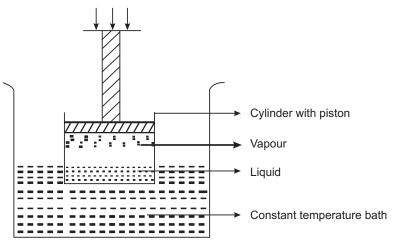


Fig 9.3 : Reversible process

Reversible processes are those processes in which the changes are carried out so slowly that the system and surroundings are always in equilibrium.

(iv) **Irreversible Processes**: In the above example rapid evaporation or condensation by the sudden decrease or incease of the external pressure, will lead to non-uniformity in temperature and pressure within the system and the equilibrium will be disturbed. Such processes are called as **irreversible processes**.

9.1.5 Standard States

You have seen that a system is described by the state variables. In order to compare the energies for different compounds, a standard set of conditions is chosen. This refers to the condition of 1 bar pressure at any specified temperature, with a substance in its most stable form.

9.2 EXOTHERMIC AND ENDOTHERMIC REACTIONS

(i) Add a few cm³ of dilute hydrocholoric acid in a test tube containing a few pieces of granulated zinc and observe the evolution of a gas. Feel the test tube. It would be hot.

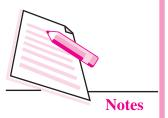
MODULE - 4 Chemical Energetics

Neter

Notes

MODULE - 4

Chemical Energetics



- (ii) You must have observed that when some water is added to quick lime to prepare white wash, a lot of heat is evolved.
- (iii) When a fuel like cooking gas or coal is burnt in air, heat is evolved besides light. Many chemical reactions lead to release of energy (heat) to the surroundings. We call these type of rections as *exothermic reactions*.

Exothermic reactions are those reactions which proceed with the evolution of heat.

Let us now consider the following reactions:

- (i) Add a small amount of solid ammonium chloride in a test tube half-filled with water. Shake and feel the test tube. It will feel cold.
- (ii) Similarly repeat this experiment with potassium nitrate and feel the test tube, it will feel cold.
- (iii) Mix barium hydroxide with ammonium chloride in small quantities in water taken in a test tube. Feel the test tube. It will be cold.

In all the above processes we see that heat is absorbed by the system from the surroundings. Such reactions are called *endothermic reactions*.

Endothermic reactions are those reactions which proceed with the absorption of heat from the surroundings.

9.3 THERMOCHEMICAL EQUATIONS

You are familiar with equations for chemical reactions. Now we shall write the chemical equations which will specify heat energy changes and states of the reactants and products. These are called the thermochemical equations. For writing these equations, we follow the conventions listed below:

(i) The heat evolved or absorbed in a reaction is affected by the physical state of the reacting substances. Therefore, gaseous, liquid and solid states are represented by putting symbols (g), (l), and (s) along side the chemical formulae respectively.

For example, to represent burning of methane in oxygen, we write

$$\operatorname{CH}_{4}(g) + 2\operatorname{O}_{2}(g) \rightarrow \operatorname{CO}_{2}(g) + 2\operatorname{H}_{2}\operatorname{O}(l) + \operatorname{heat}$$

In writing thermochemical reactions, we denote the amount of heat evolved or absorbed by a symbol ΔH . The amount of heat evolved or absorbed is written after the equation followed by semicolon. ΔH is negative for exothermic reactions and it is positive for endothermic reactions.

For example:

An exothermic reaction is written as

 $CH_4(g) + 2O_2(g) \rightarrow CO_2(g) + 2H_2O(l); \Delta H = -891 \text{ kJ}$

Whereas an endothermic reaction is written as

 $H_{2}(g) + I_{2}(g) \rightarrow 2HI(g); \Delta H = 52.2 \text{ kJ}$

(ii) In case of elements which exhibit allotropy, the name of allotropic modification is mentioned. For example,

C (graphite), C (diamond), etc.

- (iii) The substances in aqueous solutions are specified using the symbol (aq). For example NaCl (aq) stands for an aqueous solution of sodium chloride.
- (iv) Thermochemical equations may be balanced even by using fractional coefficients, if so required. The coefficients of the substances of the chemical equation indicate the number of moles of each substance involved in the reaction and the ΔH values given correspond to these quantities of substances.
- (v) In case the coefficients are multipled or divided by a factor, ΔH value must also be multiplied or divided by the same factor. In such cases, the ΔH value will depend upon the coefficients. For example, in equation.

 $H_{2}(g) + \frac{1}{2}O_{2}(g) \rightarrow H_{2}O(g); \Delta H = -242 \text{ kJ}$

If coefficients are multiplied by 2, we would write the equation

$$2H_{2}(g) + O_{2}(g) \rightarrow 2H_{2}O(g); \Delta H = 2(-242) = -484 \text{ kJ}$$

9.4 THE FIRST LAW OF THERMODYNAMICS

You have learnt that chemical reactions are accompanied by energy changes. How do we determine these energy changes? You know that we cannot create or destroy energy. Energy only changes from one form to another. This is the observation made by many scientists over the years. This observation has taken the form of first law of thermodynamics. It has been found valid for various situations. We state this law as follows:

Energy can neither be created nor destroyed. The total energy of the universe or an isolated system is constant.

Mathematically the first law of thermodynamics is stated as:

$$\Delta U = q + w \tag{9.1}$$

where ΔU = change in internal energy, q = heat absorbed by the system, and w = work done on the system. These terms are explained as:

9.4.1 Internal Energy (U)

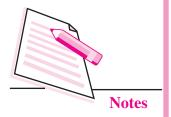
Every system has a definite amount of energy. This amount is different for different substances. It includes translational, vibrational and rotational energies of molecules, energy of electrons and nuclei.



Chemical Energetics



MODULE - 4 Chemical Energetics



The internal energy may be defind as the sum of the energies of all the atoms, molecules or ions contained in the system.

It is a state variable. It is not possible to measure the absolute values of internal energy. However, we can calculate the change in internal energy. If the internal energy of the system in the initial state is U_1 and that in the final state is U_2 , then change in internal energy ΔU is independent of the path taken from the initial to the final state.

We can write this change as:

$$\Delta U = U_2 - U_1$$

The internal energy of the system can be changed in two ways :

(i) either by allowing heat to flow into the system or out of the system; and

(ii) by work done on the system or by the system

9.4.2 Heat(*q*) and Work(*w*)

Heat and work are not state functions. This is because the values of both q and w depend upon the way in which the change is carried out.

Since the law deals with the transfer of heat and work, we assign some signs to these quantities. Any thing which increases the internal energy of a system is given a positive sign.

Heat given to the system (q) and work done on the system (w) are given positive signs. Let us illustrate this with an example.

If a certain change is accompanied by absorption of 50 kJ of heat and expenditure of 30 kJ of work,

$$q = +50 \text{ kJ}$$
$$w = -30 \text{ kJ}$$

Change in internal energy $\Delta U = (+50 \text{ kJ}) + (-30 \text{ kJ}) = = +20 \text{ kJ}$

Thus the system has undergone a net increase in the internal energy of -20 kJ.

Change in the internal energy of the surroundings wll be 20 kJ.

9.4.3 Work of Expansion

Let us assume that pressure p is constant and the volume of the system changes from V_1 to V_2 . The work done by a system is given as

$$w = -p (V_2 - V_1) = -p \Delta V$$
(9.2)

(Here we have taken minus sign, because the work is done by the system). Let us substitute the expression given for w in equation 9.1.

We get

$$\Delta U = q - p \,\Delta V \tag{9.3}$$

If the process is carried of at constant volume, i.e. $\Delta V = 0$, then

$$\Delta U = q_{v}$$

The subscript v in q_v denotes that volume is constant.

The equation 9.4 shows that we can determine internal energy change if we measure the heat gained or lost by the system at constant volume. However, in chemistry, the chemical reactions are generally carried out at constant pressure (atmospheric presure). What do we do then? Let us define another state function, called, enthalpy.

9.4.4 Enthalpy (*H*)

For measuring heat lost or gained at constant pressure, we define a new state function called enthalpy. It is denoted by the symbol *H* and is given by

$$H = U + p V \tag{9.5}$$

Enthalpy change, ΔH , is given by

$$\Delta H = \Delta U + \Delta(pV) \tag{9.6}$$

or
$$\Delta H = \Delta U + p \Delta V + V \Delta p$$

If the change is carried out at constant pressure, then $\Delta p = 0$. The equation 9.6 will become

$$\Delta H = \Delta U + p \Delta V (\text{at constant pressure})$$
(9.7)

Substituting the value of ΔU from equation 9.3 in equation 9.7, we get

$$\Delta H = q - p \Delta V + p \Delta V$$

= q (at constant pressure)

We denote q at constant pressure by q_p hence

$$\Delta H = q_{\rm p} \tag{9.8}$$

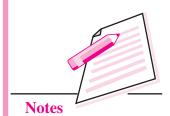
Equation 9.8 shows that by measuring heat lost or gained at constant pressure, we can measure enthalpy change for any process.

9.4.5 Relation between ΔH and ΔU

For liquids and solids, the difference between $\Delta_r H$ and $\Delta_r U$ is not significant but for gasses, the difference is significant as we will see here.

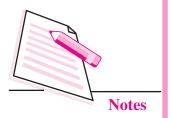
MODULE - 4

Chemical Energetics



(9.4)

MODULE - 4 Chemical Energetics



Let V_{A} be the total volume of the gaseous reactants,

 $V_{\rm B}$ the total volume of the gaseous products,

 n_{A} the number of moles of gaseous reactants,

and $n_{\rm B}$ the number of moles of gaseous products, at constant pressure and temperature.

Then, using ideal gas law, we can write

$$p V_A = n_A RT \tag{9.9}$$

$$p V_{\scriptscriptstyle B} = n_{\scriptscriptstyle B} RT \tag{9.10}$$

Subtracting equation 9.9 from equation 9.10, we get

$$p V_{B} - pV_{A} = n_{B} RT - n_{A} RT = (n_{B} - n_{A}) RT$$
$$p (V_{B} - V_{A}) = p \Delta V = \Delta n_{g} RT$$

At constant pressure

 $\Delta H = \Delta U + p \Delta V$

Therefore $\Delta H = \Delta U + \Delta n_{a} RT$

Here $\Delta n_g =$ (number of moles of gaseous products) - (number of moles of gaseous reactants)

Thus we can find the value of ΔH from ΔU or vice versa.

For solids and liquids ΔV is very small. We can neglect the term $p \Delta V$, hence ΔH is nearly the same as ΔU .



1. Which of the following is false?

(a) The reaction

 $H_2(g) + Cl_2(g) \rightarrow 2HCl(g) + 185 \text{ kJ}$

is endothermic.

(b) Enthalpy change is a state function.

(c) Standard state condition for a gaseous system is 1 bar pressure at a specified temperature.

2. For the reaction at 298 K,

$$\frac{1}{2} \operatorname{N}_{2}(g) + \frac{3}{2} \operatorname{H}_{2}(g) \rightarrow \operatorname{NH}_{3}(g) ; \Delta H = -46 \text{ kJ}$$

- (a) What is the value of Δn_a ?
- (b) Calculate the value of ΔU at 298 K?
- 3. Which of the following will increase the internal energy of a system?
 - (a) Heat given to the system
 - (b) Work done by the system

9.5 STANDARD ENTHALPY OF REACTIONS

Let as denote total enthalpy of reactants as $H_{\text{reactants}}$ and total enthalpy of products as H_{products} . The difference between these enthalpies, ΔH , is the enthalpy of the reaction

$$\Delta_r H = H_{\text{products}} - H_{\text{reactants}}$$

When H_{products} is greater than $H_{\text{reactants}}$ then ΔH is positive and heat is absorbed in the reaction, and the reaction will be endothermic. For example,

 $H_2(g) + I_2(g) \rightarrow 2HI(g); \Delta H = 52.5 \text{ kJ}$

When H_{products} is less than $H_{\text{reactants}}$ then ΔH is negative and heat is evolved in the reaction, and the reaction will be exothermic. For example,

$$CH_4(g) + 2O_2(g) \rightarrow CO_2(g) + 2H_2O(l); \Delta_r H = -890.4 \text{ kJ}$$

Enthalpy of a reaction changes with pressure and temperature. It is convenient to report enthalpies of the reactions in terms of standard state of substances as we have defined earlier. When substances are in their standard states, we call the enthalpy of reaction as *standard enthalpy of reaction*. It is defined as the enthalpy change for a reaction, when the reactants and the products are in their standard states. It is donoted by $\Delta_{r} H^{0}$.

9.5.1 Enthalpy of formation $(\Delta_f H^\circ)$

The enthalpy change when one mole of a pure compound is formed from its elements in their most stable states is called the enthalpy of formation and is denoted by $\Delta_r H^0$.

When the reacting elements and the products formed are all in their standard states, the enthalpy change accompanying the chemical reaction is called the standard enthalpy of formation and is denoted by $\Delta_f H^0$. By convention, we take the standard enthalpy of formation of an element in its most stable state as zero.

For example:

$$C_{(Graphite)} + O_2(g) \rightarrow CO_2(g); \Delta_f H^0 = -393.5 \text{ kJ mol}^{-1}$$

CHEMISTRY







This means that carbon dioxide is formed from its elements in their most stable states. Carbon in the form of graphite and at room temperature and gasesous O_2 and CO_2 being at 1 bar.

9.5.2 Enthalpy of Combustion (Δ_{comb} H°)

Enthalpy of combustion is the enthalpy change (heat evolved) accompanying the complete combustion of 1 mole of a substance in oxygen at a given temperature and 1 bar pressure.

For example :

$$C_2H_5OH(l) + 3O_2(g) \rightarrow 2CO_2(g) + 3H_2O(l); \Delta_{comb} H^0 = -1365.6 \text{ kJ}$$

Enthalpy of combutsion of $C_2H_5OH(l)$ is -1365.6 kJ mol⁻¹

9.5.3 Enthalpy of Neutralization ($\Delta_{neut} H^{\circ}$)

Enthalpy of neutralization is the enthalpy change (heat evolved) when one mole of hydrogen ions (H^+) is neutralized by one mole of hydroxyl ions (OH^-) in dilute aqueous medium to form water.

For example:

$$H^+(aq) + OH^-(aq) \rightarrow H_2O(1)$$
; $\Delta_{neut} H = -57 \text{ kJ/mol}$

Enthalpy of neutralization of a strong acid with a strong base is always constant having a value of -57 kJ. However, enthalpy of neutralization of strong acid with a weak base or weak acid with a strong base will be different, because of varying degree of ionization of weak acids and bases.

9.5.4 Enthalpy of atomisation $(\Delta_a H^0)$

It is the change in enthalpy when one mole of a substance is converted into its atoms in gaseous state at a given temperature and 1 bar pressure

Examples:

(i) C(graphite) \longrightarrow C(g) $\Delta_a H^0 = 716.68 \text{ kJ mol}^{-1}$

In case of *elements in solid state*, it is equal to the enthalpy of sublimation.


(ii) $CH_4(g) \longrightarrow C(g) + 4H(g)$ $\Delta_a H^0 = 1660 \text{ kJ mol}^{-1}$ (iii) $Hg(l) \longrightarrow Hg(g)$ $\Delta_a H^0 = 61.32 \text{ kJ mol}^{-1}$

For *elements in liquid state*, it is equal to the enthalpy of vaporization.

9.5.5 Enthalpy of transition (phase transformation) $(\Delta_{trs}H^0)$

It is the change in enthalpy when one mole of substance changes from one phase to another at a constant temperature and under 1 bar pressure. Phase transition/ transformation is a general term that includes the following:

Name of Process	Process	Specific symbol
(i) Sublimation:	Solid \longrightarrow Gas	$\Delta_{ m sub} H^0$
(ii) Vaporisation:	Liquid \longrightarrow Gas	$\Delta_{\rm vap} H^0$
(iii) Fusion:	Solid \longrightarrow Liquid	$\Delta_{ m fus} H^0$
(iv) Transition	Solid (one crystalline	$\Delta_{\rm trs} H^0$
	form) \longrightarrow Solid (another crystalline f	orm)



Notes

Examples:

(i)	$Hg(l) \longrightarrow Hg(g)$	$\Delta_{\rm trs} H^0 / \Delta_{\rm vap} H^0 = 61.32 \text{ kJ mol}^{-1}$
(ii)	$\mathrm{H_2O}(\mathrm{l}) \longrightarrow \mathrm{H_2O}(\mathrm{g})$	$\Delta_{\rm trs} H^0 / \Delta_{\rm vap} H^0 = 4079 \text{ kJ mol}^{-1}$
(iii)	$H_2O(s) \longrightarrow H_2O(g)$	$\Delta_{\rm trs} H^0 / \Delta_{\rm sub} H^0 = 6.01 \text{ kJ mol}^{-1}$
(iv)	$C(graphite) \longrightarrow C(diamond)$	$\Delta_{\rm trs} H^0 = 1.90 \text{ kJ mol}^{-1}$

9.5.6 Enthalpy of Solution $(\Delta_{sol}H^0)$

It is the change in enthalpy when one mole of a solute is dissolved in a specific amount of a solvent at a constant temperature and under 1 bar pressure. It is also known as integral enthalpy of solution. The amount of solvent is mentioned as its of moles in which one mole of solute is dissolved.

Examples

(i) $\text{HCl}(g) + 10\text{H}_2\text{O}(l) \longrightarrow \text{HCl.10 H}_2\text{O} \quad \Delta_{\text{sol}}\text{H}^0 = -69.5 \text{ kJ mol}^{-1}$ (ii) $\text{HCl}(g) + 25\text{H}_2\text{O}(l) \longrightarrow \text{HCl.25 H}_2\text{O} \quad \Delta_{\text{sol}}\text{H}^0 = -72.2 \text{ kJ mol}^{-1}$

9.5.7. Enthalpy of ionization $(\Delta_{ion}H^0)$

It is the change in enthalpy when one mole of a weak electrolyte ionizes completely in its solution at a constant temperature and under 1 bar pressure

Example:

$$\text{HCN}(aq) \longrightarrow \text{H}^+(aq) + \text{CN}^-(aq) \Delta_{\text{ion}} \text{H}^0 = 43.7 \text{ kJ mol}^{-1}$$

CHEMISTRY

MODULE - 4 Chemical Energetics



9.6 LAWS OF THERMOCHEMISTRY

There are two laws of thermochemistry : The Lavoisiter–Laplace law and the Hess's Law of Constant Heat Summation.

Lavoisier – **Laplace Law :** When a chemical equation is reversed, the sign of $\Delta_{t}H$ is changed. For example,

 $N_2(g) + O_2(g) → 2NO(g); Δ_rH = 180.5 kJ$ 2NO(g) → $N_2(g) + O_2(g); Δ_rH = -180.5 kJ$

Hess's Law of constant heat summation: Hess's law states that the enthalpy of reaction is independent of the number and the nature of the intermediate steps.

You have learnt that standard enthalpy change of the reaction

C (graphite) +
$$O_2(g) \rightarrow CO_2(g)$$

is equal to -393.5 kJ mol⁻¹. This value can be determined with the help of a calorimeter. However, there are some reactions for which the direct measurement of enthalpy in the laboratory is not possible. For example the standard enthalpy change for the reaction,

C (graphite) +
$$\frac{1}{2}$$
 O₂ (g) \rightarrow CO (g)

cannot be to determined with the help of calorimeter because the combustion of carbon is incomplete unless an excess of oxygen is used. If excess of oxygen is used, some of the CO is oxidized to CO_2 . How can then we determine the enthalpy change for such reactions when direct measurement is not possible?

Since ΔH is a state function, it is not dependent on the way the reactions are carried out. Let us carry out the reactions as follows.

(1) First carry out the following reaction and let $\Delta_r H_1^0$ be the enthalphy change of the reaction.

C (graphite) + $O_2(g) \rightarrow CO_2(g); \Delta_r H_1^0 = -393.5 \text{ kJ/mol.}$

(2) Now let us write the reaction for which we have to determine the enthalpy change of the reaction and let it be $\Delta_r H_2^{\circ}$

C (graphite) +
$$\frac{1}{2}$$
 O₂ (g) \rightarrow CO(g); $\Delta_r H_2^0 = ?$

(3) Let us carry out the following reactions and let $\Delta_r H_3^0$ be the enthalpy change of the reaction

$$CO(g) + \frac{1}{2} O_2(g) \rightarrow CO_2(g); \Delta_r H_3^0 = -283.0 \text{ kJ}$$

We have obtained the products $CO_{2}(g)$ from carbon and oxygen through two routes, namely first as in step (1) and second as in step (2) + (3).

According to Hess's Law

or

 $\Delta_{u}H_{2}^{0} = \Delta_{u}H_{1}^{0} - \Delta_{u}H_{2}^{0}$ Fig 9.4 shows alternate paths for the conversion of carbon and oxygen to carbon dioxide.

 $\Delta_r H_1^0 = \Delta_r H_2^0 + \Delta_r H_3^0$

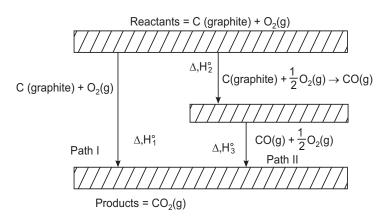


Fig 9.4 : Alternate paths for the conversion of carbon and oxygen to carbon dioxide

The result of Hess's law is that thermochemical equations can be added and substracted just like algebraic equations to get the desired reaction. A useful practical application of this law is that we can calculate enthalpy changes for the reactions which cannot be studied directly as in the above case.

To obtain the enthalpy change for the reactions, we algebraically combine the known values of $\Delta_{\mu} H^0$ in the same way as the reactions themselves,

C(graphite) + $O_2(g) \rightarrow CO_2(g)$; $\Delta_r H_1^0 = -393.5$ kJ/mol Thus - [CO(graphite) + $\frac{1}{2}$ O₂(g) \rightarrow CO₂(g)]; $\Delta_r H_3^0 = -283.0$ kJ/mol C(graphite) + $\frac{1}{2}$ O₂ (g) \rightarrow CO(g) ; $\Delta_r H_2^0 = [(-393.5) - (-283.0)]$ = -110.5 kJ/mol

Example 9.1 The heat evolved in the combustion of glucose is shown in the following equation:

 $C_6H_{12}O_6(s) + 6O_2(g) \rightarrow 6CO_2(g) + 6H_2O(l); \Delta_{comb}H = -2840 \text{ kJ/mol}$ How much energy will be required for the production of 1.08 g of glucose? **Soluton:** Glucose will be prepared by the reverse reaction.



MODULE - 4

Chemical Energetics

Notes

MODULE - 4 Chemical Energetics



 $6CO_2(g) + 6H_2O(l) \rightarrow C_6H_{12}O_6(s) + 6CO_2(g); \Delta H = 2840 \text{ kJ}.$

This equation refers to 1 mol of glucose (180 g of glucose).

Production of 180 g of glucose requires 2840 kJ of energy. Therefore, production of 1.08 g will require;

 $\frac{2840 \text{ kJ}}{180 \text{ g}} \times 1.08 \text{ g} = 17.04 \text{ kJ}$

Example 9.2 Calculate the standard enthalpy of formation of ethane, given that

C(graphite) + O₂(g) → CO₂(g); $\Delta_f H^0 = -394 \text{ kJ mol}^{-1}$ H₂(g) + $\frac{1}{2}$ O₂(g) → H₂O(ℓ); $\Delta_f H^0 = -286 \text{ kJ mol}^{-1}$ C₂H₆(g) + $\frac{7}{2}$ O₂(g) → 2CO₂(g) + 3H₂O(ℓ); $\Delta_r H^0 = -1560 \text{ kJ mol}^{-1}$

Solution: Given that

$$C_{(\text{graphite})} + O_2(g) \rightarrow CO_2(g); \Delta_r H^0_1 = -394 \text{ kJ/mol}$$
(1)

$$H_2(g) + \frac{1}{2} O_2(g) \to H_2O(l); \Delta_r H_2^0 = -286 \text{ kJ/mol}$$
 (2)

$$C_2H_6(g) + \frac{7}{2} O_2(g) \rightarrow 2CO_2(g) + 3H_2O(l); \Delta_r H_3^0 = -1560 \text{ kJ/mol}$$
 (3)

The required equation is

$$2C_{(graphite)} + 3H_2(g) \rightarrow C_2H_6(g); \Delta_f H^0 = ?$$
(4)

To obtain the above equation, mulitply equations (1) by 2 and equation (2) by 3 and then add both the equations we get

$$2C_{(graphite)} + 3H_2(g) + \frac{7}{2}O_2(g) \rightarrow 2CO_2(g) + 3H_2O(l); \Delta_r H_5^0 = -1656 \text{ kJ/mol} (5)$$

(where $\Delta_r H_5^0 = 2\Delta_r H_1^0 + 3\Delta_r H_2^0 = 2 \times (-394) + 3 \times (-286) = -1656 \text{ kJ/mol}$) Subtract equation (3) from equation (5) to get the equation (4)

 $2C_{(graphite)} + 3H_2(g) \rightarrow C_2H_6(g);$

where $\Delta_f H^0 = -1656 - (-1560) = -96$ kJ/mol

Thus, standard enthalpy of formation of ethane is -96 kJ/mol



- 1. Which of the following is true?
 - (a) Enthalpy of formation is the heat evolved or absorbed when one gram of a substance is formed from its elements in their most stable states.
 - (b) When one mole of H+ (aq) and 1 mole of OH⁻ (aq) react, 57.1 kJ of energy is absorbed.
 - (c) In the thermochemical equation,

C(graphite) + O₂ (g) \rightarrow CO₂(g) ; $\Delta_{f}H^{0} = -394 \text{ kJ mol}^{-1}$

 $\Delta_{t}H^{0}$ is known as enthalpy of formation of CO₂(g)

2. Calculate the enthalpy change for complete combustion of 29.0 g of butane, if

$$C_4 H_{10}(g) + \frac{3}{2}O_2(g) \rightarrow 4CO_2(g) + 5H_2O(l); \Delta_{comb} H^0 = -2658 \text{ kJ}$$

3. Calculate the standard enthalpy of the reaction

 $2H_2S(g) + SO_2(g) \rightarrow 3S(s) + 2H_2O(l)$

given that

 $\Delta_{e}H^{0}(H_{2}S) = -20.6 \text{ kJ mol}^{-1}$

 $\Delta_{e} H^{0} (SO_{2}) = -296.9 \text{ kJ mol}^{-1}$

 $\Delta_{e} H^{0} (H_{2}O) = -289.9 \text{ kJ mol}^{-1}$

9.7 BOND ENTHALPIES

In a chemical reaction, you have seen that energy is either absorbed or evolved. Do you know the origin of this change in energy? You know that bonds are broken and new bonds are formed in chemical reactions. Energy changes take place in breaking some bonds of the reactants and in forming new bonds of the products. So the energy changes in a chemical reaction are a result of energy changes in breaking and forming of bonds. Let us consider the gaseous reactions, because in these, we encounter the energy changes due to breaking and forming of bonds only.

At high temperature, hydrogen molecules dissociate into atoms as

 $H_2(g) \rightarrow H(g) + H(g); \Delta H = 435 \text{ kJ/mol}$

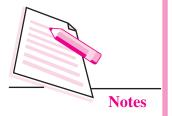
The heat absorbed in this reaction is used to break the chemical bonds holding the hydrogen atoms together in the H_2 molecules. For a diatomic molecule like $H_2(g)$,



Chemical Energetics



Notes



we define **bond dissociation energy as the enthalpy change of the reaction in which one mole of the gaseous molecules are dissociated into gaseous atoms.**

Now, let us consider a polyatomic molecule like $H_2O(g)$. The dissociation may involve fragmenting the molecules into an atom and a group of atoms, called a radical, as in

 $H_2O(g) \rightarrow H(g) + OH(g); \Delta_r H^0 = 502 \text{ kJ/mol}$

 $OH(g) \rightarrow O(g) + H(g); \Delta_{r}H^{0} = 427 \text{ kJ/mol}$

In the first reaction, one of the two OH bonds in H_2O (g) dissociates with an enthalpy change of 502 kJ/mol and in the second reaction, second OH bond dissociates with an enthalpy change of 427 kJ/mol. It is clear that the dissociation energy of the O – H bond is sensitive to its environment. However, the difference is not very large. We take the average value (464.5 kJ/mol in this case) in case of polyatomic molecules and call it bond enthalpy.

Bond enthalpy is defined as the average amount of enthalpy change involved in the dissociation of one mole of bonds present in different gaseous compounds.

Now you know the distincton between bond dissociation enthalpy and bond enthalpy. Bond dissociation enthalpy refers to breaking a particular bond in a particular molecule whereas bond enthalpy is the average value of bond dissociation energies for a given type of bond. The bond enthalpies of some bonds are listed in table 9.1.

By using bond enthalpies (B.E.) it is possible to estimate the energy released when a gaseous molecule is formed from its gaseous atoms. For example, the energy released at constant pressure for the reaction $(\Delta_r H)$,

 $3H(g) + C(g) + Cl(g) \rightarrow CH_3Cl(g)$

is the sum of the energies of three C - H bonds, and one C - Cl bond, all taken with a negative sign because energy is released. Using the values of bond enthalpies (B.E.) from table 9.1 we get,

$$\Delta_{r}H = -3 \times B.E. (C - H) - B.E. (C - Cl)$$
$$= (-3 \times 415 - 335) \text{ kJ mol}^{-1}$$
$$= (-1245 - 335) \text{ kJ mol}^{-1}$$
$$= -1574 \text{ kJ mol}^{-1}$$

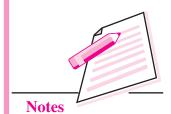
We will now show you how to use bond enthalpy data to estimate the enthalpy of a reaction, when direct calorimetric data are not available. Note that in section 9.7 we used enthalpy of formation data to estimate enthalpy of a reaction. In

principle, bond enthalpy data can be used to calculate $\Delta_{f} H$ for a chemical reaction occuring in gaseous state by making use of difference in energy absorbed in breaking the bonds in reactants and energy released in formation of bonds in products.

 $\Delta_r H = \Sigma$ B.E. (reactants) – Σ B.E. (products)

MODULE - 4

Chemical Energetics



(9.10)

Table 9.1 : Average Bolld entilapples				
BOND	BOND ENTHALPY /(kJ mol ⁻¹)			
H – H	435			
С – Н	415			
C – Br	284			
C – C	356			
C = C	598			
Br – Br	193			
Cl – Cl	242			
C – Cl	339			
F - F	155			
H – Cl	431			
H – O	462			
H - N	390			
H - F	563			
H – Br	366			
H – I	296			
C – O	355			
C = 0	723			
C – N	391			
C = N	619			
$C \equiv N$	878			
$C \equiv C$	832			
$C \equiv C$	032			

 Table 9.1 : Average Bond enthalpies

Example 9.3: Use bond enthalpy data given in table 9.1 to calculate the enthalpy of the reaction.

$$CH_{3}(g) + Cl_{2}(g) \rightarrow CH_{3}Cl(g) + HCl(g)$$

Solution: 1. Write the equation using structural formula

 $\begin{array}{cccc} H & H \\ | & | \\ H - C - H & + & Cl - Cl \rightarrow H - C - Cl + H - Cl \\ | & | \\ H & H \end{array}$

CHEMISTRY

269

MODULE - 4 Chemical Energetics



2. List the bonds broken and bonds formed under the equation as shown

$$\begin{array}{ccc} H & H \\ | & | \\ H - C - H + Cl - Cl & H - C - Cl + H - Cl \\ | & | \\ H & H \end{array}$$

number of bonds broken

C - H = 4

Cl - Cl = 1

number of bonds formed C - Cl = 1

H - Cl = 1

C - H = 33. Look up the values of bond enthalpies for the bonds in the reactants and products and list them as shown

Reactants	Products
B.E. $(C - H) = 435 \text{ kJ mol}^{-1}$	B.E. $(Cl - C) = 339 \text{ kJ mol}^{-1}$
B.E. $(Cl - Cl) = 242 \text{ kJ mol}^{-1}$	B.E. $(H - Cl) = 431 \text{ kJ mol}^{-1}$
	B.E. $(C - H) = 435 \text{ kJ/mol}$

4. Use equation 9.10,

Enthalpy of the rection $\Delta_r H = \Sigma$ B.E. (reactants) - Σ B.E. (products) 4(D, E, (C, -1)) + D, E, (C, -C)) + D, E, (C, -C)) + D, E

= 4[B.E. (C - H) + B.E. (C - Cl)] - [B.E. (C - Cl) + B.E.

$$(H - Cl) + 3 B.E. (C - H)]$$

$$= [4 \times 435 + 242] - [339 + 431 + 3 \times 435] = -93 \text{ kJ}$$

Now let us take one example in which we calculate the enthalpy of a reaction using

- (i) Enthalpy of formation data
- (ii) Bond enthalpy data.

Example 9.4: Calculate $\Delta_r H^\circ$ for the reaction

$$\operatorname{Cl}_{2}(g) + 2\operatorname{HF}(g) \rightarrow 2\operatorname{HCl}(g) + F_{2}(g)$$

(a) Using enthalpy of formation data

 $\Delta_{\rm f} H^{\circ} ({\rm HCl}) = -92.5 \text{ kJ}$

 $\Delta_{\rm f} H^{\circ} ({\rm HF}) = -269 \text{ kJ}$

(b) Using bond enthalpy data

B.E. $(H - Cl) = 431 \text{ kJ mol}^{-1}$

B.E. $(F - F) = 155 \text{ kJ mol}^{-1}$

B.E. $(H - F) = 563 \text{ kJ mol}^{-1}$

B.E. $(Cl - Cl) = 242 \text{ kJ mol}^{-1}$

Solution :

(a) Using enthalpy of formation of compounds,

$$\Delta_{r}H = [2\Delta_{r}H^{0} (HCl) + \Delta_{r}H (F_{2})] - [2\Delta_{r}H^{0} (HF) + \Delta_{r}H^{0} (Cl_{2})]$$

= [2x (-92.5) + 0] - [2x - (269) + 0] kJ
= - 185 kJ + 538 kJ
= + 353 kJ

(b) Using bond enthalpies

$$\Delta_{r}H^{0} = \Sigma \text{ B.E. (reactants bonds)} - \Sigma \text{ B.E. (products bonds)}$$

= [B.E. (Cl - Cl) + 2B.E. (H - F)] - [2 B.E. (H - Cl) + B.E. (F - F)]
= [242 + 2 (563)] kJ - [2 × 431 + 155] kJ
= 1368 kJ - 1017 kJ
$$\Delta H^{0} = 351 \text{ kJ}$$

 $\Delta_r H^0$ calculated by these two different methods are nearly the same.

INTEXT QUESTIONS 9.3

- 1. Write True or false
 - (a) Enthalpy of a reaction is equal to the sum of the enthalpy of formation of products minus the sum of the enthalpy of formation of the reactants.
 - (b) Enthalpy of formation of any elementary substance is equal to zero.
 - (c) If a reaction can be carried out in several steps, the enthalpy change for the overall reaction is equal to enthalpy change in the last step.
 - (d) Bond enthalpy and bond dissociation energy are same for polyatomic molecules.
- 2. Calculate the bond enthalpy of N H in NH_3 (g), given

$$\frac{1}{2} N_2(g) + \frac{3}{2} H_2(g) \to NH_3(g); \quad \Delta_{\rm f} H^0 = -46 \text{ kJ mol}^{-1}$$

MODULE - 4



 $\Delta_{\rm w} H^0 = 218 \text{ kJ mol}^{-1}$

 $\Delta H^0 = 973 \text{ kJ mol}^{-1}$

MODULE - 4

Chemical Energetics



$$\frac{1}{2} \operatorname{H}_{2}(g) \to \operatorname{H}(g);$$

$$\frac{1}{2}$$
 N₂ (g) \rightarrow N(g)

3. Calculate the enthalpy of the reaction H₂ (g) + Cl₂ (g) → 2HCl (g) given;
Bond enthalpy (H - H) = 435 kJ mol⁻¹

Bond enthalpy (Cl - Cl) = 242 kJ mol^{-1}

Bond enthalpy (H - Cl) = 431 kJ mol^{-1}

WHAT YOU HAVE LEARNT

- System is the part of the physical universe which is under study, while the rest of the universe is surroundings.
- Isolated system is a system which can exchange neither matter nor energy with the surroundings.
- Closed system is a system which can exchange energy but not the matter with the surroundings.
- Open system is a system which can exchange both energy and matter with the surroundings.
- State functions are those functions which depend only on the state of the system.
- Extensive properties depend upon the size of the system whereas intensive properties do not depend upon the size of the system.
- When the temperature of the system is kept constant during various operations then the process is said to be isothermal.
- In an adiabatic process there is no exchange of heat between the system and the surroundings.
- Reversible processes are those processes in which the changes are carried out so slowly that the system and surrounding are always in equilibrium.
- Exothermic reactions are those reactions which proceed with the evolution of heat.

- Endothermic reactions are those which proceed with absorption of heat from the surroundings.
- First law of Thermodynamics states that energy can neither be created nor destroyed.
- Internal energy is the sum of the energies of all the atoms, molecules or ions contained in the system.
- The state function enthalpy (*H*) is given by the relation H = U + PV.
- When a chemical equation is reversed, the sign of ΔH is also reversed.
- The enthalpy of reaction is independent of the number and nature of the intermediate steps.
- Bond enthalpy is the average amount of bond dissociation enthalpies for a given type of bond present in different gaseous compounds, when one mole of bonds is broken in the gaseous state.

TERMINAL EXERCISE

- 1. Enthalpy of combustion of ethyl alcohol, C_2H_5OH , is 950 kJ mol⁻¹. How much heat is evolved when one gram of ethyl alcohol burns?
- 2. Given:

$$C_2H_2(g) + \frac{5}{2} O_2(g) \rightarrow 2CO_2(g) + H_2O(l); \Delta_{comb}H = -1299 \text{ kJ/mol}$$

 $C(\text{graphite}) + O_2(g) \rightarrow CO_2(g); \Delta_f H = -393 \text{ kJ/mol}$

$$H_2(g) + \frac{1}{2} O_2(g) \rightarrow H_2O(l); \Delta_f H = -285.5 \text{ kJ/mol}$$

Calculate enthalpy of formation of $C_2H_2(g)$

3. Calculate the enthalpy of combustion of propane

$$C_3H_8(g) + 5O_2(g) \rightarrow 3CO_2(g) + 4H_2O(l)$$

Given the following:

$$\begin{split} H_{2}(g) + \frac{1}{2} & O_{2}(g) \to H_{2}O(l); \quad \Delta_{f}H = -285.5 \text{ kJ/mol} \\ C(s) + & O_{2}(g) \to CO_{2}(g); \qquad \Delta_{f}H = -393 \text{ kJ/mol} \\ 3C(s) + & 4H_{2}(g) \to C_{3}H_{8}(g); \qquad \Delta_{f}H = -104 \text{ kJ/mol} \end{split}$$

MODULE - 4 Chemical Energetics



Chemical Energetics



Chemical Thermodynamics

- 4. When two moles of H_2 and one mole of O_2 react to produce two moles of gaseous water at 373 K and 1 bar pressure, a total of 484 kJ are evolved. What are (a) ΔH and (b) ΔU for the production of a single mole of H_2O (g).
- 5. Calculate enthalpy of the reaction:

 $2Na_2O_2(s) + 2H_2O(l) \rightarrow 4NaOH(s) + O_2(g)$

Enthalpies of formation of NaOH (s), Na_2O_2 (s) and H_2O (l) are - 426.4 kJ mol⁻¹, 504 kJ mol⁻¹ and - 285 kJ mol⁻¹ respectively.

6. Calculate the heat of formation of gaseous ethyl alcohol,

2C(graphite) +
$$3H_2(g) + \frac{1}{2}O_2(g) \rightarrow C_2H_5OH(g)$$

given that enthalpy of sublimation of graphite is 714 kJ/mol and bond enthalpies of H – H, O = O, C – C, C – H, C – O and O – H are respectively 435 kJ/mol⁻¹, 498 kJ/mol⁻¹, 347 kJ/mol⁻¹, 415 kJ/mol⁻¹, 355 kJ/mol⁻¹ and 462 kJ/mol⁻¹ respectively.

ANSWERS TO INTEXT QUESTIONS

9.1
1. (a)
2. (a)
$$\Delta n = 1 - \frac{1}{2} - \frac{3}{2} = -1$$

(b) $\Delta U = \Delta H - \Delta n RT$
 $= 46000 (J mol^{-1}) - (-1) (8.314 Jk^{-1} mol^{-1}) \times (298 K)$
 $= -46000 (J mol^{-1}) + 2247.6 (J mol^{-1})$
 $= -43.5 kJ mol^{-1}$
3. (a)
9.2
1. (c)
2. $-1329 kJ$
3. $\Delta_r H^0 = 2 \Delta_r H^0 (H_2O) - 2\Delta_r H^0 (H_2S) - \Delta_r H^0 (SO_2)$
 $= -241.7 kJ$

9.3

- 1. (a) T
 - (b) T
 - (c) F
 - (d) F
- 2. Δ*rH*⁰ = Σ B.E. (reactant bonds) Σ B.E. (products bonds) or – 46 (kJ mol⁻¹) = 3 × 218 (kJ mol⁻¹) + 973 (kJ mol⁻¹) – B.E. (NH₃(g) Bonds) B.E. (NH₃(g) Bonds) = 1673 kJ mol⁻¹ B.E. (N – H) = 557.7 kJ mol⁻¹
- 3. $\Delta_r H^0 = -185 \text{ kJ mol}^{-1}$

MODULE - 4



Chemical Energetics



10

SPONTANEITY OF CHEMICAL REACTIONS

We have studied about the first law of thermodynamics in lesson 09. According to this law the processes occur in such a way that the total energy of the universe remains constant. But it does not tell us whether a specified change or a process including a chemical reaction can occur spontaneously i.e., whether it is feasible or not. For example, the first law does not deny the possibility that a metal bar having a uniform temperature can spontaneously become warmer at one end and cooler at the other. But it is known from experience that such a change does not occur without expenditure of energy from an external source.

The first law also states that energy can be converted from one form into an equivalent amount of energy of another form. But it does not tell that heat energy cannot be completely converted into an equivalent amount of work without producing some changes elsewhere. In this lesson you shall learn to predict whether a given process or a chemical reaction can occur spontaneously or not.

OBJECTIVES

After reading this lesson you will be able to :

- define entropy;
- recognise that entropy change in a system is given by

$$\Delta S = \frac{q_{\rm rev}}{T}$$

- state entropy criterion for a spontaneous process $\Delta S_{universe} > 0$ and at equilibrium $\Delta S_{universe} = 0$
- state the second law of thermodynamics.

- state the third law of thermodynamics;
- state the relationship between G, H and S ;
- derive the relation $\Delta G_{\text{system}} = T \Delta S_{\text{system}}$;
- state Gibbs energy criterion for spontaneous process
 - $\Delta G < 0$ for a spontaneous process
 - $\Delta G = 0$ at equilibrium
 - Δ G > 0 for a non-spontaneous process
- define standard Gibbs energy of formation of a subtance;
- relate the standard Gibbs energy change with the equilibrium constant and
- solve numerical problems.

10.1 SPONTANEOUS AND NON-SPONTANEOUS PROCESSES

We know that hot water kept in a container cools down by losing heat to the surroundings. On the other hand, water at room temperature cannot become hot by gaining heat from the surroundings. It can be made hot by heating it over a gas burner. The cooling down of hot water is an example of a spontanneous process. Heating of water (at room temperature) is an example of a non-spontaneous process because an outside agency (gas burner) has been used.

A spontaneous process is a process that occurs in a system by itself; once started, no action from outside the system (outside agency) is necessary to make the process continue. A **non-spontaneous process** will not take place unless some external action is continuously applied. Let us consider another example, we know that when iron objects are exposed to moist atmosphere, rusting of iron takes place. Although the rusting of iron is a slow process but it always takes place in the same direction. We say that the rusting of iron is a spontaneous process. During rusting of iron, iron is oxidised to iron (III) oxide.

4 Fe(s) + $3O_2(g) \longrightarrow 2Fe_2O_3(s)$

The reverse of the above reaction is also possible but it is non-spontaneous. An external agency has to be used to reduce iron (III) oxide to iron.

From our discussion it can be concluded that

- if a process is spontaneous, the reverse process is non-spontaneous.
- all the spontaneous processes and most of the non-spontaneous processes are possible.
- spontaneous processes occur naturally whereas non-spontaneous processes require the help of an outside agency to occur.

Chemical Energetics



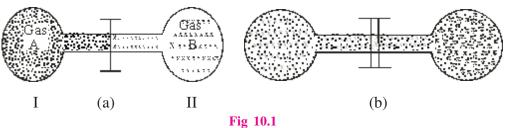
CHEMISTRY

Chemical Energetics



10.2 ENTROPY

In fig 10.1(a) the bulb 'I' contains 1 mol of an ideal gas 'A' at a pressure of 1 bar and the bulb II contains 1 mol of another ideal gas 'B' at 1 bar. The two bulbs are joined together through a valve.



When the valve between the two bulbs is opened [Fig 10.1 (b)], the two gases mix spontaneously. The mixing of gases continues until the partial pressure of each gas becomes equal to 0.5 bar in each bulb i.e., the equilibrium is attained. We know from experience that the process cannot be reversed spontaneously - the gases do not unmix on their own. What is the driving force behind this process?

We know that the internal energy (U) and enthalpy (H) of an ideal gas depend only upon the temperature of the gas and not upon its pressure or volume. Since there are no intermolecular forces in ideal gases, $\Delta U = \Delta H = 0$ when ideal gases mix at constant temperature. Thus, energy change is not the driving force behind the spontaneous mixing of ideal gases. The driving force is simply the tendency of the molecules of the two gases to achieve maximum state of mixing, i.e., disorder. The thermodynamic property related to the disorder of the system is called *entropy*. It is denoted by the symbol *S*.

The entropy is the measure of disorder or randomness in a system. The greater the disorder in a system, the greater is the entropy of the system.

For a given substance,

- (i) the crystalline state is the most ordered state, hence its entropy is the lowest.
- (ii) the gaseous state is the most disordered state, hence its entropy is the maximum, and
- (iii) the disorder in the liquid state is intermediate between the solid and the gaseous state.

Entropy of any substance increases on heating. In a chemical reaction, entropy increases if there is an increase in number of moles of gases during the reaction and *vice-versa*.

When a *system* changes from one state to another, the change of entropy ΔS is given by

$$\Delta S = \frac{q_{\text{rev}}}{T} \tag{10.1}$$

where q_{rev} is the heat supplied reversibly at a constant temperature T.

10.3 CRITERIA FOR SPONTANEOUS CHANGE : THE SECOND LAW OF THERMODYNAMICS

So far we have studied about internal energy, enthalpy and entropy. Can we define the spontaneity of a process in terms of these properties? Let us see whether these changes in properties can be used as a criterion for determining the spontaneity of a process or not.

- (i) We know that most of the processes which occur spontaneously are exothermic. Water kept in a container at room temperature evaporates spontaneously. It is an endothermic process. Thus enthalpy change cannot be used as a criteria for spontaneous change.
- (ii) Can we use the increase of entropy as a criteria for the spontaneous change? Then how do we explain the spontaneous freezing of water at -10° C? We know that crystalline ice is more ordered then the liquid water and therefore the entropy must decrease. The answer to this question is that we must consider simultaneously two entropy changes:
 - (a) the entropy change of the system itself, and
 - (b) the entropy change of the surroundings

$$\Delta S_{\text{total}} = \Delta S_{\text{univ}} = \Delta S_{\text{system}} + \Delta S_{\text{surroundings}} > 0$$
(10.2)

The equation is one of the many forms of the second law of thermodynamics.

According to *the second law of thermodynamics* all spontaneous or natural processes produce an increase in entropy of the universe.

Thus, for a spontaneous process when a system is at equilibrium, the entropy is maximum, and the change in entropy is zero

 $\Delta S = 0$ (at equilibrium)

10.4 ENTROPY CHANGE IN PHASE TRANSITIONS

When a solid melts and produces liquid, the process occurs at the melting point of the solid. For example, ice melts at 273 K and produces water at the same temperature.

 $H_2O(s) \xrightarrow{273K} H_2O(l)$

The heat involved in the process of melting a solid is called enthalpy of fusion $(\Delta_{\text{fus}}H)$. Therefore, the entropy of fusion $(\Delta_{\text{fus}}S)$ is given by


$$\Delta_{\rm fus}S = \frac{\Delta_{\rm fus}H}{T}$$

 $(\because q_{\text{rev}} \text{ at const } p = \Delta_{\text{fus}} H)$

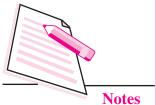
(10.3)

where T is the melting point of the solid.

CHEMISTRY



Chemical Energetics



Spontaneity of Chemical Reactions

Similarly, for the equilibrium

$$H_2O(1) \xrightarrow{STSK} H_2O(g)$$

 $\Delta_{vap}S = \frac{\Delta_{vap}H}{T}$, (*T* is the boiling point of the liquid.)

Example 10.1: The enthalpy change for the transition of liquid water to steam at 373 K is 40.8 kJ mol⁻¹. Calculate the entropy change for the process

Solution: $H_2O(l) \xrightarrow{373 \text{ K}} H_2O(g)$ $\Delta_{\rm vap}S = \frac{\Delta_{\rm vap}H}{T}$ $\Delta_{\text{vap}}H = 40.8 \text{ kJ mol}^{-1} = 40.8 \times 10^3 \text{ J mol}^{-1}$ T = 373 K $\Delta_{\rm vap} S = \frac{40.8 \times 10^3 \text{ J mol}^{-1}}{373 \text{ K}} = 109 \text{ J K}^{-1} \text{ mol}^{-1}$

2722

INTEXT QUESTIONS 10.1

- 1. The enthalpy change for the transition of ice to liquid water at 273 K is 6.02 kJ mol⁻¹. Calculate the entropy change for the process.
- 2. Arrange the following systems in the order of increasing randomness,
 - (i) 1 mol of gas A
 - (ii) 1 mol of solid A
 - (iii) 1 mol of liquid A
- 3. Indicate whether you would expect the entropy of the system to increase or decrease
 - (a) $2SO_2(g) + O_2(g) \rightarrow 2SO_3(g)$
 - (b) $N_2(g) + 3H_2(g) \rightarrow 2NH_3(g)$
 - (c) $O_2(g) \rightarrow 2O(g)$

THIRD LAW OF THERMODYNAMICS AND 10.5 **ABSOLUTE ENTROPY**

When temperature of a substance is increased, the translational, vibrational and rotational motions become more vigorous. It leads to greater disorder and as a

result the entropy of the substance increases. Thus, on increasing the temperature of a substance the entropy of a substance increases. It decreases on decreasing the temperature of a substance.

The entropy of a pure and perfectly crystalline solid at absolute zero temperature is zero. This is known as the Third law of thermodynamics. This third law of thermodynamics helps us to calculate the absolute value of molar entropies (S_m) of substances at different temperatures. The standard molar entropies of some substances at 298 K are given in Table 10.1.

Table 10.1 : Standard molar entropies $(S_m^0/J K^{-1} mol^{-1})$ at 298 K					
Solids	Entropy	Liquids	Entropy	Gases	Entropy
C (graphite)	5.7	H ₂ O	69.9	H ₂	130.7
C (diamond)	2.4	Hg	76.0	O ₂	205.1
Fe	27.3	C ₂ H ₅ OH	160.7	N_2	191.6
Pb	64.8	C ₆ H ₆	173.3	CO ₂	213.7
Cu	33.1	CH ₃ COOH	159.8	NO ₂	240.1
Al	96.2			N_2O_4	304.3
$C_{12}H_{22}O_{11}$	360.8			NH ₃	192.3

 CH_4

186.2

1-1) at 200 TZ (G 0/T TZ-1

Entropy Change for a Reaction

92.9

C (C (Fe Pb Cu Al C₁₂ CaCO₃

The absolute entropies can be used for calculating standard entropies changes accompanying chemical reaction. It can be determined by subtracting the standard entropies of reactants from those of products. Thus, for a general reaction

$$aA + bB + \dots \rightarrow pP + qQ + \dots$$

$$\Delta S_{m}^{0} = [pS_{m}^{0}(P) + qS_{m}^{0}(Q) + \dots] - [aS_{m}^{0}(A) + bS_{m}^{0}(B) + \dots]$$

$$\Delta_{r}S_{m}^{0} = \Sigma S_{m}^{0} \text{ (products)} - \Sigma S_{m}^{0} \text{ (reactants)}$$

Example 10.2 : Calculate the entropy change, $\Delta_r S_m^{0}$ for the following reaction at 298K.


 $4Fe(s) + 3O_2(g) \rightarrow 2Fe_2O_3(s)$

Given that the standard molar entropies of Fe(s), $O_2(g)$, and $Fe_2O_3(s)$ at 298 K are 27.3, 205.0 and 87.4 J K^{-1} mol⁻¹ respectively.

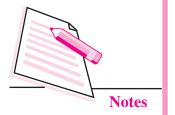
Solution : $4Fe(s) + 3O_2(g) \rightarrow 2Fe_2O_3(s)$

$$\Delta_{\rm r}S^{\rm o} = \sum v_{\rm P}S^{\rm o}_{\rm m}$$
 (products) $-\sum v_{\rm R}S^{\rm o}_{\rm m}$ (reactants)

MODULE - 4



Chemical Energetics



$$\Delta_{\rm r} S^{\rm o} = 2S_{\rm m}^{\rm o} ({\rm Fe}_2 {\rm O}_3) - [4S_{\rm m}^{\rm o}({\rm Fe}) + 3S_{\rm m}^{\rm o}({\rm O}_2)]$$

= [2 × 87.4 - (4 × 27.3 + 3 × 205.0)] J K⁻¹ mol⁻¹
= - 549.4 J K⁻¹ mol⁻¹

10.6 GIBBS ENERGY AND SPONTANEITY

We can use the expression

$$\Delta S_{\text{univ}} = \Delta S_{\text{total}} = \Delta S_{\text{system}} + \Delta S_{\text{surrounding}} > 0$$
(10.4)

as our basic criterion for a spontaneous change. But it is very difficult to apply it because we have to evaluate the total entropy change i.e. the entropy change of system plus that of surroundings. This is a tedious process as it is difficult to figure out all the interactions between the system and the surroundings. For a system which is not isolated from its surroundings.

$$\Delta S_{\text{total}} = \Delta S_{\text{system}} + \Delta S_{\text{surrounding}}$$
(10.5)

At constant temperature and pressure if q_p is the heat given out by the system to the surroundings, $-q_p$ is the heat gained by the surroundings we can write

$$\Delta S_{\text{surrounding}} = \frac{-q_p}{T} = -\frac{\Delta H_{\text{system}}}{T}$$
(10.6)

(since $q_p = \Delta H$ at constant pressure)

Substituting Eq. 10.6 in Eq. 10.5, we get

$$\Delta S_{\text{total}} = \Delta S_{\text{system}} - \frac{\Delta H_{\text{system}}}{T}$$

$$T \Delta S_{\text{total}} = T \Delta S_{\text{system}} - \Delta H_{\text{system}}$$

$$- T \Delta S_{\text{total}} = \Delta H_{\text{system}} - T \Delta S_{\text{system}}$$
(10.7)

or

Now, let us define another thermodynamic property, Gibbs energy. It is defined by the equation

$$G = H - TS \tag{10.8}$$

For a change in Gibbs energy, we write

$$\Delta G = \Delta H - \Delta (TS)$$
$$\Delta G = \Delta H - T \Delta S - S \Delta T$$

For a change at constant temperature, $\Delta T = 0$,

Therefore $\Delta G = \Delta H - T \Delta S$ (10.9)

Since H, T and S are state functions, it follows that G is also a state function. Comparing equations 10.7 and 10.9, we find that

$$\Delta G = -T \Delta S_{\text{total}} \tag{10.10}$$

We have seen that if ΔS_{total} is positive, the change will be spontaneous. Equations 10.10 can be used to predict the spontaneity of a process based on the value of ΔG .

The use of Gibbs energy has the advantage that it refers to system only. Thus for a process occurring at constant temperature and pressure, if

 $\Delta G < 0$ (negative), the process is spontaneous

 $\Delta G > 0$ (positive), the process is non-spontaneous

 $\Delta G = 0$ (zero), the process is at equilibrium

In deciding the spontaneity of a chemical reaction, the equation $\Delta G = \Delta H - T \Delta S$ takes into account two factors (i) the energy factor ΔH , and (ii) the entropy factor ΔS . Based on the signs of ΔH and ΔS there are four possibilities for ΔG . These possibilities are outlined in table 10.2

Table 10.2 Criterion for spontaneous change : $\Delta G = \Delta H - T \Delta S$

S.No	ΔH	Δ <i>S</i>	Δ G	Result
1	-	+	-	Spontaneous at all temperatures.
2.	-	-	-	Spontaneous at low temperatures.
			+	Non-spontaneous at high temperatures.
3.	+	+	+	Non-spontaneous at low temperatures.
			-	Spontaneous at high temperatures.
4.	+	-	+	Non-spontaneous at all temperatures.

Example 10.3 : For the reaction

$$2NO(g) + O_2(g) \rightarrow 2NO_2(g)$$

Calculate $\Delta_r G$ at 700 K when enthalpy and entropy changes ($\Delta_r H$ and $\Delta_r S$) are respectively – 113.0 kJ mol⁻¹ and –145 JK⁻¹ mol⁻¹

Solution : Given that

$$\Delta H = -113.0 \text{ kJ mol}^{-1}$$

 $\Delta S = -145 \text{ JK}^{-1} \text{ mol}^{-1} = -145 \times 10^{-3} \text{ kJ K}^{-1} \text{ mol}^{-1}$
 $T = 700 \text{ K}$

Substituting the values in

$$\Delta G = \Delta H - T \Delta S$$

CHEMISTRY

MODULE - 4



Chemical Energetics



$$\Delta G = (-113.0 \text{ kJ mol}^{-1}) - (700 \text{ K}) (-145 \times 10^{-3} \text{ kJ K}^{-1} \text{ mol}^{-1})$$
$$= (-113.0 \text{ kJ mol}^{-1}) + (101.5 \text{ kJ mol}^{-1})$$
$$= -11.5 \text{ kJ mol}^{-1}$$

Spontaneity of Chemical Reactions

INTEXT QUESTIONS 10.2

1. Determine whether the following reaction

 $\text{CCl}_4(l) + \text{H}_2(g) \rightarrow \text{HCl}(g) + \text{CHCl}_3(l)$

is spontaneous at 298 K if $\Delta_r H = 91.35$ kJ mol⁻¹ and $\Delta_r S = 41.5$ JK⁻¹ mol⁻¹ for this reaction.

- 2. Which of the following conditions would predict a process that is always spontaneous?
 - (i) $\Delta H > 0, \Delta S > 0$
 - (ii) $\Delta H > 0, \Delta S < 0$
 - (iii) $\Delta H < 0, \Delta S > 0$
 - (iv) $\Delta H < 0, \Delta S < 0$

10.7 STANDARD GIBBS ENERGY CHANGE (ΔG°) AND EQUILIBRIUM CONSTANT (K)

The standard Gibbs energy change is defined as the change in Gibbs energy for the process in which the reactants in their standard states are converted into the products in their standard states. It is denoted by the symbol $\Delta_r G^\circ$.

The value of $\Delta_{\rm r} G^{\circ}$ can be found from the standard Gibbs energy of formation of substances.

The standard Gibbs energy of formation of a compound is defined as the change in Gibbs energy when 1 mole of the compound is formed from its constituent elements in their standard states. Like the standard enthalpy of formation of an element, the standard Gibbs energy of formation of an element in its standard state is taken as zero.

Thus for a reaction

$$aA + bB + \dots \rightarrow pP + qQ + \dots$$
$$\Delta_{r}G^{\circ} = (p \ \Delta_{f}G^{\circ}_{P} + q \ \Delta_{f}G^{\circ}_{Q} + \dots) - (a \ \Delta_{f}G^{\circ}_{A} + b \ \Delta_{f}G^{\circ}_{B} + \dots)$$
$$\Delta_{r}G^{\circ} = \sum v_{R} \ \Delta_{f}G^{\circ} \text{ (products)} - \sum v_{R} \ \Delta_{f}G^{\circ} \text{ (reactants)}$$

The standard Gibbs energy change $(\Delta_r G^\circ)$ is related to the equilibrium constant (K) of the reaction by the expression

$$\Delta_{\rm r}G^{\rm o} = -RT\ln K = -2.303 RT\log K$$

Example 10.4 : The equilibrium constant of the reaction

$$P(s) + \frac{3}{2} Cl_2(g) \Box PCl_3(g)$$

is 2.00 × 10²⁴ at 500 K. Calculate the value of $\Delta_r G^\circ$.

Solution : Given that

$$K = 2.00 \times 10^{24}$$

$$T = 500 \text{ K}$$

$$\Delta_{\rm r}G^{\circ} = -2.303 \text{ } RT \log K$$

$$= -2.303 \times (8.314 \text{ J mol}^{-1} \text{ K}^{-1}) (500 \text{ K}) \log 2.0 \times 10^{24}$$

$$= -2.303 \times (8.314 \text{ J mol}^{-1} \text{ K}^{-1}) (500 \text{ K}) 24.30$$

$$= -232.6 \text{ kJ mol}^{-1}$$

Example 10.5 : Calculate the standard Gibbs energy change for the reaction

 $CH_4(g) + 2O_2(g) \longrightarrow CO_2(g) + 2H_2O(l)$

at 298K. The standard Gibbs energies of formation of CH_4 , CO_2 and H_2O at 298K are – 50.8 kJ mol⁻¹, –394.4 kJ mol⁻¹, and –237.2 kJ mol⁻¹ respectively.

Solution : CH₄ (g) + 2O₂ (g) → CO₂ (g) + 2H₂O (l)

$$\Delta_{\rm r}G^{\circ} = \Delta_{\rm f}G^{\circ}({\rm CO}_2) + 2 \Delta_{\rm f}G^{\circ} ({\rm H}_2{\rm O}) - \Delta_{\rm f}G^{\circ} ({\rm CH}_4) - 2\Delta_{\rm f}G^{\circ} ({\rm O}_2)$$

$$= -394.4 + 2 \times (-237.2) - (-50.8) - 2 \times 0$$

$$= -394.4 - 474.4 + 50.8$$

$$= -818 \text{ kJ mol}^{-1}$$



INTEXT QUESTIONS 10.3

- 1. What is the relationship between the standard Gibbs energy change and the equilibrium constant of the reaction?
- 2. The standard Gibbs energy change for the reaction

 $CO(g) + 2H_2(g) \longrightarrow CH_3OH(l)$

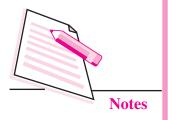
at 298 K is -24.8 kJ mol⁻¹. What is the value of the equilibrium constant at 298 K?

MODULE - 4



MODULE - 4

Chemical Energetics



WHAT YOU HAVE LEARNT

- All spontaneous processes lead to an increase in disorder or randomness
- The thermodynamic function related to disorder in a system is called entropy, *S*.
- According to the second law of thermodynamics for a spontaneous change the total entropy change of the system and the surroundings must increase.
- Absolute entropies of different substances can be calculated with the help of the third law of thermodynamics which states that the entropy of a pure and perfectly cystalline solid is zero at absolute zero temperature.
- Gibbs energy is defined as G = H TS
- At a constant temperature, the change in Gibbs free energy is related to enthalpy and entropy changes by the expression

 $\Delta G = \Delta H - T \Delta S$

For a spontaneous change, there must be a decrease in Gibbs energy, i.e., $\Delta G < 0$.

At equilibrium $\Delta G = 0$

The standard Gibbs energy change is related to the equilibrium constant of the reaction by the expression

 $\Delta_{\rm r}G^{\circ} = -2.303 \ RT \log K$

• The standard Gibb's energy change is given by

 $\Delta_r G^\circ = \sum v_P \Delta_f G^0 \text{ (products)} - \sum v_R \Delta_f G^0 \text{ (reactants)}$

TERMINAL EXERCISE

- 1. What do you call the measure of disorder or randomness in a system?
- 2. Predict the sign of ΔS for each of the following processes.

(i) $H_2(g) \rightarrow 2H(g)$

(ii) $O_2(g, 300 \text{ K}) \rightarrow O_2(g, 500 \text{ K})$

- 3. Define entropy.
- 4. Explain why entropy is not a good criteria for determining the spontaneity of a process?

- 5. What is the relationship between the enthalpy and the entropy change for a system at equilibrium?
- 6. For the reaction

 $O_3(g) + O(g) \rightarrow 2O_2(g)$

 $\Delta_r H = -391.9 \text{ kJ mol}^{-1}$ and $\Delta_r S = 10.3 \text{ J K}^{-1} \text{ mol}^{-1}$ at 298 K. Calculate $\Delta_r G$ at this temperature and state whether the reaction is spontaneous or not.

- 7. What happens to $\Delta_r G$ during
 - (a) a spontaneous process
 - (b) a non-spontaneous process
 - (c) a process at equilibrium
- 8. Calculate $\Delta_r G^\circ$ at 298 K for the reaction

 $2NO_2(g) \rightarrow N_2O_4(g)$

Given $\Delta_r H = -57.20 \text{ kJ mol}^{-1}$ and $\Delta_r S = -175.8 \text{ J K}^{-1} \text{ mol}^{-1}$

Is this reaction spontaneous?

9. The standard Gibbs energies of formation at 298 K are -202.85 kJ mol⁻¹ for NH₄Cl (s), -16.45 kJ mol⁻¹ for NH₃ (g) and -95.3 kJ mol⁻¹ for HCl (g)

(a) What is $\Delta_r G^\circ$ for the reaction

 $NH_4Cl(s) \rightarrow NH_3(g) + HCl(g)$

(b) Calculate the equilibrium constant for this decomposition.

10. For the following reaction

 $\text{CCl}_4(l) + \text{H}_2(g) \rightarrow \text{HCl}(g) + \text{CHCl}_3(l)$

 $\Delta_r G^\circ = -103.7 \text{ kJ mol}^{-1}$ at 298 K. Calculate the equilibrium constant for this reaction.




1.
$$\Delta_{\text{fus}}S = \frac{\Delta_{\text{fus}}H}{T} = \frac{6.02 \text{ kJ mol}^{-1}}{273 \text{ K}} = \frac{6.02 \times 10^3 \text{ J mol}^{-1}}{273 \text{ K}}$$


$$= 22.0 \text{ J mol}^{-1} \text{ K}^{-1}$$

CHEMISTRY





Chemical Energetics



- 2. 1 mol of solid, 1 mol of liquid, 1 mol of gas.
- 3. Decrease (b) Decrease (c) Increase

10.2

- 1. $\Delta G = -103.7$ kJ. Therefer the reaction is spontaneous.
- 2. (iii)

10.3

- 1. $\Delta G^{\circ} = -2.303 \ RT \log K$
- 2. 2.2×10^4

MODULE - V CHEMICAL DYNAMICS

- 11. Chemical Equilibrium
- 12. Ionic Equilibrium
- 13. Electrochemistry
- 14. Chemical Kinetics
- 15. Adsorption and Catalysis

11

CHEMICAL EQUILIBRIUM

When reactants are mixed in exact stoichiometric proportion to perform a chemical reaction, it is believed that all the reactants would be converted into products with the release or absorption of energy. This is not true in all cases. Many chemical reactions proceed only to a certain extent and stop. When analysed, the resulting mixture contains both the reactants and products. It is because when reactants combine to form products, the products also start combining to give back the reactants.

When such opposing processes take place at equal rates, no reaction appears to take place and it is said that a state of equilibrium has reached. In this lesson, we will examine many aspects of chemical equilibrium. We shall also discuss how can we control the extent to which a reaction can proceed by changing the various conditions of the equilibrium.

OBJECTIVES

After reading this lesson you will able to :

- differentiate between static and dynamic equilibrium;
- identify and differentiate between reversible and irreversible reactions;
- list and explain characteristics of equilibrium state;
- explain the equilibria involving physical changes and their characterstics;
- differentiate between equilibrium in homogeneous and tieterogeneous symbols;
- state and explain the law of mass action;
- apply the law of equilibrium and write expression of equilibrium constant for different types of chemical reactions namely, homogeneous and heterogenous;









- state and derive the relation between K_c and K_p and carry out some calculations involving them and
- list the factors which affect the state of equilibrium and state and apply Le-Chatelier principle.

11.1 STATIC AND DYNAMIC EQUILIBRIUM

The state of equilibrium can be observed in physical and chemical systems. Also, equilibrium can be static or dynamic in nature. A book lying on the table is an example of static equilibrium. The forces of action and reaction cancel each other and no change takes place. Thus it is a case of static equilibrium. On the other hand, when an escalator is coming down and a passenger is going up at the same speed it is a case of dynamic equilibrium. Here, because both are moving in opposite directions and at the same speed, no net change takes place. The equilibrium established in the above examples are in physical systems.

11.2 REVERSIBLE AND IRREVERSIBLE REACTIONS

Chemical reactions can be classified as : Reversible and Irreversible reactions.

11.2.1 Reversible reactions

Consider the reaction between ethanol and acetic acid. When mixed in the presence of dilute sulphuric acid they react and form ethyl acetate and water.

$$C_2H_5OH(l) + CH_3COOH(l) \xrightarrow{H^+} CH_3COOC_2H_5(l) + H_2O(l)$$

On the other hand, when ethyl acetate and water are mixed in the presence of dilute sulphuric acid the reverse reaction occurs.

 $CH_3COOC_2H_5(l) + H_2O(l) \xrightarrow{H^+} CH_3COOH(l) + C_2H_5OH(l)$

It may be noted here that the second reaction is reverse of the first one and under the same conditions, the two reactions occur simultaneously. Such reactions which occur simultaneously in opposite directions are called reversible reactions.

A reaction is said to be reversible if under certain conditions of temperature and pressure, the forward and reverse reactions occur simultaneously.

Reversible reactions are indicated by placing two half arrows pointing in opposite directions (\rightleftharpoons) between the reactants and products. Thus the above reaction is more appropriately written as

 $CH_3COOH(l) + C_2H_5OH(l) \rightleftharpoons CH_3COOC_2H_5(l) + H_2O(l)$

When ethyl acetate and water are formed in the forward reaction the reverse reaction also starts in which ethanol and acetic acid are formed. After some time the concentrations of all the reactants and products become constant. This happens when the rates of forward and reverse reactions become equal; and all the properties of the system become constant. It is said that the system has attained

Chemical Equilibrium

state of equilibration. However it may be noted that the state of equilibrium is reached only if the reaction is carried out in a closed system. At the time of equilibrium, forward and reverse reactions are taking place and it is in a state of dynamic equilibrium because no change is taking place.

A reversible reaction is said to be in the equilibrium state when the forward and backward reaction occur simultaneously at the same rate in a closed system and the concentrations of reactants and products do not change with time

A common example of reversible reactions of the type $A + B \rightleftharpoons C + D$

$$CH_3COOH + C_2H_5OH \implies CH_3COOH + H_2O$$

The following graphs Fig. 11.1 shows the equilibrium state in a reversible reaction.

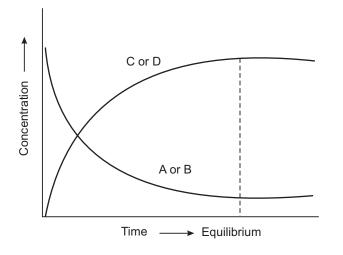


Fig. 11.1 : Equilibrium in reversible reaction

The graph depicts that the rate of forward reaction gradually decreases while the rate of backward reaction increase till they become constant and equal to each other.

11.2.2 Irreversible Reactions

Most of the reactions occur only in one direction. They are called *irreversible reactions*. For example when carbon is burnt in air to form carbon dioxide the reaction goes only in one direction i.e. in the direction of formation of carbon dioxide

 $C(s) + O_{\gamma}(g) \longrightarrow CO_{\gamma}(g)$

Strictly speaking all reactions are considered to be reversible. But the rate of reaction in one particular direction is extremely small compared to the other. Thus the reaction proceeds practically in one direction to near completion, leaving a negligibly small amount of reactant at the end.



MODULE - 5 Chemical Dynamics



Chemical Equilibrium

When hydrochloric acid is mixed with sodium hydroxide, a base, in equimolar quantities, a neutralisation reaction takes place; with the formation of salt and water.

 $HCl(aq) + NaOH(aq) \longrightarrow NaCl(aq) + H_2O(l)$

This reaction proceeds to completion in the forward direction. Similarly when a solution of silver nitrate is added to a solution of sodium chloride silver chloride is precipitated immediately.

 $NaCl (aq) + AgNO_3 (aq) \longrightarrow AgCl (s) + NaNO_3 (aq)$

11.3 CHARACTERISTICS OF EQUILIBRIUM STATE

1. The state of chemical equilibrium is reached in a reversible reaction when;

- (i) the temperature of the system attains a constant value.
- (ii) the pressure of the system attains a constant value.
- (iii) the concentrations of all the reactants and products attain constant values.

The state of equilibrium has following characteristics properties :

(i) Chemical Equilibrium is dynamic in nature

The chemical equalibrium is the result of two equal but opposite processes occurring in the forward and reverse directions and there is no "net" change occurring in the system.

(ii) Equilibrium can be attained from either side

The same state of equilibrium (characterized by its equilibrium constant which is discussed later can be reached whether the reaction is started from the reactants or products side. For example, the same equilibrium

 $N_2O_4(g) \rightleftharpoons 2NO_2(g)$

is established whether we start the reaction with N_2O_4 or NO_2 .

(iii) Equilibrium can be attained only in a closed system

Equilibrium can be attained only if no substance among, reactants or products, is allowed to escape i.e. the system is a closed one. Any system consisting of gaseous phase or volatile liquids must be kept in a closed container, e.g.

 $N_2(g) + 3H_2(g) \implies 2NH_3(g)$

A system consisting of only non-volatile liquid and solid phases can be kept even in an open container because such substances have no tendency to escape, e.g.

$$\operatorname{FeCl}_{3}(\operatorname{aq}) + 3 \operatorname{NH}_{4}\operatorname{SCN}(\operatorname{aq}) \Longrightarrow \operatorname{Fe}(\operatorname{SCN})_{3}(\operatorname{s}) + 3 \operatorname{NH}_{4}\operatorname{Cl}(\operatorname{aq})$$

Chemical Equilibrium

(iv) A catalyst can not change the equilibrium state

Addition of a catalyst speeds up the forward and reverse reactions by same extent and help in attaining the equilibrium faster. However, the equilibrium concentrations of reactants and products are not affected in any manner.

11.4 EQUILIBRIUM IN PHYSICAL PROCESSES; PHASE EQUILIBRIUM

State of equilibrium can also be reached in physical processes.

11.4.1 Liquid – Vapour Equilibrium

Let us take some quantity of a liquid in an empty container and close it. Initially the vapour pressure above the liquid will be zero. The liquid will evaporate and its vapour will fill the empty space above it.

Liquid \rightarrow Vapour

The rate of evaporation is maximum in beginning. As vapours build up, its pressure increases and the rate of evaporation slows down. Also the reverse process of condensation begins (Fig. 11.2).

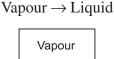




Fig. 11.2 : Liquid Vapour equilibrium

and its rate gradually increases with the increase in the vapour pressure. After some time the two rates (of evaporation and condensation) become equal and the following equilibrium is established.

 $Liquid \rightleftharpoons Vapour$

At equilibrium the vapour pressure reaches its maximum value and is known as the **saturated vapour pressure** or simply the vapour pressure. At a fixed temperature, each liquid has its own characteristic vapour pressure. The vapour pressure of a liquid increases with rise in temprature.

11.4.2 Solid – Vapour Equilibrium

Volatile solids sublime to form vapour. The situation is just similar to the liquid vapour system. When kept in a closed container at a constant temperature the following equilibrium is established.


Solid \rightleftharpoons Vapour

CHEMISTRY

MODULE - 5

Chemical Dynamics





MODULE - 5

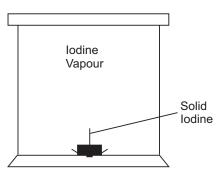


Fig. 11.3 : Solid vapour equilibrium

Such an equilibrium can be established by keeping some solid iodine in a gas jar covered with a lid. (Fig. 11.3). Gradually the purple coloured iodine vapours fill the jar and the following equilibrium is established.

 $I_2(s) \rightleftharpoons I_2(g)$

11.4.3 Solid – Liquid Equilibrium

Below its freezing point a liquid freezes spontaneously

 $Liquid \rightarrow Solid$

When heated above its melting point the solid melts spontaneously :

Solid \rightarrow Liquid

At the melting point, the two phases are in equilibrium

Solid 🗆 Liquid

because the above two processes occur simultaneously and at the same rate. Such an equilibrium is characterized by its temperature i.e. the melting point of the solid.

11.4.4 Solute – Solution Equilibria

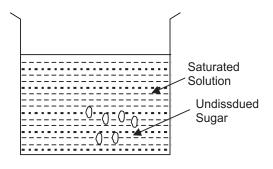


Fig. 11.4 : Solute - Solution Equilibrium

When sugar crystals are put in a saturated solution of sugar in water; it will appear that no change is taking place and sugar appears to remain undissolved. Actually, the undissolved sugar does dissolve in the saturated sugar solution; and an equal amount of sugar seperates out from the solution. The solid sugar and the sugar solution form an equilibrium system which is dynamic in nature.

sugar (s) \rightleftharpoons sugar solution (saturated)

The equilibrium is established when the rate of dissolution of sugar becomes equal to the rate of crystallisation. In general such equilibrium can be represented as

solute (s) \rightleftharpoons solution (saturated)

This equilibrium is known as Solubility Equilibrium.

11.4.5 Phase and Phase Equilibrium

You must have noticed in each of the above equilibria the system consists of two distinct parts; solid, liquid, solution or vapour. Each of these parts is called a phase.

A phase is defined as a homogenous part of a system which has uniform composition and properties throughout.

A phase is not the same as physical state. A mixture of two solids, even when powdered finely is a two phase system. This is because particles of the two solids have different chemical compositions and physical properties. Completely miscible liquids, solutions and all gaseous mixture constitute only one phase each.

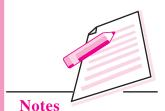
All the cases of physical equilibrium are in fact the systems in which different phases are in equilibrium; only if they contain, at least one common component. A dynamic exchange of the common component between two phases takes place. When the rates of exchange becomes equal the equilibrium is established. In solid solute and solution equilbrium the example given earlier, sugar is the common component.


11.5 EQUILIBRIUM IN HOMOGENEOUS AND HETEROGENEOUS SYSTEMS

11.5.1 Homogeneous and Heterogeneous Systems

Homogeneous system is one which has one phase. It has the same chemical composition and uniform properties throughout. It is formed by particles of molecular size only. Pure solids, liquids, gases and solutions are the examples of homogeneous systems.

MODULE - 5 Chemical Dynamics





Notes

A system consisting of only one phase is called a homogeneous system

Heterogeneous system, on the other hand has at least two phases – a mixture of solids or immiscible liquids constitutes a heterogeneous system.

Any system consisting of two or more phases is called heterogeneous system

11.5.2 Homogeneous and Heterogeneous Equilibrium Systems

Equilibrium can be established in either type of systems. Since all physical equilibria involve at least two phases, therefore these are all examples of heterogeneous equilibrium. But chemical equilibrium can be homogeneous or heterogeneous in nature. It is homogeneous if both the reactants and products are present only in one phase gas or liquid and heterogeneous if present in more than one phase. In the following sections we shall study such systems.

11.5.3 Homogeneous Chemical Equilibrium System

(a) Gas – Phase homogeneous systems

Such systems contain only gaseous reactants and products. Since all gaseous mixtures are homogeneous in nature they constitute only one phase. Following are examples of this type of equilibrium:

(i) $N_2(g) + 3H_2(g) \rightleftharpoons 2NH_3(g)$

(ii) $2N_2O_5(g) \rightleftharpoons 4NO_2(g) + O_2(g)$

(b) Liquid – Phase homogeneous systems

These are the systems in which both the reactants and products are present in only one liquid phase (as a solution) for example :

(i)
$$CH_3 COOH (l) + C_2H_5OH (l) \xrightarrow{H^+} CH_3COOC_2H_5(l) + H_2O (l)$$

(ii) $KCN (aq) + H_2O (l) \xrightarrow{HCN} (aq) + KOH (aq)$

11.5.4 Heterogeneous Chemical Equilibrium Systems

The systems in which reactants and products are present in more than one phase belong to this type. For example :

(i) Fe (s) + 4H₂O (g)
$$\implies$$
 Fe₃O₄ (s) + 4H₂ (g)
(ii) CaCO₃ (s) \implies CaO (s) + CO₂ (g)



- 1. What is a reversible reaction? Give two examples.
- 2. When does a reaction reach equilibrium state?
- 3. How would you know whether a system has reached the equilibrium state or not?
- 4. Give two examples of physical equilibrium.
- 5. Give two example each of chemical homogeneous and heterogeneous equilibria.

11.6 LAW OF MASS ACTION

Equilibrium state of a reversible reaction is characterized by its equilibrium constant, which is related to the equilibrium concentrations of all the reactants and products. The method of writing the expression for equilibrium constant was given for the first time by Guldberg and Wage in 1863 in the form of the **law of mass action** which states:

The rate at which a substance reacts is proportional to its active mass (molar concentration) and the overall rate of the reaction is proportional to the product of active masses (molar concentrations) of all the reacting substances.

For a reaction

 $A + B \longrightarrow Products$

Rate of reaction \propto [A][B]

and

= k[A][B]

where [A] = molar concentration (active mass) of A

[B] = molar concentration of B.

k = constant of proportionality and is called the specific rate constant of the reaction.

Consider a reaction

 $2A \longrightarrow Products$

It may be written as

 $A + A \longrightarrow$ Products.

According to the law of mass action state

rate
$$\propto [A] [A]$$

 $\propto [A]^2$
 $= k[A]^2$




Chemical Dynamics



299

Chemical Dynamics



MODULE - 5

For the reaction

 $aA \longrightarrow \text{Products}$ $rate \propto [A]^a$ $= k[A]^a$

For a more general reaction

$$aA + bB \longrightarrow Products$$

Rate = $k[A]^a [B]^b$

On applying the law of mass action to the reversible reaction

 $aA + bB \iff cC + dD$

the rate of the forward reaction $r_{\rm f}$ is

$$r_{\rm f} = k_{\rm f}[{\rm A}]^{\rm a}[{\rm B}]^{\rm b}$$

and the rate of the reverse or backward reaction, $r_{\rm b}$ is

 $r_{\rm b} = k_{\rm b}[\rm C]^{\rm c}[\rm D]^{\rm d}$

where $k_{\rm f}$ and $k_{\rm b}$ are the rate constants of the forward and backward reactions reversibly.

 $r_{\rm f} = r_{\rm b}$

At equilibrium

Rate of forward reaction = rate of backward reaction

or

$$k_{\rm f}[A]^{\rm a}[B]^{\rm b} = k_{\rm b}[C]^{\rm c}[D]^{\rm d}$$

Rearranging these

$$K_{eqm} = \frac{k_{f}}{k_{b}} = \frac{[C]^{c}[D]^{d}}{[A]^{a}[B]^{b}}$$

Here \mathbf{K}_{eqm} = equilibrium constant of the reaction. It is also called the concentration equilibrium constant and the symbol given is K_c .

It may be noted here that the powers of concentration terms in the expressions for rates r_f and r_b are each *equal to* the stoichiometric coefficient of the respective reactant *which is not correct* in all the cases as you will learn later in unit 16. Therefore, this derivation of equilibrium constant is not correct. We can obtain the same relation from thermodynamics or we simply accept the relation as the law of equilibrium as explained in the next section.

11.7 QUANTITATIVE ASPECT OF EQUILIBRIUM STATE

11.7.1 Law of Equilibrium and Concentration Equilibrium Constant

Consider the following equilibrium

$$H_2(g) + I_2(g) \Longrightarrow 2HI(g)$$

At equilibrium the concentrations of H_2 , I_2 and HI become constant. Also, it has been found experimentally that irrespective of the starting concentrations of H_2 and I_2 the following ratio of concentration terms always remains constant.

$$K_{c} = \frac{[HI]^{2}}{[H_{2}][I_{2}]}$$

Here $[H_2]$, $[I_2]$ and [HI] represent the equilibrium molar concentrations of H_2 , I_2 and HI respectively and K_e is called the *concentration equilibrium constant* (some times it is written simply as *K*). In general, for reversible reaction

$$aA + bB \implies cC + dD$$

at equilibrium, the following ratio of concentration terms always remains constant at a given temperature.

$$K_{c} = \frac{[\mathbf{C}]^{c} [\mathbf{D}]^{d}}{[\mathbf{A}]^{a} [\mathbf{B}]^{b}}$$

The above relation is known as the **law of equilibrium.** It may be noted here that all the concentrations values in the law of equilibrium are the equilibrium concentrations of reactants and products. The numerator of the law of equilibrium is the product of equilibrium molar concentrations of products, each term being raised to the power equal to its stoichiometric coefficient in the chemical equation and the denominator contains products of similar concentration terms of reactants.


11.7.2 Pressure Equilibrium Constant $K_{\rm p}$

In case of gases their partial pressures can also be used in place of molar concentrations (since the two are directly proportional to each other) in the law of equilibrium. The new equilibrium constant, K_p , is called the pressure equilibrium constant. For the reaction between H₂ and I₂, K_p is given by

$$K_{\rm p} = \frac{{\rm p}^2_{\rm HI}}{{\rm p}_{\rm H_2} \times {\rm p}_{\rm I_2}}$$

Here p_{H_2} , p_{I_2} and p_{HI} are the **equilibrium partial pressures** of H_2 , I_2 and HI respectively. For the general gas phase reaction :

$$a A (g) + b B (g) \rightleftharpoons c C (g) + d D (g)$$



MODULE - 5

Chemical Dynamics



$$K_{\rm p} = \frac{\mathbf{p}_{\rm C}^{\rm c} \times \mathbf{p}_{\rm D}^{\rm d}}{\mathbf{p}_{\rm A}^{\rm a} \times \mathbf{p}_{\rm B}^{\rm b}}$$

11.7.3 Relation between K_p and K_c

For a general gas phase reaction at equilibrium

$$aA(g) + bB(g) \rightleftharpoons cC(g) + dD(g)$$

The pressure and concentration equilibrium constants Kp and Kc are

$$K_{\rm p} = \frac{p_{\rm C}^{\rm c} \times p_{\rm D}^{\rm d}}{p_{\rm A}^{\rm a} \times p_{\rm B}^{\rm b}} \text{ and } K_{\rm C} = \frac{[C]^{\rm c} [D]^{\rm d}}{[A]^{\rm a} [B]^{\rm b}}$$

For a gaseous substance i, the ideal gas equation is

$$p_i V = n_i RT$$

where p_i and n_i are its partial pressure and amount in a gaseous mixture and V and T are its volume and temperature and R is the gas constant. The relation may be written as

$$p_i = \frac{n_i}{V}RT = c_i RT$$

Where c_i is the molar concentration or molarity of '*i*' expressed in moles per litre. This relation can be used for replacing the partial pressure terms in the expression for K_p .

$$K_{p} = \frac{(c_{c}RT)^{c} (c_{D}RT)^{d}}{(c_{A}RT)^{a} (c_{B}RT)^{b}}$$
$$= \frac{c_{c}^{c} c_{D}^{d}}{c_{A}^{a} c_{B}^{b}} (RT)^{(c+d)-(a+b)}$$

Using the square bracket notation for molar concentration the relation can be written as

$$K_{p} = \frac{[C]^{c} [D]^{d}}{[A]^{a} [B]^{b}} (RT)^{(n_{p} - n_{R})}$$
$$= K_{c} (RT)^{\Delta n_{g}}$$

where Δn_g is the change in the moles of gaseous substances in the reaction and is equal to the difference in the moles of gaseous products n_p and the moles of gaseous reactants, n_R . Δn_g may be zero positive or negative.

(i) In the reaction

$$H_{2}(g) + I_{2}(g) \rightleftharpoons 2HI(g)$$

Here $n_p =$ moles of the gaseous product is equal to 2

 n_{R} = moles of gaseous reactant H_{2} and I_{2} is equal to 2 (as 1 + 1).

Hence
$$\Delta n_{p} = n_{p} - n_{R} = 2 - 2 = 0$$

$$\Delta n_g = 0$$

(ii) In the reaction

 $N_{2}(g) + 3H_{2}(g) \rightleftharpoons 2NH_{3}(g)$ $n_{p} = 2, n_{R} = 1 + 3 = 4$ and $\Delta n_{g} = 2 - 4 = -2$

(iii) In the reaction involving solids and gases

$$CaCO_3 (s) \rightleftharpoons CaO (s) + CO_2 (g)$$

 $\Delta n_g = 1$

11.7.4 Expressions of Equilibrium Constant for Some Reactions

The law of equilibrium can be applied to write down expressions of $\rm K_{_c}$ and $\rm K_{_p}$ for some reactions

11.8 HOMOGENEOUS EQUILIBRIA

(i) Decomposition of N_2O_4

$$N_2O_4(g) \rightleftharpoons 2 NO_2(g)$$

$$K_{c} = \frac{[NO_{2}]^{2}}{[N_{2}O_{4}]}$$
; $K_{p} = K_{p} = \frac{p_{NO_{2}}^{2}}{p_{N_{2}O_{4}}}$

(ii) Oxidation of sulphur dioxide

$$2SO_{2}(g) + O_{2}(g) \rightleftharpoons 2SO_{3}(g)$$

$$K_{c} = \frac{[SO_{3}]^{2}}{[SO_{2}]^{2}[O_{2}]} ; K_{p} = \frac{p_{SO_{3}}^{2}}{p_{SO_{2}}^{2} \cdot p_{O_{2}}}$$

(iii) Esterification of acetic acid with ethanol

 $CH_{3}COOH(I) + C_{2}H_{5}OH(I) \rightleftharpoons CH_{3}COOC_{2}H_{5}(I) + H_{2}O(I)$

$$K_{c} = \frac{[CH_{3}COOC_{2}H_{5}][H_{2}O]}{[CH_{3}COOH][C_{2}H_{5}OH]}$$

In this reaction no gas is involved, therefore expression for K_{p} is meaningless.


CHEMISTRY

MODULE - 5 Chemical Dynamics



MODULE - 5

Chemical Dynamics



11.8.1 Heterogeneous Equilibrium

Consider the following equilibrium

$$CaCO_3(s) \rightleftharpoons CaO(s) + CO_2(g)$$

According to the law of equilibrium

$$K_{c} = \frac{[CaO][CO_{2}]}{[CaCO_{3}]}$$

Here $CaCO_3$ and CaO are pure solids. The concentration of any solid is constant at a fixed temperature therefore these are not written in expression for equilibrium constant for hetrogenous reactions. Equilibrium constants for the reaction can be written as

$$K_{\rm c} = [{\rm CO}_2]$$
 and $K_{\rm p} = {\rm Pco}_2$

Following are some more examples of heterogenous equilibrium

(i) Reaction between iron and steam

$$3 \operatorname{Fe}(s) + 4\operatorname{H}_2O(g) \rightleftharpoons \operatorname{Fe}_3O_4(s) + 4\operatorname{H}_2(g)$$

$$K_c = \frac{[\mathrm{H}_2]^4}{[\mathrm{H}_2\mathrm{O}]^4}; K_p = \frac{\mathrm{p}_{\mathrm{H}_2}^4}{\mathrm{p}_{\mathrm{H}_2\mathrm{O}}^4}$$

(ii) Liquid – Vapour Equilibrium

$$\begin{aligned} \mathbf{H}_{2}\mathbf{O}(\mathbf{I}) &\rightleftharpoons \mathbf{H}_{2}\mathbf{O}\left(\mathbf{g}\right) \\ K_{c} &= \left[\mathbf{H}_{2}\mathbf{O}; \, \mathbf{g}\right]; \, K_{p} = \, \mathbf{p}_{\mathbf{H}_{2}\mathbf{O}} \end{aligned}$$

11.9 CHARACTERISTICS OF EQUILIBRIUM CONSTANT

11.9.1 Equilibrium Constant and Chemical Equation

The expression of equilibrium constant depends upon the manner in which the chemical equation representing it is written. For the reaction

$$H_2(g) + I_2(g) \rightleftharpoons 2HI(g)$$

The equilibrium constant *K* is given by $K = \frac{[HI]^2}{[H_2][I_2]}$

When the same reaction is written as

(a)
$$\frac{1}{2}$$
 H₂(g) + $\frac{1}{2}$ I₂(g) \rightleftharpoons HI(g)

the corresponding equilibrium constant K_1 is given by

$$K_{1} = \frac{[\text{HI}]}{[\text{H}_{2}]^{\frac{1}{2}}[\text{I}_{2}]^{\frac{1}{2}}}$$

It may be noted that equilibrium constants K and K_1 are related as $K_1 = \sqrt{K}$

(b) When the reaction is written as reverse

$$2\mathrm{HI}(\mathbf{g}) \rightleftharpoons \mathrm{H}_{2}(\mathbf{g}) + \mathrm{I}_{2}(\mathbf{g})$$

$$K_2 = \frac{[H_2][I_2]}{[HI]^2}$$

Here it can be seen that

$$K_2 = \frac{1}{K}$$

Similar relationship is also observed in the pressure equilibrium constant K_p . Thus the expression of equilibrium constant depends on how the reaction is expressed in the form of a chemical equation.

11.9.2 Units of Equilibrium Constant

Units of equilibrium constant K_c or K_p depend upon the fact whether during the reactions there is any change in the moles of substance or not.

(a) The reactions in which there is no change in moles of substance i.e.

 $\Delta n = 0.$

The equilibrium constant for such reaction has no units. For example in the reaction between H_2 and I_2

$$H_{2}(g) + I_{2}(g) \rightleftharpoons 2HI(g)$$

$$K_{c} = \frac{[HI]^{2}}{[H_{2}][I_{2}]} \qquad K_{p} = \frac{p_{HI}^{2}}{p_{H_{2}} \cdot p_{I_{2}}}$$

$$K_{c} = \frac{(\text{mol } L^{-1})^{2}}{(\text{mol } L^{-1})(\text{mol } L^{-1})} \qquad K_{p} = \frac{\text{bar}^{2}}{(\text{bar})(\text{bar})}$$

 \therefore Hence K_p and K_c have no units in such cases.

(b) The reaction where there is change in the moles of substance i.e. $\Delta n \neq 0$.





MODULE - 5 Chemical Dynamics



The equilibrium constant for such reactions has units which depend upon the change in moles of substances.

For example :

$$N_{2}(g) + 3H_{2}(g) \rightleftharpoons 2NH_{3}(g)$$
$$\Delta n = \Delta n_{P} - \Delta n_{R}$$
$$= 2 - 4 = -2$$

The units of K_c for this reaction would be $(mol L^{-1})^{-2}$ or $L^2 mol^{-2}$ and those of K_p would be bar⁻² as shown below :

The equilibrium constant for such reactions are

$$K_{c} = \frac{[\mathrm{NH}_{3}]^{2}}{[\mathrm{N}_{2}][\mathrm{H}_{2}]^{3}} \qquad K_{p} = \frac{p_{\mathrm{NH}_{3}}^{2}}{p_{\mathrm{N}_{2}} \times p_{\mathrm{H}_{3}}^{3}}$$
$$K_{c} = \frac{(\mathrm{mol} \ \mathrm{L}^{-1})^{2}}{(\mathrm{mol} \ \mathrm{L}^{-1})(\mathrm{mol} \ \mathrm{L}^{-1})^{3}}$$
$$= (\mathrm{mol} \ \mathrm{L}^{-1})^{-2}$$
$$= \mathrm{L}^{2} \ \mathrm{mol}^{-2}$$
$$K_{p} = \frac{\mathrm{pressure}^{2}}{\mathrm{pressure} \ \mathrm{pressure}^{3}}$$
$$= \mathrm{pressure}^{-2}$$
$$= \mathrm{bar}^{-2}$$
For the reaction $\mathrm{PCl}_{5}(\mathrm{g}) \implies \mathrm{PCl}_{3}(\mathrm{g}) + \mathrm{Cl}_{2}(\mathrm{g})$

 $\Delta n = 2 - 1 = 1$. Therefore,

The units for $K_{\rm c}$ and $K_{\rm p}$ are

 $K_{\rm c} = {\rm mol} \ {\rm L}^{-1}$ and $K_{\rm p} = {\rm bar}$

11.9.3 Significance of the Magnitude of K

The equilibrium constant of a reaction has a constant and characteristic value at a given temperature. The changes in starting concentration, pressure and the presence of a catalyst do not change the value of the equilibrium constant. However if the temperature is changed. The value of the equilibrium constant also changes.

The magnitude of the equilibrium constant is a measure of the extent upto which a reaction proceeds before the equilibrium is reached. The magnitude of K is large when the products are present in larger amounts than the reactants in the equilibrium mixture. For the reaction

 $H_2(g) + I_2(g) \rightleftharpoons 2 HI(g)$ $K_c = 90 \text{ at } 298 \text{ K}$

and for 2CO (g) + O₂ (g) \rightleftharpoons 2 CO₂ (g) $K_c = 2.2 \times 10^{22}$ at 1000 K.

A large value of K_c for the second reaction indicates that amount of products is much more than the reactants present at the time of equilibrium. Thus the magnitude of equilibrium constant tells us about the position of the equilibrium.

11.9.4 Calculation of Equilibrium Constants

Equilibrium constants K_c and K_p can be calculated if the equilibrium concentrations or partial pressures are known or can be obtained from the given data. The following examples illustrate the calculations.

Example 11.1 : Calculate the equilibrium constant for the reaction

$$A(g) + B(g) \rightleftharpoons C(g) + D(g)$$

If at equilibrium 1 mol of A, 0.5 mole of B, 3.0 mole of C and 10 mol of D are present in a one litre vessel.

Solution : From the law of equilibrium

$$K_{c} = \frac{[C][D]}{[A][B]}$$

Since the volume of the vessel is one litre, the number of moles of A, B, C and D are equal to their concentrations. Thus

 $[A] = 1 \mod L^{-1}$, $[B] = 0.5 \mod L^{-1}$, $[C] = 3.0 \mod L^{-1}$ and $[D] = 10 \mod L^{-1}$ and

$$K_{\rm c} = \frac{(3.0 \text{ mol } \text{L}^{-1}) (10 \text{ mol } \text{L}^{-1})}{(1 \text{ mol } \text{L}^{-1}) (0.5 \text{ mol } \text{L}^{-1})}$$
$$= \frac{3.0 \times 10}{1 \times 0.5} = 60$$

Example 11.2 In an experiment carried out at 298 K, 4.0 mol of NOCl were placed in a 2 litre flask and after the equilibrium was reached 1.32 mol of NO were formed. Calculate K_c at 298 K for the reaction

 $2\text{NOCl}(g) \rightleftharpoons 2 \text{ NO}(g) + \text{Cl}_2(g)$


Solution Calculation of equilibrium concentrations

(i)
$$[NO] = \frac{No. of moles of NO}{Volume} = \frac{1.32 \text{ mol}}{2L} = 0.66 \text{ mol } L^{-1}$$

(ii) $[Cl_2] = \frac{No. of moles of Cl_2}{Volume} = \frac{\frac{1}{2}(No. of moles of NO)}{Volume}$

CHEMISTRY

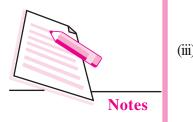
MODULE - 5 Chemical Dynamics



307

MODULE - 5

Chemical Dynamics



$$= \frac{1.32 \text{ mol}}{2 \times 2L} = 0.33 \text{ mol } L^{-1}$$

(NOC1] = $\frac{\text{No. of moles of NOC1}}{\text{Volume}} = \frac{(\text{Initial moles - moles decomposed})}{\text{Volume}}$
$$= \frac{(4.0 - 1.32) \text{ mol}}{2 \text{ L}} = \frac{2.68 \text{ mol}}{2 \text{ L}} = 1.34 \text{ mol } L^{-1}$$

For the reaction

 $2\text{NOCl}(g) \rightleftharpoons 2\text{NO}(g) + \text{Cl}_2(g)$

$$K_{c} = \frac{[\text{NO}]^{2} [\text{Cl}_{2}]}{[\text{NOCI}]^{2}} = \frac{(0.66 \text{ mol } \text{L}^{-1})^{2} (0.33 \text{ mol } \text{L}^{-1})}{(1.34 \text{ mol } \text{L}^{-1})^{2}} = \frac{(0.66)^{2} \times 0.33}{(1.34)^{2}}$$
$$= 0.080 \text{ mol } \text{L}^{-1}$$
$$K_{c} = 0.080 \text{ mol } \text{L}^{-1}$$

Example 11.3 : 2 moles of HI were heated in a vessel of one litre capacity at 713 K till the equilibrium was reached. At equilibrium HI was found to be 25% dissociated. Calculated K_c and K_p for the reaction.

Solution Initial moles of HI = 2

Moles of HI dissociated = $\frac{25 \times 2}{100}$ = 0.5 mol Moles of HI at equilibrium = 2.0 - 0.5 = 1.5 mol The dissociation of HI occurs as $2 \text{HI}(g) \rightleftharpoons$ $H_2(g)$ $I_{2}(g)$ +2 0 0 Initial moles (2 - 0.5)0.25 Equilibrium moles 0.25 1.5 mol 0.25 mol 0.25 mol Volume of reaction vessel 1L 1L 1L Equilibrium concentration 1.5 mol L⁻¹ 0.25 mol L⁻¹ 0.25 mol L-1

For the reaction

$$K_{c} = \frac{[H_{2}][I_{2}]}{[HI]^{2}} = \frac{(0.25 \text{ mol } L^{-1}) (0.25 \text{ mol } L^{-1})}{(1.5 \text{ mol } L^{-1})^{2}}$$
$$= \frac{(0.25)^{2}}{(1.5)^{2}} = 0.028$$

CHEMISTRY

Also $K_p = K_c (RT)^{\Delta n_g}$ For this reaction $\Delta n_g = n_p - n_R = 2 - 2 = 0$

$$\therefore K_{\rm p} = K_{\rm c} = 0.028$$

Example 11.4 : Calculate K_p for the reaction $\text{COCl}_2 \rightleftharpoons \text{CO} + \text{Cl}_2$ in atm and Nm⁻². The equilibrium partial pressures of COCl_2 , CO and Cl₂ are 0.20, 0.16 and 0.26 atm respectively.

$$(1 \text{ atm} = 101300 \text{ Nm}^{-2})$$

Solution : (i) K_{p} in atmospheres

$$\operatorname{COCl}_{2}(g) \rightleftharpoons \operatorname{CO}(g) + \operatorname{Cl}_{2}(g)$$

$$K_{p} = \frac{p_{co} \times p_{Cl_{2}}}{p_{COCl_{2}}} = \frac{(0.16 \operatorname{atm})(0.26 \operatorname{atm})}{(0.20 \operatorname{atm})} = \frac{0.16 \times 0.26}{0.20} \operatorname{atm}$$

= 0.21 atm.

(ii) K_p in Nm⁻²

 $K_{\rm p} = 0.21$ atm and 1 atm = 101300 Nm⁻² $\therefore K_{\rm p} = (0.21 \text{ atm}) (101300 \text{ Nm}^{-2} \text{ atm}^{-1}) = 21273 \text{ Nm}^{-2}$

p (1) m (1) for a second symptom of moles of other all and a section

Example 11.5 : When equal number of moles of ethanol and acetic acid were mixed at 300 K, two-third of each had reacted when the equilibrium was reached. What is the equilibrium constant for the reaction?

 $CH_{3}COOH(l) + C_{2}H_{5}OH(l) \rightleftharpoons CH_{3}COOC_{2}H_{5}(l) + H_{2}O(l)$

Solution : Let *n* moles each of acetic acid and ethanol be mixed initially. Then

the number of moles each reacted = $\frac{2}{3} n$.

Let V be the volume of the reaction mixture in litres.

Equilibrium concentration
$$\frac{n}{3V}$$
 $\frac{n}{3V}$ $\frac{2n}{3V}$ $\frac{2n}{3V}$ $\frac{2n}{3V}$ $\frac{2n}{3V}$

MODULE - 5



MODULE - 5

Chemical Dynamics



$$K_{c} = \frac{[CH_{3}COOC_{2}H_{5}][H_{2}O]}{[CH_{3}COOH][C_{2}H_{5}OH]}$$
$$= \frac{\left(\frac{2n}{3V}\right)\left(\frac{2n}{3V}\right)}{\left(\frac{n}{3V}\right)\left(\frac{n}{3V}\right)} = 2 \times 2 = 4$$
$$K_{c} = 4$$

INTEXT QUESTIONS 11.2

1. For a reversible reaction

$$2A + B \rightleftharpoons 3C + 3D$$

Write the expression for the equilibrium constant

- 2. What is the relation between K_p and K_c .
- 3. (i) Apply the law of equilibrium to the following and write the expression for K_p and K_c .

(a)
$$\operatorname{CO}_2(g) + \operatorname{H}_2(g) \rightleftharpoons \operatorname{CO}(g) + \operatorname{H}_2\operatorname{O}(g)$$

(b) $I_2(s) \rightleftharpoons I_2(g)$

(ii) For the above reaction write equation for K_p and K_c .

4. The equilibrium constant for the reactions (i) $N_2(g) + 3H_2(g) \rightleftharpoons 2NH_3(g)$

(ii)
$$\frac{1}{3}N_2(g) + H_2(g) \rightleftharpoons \frac{2}{3}NH_3$$

are K_1 and K_2 respectively. What is the relation between them.

5. What is the significance of the magnitude of equilibrium constant?

11.10 FACTORS AFFECTING EQUILIBRIUM STATE

Supposing a reaction has reached the equilibrium state and then some conditions like concentrations, temperature, pressure etc. are changed, would it be affecting the equilibrium state. If yes how?

In this section, we shall discuss these questions.

The state of equilibrium is in a dynamic balance between forward and backward reaction. This balance can be disturbed by changing concentration, temperature or pressure. If done so a certain net change occurs in the system. The direction of change can be predicted with the help of Le-Chatelier's principle.

11.10.1 Le Chatelier's Principles

It states that when a system in equilibrium is disturbed by a change in concentration, pressure or temperature, a 'net' change occurs in it in a direction that tends to decrease the disturbing factor.

The prinicple can be applied to various situations.

11.10.2 Change in Concentration

Consider the state of equilibrium for the formation of ammonia from nitrogen and hydrogen.

 $N_2(g) + 3H_2(g) \implies 2NH_3(g), \Delta H = -92.4 \text{ kJ/mol}$

The concentration of nitrogen, hydrogen and ammonia become constant at the point of equilibrium. Now if any amount of reactants or ammonia is added or removed their concentration will change and the equilibrium will get disturbed.

(i) **Increase concentration of reactant :** When the concentration of either nitrogen or hydrogen is increased; a net forward reaction will take place which consumes the added reactant.

(ii) Increase in the concentration of any product : If the concentration of product ammonia is increased, a net backward reaction would take place to utilise the added ammonia.

11.10.3 Change in Pressure

Change in pressure affects equilibrium involving gaseous phase either in a homogeneous or hetrogeneous system.

Le Chatelier's prinicple for systems involving gases can be studied as follows :

(i) When the number of moles of products is more than the total number of moles of reactants as in the following system

$$N_2O_4(g) \implies 2NO_2(g)$$

Increase in total pressure keeping the temperature constant, will cause a decrease in volume. This means that the number of moles per unit volume will increase. A net change will take place in the equilibrium in the direction where the number of moles decrease i.e. backward direction.


(ii) When the number of moles of products is less than reactants. As in the following case

$$N_2(g) + 3H_2(g) \implies 2NH_3(g)$$

CHEMISTRY

MODULE - 5 Chemical Dynamics





MODULE - 5

According to Le Chatelier's principle increase in total pressure will bring a net change to the equilibrium in the direction where the total number of moles is decreasing i.e. to the product side as $\Delta n_g = 2$. Decrease in total pressure will bring the net change to equilibrium in the direction where the total number of moles is increasing i.e. backward direction.

(iii) When there is no change in the total number of moles of reactant and product as in the following state of equilibrium.

$$H_2(g) + I_2(g) \longrightarrow 2HI$$

There is no net change in equilibrium state when pressure is changed.

11.10.4 Change of Temperature

According to Le Chatelier's prinicple when the temperature is changed (increased or decreased) the equilibrium system reacts to nullify the change in heat content. However, the net change in equilibrium is directed by the exothermic or endothermic nature of reaction.

(i) Exothermic equilibrium : For the following system of equilibrium of exothermic nature :

$$N_2(g) + 3H_2(g) \longrightarrow 2NH_3(g); \quad \Delta H = -92.4 \text{ kJ/mol}$$

according to Le Chatelier's prinicple increase in temperature brings a net change in the equilibrium state in that direction where this extra heat is consumed. The net change is in the backward direction and some ammonia will decompose producing nitrogen and hydrogen. Similarly if the temperature is decreased the equilibrium shifts to the forward direction.

(ii) Endohermic equilibrium

 $N_2(g) + O_2(g) \longrightarrow 2NO(g); \qquad \Delta H = + 180.7 \text{ kJ/mol}^{-1}$

If the temperature is increased the added heat will be absorbed by the reactant and the net change takes place to the equilibrium in the forward direction. If the temperature in decreased it will bring a 'net' change to equilibrium in the backward direction i.e. direction in which it is exothermic.

Addition of a Catalyst : It does not affect the equilibrium. However it helps to achieve the equilibrium faster.

11.10.5 Applications of Le Chatelier's Principle

It can be applied to physical as well as chemical equilibria

(A) Physical Equilibria

(1) Melting of Ice

Ice \Rightarrow Water ; $\Delta H = + 6 \text{ kJ/mol}^{-1}$

The change of ice to water is endothermic process. According to Le Chatelier's principle if the temperature is increased the net change will take place in the forward direction some ice will melt into water.

When the pressure is increased on the equilibrium system, then the volume should decrease; according to Le Chatelier's principle the net change in equilibrium takes place in the forward direction and ice melts. Therefore, ice melts on increasing the pressure.

(2) Vaporization of Water

Water(1) \rightleftharpoons Water vapour; $\Delta H = +$ ve

This process occurs with a large increase in volume since $\Delta n_g = 1 - 0 = +1$, and it occurs with absorption of heat.

Increasing the temperature results in more vapour formation (endothermic process). Since $\Delta n_g = +1$, increase in pressure results in a net change in equilibrium in the backward direction as the volume of water vapours is more than that of liquid water for a given mass of water.

(3) Solubility Equilibrium

The equilibrium is

Solute (s) \rightleftharpoons Solute (solution)

The process of dissolution can be endothermic or exothermic. In case of solutes like KCl, KNO₃ and NH₄Cl, ΔH is positive (endothermic) and more solute will dissolve on heating. Thus, the solubility increases with rise in temperature. In case of solutes like KOH and NaOH the ΔH is negative (exothermic) and their solubility decreases on heating.

(B) Chemical Equilibra

(1) Favourable Conditions for Synthesis of Ammonia : This reaction is of great industrial importance. During the synthesis of ammonia such conditions are maintained which favour the 'net' forward reaction namely low temperature and high pressure. Addition of catalyst makes the reaction occur fast. Besides, nitrogen and hydrogen gases are continuously fed into the reaction chamber and ammonia is continuously removed. All this keeps the system under stress and equilibrium is never permitted to be attained, so that the synthesis of ammonia continues to occur.

MODULE - 5 Chemical Dynamics



CHEMISTRY

MODULE - 5 Chemical Dynamics



Chemical Equilibrium

In industry the reaction is carried out at 450 °C and 200 atm pressure in the presence of finely divided iron (catalyst) and molybdenum (promotor)

(2) Formation of SO₃

The reaction

 $2SO_{2}(g) + O_{2}(g) \rightleftharpoons 2SO_{3}(g); \Delta H = -ve$

is extothermic and $\Delta n_g = 2 - 3 = -1$. Formation of SO₃ will be favoured by high pressure and low temperature in the presence of a catalyst.

(3) Formation of NO

The reaction

 $N_2(g) + O_2(g) \rightleftharpoons 2NO(g); \qquad \Delta H = + ve$

is endothermic and $\Delta n_g = 2 - 2 = 0$. The reaction is not affected by pressure changes and is favoured at high temperature. Presence of a suitable catalyst would be helpful.

INTEXT QUESTIONS 11.3

- 1. What is Le Chatelier's principle?
- 2. What are the factors that can affect a system at equilibrium?
- 3. What will happen to solid-vapour equilibrium when the temperature and pressure are decreased.
- 4. (a) Which of the following will result in 'net' forward reaction in case of

A (g) + 2B (g)
$$\rightleftharpoons$$
 C (s) + D (g); Δ H = + ve

- (i) addition of C
- (ii) addition of A
- (iii) decrease in pressure
- (iv) increase in temperature
- (b) What are the most favourable conditions for the formation of C and D?

WHAT YOU HAVE LEARNT

• A chemical reaction is said to be reversible under certain conditions, if along with the reactants forming the products, the products also react and form back the reactants simultaneously.

- Reversible reactions do not reach completion stage and result in a state of equilibrium which is reached when two opposite processes occur at the same rate.
- The macroscopic properties of the system do not change once the equilibrium has been established.
- Irreversible reactions are in fact the reversible reactions in which the equilibrium is reached only when a negligible amount of the reactants is left unreacted.
- Chemical equilibrium is dynamic in nature. It can be attained by starting the reaction from any side and only in a closed system.
- When equilibrium is reached as a result of two opposite physical changes, it is called physical equilibrium and when as a result of two opposite chemical changes it is called chemical equilibrium.
- A phase is a homogeneous system or a part of a system which has same composition and uniform properties throughout. It is not same as physical state.
- A system with only one phase is called a homogeneous system and the one with more than one phases is called heterogeneous system.
- Chemical equilibrium can be homogeneous or heterogeneous while physical equilibrium is always heterogeneous.
- For a general reaction $aA + bB \rightleftharpoons cC + dD$ according to the law of equilibrium, the equilibrium constant *K* is given by the expression

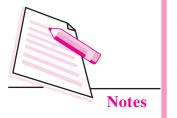
$$K = \frac{\left[\mathbf{C}\right]^{c} \left[\mathbf{D}\right]^{d}}{\left[\mathbf{A}\right]^{a} \left[\mathbf{B}\right]^{b}}$$

- Concentration equilibrium constant K_c is obtained when molar concentration are used for calculating K. Concentrations of pure solids and liquids are constant and are not included in the expression of K_c .
- In case of gaseous systems, the concentration of gases are expressed in terms of their partial pressures. The equilibrium constant thus obtained is called the pressure equilibrium constant, K_p .
- The relation between K_p and K_c is $= K_c (RT)^{\Delta n_g}$ where Δn_g is the change in the number of moles of gaseous substances during the reaction.
- Expression of equilibrium constant depends upon how the chemical equation is written for the reaction.

MODULE - 5 Chemical Dynamics



MODULE - 5 Chemical Dynamics



- Magnitude of the equilibrium constant is a measure of how close the reaction is to the completion stage.
- Units of *K* depends upon the change in the number of moles of the substances during the reaction.
- Concentration, pressure and temperature can affect the equilibrium systems and the affect can be qualitatively predicted by Le Chatelier's principle which states that when a system at equilibrium is disturbed by changing concentration, pressure or temperature, a 'net' change occurs in the direction that tends to neutralize the effect of the disturbing factor.
- Changes in concentration and pressure do result in some chemical reaction, but the value of the equilibrium constant is not changed.
- A catalyst does not change the equilibrium constant. It only helps in reaching the equilibrium state quicker.
- A change in temperature change the value of the equilibrium constant.

TERMINAL EXERCISE

- 1. What do you understand by reversible and irreversible reactions? Give one example of each.
- 2. What is physical equilibrium? Give one example?
- 3. Give characteristics of equilibrium state.
- 4. Is the phase same as physical state? Illustrate your answer with one example of each.
- 5. How do homogeneous and heterogeneous systems differ from each other? Which of the following are homogeneous systems?
 - (a) Liquid \rightleftharpoons Vapour
 - (b) N_2O_4 (g) \rightleftharpoons 2NO₂ (g)
 - (c) NH_4Cl (s) $\rightleftharpoons NH_3$ (g) + HCl (g)
 - (d) CH_3COOH (l) + C_2H_5OH (l) \rightleftharpoons $CH_3COOC_2H_5$ (l) + H_2O (l)
- 6. What are K_p and K_c ? Derive a relation between them.
- 7. Write down the expression of K_c for the following. Also give units in each case.

(a)
$$N_2O_5$$
 (g) \rightleftharpoons $2NO_2$ (g) $+ \frac{1}{2} O_2$ (g)

(b) $CH_4(g) + H_2O(l) \rightleftharpoons CO(g) + 3H_2(g)$

(c)
$$\text{FeCl}_3(\text{aq}) + 3\text{NH}_4\text{SCN}(\text{aq}) \rightleftharpoons \text{Fe}(\text{SCN})_3(\text{aq}) + 3\text{NH}_4\text{Cl}(\text{aq})$$

- 8. Write down the expression of K_p for the following and give its units (in terms of atmosphere) in each case
 - (a) $CO_2(g) + H_2(g) \rightleftharpoons CO(g) + H_2O(l)$
 - (b) $3Fe(s) + 4H_2O(l) \rightleftharpoons Fe_3O_4(s) + 4H_2(g)$
 - (c) $2SO_3$ (g) $\rightleftharpoons 2SO_2$ (g) + O_2 (g)
- 9. Give the relation between K_c and K_p for the reaction. CaCO₃ (s) \rightleftharpoons CaO (s) + CO₂ (g)
- 10. Using the relaction between K_p and K_c write the expression of
 - (i) K_p for the reactions given in Q. No.7
 - (ii) K_c for the reactions given in Q. No.8
- 11. List the factors that can affect
 - (i) a system at equilibrium and
 - (ii) equilibrium constant of a system
- 12. State the Le Chatelier's Principle.
- 13. What will be the effect of the following factors on the following systems at equilibrium?

 $2 X (g) \rightleftharpoons 2Y (s) + Z (g); \Delta H = + ve$

- (i) Addition of X,
- (ii) removal of Z
- (iii) addition of a catalyst
- (iv) increasing the pressure and
- (v) increasing the temperature.
- 14. 5 moles of HI were produced by the reaction between 7.5 moles of H_2 and 2.6 moles of I_2 vapours at 444°C. What is the equilibrium constant of the reaction

 $H_{2}(g) + I_{2}(g) \rightleftharpoons 2HI(g)$

15. The equilibrium constant K_p for the reaction

 $N_2O_4(g) \rightleftharpoons 2NO_2(g)$

at 333 K is found to be 1.33 atm under a total pressure of 1 atm. Calculate $K_{\rm p}$ for the reaction

 $2NO_2(g) \rightleftharpoons N_2O_4(g)$

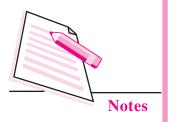
at 333 K and under 1 atm pressure.

CHEMISTRY





MODULE - 5 Chemical Dynamics



16. At 444 °C, 0.30 mole of H_2 and 0.30 mole of I_2 were taken in a one litre flask. After some time the equilibrium $H_2(g) + I_2(g) \square 2HI(g)$ was established and it was found that the concentration of I_2 decreased to 0.06 mol L⁻¹. Calculate the value of K_c for the reaction at this temperature.

17. The equilibrium constant for the reaction.

 $CH_3COOH(l) + C_2H_5OH(l) \rightleftharpoons CH_3COOC_2H_5(l) + H_2O(l)$ is 4.0.

What will be the composition of the equilibrium mixture if 1 mole of acetic acid is taken with 8 moles of ethanol?

18. K_c for the reaction

 $N_{2}(g) + 3H_{2}(g) \rightleftharpoons 2NH_{3}(g)$

at 400°C was found to be 0.5 L² mol⁻². Calculate K_p of this reaction in atm.

ANSWERS TO INTEXT QUESTIONS

11.1

1. A chemical reaction is said to be reversible, if under certain conditions its products also react and form back the reactants.

Examples :

 $H_{2}(g) + I_{2}(g) \rightleftharpoons 2HI(g)$

 $2SO_2(g) + O_2(g) \rightleftharpoons 2SO_3(g)$

- 2. A reaction reaches an equilibrium state when two opposing reactions occur at the same rate and balance each other at a particular temperature.
- 3. When a system reaches the equilibrium state, its temperature, pressure and concentrations of all the reactants and products do not change any further with time.
- 4. (i) Water-vapour system in a closed container at a constant temperature.
 - (ii) A saturated solution containing some undissolved solute at a constant temperature.
- 5. (i) Homogeneous systems :

$$\begin{split} &H_{2}(g)+I_{2}(g)\rightleftharpoons 2HI(g)\\ &2SO_{2}(g)+O_{2}(g)\rightleftharpoons 2SO_{3}(g) \end{split}$$

(ii) Heterogeneous systems :

 $CaCO_3 (s) \rightleftharpoons CaO (s) + CO_2(g)$ $Zn (s) + CuSO_4 (aq) \rightleftharpoons Cu (s) + ZnSO_4 (aq)$

11.2

- 1. $K = \frac{[C]^3 [D]^3}{[A]^2 [B]}$
- 2. $K_{\rm p} = K_{\rm c} (\rm RT)^{\Delta n_g}$

3. (i) (a)
$$K_{c} = \frac{[CO][H_{2}O]}{[CO_{2}][H_{2}]}; K_{p} = \frac{p_{CO} \times p_{H_{2}O}}{p_{CO_{2}} \times p_{H_{2}}}$$

(b)
$$K_{c} = [I_{2}]; K_{p} = P_{I_{2}}$$

(ii) For the first reaction $\Delta n_g = (1+1) - (1-1) = 0$, hence $K_c = K_p$ while for the second reaction $\Delta n_g = 1 - 0 = +1$

$$\therefore \quad K_{p} = K_{c} (RT) \text{ or } K_{c} = \frac{K_{p}}{RT} \text{ or } K_{c} < K_{p}$$

4.
$$K_1 = \frac{[\mathrm{NH}_3]^2}{[\mathrm{N}_2][\mathrm{H}_2]^3}$$
 and $K_2 = \frac{[\mathrm{NH}_3]^{2/3}}{[\mathrm{N}_2]^{1/3}[\mathrm{H}_2]}$

$$\therefore \quad K_1 = [K_2]^3.$$

5. It is a measure of the extent up to which a reaction proceeds before the equilibrium is reached.

11.3

- 1. Le Chatelier's principle states that when a system at equilibrium is disturbed by changing concentration, pressure or temperature, a 'net' change occurs in a direction that tends to neutralize the effect of the disturbing factor.
- 2. Changes in pressure, temperature and concentrations of reactants or products.
- 3. When the temperature is decreased some vapour will condense and when the pressure is decreased some solid will sublime.
- 4. (a) (ii) and (iv)

(b) High temperature, increase in pressure, presence of a catalyst and continuous removal of D.

CHEMISTRY





MODULE - 5

Chemical Dynamics



12

IONIC EQUILIBRIUM

In the first lesson of this module you learnt about chemical equilibrium, its types and the factors affecting the state of equilibrium. In this the lesson you will learn about the equilibria involving ionic species. The equilibria involving acids and bases are critically important for a wide variety of reactions. The use of buffer solutions for *p*H control is of significance in living systems, agriculture and industrial processes. Similarly, the solubility equilibrium established in the solutions of sparingly soluble salts is also very important. For example, our bones and teeth are mostly calcium phosphate, $Ca_3(PO_4)_2$, a slightly soluble salt. We would focus our attention primarily on the acid- base and the solubility equilibria and some interrelated aspects concerning these equilibria such as *p*H, buffer solutions and common ion effect. In this process you would apply the concepts learnt in the first lesson.



After reading this lesson, you will be able to:

- Differentiate between strong and meak electrolyte ;
- Correlate the degree of dissociation and dissociation constant of a weak electrolyte
- define and explain various concepts of acids and bases;
- define conjugate acid-base pairs and identify them in an acid-base equilibrium;
- derive the expressions for the ionisation constants of weak acids and bases;
- correlate the ionisation constants and the strength of acids and bases;
- explain self ionisation of water and derive an expression for its ionic product;
- define pH and correlate it with the nature of aqueous solutions- neutral, acidic or basic;

Ionic Equilibrium

- define and explain common ion effect in ionisation of weak acids and bases;
- define buffer solutions;
- apply Henderson equation to calculate the pH of acidic and basic buffers;
- explain hydrolysis of salts with the help of chemical equations;
- express solubility equilibrium with the help of an equation;
- identify the relationship between solubility and solubility product for salts of AB, AB₂ A₂B and A₂B₃ types;
- illustrate and explain the common ion effect on solubility equilibrium and
- recall some applications of common ion effect.

12.1 STRONG AND WEAK ELECTROLYTIES

Electrolytes are the compounds which when dissolved in water produce ions in their solutions. These ions are free to move about and can carry electric charge through the solution when an electric field is applied. Such solutions are therefore good conductors of electricity. Thus, electrolytes are the compounds whose solutions can conduct electricity.

Many electrolytes, when dissolved in water, are almost completely converted into ions. Such electrolytes are called **strong electrolytes.** All ionic compounds like NaCl, KCl, KNO₃, NH₄Cl and some colvent compounds like HCl. etc are strong electrolytes. In their case, the process of formation of ions (ionization or dissociation) is represented with the help of a single arrow.

 $NaCl(aq) \rightarrow Na^+(aq) + Cl^-(aq)$

 $HCl(g) + H_2O(l) \rightarrow H_3O^+(aq) + Cl^-(aq)$

On the other hand, many electrolytes ionize only partially. Such electrolytes are called **weak electrolytes**. Many covalent compounds like CH_3COOH , NH_4OH , $C_6H_5NH_2$ are weak electrolytes. In its solution, such a compound is present partly in the unionized molecular form and partly in the form of ions. A dynamic equilibrium is established between the two forms when the rate of ionization of molecules to form ions and the rate of combination of ions to form molecules become equal. An equilibrium involving ions is called **ionic equilibrium**. This equilibrium between unionized molecules and the ions is represented by 'reversible arrows'. For example:

 $CH_3COOH(l) + H_2O(l) \rightleftharpoons H_3O^+(aq) + CH_3COO^-(aq)$

The extent to which a weak electrolyte ionizes is expressed with the help of its **degree of ionization**, α . It is defined as the fraction or percentage of the total amount (or concentration) of the electrolyte that is present in the form of ions.





MODULE - 5

Chemical Dynamics



Ionization of Weak Electrolytes

Ionization of a weak electrolyte, AB, is represented as:

$$AB(aq) + H_2O(l) \rightleftharpoons A^{n+}(aq) + B^{n-}(aq)$$

For this equilibrium, the law of equilibrium can be written as:

$$K = \frac{[A_{(aq)}^{n+}][B_{(aq)}^{n-}]}{[AB(aq)]}$$
(1)

K is called **ionization constant or dissociation constant** *of* the electrolyte. It is a characteristic property of the electrolyte. It depends upon temperature.

Since AB is a weak electrolyte, its ionization is not complete. Let α be its degree of ionization. If the initial concentration of the electrolyte is $c \mod dm^{-3}$, the amount of AB ionized at equilibrium would be $c\alpha \mod dm^{-3}$. Hence, the concentrations of Aⁿ⁺(aq) and Bⁿ⁻(aq) would be $c\alpha \mod dm^{-3}$ each. The concentration of unionized AB will be $c - c\alpha$ or $c(1-\alpha)$. These equilibrium concentrations are generally represented along with the equilibrium, as shown below.

$$AB(aq) + H_2O(l) \rightleftharpoons A^{n+}_{(aq)} + B^{n-}_{(aq)} (3)$$

Initial concentrations (mol dm⁻³)
Equilibrium concentrations/(mol dm⁻³) $c(1-\alpha)$ $c\alpha$ $c\alpha$

Putting these concentrations in the expression for equilibrium constant (1)

$$K = \frac{(c\alpha)(c\alpha)}{c(1-\alpha)} = \frac{c\alpha^2}{1-\alpha}$$
(2)

For weak electrolytes, generally α is very small and it can be neglected in comparison to l, i.e.

 $(1-\alpha) \simeq 1$

With this approximation, the expression of K simplifies to

$$K = c\alpha^2$$

$$\alpha = \sqrt{\frac{K}{c}}$$

and

(3)

Ionic Equilibrium

This expression for α is known as *Ostwald's Dilution Law*. According to it α , the degree of ionization of a weak electrolyte depends upon:

- (i) temperature (since K depends upon T)
- (ii) concentration of the electrolyte, c.

At a constant temperature, α is inversely proportion to the square root of the concentration. Qualitatively, α increases with the dilution of the solution.

Example: Calculate the degree of ionization of NH₄OH in 0.001 M solution at 25°C. The ionisation constant of NH₄OH is 1.8×10^{-5} mol dm⁻³ at 25°C.

Solution:

According to the Ostwald's dilution law

$$\alpha = \sqrt{\frac{K}{c}}$$
$$= \sqrt{\frac{1.8 \times 10^{-5}}{0.001}}$$
$$= 0.134$$

12.2 GENERAL CONCEPTS OF ACIDS AND BASES

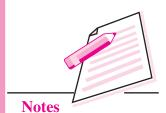
You are quite familiar with the terms acid, base, acidic and acidity etc. But how do we define an acid or a base? There is no general definition of acids and bases. There are three different concepts of acids and bases (proposed by Arrhenius, Brønsted and Lowry and Lewis respectively) which are well known. Each of these emphasize a different aspect of acid - base chemistry. Let us try to understand these concepts.

12.2.1 Arrhenius Concept

The most commonly used concept of acids and bases was developed by Svante Arrhenius (1884). According to this concept an acid is a substance that is capable of producing hydrogen ion (H^+) by dissociating in aqueous solution. The reaction can be represented as

$$HA(aq) \longrightarrow H^{+}(aq) + A^{-}(aq)$$
(12.1)

Where HA represents the acid and A^- refers to the acid molecule (ion) without the hydrogen ion. Hydrochloric acid, HCl is an example of an Arrhenius acid whose ionisation can be represented as



Ionic Equilibrium



$$HCl(aq) \longrightarrow H^{+}(aq) + Cl^{-}(aq)$$
(12.2)

The proton or hydrogen ion binds itself to a water molecule and form H_3O^+ ion which is called **hydronium ion.**

$$H^+ + H_2O \longrightarrow H_3O^+$$

The hydronium ion is also known as oxonium ion or the hydroxonium ion.

In the light of this fact the equation 12.1 can be rewritten as

$$HA (aq) + H_2O(1) \longrightarrow H_3O^+(aq) + A^-(aq)$$
(12.3)

A base on the other hand is defined as a substance capable of providing a hydroxyl ion OH^- on dissociation in aqueous solutions.

$$MOH(aq) \longrightarrow M^{+}(aq) + OH^{-}(aq)$$
(12.4)

Where M⁺ refers to the base molecule (ion) without the hydroxyl ion. Sodium hydroxide is an example of a Arrhenius base, dissociating as,

$$NaOH (aq) \longrightarrow Na^{+}(aq) + OH^{-} (aq)$$
(12.5)

Arrhenius concept is quite useful and explains the acid- base behaviour to a good extent. However it has certain drawbacks like,

- It is limited to only aqueous solutions and require dissociation of the substance.
- It does not explain the acidic behaviour of some substances which do not contain hydrogen. for example, AlCl₃. Similarly it does not explain the basic character of substances like NH₃ and Na₂CO₃ which do not have a hydroxide groups.

12.2.2 Brønsted and Lowry Concept

In 1923, Brønsted and Lowry pointed out independently that acid-base reactions can be interpreted as proton-transfer reactions. According to them, *an acid is defined as a proton* (H^+) *donor, and a base is defined as a proton acceptor*. The definition is sufficiently broad and removes the first limitation of Arrhenius concept. Any hydrogen-containing molecule or ion capable of donating or transferring a proton is an acid, while any molecule or ion that can accept a proton is a base.

For example, in a reaction between ammonia (NH_3) and hydrogen fluoride (HF); ammonia acts as a base (accepts a proton) while HF behaves as an acid (donates a proton).

$$NH_3 + HF \longrightarrow NH_4^+ + F^-$$
 (12.6)

According to Bronsted-theory an acid is a substance that can donate a proton whereas a base is a substance that can accept a proton.

You may note in this example that there is no role of a solvent. Let us consider the reaction of hydrochloric acid with ammonia in a solvent like water. We can write ionic equation as

 $H_3O^+(aq) + Cl^-(aq) + NH_3(aq) \longrightarrow H_2O(l) + NH_4^+(aq) + Cl^-$

The hydronium and chloride ions are obtained from the ionisation of HCl. After cancelling Cl^- on both sides, we get the following ionic equation as

$$NH_3(g) + H_3O^+(aq) \longrightarrow H_2O(l) + NH_4^+(aq)$$
(12.7)

Here, in aqueous solution, a proton is transferred from the hydronium ion, H_3O^+ , to the NH₃ molecule, giving H_2O and NH₄⁺. In this case H_3O^+ acts as proton donor or an acid and NH₃ as proton acceptor or a base. We may visualise water (the solvent) playing the role of mediator in the transfer of proton from hydrochloric acid to ammonia. It should be noted that in the **Brønsted- Lowry concept, acids and bases can be either ions or molecular substances.**

In any acid-base equilibrium both forward and reverse reactions involve proton transfers. Let us consider the reaction of NH₃ with H₂O.

$$H_{2}O(l) + NH_{3}(aq) \xrightarrow{} NH_{4}^{+}(aq) + OH^{-}(aq)$$

$$acid_{1} \qquad base_{2} \qquad acid_{2} \qquad base_{1}$$
(12.8)

In the forward reaction, NH₃ accepts a proton from H₂O. Thus, NH₃ is a base and H₂O is an acid. In the reverse reaction, NH₄⁺ donates a proton to OH⁻. Thus NH₄⁺ ion acts as an acid and OH⁻ as a base. Here you find that NH₃ and NH₄⁺ differ by a proton. That is, NH₃ becomes NH₄⁺ ion by gaining a proton, whereas NH₄⁺ ion becomes NH₃ molecule by losing a proton. The species NH₄⁺ and NH₃ are called **conjugate acid-base pair**. A conjugate acid-base pair consists of two species in an acid-base reaction, one acid and one base, that differ by the gain or loss of a proton. It can be represented as NH_4^+/NH_3 . The acid in such a pair is called conjugate acid of the base, where as the base is the conjugate base of acid. Thus, NH₄⁺ is the conjugate acid of NH₃, and NH₃ is the conjugate base of NH_4^+ . The members of each conjugate pair are designated by the same numerical subscript e.g., NH₄⁺/NH₃ pair is marked as 2 while the H₂O / OH⁻ pair is marked as 1.

Let us take another example say of ionization of hydrogen fluoride in water. It can be represented as

$$HF(g) + H_2O = H_3O^+(aq) + F(aq)$$

$$acid_1 \qquad base_2 \qquad acid_2 \qquad base_1$$
(12.9)

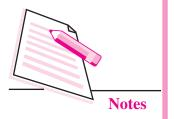
The equilibrium sign indicates that the reaction does not go to completion. The H^+ ions obtained from the ionisation of HF molecule can be accepted by either of

MODULE - 5



Ionic Equilibrium

MODULE - 5 Chemical Dynamics



the two bases, F^- and H_2O . The fact that the equilibrium is only slightly towards right tells us that it is the F^- that accepts the proton and make the reaction go to the left i.e., F^- is a stronger base than H_2O .

Similarly when HCI is dissolved in water, the HCI molecules give up H^+ ions that can be accepted by either of two bases, Cl^- and H_2O .

$$HCl + H_2O \longrightarrow H_3O^+ + Cl^-$$
(12.10)

The fact that HCI is completely ionized in dilute aqueous solution (indicated by a single arrow) tells us that Cl^- is a weaker base than H_2O . We can conclude from these two examples that, a stronger acid (HCl) has a weaker conjugate base, Cl^- and the weaker acid, (HF) has a stronger conjugate base, F^- . We can generalize that in a conjugate acid-base pair the **weaker an acid is, stronger is its conjugate base. Likewise, the weaker a base is, the stronger is its conjugate acid**.

Here you should understand that the terms 'strong' and 'weak' like many other adjectives are used in a relative sense. Consider the following reaction

$$F^- + H_2O \Longrightarrow HF + OH^-$$
 (12.11)

In this case F^- is a weaker base as compared to OH^- .

Let us write a few reactions involving conjugate acid-base pairs.

$$HF (aq) + HCO_{3}^{-}(aq) \Longrightarrow H_{2}CO_{3}(aq) + F^{-}(aq)$$

$$acid_{1} \qquad base_{2} \qquad acid_{2} \qquad base_{1}$$

$$HCO_{3}^{-}(aq) + OH^{-}(aq) \Longrightarrow CO_{3}^{2-}(aq) + H_{2}O(1)$$

$$acid_{1} \qquad base_{2} \qquad base_{1} \qquad acid_{2}$$

$$H_{2}CO_{3}(aq) + CN^{-}(aq) \Longrightarrow HCO_{3}^{-}(aq) + HCN(aq)$$

$$acid_{1} \qquad base_{2} \qquad base_{1} \qquad acid_{2}$$

$$(12.12)$$

If you examine the above reactions closely, you would find that some species can act both as an acid and as a base. Such species are called **amphiprotic** species. In the above reactions $HCO_3^{-}(aq)$ acts as a base in presence of HF but an acid in presence of CN^{-} . Similarly H_2O behaves as an acid and a base.

• Thus, we have seen that the Brønsted- Lowry concept of acids and bases has greater scope than the Arrhenius concept.

12.2.3 Lewis Concept

As discussed above the Brønsted- Lowry concept does not depend on the nature of the solvent (a short coming of the Arrhenius concept removed). However, like Arrhenius concept it does not explain the acidity of the substances which do not have a hydrogen atom (e.g., AlCl₃) and the basicity of the substances devoid

Ionic Equilibrium

of a OH group (e.g., Na_2CO_3). G.N.Lewis proposed (1923) a yet another concept of acids and bases that includes such substances also. According to him, an acid may be defined as, ' any atom, molecule or ion that can accept an electron pair from any other atom , molecule or ion, A lewis base on the other hand can be defined as, ' any atom , molecule or ion that can donate a pair of electrons, Let us take an example

 $AlCl_3 + NH_3 \longrightarrow Cl_3Al \longleftarrow NH_3$

In the above example $AlCl_3$ is an electron deficient species. It accepts an electron pair from a molecule of NH_3 which has a lone pair of electrons on N atom. Thus, $AlCl_3$ is a Lewis acid and NH_3 is a Lewis base.



INTEXT QUESTIONS 12.1

- 1. Define Arrhenius acid and give two examples.
- 2. What are the limitations of Arrhenius definition?
- 3. How does a Brønsted- Lowry base differ from an Arrhenius base?
- 4. Classify the following into Brønsted- Lowry acid or Brønsted- Lowry base.

HCl, NH₃, H₃O⁺, CN⁻

5. The degree of dissociation of two electrolytes X and Y are 1.0×10^{-4} and 0.96. Comment on the nature of these electrolytes.

12.3 RELATIVE STRENGTH OF ACIDS AND BASES

Different acids and bases have different strength depending on their nature. Since there are different ways of defining acids and bases, there are different ways of comparing their relative strengths also.

12.3.1 Relative strength according to Arrhenius concept

According to Arrhenius concept strong electrolytes (like HCl) which dissociate completely in aqueous solutions and produce H^+ (or H_3O^+) ions are called strong acids.

$$HCl(g) + H_2O \longrightarrow H_3O^+(aq) + Cl^-(aq)$$
(12.14)

Other examples of strong acids are H_2SO_4 , HBr, HI, HNO₃ and HClO₄. On the other hand weak electrolytes like CH₃COOH whose ionisation is not complete, (because the process is reversible) and produce H⁺ (or H₃O⁺) ions are called weak acids.

$$CH_{3}COOH(aq) + H_{2}O \Longrightarrow H^{+}(aq) + CH_{3}COO^{-}(aq)$$
(12.15)

MODULE - 5 Chemical Dynamics



(12.13)



Similarly strong bases may be defined as the electrolytes with complete ionisation and weak bases as the electrolytes with incomplete ionisation. NaOH and NH_3 are typical examples of strong and weak bases respectively. Their ionisation can be represented as

$$NaOH (aq) \longrightarrow Na^{+}(aq) + OH^{-}(aq)$$
(12.16)

$$NH_3 (aq) + H_2O \Longrightarrow NH_4^+(aq) + OH^-(aq)$$
(12.17)

The principal strong bases are hydroxides of Groups 1 and 2 elements (except Be). Most of the other acids and bases we come across are weak bases.

12.3.2 Relative strength according to Brønsted- Lowry concept

You have learnt that according to **Brønsted- Lowry concept** an acid is a species that donates a protons while a base is a species that accepts a protons. The tendency of a substance to donate a proton also depends on the species accepting the proton. A given acid may have different strengths in different solvents (of varying basic strength or proton accepting tendencies) e.g.,

$$CH_{3}COOH + \swarrow NH_{2} \iff CH_{3}COO^{-} + \checkmark NH_{3}^{+}$$
(12.18)

$$CH_{3}COOH + H_{2}SO_{4} \rightleftharpoons CH_{3} - C - OH + HSO_{4}$$
$$\parallel$$
$$+ O - H$$
(12.19)

Acetic acid loses a proton to a basic solvent aniline but in sulphuric acid it infact accepts a proton and acts as a base. Therefore the relative strengths of different acids and bases are compared in the same solvent which normally is water. Therefore, in Brønsted- Lowry concept, we may define the relative strength of an acid as its relative tendency to lose (or donate) a proton to water. According to the Brønsted- Lowry concept strong acid are those which lose their protons almost entirely to water. The reaction,

$$\begin{array}{c} \text{HCl}(\text{aq}) + \text{H}_2\text{O}(\text{aq}) \longrightarrow \text{H}_3\text{O}^+(\text{aq}) + \text{Cl}^-(\text{aq}) \\ \text{acid} \quad \text{base} \quad \text{acid} \quad \text{base} \end{array}$$
(12.20)

goes completely to the right indicating that HCl is a strong acid. Acetic acid donates its proton to water to the extent of only about 3% and the following equilibrium exists.

$$CH_{3}COOH + H_{2}O \Longrightarrow H_{3}O^{+} + CH_{3}COO^{-}$$
(12.21)

Acetic acid is, therefore, termed as a weak acid.

12.4 QUANTITATIVE ASPECTS OF STRENGTHS OF ACIDS AND BASES

We have so far discussed the relative strengths of acids and bases only qualitatively i.e., which is strong and which one is weak. Many a times we need to know the quantitative aspects also i.e., how much?. That is if a acid is stronger than the other we would like to know how many times stronger. Let us learn how do we quantify it ?

12.4.1 Ionisation of weak acids

The dissociation or ionisation of a weak acid, HA, can be represented as

$$HA(aq) + H_2O(l) \Longrightarrow H_3O^+(aq) + A^-(aq)$$
(12.22)

As you know that in case of strong acids the ionisation is almost complete or close to 100% or we may say that the equilibrium lies far to the right. In such cases the sign of equilibrium may be replaced by a single arrow (\rightarrow)

$$HA (aq) \longrightarrow H^{+}(aq) + A^{-}(aq)$$

or
$$HA (aq) + H_2O (l) \longrightarrow H_3O^{+}(aq) + A^{-}(aq) \qquad \dots 12.23$$

The reaction given above (eq 12.22) is referred to as ionisation equilibrium and is characterized by an equilibrium constant

$$K_{eq} = \frac{[H_3O^+][A^-]}{[H_2O][HA]} \qquad \dots 12.24$$

Since the concentration of a pure liquid or a solid is taken as 1, we can rewrite the above expression can as

$$K_{eq} = \frac{[H_3O^+][A^-]}{[HA]} = K_a \qquad ...12.25$$

where K_a is a new constant called acid dissociation constant or ionisation constant of the acid.

The magnitude of the equilibrium constant is a measure of the strength of the acid. Higher the value of the equilibrium constant the stronger is the acid. For all strong acids the values of the equilibrium constants is quite high and does not help much in suggesting their relative strengths. However, for a weak acid, this constant is quite useful.


CHEMISTRY

MODULE - 5



Ionic Equilibrium

MODULE - 5 Chemical Dynamics



Example 12.1: Write down the expression for the dissociation constant for acetic acid- a weak acid that ionizes as

$$CH_3COOH(aq) + H_2O \implies H_3O^+(aq) + CH_3COO^-(aq)$$

Solution : Applying the law of chemical equilibrium, we can write equilibrium constant K as

 $K = \frac{[CH_3COO^-][H_3O^+]}{[CH_3COOH][H_2O]}$

Rearranging, we can write .

$$K[H_2O] = K_a = \frac{[H_3O^+][CH_3COO^-]}{[CH_3COOH]}$$

Dissociation constant of other weak acids also can be written in the same way.

The values of K_a show the extent to which the acids are dissociated in water. Relative strength of acids is judged on the basis of dissociation constant. Like other equilibrium constants the dissociated constant, K_a also depends on the temperature. Therefore, the ionisation constants or dissociation constants are compared at the same temperature. For example

$$CH_{3}COOH (aq) \Longrightarrow H^{+}(aq) + CH_{3}COO^{-}(aq) K_{a} = 1.8 \times 10^{-5}$$
(12.26)

$$HCN (aq) \Longrightarrow H^{+}(aq) + CN^{-}(aq) \qquad Ka = 4.9 \times 10^{-10} \qquad (12.27)$$

On the basis of K_a values we can say that acetic acid is much more ionized than hydrocyanic acid. In other words acetic acid is stronger acid than hydrocyanic acid although both are weak; neither is completely ionized.

12.4.2 Ionisation of weak bases

The ionisation of weak bases (BOH) can be expressed as :

$$BOH (aq) \Longrightarrow B^{+}(aq) + OH^{-}(aq)$$
(12.28)

(The equilibrium sign may be replaced by \rightarrow in case of a strong base.)

The solution contains the base, B the protonated base, BH^+ , hydroxide ion OH^- , and water in equilibrium. The equilibrium constant expression for the reaction is

$$K_b = \frac{[B^+][OH^-]}{[BOH]}$$
(12.29)

Ionic Equilibrium

For example, the dissociation of NH₄OH is represented as

$$NH_4OH(aq) \Longrightarrow NH_4^+(aq) + OH^-(aq)$$

and is characterized by

$$K_b = \frac{[NH_4^+][OH^-]}{[NH_4OH]}$$
(12.30)

The constant K_b is called dissociation constant of the base. Similar to values of K_a , K_b values also give us the idea about the relative strengths of weak bases. Higher the value of K_b the stronger is the base.

12.4.3 Polyprotic Acids

Many acids have more than one ionizable protons. These are called polyprotic acids. The acids are called diprotic if there are two ionizable protons per molecule. (e.g. H_2SO_3 , H_2CO_3), and triprotic if there are three ionizable protons (e.g. H_3PO_4 , etc). Such acids dissociate in more than one steps or stages, each with its own ionization constant. In the case of sulphurous acid, H_2SO_3 , these steps are

$$H_2SO_3 + H_2O \Longrightarrow HSO_3^- + H_3O^+$$
(12.31)

$$K_{1} = \frac{[H_{3}O^{+}][HSO_{3}^{-}]}{[H_{2}SO_{3}]} = 1.3 \times 10^{-2}$$

$$HSO_{3}^{-} + H_{2}O \Longrightarrow SO_{3}^{2-} + H_{3}O^{+}$$
(12.32)

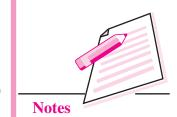
$$K_2 = \frac{[H_3O^+][SO_3^{2-}]}{[HSO_3^-]} = 6.3 \times 10^{-8}$$

The values of the two ionisation constants (K_1 and K_2) are quite different; K_1 being twenty million times K_2 . It suggests that the first ionisation of sulphurous acid is much more than the second one. In other words the sulphurous acid behaves as a much stronger acid than the bisulphite ion.

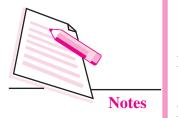
12.4.4 Degree of Ionisation or Degree of Dissociation

As you know that the weak acids / bases do not ionize completely and an equilibrium exists between the ionized and unionized species. The degree of ionisation may be defined as the fraction of total amount of a weak acid or a base that exists in the ionized form. It is denoted by a Greek letter 'á '. The equilibrium constant can be used to calculate the degree of ionisation of a weak acid or a base. An expression relating á and K_a or K_b can be derived as follows.





Chemical Dynamics



Ionic Equilibrium

Consider a weak acid HA which partially dissociates in its aqueous solutions and the following equilibrium is established

HA (aq) + H₂O(l) \Longrightarrow H₃O⁺(aq) + A⁻(aq) Initial concentrations $c \sim 55 \qquad 0 \qquad 0$ (in moles) Equilibrium concentrations $c(1-\alpha) \sim 55 \qquad c\alpha \qquad c\alpha$

The equilibrium constant expression can be written as

$$K_{a} = \frac{[H_{3}O^{+}][A^{-}]}{[H_{2}O][HA]} = \frac{[c\alpha][c\alpha]}{c(1-\alpha)55}$$

rearranging we get,

$$\Rightarrow 55K = K_a = \frac{[c\alpha][c\alpha]}{c[1-\alpha]} = \frac{c^2 \alpha^2}{c[1-\alpha]} = \frac{c\alpha^2}{(1-\alpha)}$$
(12.33)

Since the acid HA is very weak, $\alpha < < 1$; we can neglect \dot{a} in comparison to 1 in the denominator to get

$$K_a = c\alpha^2$$
 or $\alpha^2 = \frac{K_a}{c}$ or $\alpha = \sqrt{\frac{K_a}{c}}$ (12.34)

So if we know the value of the dissociation constant of the acid and the concentration of the weak acids we can find its degree of dissociation or ionisation. Let us take up an example to see the application of this relationship.

Example 12.2: Compute the degree of dissociation and percent dissociation of acetic acid in its 0.1 M solution. Given $K_a = 1.8 \times 10^{-5}$.

Solution: Using the formula $\alpha = \sqrt{\frac{K_a}{c}}$ and substituting the values of K_a and c,

we get,

$$\alpha = \sqrt{\frac{1.8 \times 10^{-5}}{0.1}} = \sqrt{1.8 \times 10^{-4}} = 1.34 \times 10^{-2} = 0.0134$$

The percent dissociation of a weak acid is defined as

Percent dissociation = $\frac{\text{The number of moles of acid in the dissocia}}{\text{Total number of moles of the acid}}$

(12.35)

= Degree of dissociation
$$\times 100\%$$

 $\Rightarrow \qquad = \alpha \times 100\% = 0.0134 \times 100 = 1.34\%$

Thus acetic acid is dissociated to the extent of only 1.34 % in a 0.1 M aqueous solution.

A similar expression can be obtained for the degree of dissociation of a weak base. The desired expression is

$$\alpha = \sqrt{\frac{\mathbf{K}_b}{c}}$$

12.5 THE AUTO-IONISATION OR SELF-IONISATION OF WATER

We have seen that water can act as a very weak acid and also as a very weak base. In a sample of water a small number of water molecules undergo auto ionisation. Half of them acting as an acid while the other half acting as a base. As a consequence small concentration of H_3O^+ and OH^- are formed in water. The self ionisation of water can be represented as

$$H_2O + H_2O \Longrightarrow H_3O^+ + OH^-$$
(12.37)

The corresponding equilibrium constant expression can be written as

$$K_{eq} = \frac{[H_3O^+][OH^-]}{[H_2O]^2}$$
(12.38)

Since the concentration of H_2O is constant we can rearrange the expression and define a new constant K_w , as

$$[H_{3}O^{+}] [OH^{-}] = K_{eq} \times [H_{2}O]^{2} = K_{w} (a \text{ new constant})$$
 (12.39)

This constant, K_w , is called the dissociation constant or **ionic product constant** of water. The value of K_w at 298 K has been determined from the measurement of electrical conductivity of carefully purified water and has been found to be 1.0×10^{-14} mol² dm⁻⁶.

Since the concentrations of H_3O^+ and OH^- ions is equal we may write

$$K_w = [H_3O^+] [OH^-] = 1.0 \times 10^{-14} \text{ mol}^2 \text{ dm}^{-6}$$

 $K_w = [H_3O^+]^2 = 1.0 \times 10^{-14} \text{ mol}^2 \text{ dm}^{-6}$

 \Rightarrow

 $[H_3O^+] = 1.0 \times 10^{-7} \text{ mol } \text{dm}^{-3}$

and similarly, $[OH^-] = 1.0 \times 10^{-7} \text{ mol dm}^{-3}$

Thus in pure water and in neutral solutions

$$[H_{3}O^{+}] = [OH^{-}] = 1.0 \times 10^{-7} \text{ mol } dm^{-3} \text{ at } 298 \text{ K}$$
 (12.40)

CHEMISTRY

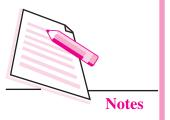
Chemical Dynamics



(12.36)

333

MODULE - 5 Chemical Dynamics



12.5.1 Acidic, Basic and Neutral Solutions

An acidic solution is defined as one in which the hydrogen ion (or hydronium ion) concentration is greater than the hydroxide ion concentration. A basic solution is one in which the reverse is true, that is, one in which $[OH^-]$ exceeds $[H_3O^+]$ and a neutral solution is one in which $[OH^-]$ equals $[H_3O^+]$.

Neutral solution	$[H_{3}O^{+}] = [OH^{-}]$	
Acidic solution	$[H_{3}O^{+}] > [OH^{-}]$	
Basic solution	$[H_{3}O^{+}] < [OH^{-}]$	(12.41)

Since the product $[H_3O^+]$ $[OH^-]$ is constant, if the concentration of either of these increases, the other one would decrease. In other words the concentrations of $[H_3O^+]$ and $[OH^-]$ are not independent but are linked by the relationship

$$[H_{3}O^{+}] [OH^{-}] = K_{w}$$
(12.42)

This provides an easy way to calculate concentration of one of these if we know that of the other.

You must note that the self ionisation equilibrium discussed above applies not only to pure water but also to the self-ionization of water in any aqueous solution. Hydronium ions and hydroxide ions are present in every aqueous solution, and they are always in equilibrium with water molecules. Let us try to calculate the concentration of these ions in some simple solutions.

Example 12.3 : Calculate the concentrations of OH^- and H_3O^+ ions in 0.01 M solution of HCl.

Solution: In an aqueous solution of HCl, the following two processes would occur simultaneously

$$H_2O + H_2O \Longrightarrow H_3O^+ + OH^-$$

$$HCl + H_2O \Longrightarrow H_3O^+ + Cl^-$$

The ionisation of HCl goes to completion and that of water to a very limited extent. In addition according to Le- Chatlier principle, the H_3O^+ from the ionization of HCl will shift the position of the equilibrium of the self-ionization reaction to the left. As a consequence the concentration of the OH⁻ ions would reduce further. Suppose concentration of OH⁻ is 'x' mol dm⁻³, then concentration of H_3O^+ from the self-ionization of water must also be x mol dm⁻³. The concentration of H_3O^+ from ionization of HCl is 0.010 mol dm⁻³. Therefore, total concentration of H_3O^+ (aq) = (0.010 + x) mol dm⁻³.

Thus Equilibrium Concentrations of H_3O^+ and OH^- ions would be (0.01 + x) and $x \mod dm^{-3}$ respectively.

or

Substituting these values into the equilibrium constant for the self-ionization of water, we get

$$K_w = [H_3O^+] [OH^-] = (0.01 \times x) (x) \text{ mol}^2 \text{ dm}^{-6} = 1.0 \times 10^{-14} \text{ mol}^2 \text{ dm}^{-6}$$

Since *x* must be very small, we can assume that $x \ll 0.01$ and therefore we may assume that the equilibrium concentration of H₃O⁺ is equal to 0.01 M

$$(0.01 + x) \cong 0.01$$
, so
 $0.01x = 1.0 \times 10^{-14}$
 $x = 1.0 \times 10^{-14} / 0.01$
 $x = 1.0 \times 10^{-12}$
 $[OH^{-}] = 1.0 \times 10^{-12} \text{ mol dm}^{-3} \text{ and}$
 $[H_3O^+] = 0.01 + 1.0 \times 10^{-12} \text{ mol dm}^{-3} = 0.01 \text{ mol dm}^{-3}$

Since the value of $x (1.0 \times 10^{-12})$ the hydronium ions obtained from the self ionisation of water) is far smaller than 0.01, our assumption is justified. Thus you may note that in case of aqueous solutions of strong acids it is reasonable to assume that the concentration of H₃O⁺ ions equals the concentration of the acid itself.

12.5.2 pH Scale

In aqueous solutions of acids and bases the concentration of H_3O^+ and $OH^$ ions may vary from about 10 M to 10^{-14} M. It is quite inconvenient to express these concentrations by using powers of 10. in 1909 a Danish botanist S.P.L. Sorensen proposed a logarithmic scale (called *p*H scale) for expressing the concentrations of H⁺ ions. He defined *p*H as the negative logarithm of the molar concentration of hydrogen ions. That is,

 $pH = -\log_{10}[H^+]$ (12.43)

We now a days it is represented as

$$pH = -\log_{10}[H_3O^+]$$
(12.44)

For neutral solutions (or pure water)

 $[H_3O^+] = [OH^-] = 1 \times 10^{-7}$

 $\Rightarrow \qquad pH = -\log 1 \times 10^{-7} = 7.0$

For acidic solutions

$$[H_{3}O^{+}] > [OH^{-}]$$

 $\Rightarrow \qquad [H_3O^+] > 1 \times 10^{-7}$

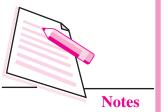
MODULE - 5 Chemical Dynamics





MODULE - 5

Chemical Dynamics



$$\Rightarrow \qquad \text{pH} = -\log(>1 \times 10^{-7}) = < 7.0$$

For basic solutions

$$[H_{3}O^{+}] < [OH^{-}]$$

$$\Rightarrow [H_{3}O^{+}] < 1 \times 10^{-7}$$

$$\Rightarrow pH = -\log (<1 \times 10^{-7})$$

$$\Rightarrow > 7.0$$

A strongly acidic solution can have a pH of less than zero (i.e., negative) and a strongly alkaline solution can have a pH value greater than 14. However the pH range normally observed is between 0 to 14.

The notation p is used in a number of places. It carries the meaning, 'the negative logarithm of'. It has been extended to OH(aq) and equilibrium constants like, K_a , K_b and K_w , etc.

$$pOH = -\log_{10}[OH^{-}]$$

$$pK_{a} = -\log_{10} K_{a}$$

$$pK_{b} = -\log_{10} K_{b}$$

$$pK_{w} = -\log_{10} K_{w}$$
(12.45)

This gives us an important relation. You would recall (eq 12.42)

 $K_{w} = [H_{3}O^{+}] [OH^{-}]$

Taking logs on both sides, we get

 $\log K_{w} = \log [H_{3}O^{+}] + \log [OH^{-}]$

Multiplying through out by –1

 $-\log K_w = -\log [H_3O^+] - \log [OH^-]$

 $pK_w = pH + pOH$

Since the value of $K_w = 1.0 \times 10^{-14} \text{ pK}_w = 14$

i.e., pH + pOH = 14 (12.46)

If we know the value of pH of a given solution we can find its pOH and vice versa.

Let us take up some examples to understand the application of these important formulae.

Example 12.4: What is the pH of a 0.01 M aqueous solution of HCl?

Solution: Since HCl is a strong acid it would ionize completely.

Therefore, $[H_3O^+]$ in 0.01 M HCl = 0.01 M

$$pH = -\log_{10}[H_3O^+] = -\log 10^{-2}$$

= - (-2.0) = 2.0.

Example 12.5 : Calculate the pH of 0.010 M aqueous solution of NaOH.

Solution: Since NaOH is a strong base, it is fully ionized to give Na⁺ and OH⁻

$$[OH^{-}] = 1.0 \times 10^{-2} \text{ mol } L^{-1}$$

 $K_{-} = [H_2O^{+}] [OH^{-}] = 1.00 \times 10^{-14} \text{ mol}^2 L^{-2}$

So,

$$[H_{3}O^{+}] = \frac{K_{w}}{[OH^{-}]} = \frac{1.00 \times 10^{-14} \text{ mol}^{2} \text{ dm}^{-6}}{1.00 \times 10^{-2} \text{ mol dm}^{-3}}$$

$$= 1.00 \times 10^{-12} \text{ mol dm}^{-3}$$

$$pH = -\log_{10} (1.0 \times 10^{-12}) = 12$$

Example 12.6 : The pH of a sample of rain water at 25 °C is 5. What is the concentration of hydronium ions ?

Solution:
$$pH = -\log [H_3O^+]$$

or $5 = -\log [H_3O^+] \implies \log [H_3O^+] = -5$

Taking antilogs, we get

 $[H_2O^+] = 10^{-5} \text{ mol } dm^{-3}.$

Example 12.7: Calculate the pH of 0.1 M aqueous solution of acetic acid. The dissociation constant, $K_a = 1.85 \times 10^{-5}$, $\alpha = 0.0134$.

Solution: The following equilibrium exists in this solution

 $CH_3COOH(aq) + H_2O \Longrightarrow H_3O^+(aq) + CH_3COO^-(aq)$

If α be the degree of dissociation of acetic acid in this solution, the equilibrium concentrations of various species would be

cá

$$CH_{3}COOH(aq) + H_{2}O \Longrightarrow H_{3}O^{+}(aq) + CH_{3}COO^{-}(aq)$$

$$c(1-\acute{a})$$
 cá

Since c = 0.1 M0.1(1- á)


 $[H_{3}O^{+}] = c \acute{a}$ $\Rightarrow [H_{3}O^{+}] = 0.1 \times 0.0134 = 0.00134$

 $pH = -\log[H_3O^+] = -\log[0.00134] = -\log[1.34 \times 10^{-3}] = -(-2.87) = 2.87$





MODULE - 5 Chemical Dynamics



12.5.3 Effect of Common-Ions on the Dissociation of Weak Acids and Bases

In the previous lesson you have learnt about Le Chatelier's principle. According to this principle the presence of common ions in a solution of a weak acid or a base will affect its dissociation. This in fact would suppress the dissociation of the acid or base.

In a solution containing a weak acid HA and its salt NaA, the following equilibria exists:

 $HA(aq) \Longrightarrow H^{+}(aq) + A^{-}(aq)$ $NaA(aq) \Longrightarrow Na^{+}(aq) + A^{-}(aq)$

Here $A^{-}(aq)$ is the common-ion

and in case of a weak base BOH and its salt BX the equilibria are

 $BOH(aq) \Longrightarrow B^+(aq) + OH^-(aq)$ $BX(aq) \Longrightarrow B^+(aq) + X^-(aq)$

Here, B⁺ is the common-ion. According to Le- Chatlier principle, the presence of common ions would make the equilibrium to go to the left. It is said that the common ions suppress the equilibrium.

Let us take an example to understand the effect of common ions on such equilibria.

Example 12.8 : Calculate the pH, degree of dissociation and concentration of various species in a solution of 0.1 M acetic acid which also contains 0.1 M sodium acetate (K_{1} (for acetic acid) = 1.85×10^{-5} mol dm⁻³).

Solution : In the given solution the following two equilibria exist simultaneously.

$$CH_3COOH(aq) + H_2O \implies H_3O^+ + CH_3COO^-(aq)$$

 $CH_3COONa (aq) \longrightarrow Na^+(aq) + CH_3COO^-(aq)$

Let α be the degree of dissociation of acetic acid in this solution, the equilibrium concentrations of various species would be

 $CH_{3}COOH(aq) \longrightarrow H_{3}O^{+}(aq) + CH_{3}COO^{-}(aq)$ $c(1-\dot{a}) \qquad c\dot{a} \qquad c\dot{a}$ Since c = 0.1 M $0.1(1-\dot{a}) \qquad 0.1\dot{a} \qquad 0.1\dot{a}$ $CH_{3}COONa(aq) \longrightarrow Na^{+}(aq) + CH_{3}COO^{-}(aq)$ $0.1 \qquad 0.1$ $CH_{3}COOH = 0.1(1-\dot{a})$

$$CH_{3}COO^{-} = 0.1 + 0.1\acute{a} = 0.1 (1 + \acute{a})$$

 $H_{3}O^{+} = 0.1\acute{a}$
 $[H_{3}O^{+}][CH_{3}COO^{-}]$

$$K_a = \frac{1 - (CH_3COO^-)}{[CH_3COO^-]}$$

rearranging the expression we get,

$$[H_3O^+] = K_a = \frac{[CH_3COOH]}{[CH_3COO^-]}$$

Substituting the values, we get

$$[\text{H}_{3}\text{O}^{+}] = 1.85 \times 10^{-5} \times \frac{0.1 \, (1 - \alpha)}{0.1 \, (1 + \alpha)}$$

Since acetic acid is a weak acid, its degree of dissociation further decreases in presence of acetate (ions the common ion). Therefore it is reasonable to assume that

$$\alpha < < 1$$
; and $(1 - \alpha) \sim 1$; also $(1 + \alpha) \sim 1$

This gives

$$[H_3O^+] = 1.85 \times 10^{-5} \times 0.1 / 0.1 = 1.85 \times 10^{-5}$$

and $pH = -\log(1.85 \times 10^{-5}) = 4.73$

Also since $[H_3O^+] = 0.1 \alpha$

$$\therefore \alpha = 1.85 \times 10^{-5} / 0.1 = 1.85 \times 10^{-4} = 0.000185$$

The concentration of different species at equilibrium will be

 $\begin{array}{rcl} \mathrm{CH_3COOH} &=& 0.1 \; (\; 1-0.000185 \;) \; = 0.1 \\ \mathrm{CH_3COO^-} &=& 0.1 \; (\; 1+0.000185 \;) \; = 0.1 \\ \mathrm{H_3O^+} &=& 0.1 \times \acute{a} \; = 0.1 \; \times \; 0.000185 = \; 1.85 \times 10^{-5} \end{array}$

- \Rightarrow the concentration of acid = initial concentration of acid
- \Rightarrow the concentration of CH₃COO⁻ ions = initial concentration of the salt

INTEXT QUESTIONS 12.2

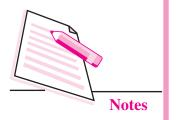
- 1. HF is a weak acid in water. Write down the expression for K_a for the dissociation of HF.
- 2. Consider a weak base BOH which partially dissociates in its aqueous solutions as per the following equilibrium

CHEMISTRY

MODULE - 5



Chemical Dynamics



$$B + H_2O \Longrightarrow BH^+ + OH^-$$

- 3. A sample of lime juice has a hydronium ion concentration of 6.3×10^{-2} M. Calculate its *p*H.
- 4. Calculate the pH of 1.0 M aqueous solution of amino acid glycine a weak acid. The $K_a = 1.67 \times 10^{-10}$.

12.6 BUFFER SOLUTIONS

The example discussed above leads us to a very important conclusion that the extent of dissociation of a weak acid can be decreased by adding a salt containing a common ion. Further, it can be shown that the change in the extent of dissociation can also be varied by changing the concentration of the common ion. The mixture of a weak base and a salt of common ion also behave in the same way. These aqueous solutions containing weak acids / bases and a salt of common ion are important in a yet another way. These act as **buffer solutions**.

Buffer solutions are the ones that resist a change in its pH on adding a small amount of an acid or a base.

In laboratory reactions, in industrial processes and in the bodies of plants and animals, it is often necessary to keep the pH nearly constant despite the addition of acids and bases. The oxygen carrying capacity of haemglobin in our blood and activity of the enzymes in our cells depends very strongly on the *p*H of our body fluids. *p*H of the blood is very close to 7.4 and *p*H of saliva is close to 6.8. Fortunately, animals and plants are protected against sharp changes in *p*H by the presence of buffers.

There are two kinds of commonly used buffer-solutions

- (i) A weak acid and a soluble ionic salt of the weak acid e.g. acetic acid and sodium acetate; CH₃COOH + CH₃COONa and,
- (ii) A weak base and a soluble ionic salt of the weak base e.g. ammonium hydroxide and ammonium chloride; $NH_4OH + NH_4Cl$.

The buffers with pH less than 7 are called *acidic buffers* and those with pH above 7 are called *basic buffers*. Acetic acid - sodium acetate buffer is an example of *acidic buffer* while Ammonium hydroxide - ammonium chloride is a basic buffer.

12.6.1 Buffer Action

A buffer system contains a conjugate acid- base pair and the concentrations of these two are quite high as compared to that of the hydronium ions. These are called as the acid reserve and the base reserve respectively. The added acid or base reacts with these reserves and gets consumed without significantly altering

the hydronium ion concentration and therefore the pH does not change significantly. Let us consider a buffer solution containing acetic acid, CH_3COOH and sodium acetate CH_3COONa to understand the buffer action.

In acetic acid - sodium acetate buffer CH_3COOH is the acid reserve while CH_3COONa (or $CH_3COO-ions$) is the base reserve. In the solution mixture the added components dissociate as follows. The weak acid dissociates partially while the salt undergoes complete dissociation.

$$CH_{3}COOH (aq) + H_{2}O(l) \Longrightarrow H_{3}O^{+}(aq) + CH_{3}COO^{-}(aq)$$
$$CH_{3}COONa (aq) \longrightarrow Na^{+}(aq) + CH_{3}COO^{-}(aq)$$

If we add a strong acid such as HCI to this solution, it produces H_3O^+ . These added H_3O^+ (acid) react with an equivalent amount of the base reserve [CH₃COO⁻] to generate undissociated acetic acid. The reaction being

 $H_3O^+(aq) + CH_3COO^-(aq) \longrightarrow CH_3COOH(aq) + H_2O(l)$

The net effect of this reaction is that there is a slight increase in the concentration of the acid reserve and an equivalent decrease in the concentration of the base reserve. The effective reaction being

 $HCl(aq) + CH_3COONa(aq) \longrightarrow CH_3COOH(aq) + NaCl(aq)$

Similarly, when small amounts of a strong base like NaOH is added, it generates OH^- ions. These additional OH^- neutralize some of the H_3O^+ ions present in the solution,

 $H_3O^+(aq) + OH^-(aq) \Longrightarrow H_3O^+(aq) + CH_3COO^-(aq)$

Since one of the products of the acid dissociation equilibrium (eq) is used up, there is some more ionisation of CH₃COOH to re-establish the equilibrium.

 $CH_3COOH(aq) + H_2O \implies H_3O^+(aq) + CH_3COO^-(aq)$

The net result is the neutralization of OH^- by CH_3COOH . In other words we can say that the added OH- ions (base) react with the acid reserve to produce CH_3COO^- ions

 $OH^{-}(aq) + CH_{3}COOH(aq) \longrightarrow CH_{3}COONa^{-} + H_{2}O(l)$

The effective reaction being the reaction of the added base with acid reserve.

 $NaOH(aq) + CH_3COOH(aq) \longrightarrow CH_3COONa(aq) + H_2O(l)$


The net effect of this reaction is that there is a slight increase in the concentration of the base reserve and an equivalent decrease in the concentration of the acid reserve.

You may note here that the added acid or the base only cause minor changes in the concentrations of the weak acid and the salt. The concentration of the

CHEMISTRY

MODULE - 5 Chemical Dynamics





Notes

hydronium ions and thereby the pH does not change significantly. Let us derive a mathematical expression for determining the pH of a buffer solution.

12.6.2 Henderson-Hasselbalch Equation

This equation relates the pH of a given buffer solution to the concentrations of its components viz. weak acid / salt or weak base / salt. Let us derive the expression for an acidic buffer system that we have discussed above. In acetic acid – sodium acetate buffer the central equilibrium is

$$CH_3COOH(aq) + H_2O \implies H_3O^+(aq) + CH_3COO^-(aq)$$

which is characterized by the acid dissociation constant,

$$\mathbf{K}_a = \frac{[\mathbf{H}_3\mathbf{O}^+][\mathbf{C}\mathbf{H}_3\mathbf{C}\mathbf{O}\mathbf{O}^-]}{[\mathbf{C}\mathbf{H}_3\mathbf{C}\mathbf{O}\mathbf{O}\mathbf{H}]}$$

rearranging, we get

$$[\mathrm{H}_{3}\mathrm{O}^{+}] = \mathrm{K}_{a} \times \frac{[\mathrm{CH}_{3}\mathrm{COOH}]}{[\mathrm{CH}_{3}\mathrm{COO}^{-}]}$$

The concentration of undissociated acetic acid can be taken as total acid concentration [Acid] and that of sodium acetate as the total salt concentration [Salt]. In the light of this the above equation may be re written as

$$[H_3O^+] = K_a \frac{[Acid]}{[Salt]}$$

Taking logarithm and multiplying through out by (-1) we get

$$-\log [\mathrm{H}^+] = -\log \mathrm{K}_a - \log \frac{[\mathrm{Acid}]}{[\mathrm{Salt}]}$$

Recall that pH = $-\log [H_3O^+]$ and pK_a = $-\log K_a$. This gives the desired equation.

$$pH = pK_a - \log \frac{[Acid]}{[Salt]} = pK_a + \log \frac{[Salt]}{[Acid]}$$

This equation is known as **Henderson-Hasselbalch equation**. A similar expression can be derived for a basic buffer (e.g., ammonium hydroxide and ammonium chloride). The expression is

$$pOH = pK_b + log \frac{[Salt]}{[Base]}$$

Let us take up some examples to see the application of this equation.

Example 12.9: Calculate the pH of acetic acid – sodium acetate buffer containing 0.1 M acetic acid and 0.1 M sodium acetate. ($K_a = 1.85 \times 10^{-5} \text{ mol dm}^{-3}$).

Solution: Here, [Acid] = 0.1 M and [Salt] = 0.1 M

Since $K_a = 1.85 \times 10^{-5} \text{ mol dm}^{-3}$;

$$pK_a = -\log K_a = -\log 1.85 \times 10^{-5}$$

 $pK_{a} = 4.73$ \Rightarrow

According to Henderson equation, $pH = pK_a + \log \frac{[Salt]}{[Acid]}$

Substituting the values in Handerson equation, we get

 $pH = 4.73 + \log((0.1/0.1)) = 4.73 + \log(1) = 4.73$.

Example 12.10 : Calculate the pH of ammonium hydroxide – ammonium chloride buffer solution that is 0.1 M in ammonium hydroxide and 0.01 M in ammonium chloride. (pK_{h} of $NH_{4}OH = 9.25$).

Solution: Here, [Base] = 0.1 M and [Salt] = 0.01 M

Since **p**K = 9.25;

According to Henderson equation, $pOH = pK_b + \log \frac{[Salt]}{[Base]}$

Substituting the values in Handerson eqation, we get

 $pOH = 9.25 + \log((0.01/0.1)) = 9.25 + \log(0.1) = 9.25 - 1.0 = 8.25$

12.7 SALT HYDROLYSIS

The aqueous solutions of certain salts also behave as acids or bases. They do so because of the hydrolysis of the cation or anion or both. As you know, hydrolysis is a reaction with water. Depending on the behaviour towards hydrolysis there are four different types of salts.

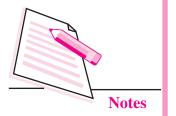
Salt of strong acid + strong base (eg. HCl + NaOH)	NaCl
Salt of strong acid + weak base (e.g. $HCl + NH_4OH$)	NH ₄ Cl
Salt of weak acid + strong base (e.g. $CH_3COOH + NaOH$)	CH ₃ COONa
Salt of weak Acid + weak Base (e.g. $CH_3COOH + NH_4OH$)	CH_3COONH_4
I at us loom about the said base heberiour of the different tru	nea of colta

Let us learn about the acid- base behaviour of the different types of salts.

Salt of strong acid + strong base : the cations of the strong bases and the anions of the strong acids do not get hydrolysed. Therefore the salts of this category do not show any acid-base behaviour and are neutral.

MODULE - 5

MODULE - 5 Chemical Dynamics



Ionic Equilibrium

Salt of strong acid + weak base: the salts of this type dissociate in aqueous solutions to give a cation of a weak base and the anion belonging to strong acid . For example, NH_4Cl dissociates as :

 $NH_4Cl(aq) \longrightarrow NH_4^+(aq) + Cl^-(aq)$

As mentioned above, the anion does not get hydrolysed but the cation does get hydrolysed as per the following equation.

 $NH_4^+(aq) + H_2O(l) \longrightarrow NH_4OH + H^+(aq)$

since it generates H⁺(aq) ions, the solution is acidic in nature.

Salt of weak acid and strong base: the salts of this type dissociate in aqueous solutions to give a anion of a weak acid and the cation belonging to strong base. for example, CH₃COONa dissociates as :

 $CH_3COONa(aq) \longrightarrow Na^+(aq) + CH_3COO^-(aq)$

in this case the cation does not get hydrolysed but the anion does get hydrolysed as per the following equation.

 $CH_3COO^{-}(aq) + H_2O(l) \Longrightarrow CH_3COOH(aq) + OH^{-}(aq)$

Since it generates hydroxyl ions the solution is basic in nature.

Salt of weak Acid and weak Base : the salts of this type dissociate in aqueous solutions to give a anion of a weak acid and the cation belonging to a weak base. for example, ammonium acetate, CH_3COONH_4 dissociates as :

 $CH_3COONH_4(aq) \implies NH_4^+(aq) + CH_3COO^-(aq)$

In this case both the cation as well as the anion would undergo hydrolysis and the nature of the solution, whether acidic, basic or neutral would depend on the relative strength of the weak acid and the weak base.

12.8 THE SOLUBILITY EQUILIBRIUM

When we try to dissolve a solid into water, if it dissolves, there are three possibilities:

- 1. The solid is a non-electrolyte and it dissolves as neutral molecules.
- 2. The solid is a highly soluble electrolyte; it dissolves almost completely.
- 3. The solid is a sparingly soluble electrolyte; it dissolves to a limited extent.

It is the third possibility that interests us here. Let us take the example of dissolution of AgCl to understand the equilibria in such cases. When silver chloride is added to water, the following equilibrium is established.

 $AgCl(s) \Longrightarrow Ag^+(aq) + Cl^-(aq)$

This is an example of a heterogeneous equilibrium because it involves both a solid and a solution. This equilibrium is known as the *solubility equilibrium* for which the equilibrium constant expression is

$$K = \frac{[Ag^+][Cl^-]}{[AgCl(s)]}$$

As a matter of convention the concentration of the undissolved solid is taken as one. We can rewrite the equilibrium as

$$K_{sp} = [Ag^+][Cl^-]$$

The equilibrium constant now is the product of the concentrations of the ions. It is called *solubility product constant* or simply *solubility product*. A new symbol, K_{sp} , has been assigned to this constant. The mass expression on the right, is called, ion product or ionic product. The solubility product constant of a given salt is constant at a given temperature.

12.8.1 Relationship between Solubility and Solubility Product Constant

The *solubility product constant* for a substance is related to its solubility. The nature of relationship depends on the nature of the salt.

Salt of AB type: (For example AgCl, $CaSO_4$). In such cases the solubility equilibrium can be represented as

$$AB(s) \Longrightarrow A^+(aq) + B^-(aq)$$

and $K_{-} = [A^+] [B^-]$

If the solubility of salt is 's' mol dm⁻³ then the concentrations of the cations and the anions would be 's' mol dm⁻³ each. Substituting the values in the expression of K_{sp} we get,

 $K_{sp} = [s' mol dm^{-3}] \times [s' mol dm^{-3}] = s^2 mol^2 dm^{-6}$

Salt of AB_2 type: (For example CaF_2). In such cases the solubility equilibrium can be represented as

$$AB_2(s) \Longrightarrow A^{2+}(aq) + 2B^{-}(aq)$$

and $K_{sp} = [A^{2+}] [B^{-}]^2$

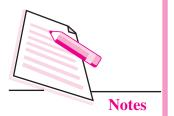
If the solubility of salt is 's' mol dm⁻³ then the concentration of the cations and the anions would be 's' mol dm⁻³ and '2s' mol dm⁻³ respectively. Substituting the values in the expression of K_{sp} we get,

 $K_{sn} = [s' mol dm^{-3}] \times [2s' mol dm^{-3}]^2 = 4s^3 mol^3 dm^{-9}$



MODULE - 5

Chemical Dynamics



Salt of A_2B type: (For example Ag_2CrO_4). In such cases the solubility equilibrium can be represented as

$$A_2B(s) \Longrightarrow 2A^+(aq) + B^{2-}(aq)$$

and $K_{sp} = [A^+]^2 [B^{2-}]$

If the solubility of salt is 's' mol dm⁻³ then the concentrations of the cations and the anions would be '2s' mol dm⁻³ and 's' mol dm⁻³ respectively. Substituting the values in the expression of K_{sn} we get,

$$K_{sn} = [2s \mod dm^{-3}]^2 \times [s \mod dm^{-3}] = 4s^3 \mod^3 dm^{-5}$$

Salt of A_3B_2 type: (For example $Ca_3(PO_4)_2$. In such cases the solubility equilibrium can be represented as

$$A_3B_2(s) \Longrightarrow 3A^{2+}(aq) + 2B^{3-}(aq)$$

and $K_{sp} = [A^{2+}]^3 [B^{3-}]^2$

If the solubility of salt is 's' mol dm⁻³ then the concentrations of the cations and the anions would be '3s' mol dm⁻³ and '2s' mol dm⁻³ respectively. Substituting the values in the expression of K_{sp} we get,

 $K_{sp} = ['3s' \text{ mol } dm^{-3}]^3 \times ['2s' \text{ mol } dm^{-3}]^2 = 108 \text{ s}^5 \text{ mol}^5 \text{ dm}^{-15}$

In general for a salt with the formula $A_x B_y$ and a solubility of *s* mol dm⁻³ the relationship between the solubility and K_{sp} can be given as

$$K_{sp} = [A^{y+}]^{x} [B^{x-}]^{y} = (xs)^{x} (ys)^{y} = x^{x} y^{y} s^{x+y}$$

Example 12.11: The solubility of calcium sulphate in water is 4.9×10^{-3} mol dm⁻³ at 298K. Calculate the value of K_{sp} for CaSO₄ at this temperature.

Solution: The following equilibrium would exist in this case

$$CaSO_4(s) \Longrightarrow Ca^{2+}(aq) + SO_4^{2-}(aq)$$

For this reaction; $K_{sp} = [Ca^{2+}] [SO_4^{2-}]$

From the equation we see that when 4.9×10^{-3} mol of CaSO₄ dissolves to make 1 dm⁻³ of a saturated solution, the ionic concentration are

$$[Ca^{2+}] = 4.9 \times 10^{-3} \text{ mol } dm^{-3}; \quad [SO_4^{2-}] = 4.9 \times 10^{-3} \text{ mol } dm^{-3}$$
$$K_{sp} = [Ca^{2+}] [SO_4^{2-}] = [4.9 \times 10^{-3} \text{ mol } dm^{-3} \times 4.9 \times 10^{-3} \text{ mol } dm^{-3}]$$
$$= 2.4 \times 10^{-5} \text{ mol}^2 \text{ dm}^{-6}$$

Example 12.12: Solubility product of silver iodide, Agl is 8.5×10^{-17} at 25°C. What is the molar solubility of AgI in water at this temperature?

Solution: Silver iodide dissolves according to the equation

 $Agl(s) \Longrightarrow Ag^+(aq) + I^-(aq)$

Let the solubility of AgI be is 's' mol dm⁻³ the concentrations of silver and iodide ions would be is 's' mol dm⁻³ each.

At equilibrium, $K_{sp} = [Ag^+] [I^-]$; Substituting the values, we get

['s' mol dm⁻³] ['s' mol dm⁻³] = $s^2 mol^2 dm^{-6} = 8.5 \times 10^{-17} mol^2 dm^{-6}$

This gives , solubility (s) = $[8.5 \times 10^{-17} \text{ mol}^2 \text{ dm}^{-6}]^{1/2}$

 $= 9.2 \times 10^{-9} \text{ mol dm}^{-3}.$

The solubility of AgI in water is therefore 9.2×10^{-9} mol dm⁻³ at 298 K.

12.8.2 Effect of Common Ion on Solubility Equilibria

What will happen if we add a soluble salt containing a common-ion to a solution of a sparingly soluble salt ? You may reason out that according to Le Chatelier's principle, the common-ion will shift the equilibrium in backward direction which would reduce its solubility still further. This actually is the case. Let us understand it with the help of an example.

Example 12.13: Calculate the molar solubility of AgI in a solution containing 0.1 mol dm⁻³ AgNO₃. The solubility product of silver iodide, AgI is 8.5×10^{-17} mol² dm⁻⁶ at 298 K.

Solution: Silver nitrate is a strong electrolyte ionsing as

 $\operatorname{AgNO}_3(s) \longrightarrow \operatorname{Ag}^+(aq) + \operatorname{NO}_3^-(aq)$

and for AgI the solubility equilibrium is

 $Agl(s) \Longrightarrow Ag^+(aq) + I^-(aq)$

If we take the solubility of AgI to be 's' mol dm⁻³, then the total concentration of Ag⁺ ions in the solution would be $[0.1 + s] \text{ mol } dm^{-3} \sim [0.1] \text{ mol } dm^{-3}$ because the value of 's' is very small. And the concentration of I⁻ ions would be 's' mol dm⁻³.

Substituting in the expression for $K_{sp} = [Ag^+][I^-]$; we get

 $[0.1] \text{ mol } dm^{-3}$] ['s' mol dm^{-3}] = 0.1 s mol² dm^{-6} = 8.5 × 10⁻¹⁷ mol² dm^{-6}

MODULE - 5



Chemical Dynamics



This gives , solubility (s) = $[8.5 \times 10^{-17}] / [0.1] \text{ mol } dm^{-3}$

 $= 8.5 \times 10^{-16} \,\mathrm{mol} \,\mathrm{dm}^{-3}.$

(The value of 's' is clearly negligible in comparison with 0.10 and thus justifies our assumption)

The solubility of AgI in 0.1M AgNO₃ is therefore 8.5×10^{-16} mol dm⁻³ at 298 K. Compare this value with the solubility of AgI in water as determined in the previous example

Solvent	Water	0.1M AgNO ₃
Solubility	$9.2 imes 10^{-9} ext{ mol dm}^{-3}$	$8.5 \times 10^{-16} \mathrm{mol} \mathrm{dm}^{-3}$.

Thus we see that the solubility of a sparingly soluble salt is decreased in the presence of another salt that has common ion. This decrease in solubility is an example of the **Common Ion Effect**.

INTEXT QUESTIONS 12.3

- 1. Calculate the pH of a solution containing 0.05 M benzoic acid and 0.025 M sodium benzoate. Benzoic acid has a pK_a of 4.2.
- 2. Calculate the solubility product for Ag_2SO_4 if $[SO_4^{2-}] = 2.5 \checkmark 10^{-2}$ M.

12.8.3 Application of Solubility Product in Qualitative Analysis

The qualitative analysis of cations is carried out by dividing them into several groups. This group separation of cations is based upon **selective precipitation** of some cations out of many that are present in a solution. This is achieved by adjusting the solution conditions in such a way that the K_{sp} of specific salts of some cations is exceeded and they precipitate out. The remaining cations remain in the solution. A typical example is the use of H₂S. The dissociation of H₂S can be written as

 $H_2S(aq) \Longrightarrow 2H^+(aq) + S^{2-}(aq)$

Since the equilibrium involves hydrogen ions, the acidity of the solution would play an important role in controlling the concentration of sulphide ions.

You are aware, that in the separation of group II sulphides, the medium of the solution is kept acidic. In this medium the concentration of the S^{2-} ions is very small and only the sulphides of group II are precipitated. On the other hand in the alkaline medium the concentration of sulphide ions is fairly high and the sulphides of group IV cations precipitate out.



- Electrolytes are compounds, which, when dissolved in water, produce ions.
- Strong electrolytes are almost completely dissociated while weak electrolytes are only partially dissociated in their solutions.
- There are three different concepts of acids and bases proposed by Arrhenius, Brønsted and Lowry and Lewis respectively.
- According to Arrhenius Concept an acid is a substance capable of producing hydrogen ions by dissociating in aqueous solution while a base is a substance capable of providing a hydroxyl ion. The neutralization reaction is basically the reaction between a proton and a hydroxyl ion to give a molecule of water.
- Since a hydrogen ion H^+ is very small with high charge density it does not exist free in a polar solvent like water. It binds itself to a water molecule and form a hydronium ion (H_3O^+) .
- According to Brønsted and Lowry, an acid is defined as a proton (H⁺) donor, and a base is defined as a proton acceptor. An acid-base reactions can be thought of as a proton-transfer from an acid to a base. In this concept, acids and bases can be either ions or molecular substances.
- According to Brønsted and Lowry definition the species in either side of the acid-base equilibrium, differ by the gain or loss of a proton. These are called a conjugate acid-base pair. In such a pair a strong acid has a weak conjugate base while a weak acid has a strong conjugate base.
- Lewis definition is quite broad, according to him, an acid is defined as, 'any atom, molecule or ion that can accept an electron pair from any other atom, molecule or ion, while a base is 'any atom, molecule or ion that can donate a pair of electron'. The product of a reaction between an acid and a base is called an adduct.
- Strong Arrhenius acids and bases dissociate completely in aqueous solutions where as the weak acids and bases undergo partial ionisation. Higher the extent of ionisation stronger the acid or the base.
- In Brønsted- Lowry concept, the relative strength of an acid is defined as its relative tendency to lose/donate a proton to water.
- The ionisation equilibria of weak acids and bases are characterized by equilibrium constants called ionisation constants. The values of these constants is a measure of their relative strength.
- Water can act both as a weak acid as well a weak base. In a sample of water a small number of water molecules undergo autoionisation, in which half the ions act as an acid while the other half acts as a base.

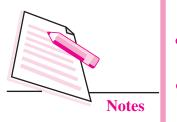
MODULE - 5 Chemical Dynamics



Notes

MODULE - 5

Chemical Dynamics



- In aqueous solutions the concentration of H_3O^+ can be expressed in terms of a logarithmic scale called pH scale. The pH of a solution is defined as pH = $-\log_{10}[H^+]$ or pH = $-\log_{10}[H_3O^+]$.
- A neutral solution has a pH of 7; any solution with a pH less than 7 is acidic while the ones with a pH of greater than 7 are basic in nature.
- The presence of common ions in a solution of a weak acid or a weak base suppress its dissociation. Such solutions act as buffer solutions which resist a change in their pH on addition of small amount of an acid or a base. The pH of buffer solutions depend on their composition and can be found by using a simple equation called **Henderson Hasselbalch equation**.
- The aqueous solutions of certain salts also behave as acids or bases due to the hydrolysis of their cation or anion or both.
- In an aqueous solution of a sparingly soluble salt an equilibrium exists between the undissolved salt and the ions obtained from the dissolved salt. This is called **solubility equilibrium.**
- The product of the concentration of the ions in the solubility equilibrium is a constant called **solubility product** (K_{sp}) and is proportional to the solubility of the sparingly soluble salt.
- The presence common ions decreases the solubility of a sparingly soluble salt. This is called common ion effect and has widespread applications in qualitative analysis.

TERMINAL EXERCISE

- 1. What is degree of dissociation? What are factors upon which it depends.
- 2. Write the equilibrium constant expression for the following reaction.

 $H_2CO_3(aq) + H_2O(l) \Longrightarrow H_3O^+(aq) + HCO_3^-(aq)$

- 3. Explain why does a strong Bronsted Lowry acid has a weak conjugate base?
- 4. What do you understand by the term 'amphoteric'? Show with the help of equations that water is amphoteric in nature.
- 5. Calculate the pH of 1×10^{-3} M solution of NH₄OH. The dissociation constant of NH₄OH is 1.85×10^{-5} mol dm⁻³.
- 6. The pH of an aqueous solution of HCl is 2.301. Find out the concentration of hydrogen ions in this solution.
- 7. What is a buffer solution? What are its main constituents?
- 8. Solubility of lead iodide PbI_2 is 1.20×10^{-3} mol dm⁻³ at 298K. Calculate its solubility product constant.

- 9. Calculate the solubility of Bi_2S_3 in water at 298K if its $K_{sp} = 1.0 \times 10^{-97} \text{ mol}^5 \text{ dm}^{-15}$.
- 10. Calculate the solubility of AgI in 0.10M Nal at 298 K. K_{sp} for AgI is 8.5×10^{-7} at this temperature.



12.1

- 1. According to Arrhenius concept an acid is defined as a substance that is capable of producing hydrogen ion (H⁺) by ionisation in aqueous solution. For example, HCl and CH₃COOH.
- 2. Arrhenius definition has the following drawbacks:
 - It is limited to only aqueous solutions and requires ionisation of the substance.
 - It does not explain the acidic or basic behaviour of some substances which lack a hydrogen (or a hydroxide) ion. For example, AlCl₃ and Na₂CO₃ which lack a hydroxide.
- 3. In the Brnsted-Lowry concept, any molecule or ion that can accept a proton is a base whereas in Arrhenius concept a base is the one which provides hydroxide ions in solution.
- 4. Acids HCl, H_3O^+

Bases NH³, CN⁻

5. X is a weak electrolyte and Y is a strong electrolyte.

12.2

1. The ionisation of weak acid, HF, can be represented as

$$HF(aq) + H_2O \implies H_3O^+(aq) + F^-(aq)$$

The expression for K_a would be, $K_a = \frac{[H_3O^+][F^-]}{[HF]}$

2. For a weak base BOH which partially dissociates in aqueous solutions, and has a degree of dissociation as α we can write

 $B + H_2O \Longrightarrow BH^+ + OH^-$

Initial concentrations	c	~55	0	0
Equilibrium concentrations	c(1 – a)	~55	cα	сα

The equilibrium constant expression or base dissociation constant can be written as

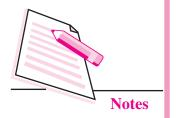
CHEMISTRY

MODULE - 5



MODULE - 5

Chemical Dynamics



$$K = \frac{[BH^{+}][OH^{-}]}{[H_{2}O][B]} = \frac{[c\alpha][c\alpha]}{c[1-\alpha]55}$$

rearranging we get,

 \Rightarrow

$$55K = K_b = \frac{[c\alpha][c\alpha]}{c[1-\alpha]} = \frac{c^2\alpha^2}{c[1-\alpha]} = \frac{c\alpha^2}{(1-\alpha)}$$

Since the acid B is very weak, $\alpha \ll 1$; we can neglected in comparison to 1 in the denominator to get

$$K_b \approx c\alpha^2$$
 or $\alpha^2 = \frac{K_b}{c}$ or $\alpha = \sqrt{\frac{K_b}{c}}$

3. Given hydronium ion concentration, $[H_3O^+] = 6.3 \times 10^{-2}M$

As per definition pH =
$$-\log [H_3O^+]$$

$$\Rightarrow$$
 pH = - log 6.3 × 10⁻²

$$\Rightarrow$$
 pH = -(0.7993 - 2.0000)

$$\Rightarrow$$
 pH = -(-1.2007) = **1.2007**

4. Given: Concentration of glycine = 1.0M

$$K_a = 1.67 \times 10^{-10}$$
.

For a weak acid
$$\alpha = \sqrt{\frac{K_a}{c}} = \alpha = \sqrt{1.67 \times 10^{-10}} = 1.29 \times 10^{-5}$$

 $\Rightarrow \qquad [H_3O^+] = 1 \times 1.29 \times 10^{-5} = 1.29 \times 10^{-5}M$

$$pH = -log [H_3O^+] = -log [1.29 \times 10^{-5}] = -(-4.8894) = 4.8894$$

12.3

1. Here, [Acid] = 0.05M and [Salt] = 0.025M; and $pK_a = 4.2$ Substituting the values in Handerson equation, we get pH = 4.2 + log (0.05/0.025) = 4.2 + log 2 = 4.2 + 0.3010 = 4.50102. Let the solubility of Ag_2SO_4 be 's' mol dm⁻³ The concentrations of the Ag^+ and the SO_4^{-2} would be '2s' mol dm⁻³ and 's' mol dm⁻³ respectively, and $Ksp = [Ag^+]^2 [SO_4^{-2}]$ Given $[SO_4^{-1}] = 2.5 \times 10^{-2}M \implies [Ag^+] = 2 \times 2.5 \times 10^{-2}M = 5 \times 10^{-2}M$ Substituting the values in the expression of K_{sp} we get, $Ksp = [5 \times 10^{-2}]^2 \times [2.5 \times 10^{-2}] = 6.25 \times 10^{-5} \text{ mol}^3 \text{ dm}^{-9}$

13

ELECTROCHEMISTRY

Electrochemistry deals with the conversion of electrical energy into chemical energy and vice versa. When electric current is passed through an aqueous solution of certain substances or through molten salts, it causes a chemical reaction to occur. On the other hand, in dry cells, button cells or lead acid batteries chemical reactions occur which produce electrical energy. In this lesson you will study some aspects of these processes.

0

OBJECTIVES

After reading this lesson you will be able to:

- understand oxidation and reduction in terms of electron transfer concept;
- calculate oxidation number (ON) of an atom in a molecule or ion;
- balance the chemical equation for redox reaction;
- explain electrolytic conduction, conductance and molar conductivity;
- describe the effect of dilution on conductivity and molar conductivity of an electrolyte;
- differentiate between electrolytic and Galvanic cell;
- state Faraday's laws of electrolysis;
- predict and justify the products of electrolysis of some common electrolytes;
- state standard electrode potential and use it for calculation of standard electrode potential of a cell;
- explain standard Hydrogen electrode;
- describe electrochemical series and its application;
- state effect of concentration on electrode potential (Nernst equation);
- solve numericals based on Nernst equation and
- find relationship between emf and Gibbs energy change.

CHEMISTRY



MODULE - 5

Chemical Dynamics

Notes

MODULE - 5 Chemical Dynamics



13.1 OXIDATION AND REDUCTION AS ELECTRON TRANSFER PROCESS

Oxidation and reduction reactions constitute a very important class of chemical reaction. The electronic concept looks at oxidation and reduction in terms of electron transfer : process in which an atom or ion looses one or more electron to the other is called oxidation and the process in which an atom or ion gains one or more electron is termed as reduction. In the formation of NaCl from Na and Cl

$Na \rightarrow Na^+ + e^-$	(loss of e^- by Na; oxidation)
$Cl + e^- \rightarrow Cl^-$	(gain of <i>e</i> ⁻ by Cl; reduction)

Sodium undergoes oxidation and chlorine undergoes reduction. Here, sodium helps chlorine to undergo reduction and therefore it is called a reducing agent or reductant.

A reductant is a species in a chemical reaction which looses its electron to another reactant. Chlorine, on the other hand accepts electron, therefore it is an oxidising agent or oxidant. An oxidant is a species which accepts electrons in a chemical reaction.

It may be noted that oxidation and reduction processes do not take place independently but occur simultaneously and are thus called **oxidation-reduction** reaction or **redox** reactions. A redox reaction is a sum of oxidation and reduction half reactions in a chemical reaction.

13.2 OXIDATION NUMBER

It is easy to identify species undergoing oxidation or reduction in simple molecules. However, in polyatomic molecules, it is difficult to do the same. In the example of NaCl taken earlier it was easy to identify as sodium undergoing oxidation and chlorine undergoing reduction but in the reaction involving ferrous sulphate with potassium permanganate (KMnO₄) it is difficult. Therefore, a new term called **Oxidation number** has been introduced, **Oxidation number** is the apparent charge which an atom appears to have when each pair of electrons is counted with more electronegative atom. Oxidation number is always assigned to an atom. It is a number written with +ve or – ve sign. The number indicates the number of electrons that has been shifted from an atom towards a more electro-negative atom, in a hetronuclear covalent bond. The +ve sign for the atom shifting its electron away from itself and –ve is given to more electro–ve atom. The concept of Oxidation Number is based on the assumption that in a polyatomic covalent bonding, shared pair of electrons belongs to more electro–ve atom. Oxidation state (OS) is also used for Oxidation Number.

13.2.1 Rules for Assigning Oxidation Number

There are certain rules that are followed for computing the oxidation number of an atom in a molecule or ion.

- 1. Oxidation number is taken as zero if atoms are present in elemental form. For example, O₂, Na, P₄ are elemental forms. They have oxidation number zero.
- 2. The oxidation number of a monatomic ion is the same as the charge present on it. For example, Na⁺, Mg²⁺, Al³⁺, Cl⁻, S²⁻ will have oxidation no +1, +2, +3, -1, -2 respectively.
- 3. The oxidation number of oxygen is -2 in almost all the compounds except (a) in peroxides e.g. Na_2O_2 , H_2O_2 where oxidation number is -1 and (b)

super oxides (KO₂) where it is $-\frac{1}{2}$.

- 4. The oxidation number of H is +1 when combined with non-metal and is -1 when combined with metal e.g. in HCl the O.N. of H is +1 but in Ca H₂ it is -1.
- 5. The Oxidation Number of alkali metal is +1 in its compounds.
- 6. In a compound made up of different elements the more electro negative element will have negative oxidation number and less electro negative atoms will have positive oxidation number e.g. in N Cl_3 , N has +3 oxidation number and Cl has -1 oxidation number.
- 7. The sum of the oxidation numbers of all the atoms in a neutral compound is zero.
- 8. In a polyatomic ion, the sum of the oxidation numbers of all the atoms is equal to the charge on the ion. e.g. in CO_3^{2-} , the sum of oxidation Number of carbon and oxygen is -2.

Let us illustrate the above rules taking few examples. The oxidation number of S, N and Cl atoms in : (a) H_2SO_4 (b) NO_3^- (c) ClO_4^- respectively will be calculated as

- (a) 1. Let the oxidation number of sulphur be x.
 - 2. Since the oxidation number of O is -2. Therefore the sum of four O atoms is equal to -8.
 - 3. The oxidation number of each H is +1 as bonded to a non-metal so two H atoms have total oxidation number of +2.
 - 4. H_2SO_4 is a neutral molecule. Therefore the sum of all the oxidation numbers is equal to zero. Thus

+2 + x - 8 = 0

x = + 6

Therefore oxidation number of sulphur in H_2SO_4 is + 6.

MODULE - 5



Chemical Dynamics



(b)	NO ₃ ⁻	first assign -2 oxidation number to each O atom. Here the sum of the oxidation number of all the atoms will equal to charge present on the ion.
		x - 6 = -1
		x = +5
		oxidation number of N is +5.
(c)	In ClO ₄	x - 8 = -1

13.3 BALANCING REDOX REACTION

x = +7

The redox reaction can be balanced by any of the following methods :

- (a) Oxidation number method.
- (b) Ion electron method.

13.3.1 Balancing by Oxidation Number method

The steps involved in balancing redox reactions by this method are as follows:

- 1. Write the skeletal equation of reaction i.e. chemical equation without the stoichiometric coefficient.
- 2. Write the oxidation number of each atom above its symbol in the equation.
- 3. Identify the atoms undergoing change in oxidation number.
- 4. Calculate the increase or decrease in oxidation number per atom for the atom undergoing a change in oxidation number. If more than one atom is involved, multiply the increase or decrease in number with the number of atoms undergoing the change to determine the total change in oxidation number.
- 5. Equate the increase and decrease in oxidation number on the reactant side by multiplying the formulae of the oxidising and reducing agents suitably.
- 6. Balance the equation with respect to all the atoms except hydrogen and oxygen.
- 7. Finally balance H and O also.
- 8. If the reaction is taking place in acidic medium balance the O atoms by adding required number of H_2O molecule on the side where O atoms are less in number. Balance the H atoms by adding H⁺ to the side deficient in H atoms.

Electrochemistry

9. In the basic medium by add required number of negative charges by adding required number of OH⁻ ions to the side deficient in the magnitude of charges, then add H₂O molecules to balance OH⁻ ions.

For example : When Phosphorus is treated with nitric acid, nitric oxide is formed.

1. The skeletal equation is

 $P + HNO_3 \longrightarrow HPO_3 + NO + H_2O$

2. Write the oxidation number of each atom on the given skeletal equation

$$\stackrel{0}{\mathsf{P}} + \stackrel{+1+5-2}{\mathsf{HNO}_3} \longrightarrow \stackrel{+1+5-2}{\mathsf{HPO}_3} + \stackrel{+2-2}{\mathsf{NO}} + \stackrel{+1-2}{\mathsf{H}_2\mathsf{O}}$$

3. P and N are undergoing change in Oxidation Number.

4. Equating the increase and decrease in Oxidation Number of P and N on the reactant side

 $3P + 5HNO_3 \longrightarrow HPO_3 + NO + H_2O$

5. Balance the P and N atoms on both sides of the equation

 $3P + 5HNO_3 \longrightarrow 3HPO_3 + 5NO + H_2O$

6. O and H are already balanced in the equation.

13.3.2 Balancing by Ion Electron Method

This method is based on the principle that electrons lost during oxidation half reaction is equal to the electrons gained in the reduction half reaction. The steps involved are

- 1. Write the skeleton equation.
- 2. Write the oxidation number of all the atoms above their symbols in the skeletal equation.
- 3. Find the atoms undergoing change in Oxidation Number. Thus find out the species getting oxidised and reduced respectively.
- 4. Split the whole (net) equation into two half reactions i.e. oxidation half reaction and reduction half reaction.




MODULE - 5

Chemical Dynamics

Notes

Chemical Dynamics



5. Balance the atoms, undergoing change in oxidation number in each half reaction.

- 6. Calculate the total change in oxidation number in each half reaction which is equal to total number of electron transfer.
- 7. Add total number of electron transfer as calculated above on the reactant side in reduction half and on the right hand side on the oxidation half reaction.
- 8. Balance the charges by adding H⁺ (for reactions in acidic medium) or OH⁻ (reactions basic medium) either on left or right of equation.
- 9. Finally balance H and O by adding H₂O on the required side of the reaction.
- 10. Add the two half reactions such that total number of electrons cancel out on both sides. To do so half reactions may be required to multiplied by some numbers to make the number of electrons equal on both sides.

13.3.3 Example of Balancing

Example 13.1 : Balance the following skeletal reaction by ion electron method

$$Cr_2O_7^{2-} + Fe^{2+} \longrightarrow Cr^{3+} + Fe^{3+}$$
 in acid medium

Refering to the rules given :

Step I and II

Write the oxidation number of the atoms above their symbol in the skeletal equation

$$\overset{^{+6}}{\operatorname{Cr}}_2 \operatorname{O}_7^{2-} + \overset{^{+2}}{\operatorname{Fe}}^{2+} \longrightarrow \overset{^{+3}}{\operatorname{Cr}}^{3+} + \overset{^{+3}}{\operatorname{Fe}}^{3+}$$

Step III : Oxidation number of Fe^{2+} is increasing; therefore it is undergoing oxidation and oxidation number of Cr is decreasing so it is undergoing reduction.

Step IV : Split the reactions in two half reactions

(a) Reduction half reaction

$$Cr_2O_7^{2-} \longrightarrow Cr^{3+}$$

(b) Oxidation half reaction

$$Fe^{2+} \longrightarrow Fe^{3+}$$

Balance the first reduction half reaction

$$Cr_2O_7^{2-} \longrightarrow Cr^{3+}$$

Step V : Balance the atoms undergoing change in Oxidation Number.

$$Cr_2O_7^{2-} \longrightarrow 2Cr^{3+}$$

Step VI & VII : Write the total number of electron transfer taking place. Here each atom undergoes change in ON by 3 therefore two Cr atoms undergoes change in Oxidation Number by 6.

 $Cr_2O_7^{2-} + 6e \longrightarrow 2Cr^{3+}$

Step VIII : Balance the charge by adding H⁺ on the left side

 $Cr_2O_7^{2-} + 6e + 14H^+ \longrightarrow 2Cr^{3+}$

Step IX : Balance the H and O by adding H₂O on either side

 $Cr_2O_7^{2-} + 6e + 14H^+ \longrightarrow 2Cr^{3+} + 7H_2O$

Balancing the oxidation half reaction

According the steps as followed for reduction half reaction

 $Fe^{2+} \longrightarrow Fe^{3+}$

(i) Atoms are balanced on both side so we go to next step, that is number of electron transfer taking place

 $Fe^{2+} \longrightarrow Fe^{3+} + e.$

(ii) Balance the charge and it is balanced.

Step X : Add the two half reactions

$$Fe^{2+} \longrightarrow [Fe^{3+} + e] \times 6$$

$$Cr_2O_7^{2-} + 14H^+ + 6e^- \longrightarrow 2Ca^{3+} + 7H_2O$$

$$Cr_2O_7^{2-} + 6Fe^{2+} + 14H^+ \longrightarrow 2Cr^{3+} + 6Fe^{3+} + 7H_2O$$



INTEXT QUESTIONS 13.1

1. Determine the Oxidation number of element in the bold letter in the following:

SiH_4	\mathbf{BH}_{3}	BF ₃	$\mathbf{S}_{2}\mathbf{O}_{4}^{2}$
\mathbf{BrO}_4	HPO_4^2	$\mathbf{SH}_{12}\mathbf{O}$	HNO ₃

- 2. How does oxidation number change in oxidation and reduction?
- 3. Mention the oxidising agent and reducing agent in the following.

 $H_2S + HNO_3 \longrightarrow NO + S + H_2O$

CHEMISTRY





Chemical Dynamics



4. Write the half reaction for the following

$$2\mathbf{I}_{(aq)}^{-} + 2\mathbf{F}e_{(aq)}^{3+} \longrightarrow \mathbf{I}_{2}(s) + 2\mathbf{F}e^{2+}(aq)$$

 $Mg(s) + CI_2(g) \longrightarrow MgCI_2(s)$

$$I_2 + HNO_3 \longrightarrow HIO_3 + NO_2 + H_2O_3$$

5. Balance the equation by oxidation number method

$$CuO + NH_3 \longrightarrow Cu + N_2 + H_2O$$

$$MnO_4 + HCl \longrightarrow MnCl_2 + C_2 + H_2O$$

6. Balance the following by ion eelctro half reaction method

$NO_3^- + Bi \longrightarrow Bi^{3+} + NO_2$	acidic medium
$M_nO_4 + Fe^{2+} \longrightarrow Mn^{2+} + Fe^{3+}$	acidic medium
$\operatorname{Cr}_{2}\operatorname{O}_{7}^{2-} + \operatorname{F} e^{2+} \longrightarrow \operatorname{F} e^{3} + \operatorname{C} r^{3+}$	acidic medium
$Al + NO_3^- \longrightarrow Al (OH)_4^- + NH_3$	basic medium

13.4 ELECTROLYTIC CONDUCTION

When electricity is passed through an aqueous solution, it may or may not conduct current. The chemical substances whose aqueous solutions conduct electricity are called electrolytes and those which do not conduct current are called as nonelectrolytes. This phenomenon of conduction of current through a solution is called electrolytic conduction.

Electrolytic conduction takes place due to the movement of cations and anions in a solution. The electrical conductance of a solution, depends upon (a) nature of solute (b) valency of its ion, (c) the concentration in solution and (d) the temperature. In this section we will learn about various ways of expressing the conductance of electrolytes and the factors affecting them.

13.4.1 Conductance and Conductivity

Like solid conductors, electrolytic solutions also obey Ohm's Law. When a current of *I* amperes flows through a solution which offers a resistance of R ohms and a potential difference of V volts is applied, then according to ohm's law

 $V = I \cdot R$

CHEMISTRY

Electrochemistry

If the solution is taken in a conductivity cell which has two parallel electrodes l cm apart and each having an area of cross section A cm², the resistance R of the electrolyte is found to be directly proportional to l and inversely proportional to A i.e.

$$R \propto \frac{l}{A}$$
$$R = \rho \cdot \frac{l}{A}$$

or

Where ρ "rho" is a constant of proportionality and is called *specific resistance* or *resistivity*. It is characteristic of the nature of electrolyte, its concentration and temperature.

In case of solutions, it is preferred to discuss their *conductance* and *conductivity* rather than their resistance and specific resistance. The conductance is reciprocal of resistance and the conductivity is reciprocal of specific resistance.

Conductance is denoted by L and is measured in the unit of ohm^{-1} which has now been named as *siemens*, *S*. The conductivity is denoted by k "kappa". Thus by definition

$$L = \frac{1}{R}$$
 and $k = \frac{1}{\rho}$...(ii)

The units of k can be worked out from relation (i) as under :

The inverse of (i) is,

or

and

$$k = L \frac{l}{A}$$
$$= S \frac{cm}{cm^{2}}$$
$$= S cm^{-1}$$

 $\frac{1}{R} = \frac{1}{\rho} \cdot \frac{A}{l}$

 $L = k \frac{A}{l}$

The conductivity (K) is expressed in S cm⁻¹ or 100 S m⁻¹.

13.4.2 Measurement of Conductance

The conductance of an electolyte is measured with the help of a conductivity cell. Conductivity cell is a device which has two parallel platinum electrodes coated with platinum black.

CHEMISTRY

MODULE - 5

Chemical Dynamics



....(i)

Chemical Dynamics



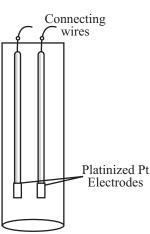
The SI unit of length is metre, hence SI unit of conductivity (K) is Sm⁻¹, but the commonly used unit

is Scm⁻¹. In the expression for conductivity, $\frac{\ell}{A}$ is a

constant. Here l represents the distance between the two parallel electrodes and A represents the area of cross section of the electrodes. Thus for a given

conductivity cell, $\frac{\ell}{A}$ is a constant called cell constant.

K (conductivity) = conductance \times cell constant



Electrochemistry

Fig. 13.1 : Condivity Cell

The conductivities of some substances are given in the table.

Table 13.1 : The values of conductivity of some selected substances at 298 K

Substance	k/S cm ⁻¹	Substance	k/S cm ⁻¹
Pure water	$6.0 imes 10^{-8}$	Silver metal	6.1×10^{5}
0.1 M HCl	3.5×10^{-2}	Mercury metal	$1.0 imes 10^4$
0.1M NaCl	9.2×10^{-3}	Glass	$1.0 imes 10^{-14}$
0.1M CH ₃ COOH	4.7×10^{-4}		
$0.1 \mathrm{M} \mathrm{NH_4OH}$	3.4×10^{-4}		

We find from the table that the conductivities of metals are very high and that of pure water and glass very low.

13.4.3 Molar Conductivity

The electrolytic conductivity of a solution depends on the concentration of the electrolyte in the solution. Therefore, the conductivity of an electrolyte is normally expressed as molar conductivity.

Molar conductivity is the conducting power of all the ions furnished by one mole of an electrolyte in a solution of specified concentration.

It is denoted by λ_m and is related to K by the relation.

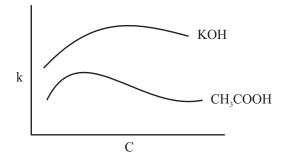
$$\lambda_{\rm m} = \frac{1000 \,\mathrm{K}}{\mathrm{M}} \qquad \dots \dots (\mathrm{vi})$$

Where M is the molarity of the solution. Its units are S $cm^2 mol^{-1}$.

13.5 FACTORS AFFECTING CONDUCTIVITY

As mentioned the conductivity of an electrolyte depends upon the following aspects of the electrolyte.

- (a) Nature of Electrolyte : Conductivity of an electrolyte depends upon the nature of electrolyte on the following points :
 - (i) Weak or strong electrolyte : A weak electrolyte furnishes fewer ions therefore it has lower conductivity than a strong electrolyte of same concentration.
 - (ii) Valency of the ions : The ions with higher valency carry more charge and therefore they conduct more charge than the ion of lower valency. Thus higher the valency of the ion greater is the conducting power.
 - (iii) Speed of the ion : The ion which can move faster will carry the charge also faster and therefore has more conducting power.
- (b) **Temperature :** Conductivity of an electrolyte generally increases by 2–3 percent for each degree rise in temperature. With increase in temperature the viscosity of the solvent decreases and thus ion can move faster. In case of weak electrolyte, when the temperature is increased its degree of dissociation increases, thus conductivity increases.
- (c) **Concentration :**
 - (i) Variation of conductivity (k) with concentration. When the solution is diluted its conductivity also decreases. It is because k is the conducting power of all the ions present per cm³ of the solution. When the solution is diluted the number of ions per cm^3 also decreases, hence k decreases.





(ii) Variation of Molar and Equivalent conductivity with concentration: As the solution is diluted its molar conductivity increases. Am is given as

$$\lambda m = \frac{1000k}{M}$$

where k is conductivity and M is molar concentration.

MODULE - 5 Chemical Dynamics



Notes

Chemical Dynamics

MODULE - 5

Notes

This increase in λm is a resultant of two factors. On decreasing the concentration both k and M decreases. Of the two (k) tries to decrease λm while the other factor (M) tries to increase it. Since the decrease in M is much more, the net result is that λm increases. However, strong and weak electrolyte as show different type of behaviour on dilution (Fig. 13.3)

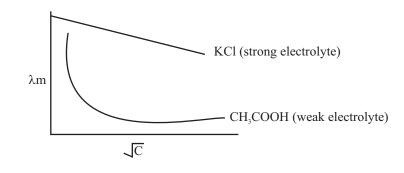


Fig. 13.3 : Variation of molar conductivity with concentration

From the Fig. 13.3 we find that the increase in molar conductivity for a strong electrolyte like KCl is very gradual on dilution and also the value is high at all concentrations. Whereas for a weak electrolyte like CH_3COOH , there is a gradual increase in λm on dilution which is followed by a sharper increase on further dilution. These observations can be explained as : since KCl is a strong electrolyte, it is fully dissociated at all concentrations. In concentrated solution, attraction between opposite ions is large and their conducting ability is less. On dilution inter-ionic forces decrease and ions can move faster leading to the increase in molar conductivity.

On the other hand, in weak electrolytes, molar conductivity is low in concentrated solution. This is due to partial dissociation (ionisation) of weak electrolytes. On diluting the solution the degree of ionisation increases, which increases the number of ions. This leads to a sharp increase in molar conductivity in weak electrolytes.

13.5.1 Kohlrausch's Law

Kohlrausch determined the molar conductivity at infinite dilution for a large number of strong electrolytes. On the basis of his observations he concluded that at infinite dilution, each ion makes a definite contribution to the total molar conductivity of an electrolyte. This individual contribution is called *molar ionic conductivity*. He generalised his observations as

"At infinite dilution each ion of the electrolyte makes a definite contribution towards conductivity of the electrolyte and it is independent of the presence of other ions of the electrolyte." This is called Kohlrausch's Law of independent migration of ions.

For a salt like KCl, molar conductivity at infinite dilution can be written as

$$\lambda_m^{\infty}$$
 KCl = λ_m^{∞} K⁺ + λ_m^{∞} Cl⁻

In general for a salt of formula $A_x B_y$ the molar conductivity at infinite dilution is written as

$$\lambda_m^{\infty} (\mathbf{A}_x \mathbf{B}_y) = \mathbf{x} \ \lambda_m^{\infty} (\mathbf{A}^{y+}) + y \ \lambda_m^{\infty} (\mathbf{B}^{x-})$$

where λ_m^{∞} indicates molar conductivity at infinite dilution. This law is used to calculate the molar conductivity at infinite dilution for weak electrolytes whose λ_m^{∞} can not be obtained graphically.

Example 13.2 : Λ^0 for NaCl, HCl and CH₃COONa are 126.0, 426.0 and 91.0 S cm² mol⁻¹ respectively. Calculate Λ^0 for CH₃COOH.

Solution
$$\Lambda^0 CH_3 COOH = \lambda^0 (H^+) + \lambda^0 (CH_3 COO^-)$$

$$= \lambda^0(\mathrm{H}^+) + \lambda^0(\mathrm{Cl}^-) + \lambda^0(\mathrm{Na}^+) + \lambda^0(\mathrm{CH}_3\mathrm{COO}^-) - \lambda^0(\mathrm{Na}^+) - \lambda^0$$

$$= 426.0 + 91.0 - 126.0 = 391.0 \text{ S cm}^2 \text{ mol}^{-1}.$$

INTEXT QUESTION 13.2

- 1. How does the solution of electrolytes conduct electricity?
- 2. Define conductivity and molar conductivity.
- 3. Give the units of conductance and conductivity.
- 4. List factors affecting the conductance of an electrolyte.
- 5. Draw a graph showing variation in molar conductivity of weak and strong electrolytes.
- 6. Write the expression for molar conductivity at infinite dilution for $Al_2(SO_4)_3$.

13.6 ELECTRO CHEMICAL CELLS

An electrochemical cell is a device used for the interconversion of electrical and chemical energy. An electrochemical cell contains two electrodes (cathode and anode) and an electrolyte.

These are of two types; based on the nature of conversion of energies

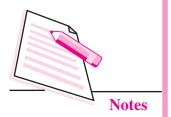
(a) Electrolytic cell (Faradaic cell)

In electrochemical cells, a battery is used to carry out redox reactions on the electrodes of the cell. Thus, these cells convert electrical energy into chemical energy.

MODULE - 5



Chemical Dynamics



(b) Galvanic cell (Voltaic cell)

In galvanic cells an emf is developed as a result of radox reaction occuring on the electrodes. These cells convert chemical energy into electrical energy.

13.7 ELECTROLYTIC CELLS OR RARADAIC CELLS

An electrolytic cell consists of two electrodes connected to a battery as shown in Fig 13.4.

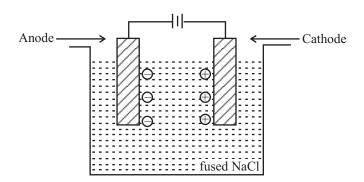


Fig. 13.4 : Electrolytic cell

In an electrolytic cell electrical energy is converted into chemical energy. The process of decomposition of an electrolyte into its ions when an electric current is passed through it, is called **electrolysis**.

When electricity is passed through an electrolyte, a chemical change i.e. decomposition of the electrolyte into ions takes place at the electrode. Oxidation and reduction reactions occur in the cell.

In the electrical field Cl⁻ ions migrate to the +ve electrode (anode) and undergo oxidation by loosing electrons. Na+ ions will go to -ve electrode (cathode) and undergo reduction.

The process can be represented as :

oxidation at anode	$Cl^- \longrightarrow Cl + e^-$
	$Cl + Cl \longrightarrow Cl_2(g)$
and reduction at cathode,	$Na^+ + e^- \longrightarrow Na.$

13.7.1 Faraday's Laws of Electrolysis

Michael Faraday studied the quantitative aspects of electrolysis and expressed the results of his study in the form of the following two laws which are known as the Faraday's laws of electrolysis.

(I) Faraday's First Law of Electrolysis

It states that the mass of a substance liberated during electrolysis is directly proportional to the quantity of electricity passed through the electrolyte taken as a solution or as melt.

Mathematically, if w is the mass of a substance liberated or discharged on passing Q coulomb of electricity

 $w \propto Q$

and

$$w = zQ \tag{1}$$

where z, the constant of proportionality is called electrochemical equivalent of the substance

The quantity of electricity passed, Q, is related to the strength of the current passed in amperes I, and the time in seconds, t.

Q = I.tw = zIt... (2)

Electrochemical equivalent, z, of a substance is its mass liberated or deposited on passing 1 coulomb (Q = 1) charge or one ampere (I = 1) current for one second (t = 1).

(II) Faraday's Second Law of Electrolysis

This law relates the masses of different substances liberated or discharged by passing the same amount of electricity. It states that when the same quantity of electricity is passed through different electrolytes (taken in different electrolytic cells which are connected in series) the masses of different substances liberated are proportional to their chemical equivalent masses. Equivalent mass of any substance undergoing a redox reaction (oxidation or reduction) is related to its molar mass as.

Equivalent mass = $\frac{\text{Molar mass}}{\text{Number of electrons last or gained}}$

Let w_A and w_B be the masses of two substances liberated in two electrolytic cells connected in series, then:

 $\frac{w_{\rm A}}{w_{\rm B}} = \frac{\text{Equivalent mass of A}}{\text{Equivalent mass of B}}$

MODULE - 5 Chemical Dynamics

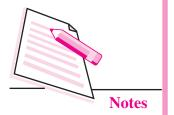






367

MODULE - 5 Chemical Dynamics



Electrochemistry

Example 13.3: What is the mass of silver deposited when 500 coulomb electricity is passed through a solution of $AgNO_3$? (Atomic mass of Ag = 108 u)

Solution:

Silver is deposited on cathode according the reaction

 $\begin{array}{c} \operatorname{Ag}^+(\operatorname{aq}) + \operatorname{e}^- \to \operatorname{Ag}(s) \\ \operatorname{1 \ mol} & \operatorname{1 \ F} & \operatorname{1 \ mol} \\ & \operatorname{96500 \ C} & \operatorname{108 \ g} \end{array}$

Thus, 1 mole of electrons (1 Faraday) or 96500 coulombs of electricity are required to produce 108 g of silver

96500 C produce 108 g of Ag

500 C would produce $\frac{108 \times 500}{96500} = 0.56$ g of Ag

Example 13.4: On passing electric current for some time, it was found that 32.4 g Ag had deposited on cathode in a cell filled with AgNO₃. How much would a copper cathode of another electrolytic cell containg CuSO₄ solution weigh after the electrolysis if it was connected in series to the AgNO₃ cell? The mass of the copper cathode before electrolysis was 27.33 g, Equivalent masses:

$$Ag = 108 g; Cu = 31.75 g$$

Solution:

According to the Faraday's second law of electrolysis

 $\frac{\text{Mass of copper deposited}}{\text{Mass of silver deposited}} = \frac{\text{Equivalent mass of copper}}{\text{Equivalent mass of silver}}.$

 $\frac{\text{Mass of copper deposited}}{32.4 \text{ g}} = \frac{31.75 \text{ g}}{108 \text{ g}}$

Mass of copper deposited = $\frac{31.75 \text{ g} \times 32.4 \text{ g}}{108 \text{ g}} = 9.53 \text{ g}$

Mass of copper cathode before electrolysis = 27.33g

Mass of copper cathode after electrolysis = 27.33 + 9.53

= 36.86 g

13.7.2 Products of Electrolysis

During electrolysis, cations are reduced at cathode and anions are oxidized at anode and a chemical reaction occurs in a non-spontaneous direction. The minimum potential required for any electrode process to occur is called its **discharge potential** or **decomposition potential**. Discharge potential is *equal to* the electrode potential for cathodic (*reduction*) process and *equal in magnitude but opposite in sign* to the electrode potential for anodic (*oxidation*) process. At any electrode that process (oxidation or reduction) would occur which is the easiest. The reduction of that ion would occur which has highest reduction potential and the oxidation of that ion would occur which has the smallest reduction potential in highest oxidation potential.

In many cases, the actual discharge potential exceeds the expected value. The difference between the two is known as **over potential**. Over potential is commonly observed when gaseous products are formed and depends upon the nature of cathode. Over potential for the discharge of H_2 gas is zero on a platinum cathode but it is 1.5 V on mercury cathode. Due to over potential the process which occur may not be the one which otherwise is the easiest. Let us take some, examples now.

1. Electrolysis of molten NaCl (Pt electrodes).

Molten NaCl furnishes its own cations and anions

 $NaCl(l) \rightarrow Na^{+} + Cl^{-}$ So only one process is possible at anode and cathode Anodic process (oxidation): $2Cl^{-} \rightarrow Cl_{2}(g) + 2e^{-}$ Cathodic process (reduction): $2Na^{+} + 2e^{-} \rightarrow 2Na(l)$

2. Electrolysis of aqueous NaCl (Pt electrodes)

Dissolved NaCl ionizes in its solution as

 $NaCl(aq) \rightarrow Na^{+}(aq) + Cl^{-}(aq)$

At Cathode

At cathode it is not only Na^+ ions that can be reduced, but H_2O also can be reduced. The two possible reduction processes are:

- (i) $Na^+ + e^- \rightarrow Na$ $E^\circ = -2.71 V$
- (ii) $2H_2O + 2e^- \rightarrow H_2(g) + 2OH^ E^\circ = -0.83 \text{ V}$

Out of these, the reduction potential of water is much greater than that of Na^+ . Therefore only H_2 gas is evolved at cathode. (However, if **mercury cathode**

MODULE - 5 Chemical Dynamics







is used, due to large over potential of discharge of H_2 , Na⁺ ions are reduced and Na is produced which reacts with water to produce NaOH and H_2 . It is used for manufacture of NaOH)

At anode

At anode, Cl^- ions and H_2O both can get oxidized:

(iii) $2Cl^- \rightarrow Cl_2(g) + 2e^-$	$E^{\circ} = -1.36 \text{ V}$
(iv) $2H_2O \rightarrow O_2(g) + 4H^+ + 4e^-$	$E^{\circ} = -1.23 \text{ V}$

Oxidation potential of water is slightly greater than that of Cl^- so its oxidation should be easier. But due to *over potential* for discharge of O_2 , it becomes more difficult and Cl_2 gas is evolved at anode. Thus the electrolysis of aqueous NaCl occurs as:

Anodic process (*oxidation*): $2Cl^- \rightarrow Cl_2(g) + 2e^-$

Cathodic process (reduction): $2H_2O + 2e^- \rightarrow H_2(g) + 2OH^-(aq)$

 H_2 is evolved at cathode and Cl_2 at anode.

3. Electrolysis of aqueous CuSO₄ (Pt electrodes)

CuSO₄ ionizes in its aqueous solution as

 $CuSO_4(aq) \rightarrow Cu^{2+}(aq) + SO_4^{2-}(aq)$

At cathode, copper is deposited because reduction of Cu^{2+} is easier than that of water and at anode O_2 is evolved as oxidation of water is easier than that of SO_4^{2-} ions.

Anodic Process (*oxidation*): $2H_2O \rightarrow O_2(g) + 4H_{(aq)}^+ + 4e^-$

Cathodic process (*reduction*): $Cu^{2+} + 2e^{-} \rightarrow Cu(s)$

Thus copper is discharged at cathode and $O_2(g)$ at anode.

4. Electrolysis of aqueous CuSO₄ (Cu electrodes)

When copper electrodes are used, oxidation of Cu (from electrode) is easier than oxidation of H_2O or SO_4^{2-} ions. However at cathode, reduction of Cu²⁺ ions occurs as the reduction of water is more difficult even on copper electrode

Anodic process (*oxidation*): $Cu(s) \rightarrow Cu^{2+}(aq) + 2e^{-1}$

Cathodic process (*reduction*): $Cu^{2+}(aq) + 2e^{-} \rightarrow Cu(s)$

This process is used for electrolytic refining of copper in its metallurgy.

13.8 GALVANIC CELLS OR VOLTAIC CELLS

In such a cell chemical energy is converted into electrical energy. Dry cells, car batteries and button cells used in wrist watches are all examples of this type of cell. They are energy producing devices.

13.8.1 Redox Reaction and Galvanic Cell

You have already learnt that when electricity is passed through a solution, redox reaction takes place. Now we shall learn how redox reaction can be used to produce electricity.

When a Zinc rod is dipped in $CuSO_4$ solution, a reaction starts in the solution.

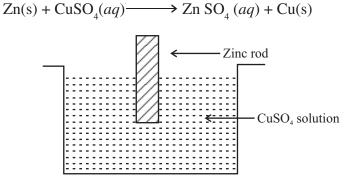


Fig. 13.5 : Redox reaction

It is an example of redox reaction. The two *half reactions* are

$$Zn(s) \longrightarrow Zn^{2+}(aq) + 2e^{-}$$
 oxidation
 $Cu^{2+}(aq) + 2e^{-} \longrightarrow Cu(s)$ reduction

In this *redox reaction* the electrons given by zinc rod have been directly consumed by Cu^{2+} ion. But, if somehow we make the electrons given by Zinc rod to flow through a wire to reach Cu^{2+} ions, we shall be producing electric current. To do so, the reaction is carried out in the electrochemical cell as shown Fig. 13.6 :

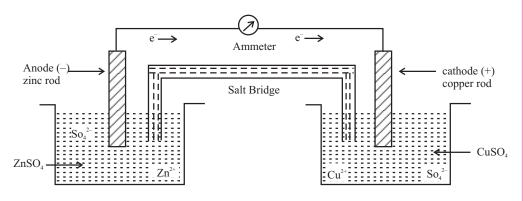


Fig. 13.6 : Daniell cell having zinc and copper electrodes

MODULE - 5



Nietos

MODULE - 5

Chemical Dynamics

Notes

The redox reaction in the electro chemical cell has been modified Zinc rod is dipped in zinc sulphate solution in one beaker while copper rod is dipped in another beaker containing $CuSO_4$ solution. The two solutions are connected through a *salt bridge* and the two metals are connected to an ammeter with the help of wire. We find electrons move through the wire from zinc to copper rod.

A metal dipped in its own salt solution is called as *half cell*. Zinc rod dipped inzinc sulphate solution is oxidation half cell because oxidation takes place.

 $Zn(s) \longrightarrow Zn^{2+}(aq) + 2e^{-}$ (oxidation)

The released electrons are taken up by zinc rod and it becomes negatively charged.

Copper in copper sulphate is reduction half cell. Copper acts as cathode and reduction take place here. Copper rod becomes positively charged. Copper gains electrons and in this process, beomes positively charged.

$$\operatorname{Cu}^{2+}(aq) + 2e \longrightarrow \operatorname{Cu}(s)$$

Here the electrons will move from negatively charged electrode to positively charged copper electrode.

Flow of electrons in the external circuit

The electrons released at the anode during oxidation flow through the external circuit and reach the cathode where they are taken up for reduction. Thus in a galvanic cell the electrons always flow from anode to cathode while the conventional positive current flows in the opposite direction i.e. from cathode to anode. Since the electric current always move in a closed circuit salt bridge is used to makeelectrical contact between the two half cells.

13.8.2 Salt Bridge

A salt bridge is a inverted U tube filled with a concentrated solution of an inert electrolyte like KCl or NH_4NO_3 which does not take part in the cell reaction. The electrolyte is taken in the form of solution and mixed with agar-agar. The mixture is heated and filled in the U tube when hot. On cooling it sets into a jelly like mass and does not flow out, during its use. Salt bridge has two functions.

- (i) It completes the inner circuit. It acts as a contact between the two half cells without any mixing of electrolytes.
- (ii) It prevents accumulation of charges in two half cells and maintains electrical neutrality.

Cations and anions of the salt bridge move into two half cells and neutralise the excess charge. The anions move into oxidation half cell and neutralise the excess charge. The cations move into the reduction half cell and neutralise the charge.

In a Daniell cell a salt bridge is replaced by a porous pot, to make the cell more handy to use.

13.8.3 Symbolic Representation of Galvanic Cells

In the previous section the cell was a Zn-Cu cell. But any two suitable metals can be used to make the cell and everytime we do not always draw the diagrams showing the cell. It is represented in the symbolic form with the help of standard notation. The rules of notations are as follows :

- 1. Anode is written on the left hand side and cathode on the right hand side.
- 2. The metal electrode in the anode half cell is written by its symbol and this is followed by the cation (metal ion) along with its concentration in a small bracket. The metal and cations are separated by vertical line or a semicolon (:)

$$Zn_{(s)} | Zn^{2+}_{(a0)} (1M)$$

3. In the reduction half cell the anion along with its concentration is written first, then vertical line and then the metal

 $Cu^{2+}_{(aq)}(1M) | Cu_{(s)}$

4. A salt bridge is represented by two vertical lines.

Thus the Galvanic cell described above is written as

$$Zn_{(s)} | Zn^{2+}_{(aq)}(1M) | | Cu^{2+}_{(aq)}(IM) | Cu_{(s)}$$

or

 $Zn | Zn^{2+} | Cu^{2+} | Cu^{2+} | Cu^{2+} | Cu$

13.9 ELECTRODE POTENTIAL

Metal atoms have tendency to lose electrons and go into solution as metal ions. Electrode potential is a measure of the tendency of metal atoms to gain or loose electrons when in contact with a solution of its own ions.

When a metal strip M is immersed in a solution of its salt containing ions (M^{n+}) , one of the processes as showin in Fig. 13.7 (a) or (b) can occur.

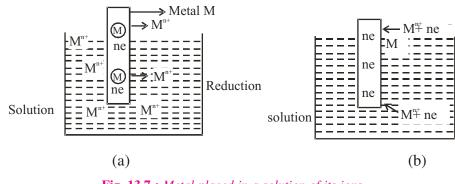


Fig. 13.7 : Metal placed in a solution of its ions

MODULE - 5 Chemical Dynamics



MODULE - 5

Chemical Dynamics



(i) The dissolution process where atoms of metal electrode M may loose some electrons to the electrode and enter the solution as M^{n+}

 $M \rightarrow M^{n+} + ne$ (metal is oxidised)

The metal electrode gets negative charge and the solution gets extra positive charge.

(ii) The deposition process where metal cations Mⁿ⁺ from the solution may come in contact with the metal strip, gain some electrons and get converted into metal atoms M, which get deposited on the surfance of metal strip. Seperation of charges take place and a potential is developed called electrode potential.

 $M^{n+} + ne^- \rightarrow M$ (the ion is reduced)

The electrode reaction reaches an equilibrium as represented below

$$M(S) \xrightarrow{\text{oxidation}} M^{n+}(aq) + ne^{-1}$$

Electrode potential is the potential developed at the interface between metal and its salt solution; when a metal is dipped in its own salt solution.

13.9.1 Standard Electrode Potential

An electrode is said to be in the standard state if the concentration of the electrolyte is one molar and the temperature is 298K. Then its electrode potential is called standard electrode potential and denoted by E°. If any gas is used to make the electrode then the pressure of the gas should be 1 bar.

13.10 MEASUREMENT OF ELECTRODE POTENTIAL

It is not possible to measure single electrode potential. It is because the reaction taking place at the electrodes is oxidation or reduction and these reactions do not take place in isolation. It can be measured with respect to a reference electrode. The electrode used as reference electrode is standard hydrogen electrode (SHE).

13.10.1 Standard Hydrogen Electode

Standard Hydrogen Electrode (SHE) consists of a container, containing 1M HCl solution kept at 298K. A wire containing Platinum electrode coated with platinum black is immersed in the solution. Pure hydrogen gas is bubbled in the solution at 1bar pressure.

The potential of SHE (E°) is taken as zero volt at all temperatures.

Standard hydrogen electrode may act as anode or cathode depending upon the nature of the other electrode. If its acts as anode, the oxidation reaction taking place is

 $H_2(g) \longrightarrow 2H^+(aq) + 2e^-$

If it acts as cathode then the reduction half reaction occuring is

 $2H^+(aq) + 2e^- \longrightarrow H_2(g)$

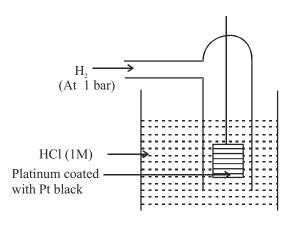


Fig. 13.8 : Standard Hydrogen electode

13.10.2 Measurement of Standard Electrode Potential

(i) **Determination of magnitude :** The standard electrode potential of an electrode can be measured by combining it with standard hydrogen electrode. To illustrate, let us take the example for the measurement of standard electrode potential of zinc electrode. A zinc strip is dipped in $1M ZnSO_4$ solution and it is connected to Standard Hydrogen electrode. The cell emf is found to be 0.76 V.

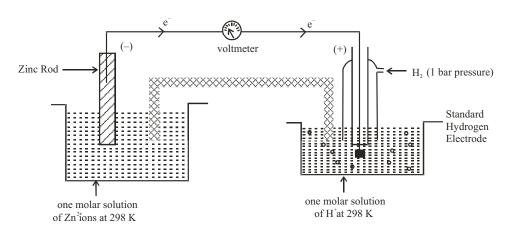


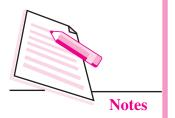
Fig. 13.9 : Measurement of standard electrode potential of Zn/Zn²⁺ electrode

When copper electrode i.e. copper dipped in $1M \text{ CuSO}_4$ solution is connected to standard hydrogen electrode then the cell emf is 0.34.

MODULE - 5



MODULE - 5 Chemical Dynamics



(ii) Sign of electrode potential

The galvanic cell formed by the combination of SHE and electrode under study, the polarity of the electrode is determined with the help of a voltmeter. In case the given electrode is found to be positive electrode, its electrode potential is given the positive sign and if it is negative then it is given the negative sign. In the case of zinc connected to SHE the polarity is negative but in case of copper it is positive.

13.11 ELECTROCHEMICAL SERIES AND ITS APPLICATIONS

13.11.1 Cell emf and Potential difference

The difference in potential of the two electrodes (or half cells) of a galvanic cell, when measured in the open circuit is called the cell electromotive force or cell emf. When it is measured in a closed circuit with some external load it is called potential difference.

Cell emf can be measured by using a potentiometer. It depends on the nature of electrodes, concentration of electrolyte and the temperature.

13.11.2 Standard cell emf

The emf of a cell has a standard value if both its half cells are in their standard states. It is denoted by E^o cell.

13.11.3 Cell emf and electrode potential

The standard cell emf is related to the standard electrode potentials of its anode and cathode.

 E^0 cell = E^0 cathode – E^0 anode.

$$= E^{o}_{Right} - E^{o}_{left}$$

Cell emf is related to the electrode potentials of its anode and cathode

$$E_{cell} = E_{cathode} - E_{anode}$$
$$= E_{right} - E_{left}$$

13.11.4 Electrochemical Series

Standard potential of a large number of electrodes have been measured and they have been listed in the increasing order of electrode potential in a series called electro chemical series. The table 13.2 gives the standard reduction potentials of some electrodes.

Element	Electrode rection	$E^{\circ}(V)$	
Li	$Li + e^- \rightarrow Li$	- 3.045	
К	$K^+ + e^- \rightarrow K$	- 2.925	
Cs	$Cs^+ + e^- \rightarrow Cs$	- 2.923	
Ba	$Ba^{2+} + 2e^- \rightarrow Ba$	- 2.906	
Ca	$Ca^{2+} + 2e^- \rightarrow Ca$	- 2.866	
Na	$Na^+ + e^- \rightarrow Na$	- 2.714	
Mg	$Mg^{2+} + 2e^- \rightarrow Mg$	- 2.363	
Al	$Al^{3+} + 3e^- \rightarrow Al$	- 1.662	
H_2	$\rm H_2O + 2e^- \rightarrow \rm H_2 + 2OH^-$	- 0.829	
Zn	$Zn^{2+} + 2e^- \rightarrow Zn$	- 0.763	
Fe	$Fe^{2+} + 2e^- \rightarrow Fe$	- 0.440	
Cd	$Cd^2 + 2e^- \rightarrow Cd$	- 0.403	
Pb	$PbSO_4 + 2e^- \rightarrow Pb + SO_4^{2-}$	- 0.310	
Co	$\mathrm{Co}^{2+} + 2\mathrm{e}^{-} \rightarrow \mathrm{Co}$	- 0.280	
Ni	$Ni^{2+} + 2e^- \rightarrow Ni$	- 0.250	
Sn	$\mathrm{Sn}^{2+} + 2\mathrm{e}^- \rightarrow \mathrm{Sn}$	- 0.136	
Pb	$Pb^{2+} + 2e^- \rightarrow Pb$	- 0.126	
Fe	$Fe^{3+} + 3e^- \rightarrow Fe$	- 0.036	
H_2	$2\mathrm{H}^+ + 2\mathrm{e}^- \rightarrow \mathrm{H}_2(\mathrm{SHE})$	0	
Cu	$Cu^{2+} + e^- \rightarrow Cu^+$	+ 0.153	
S	$S_4O_6^{2-} + 2e^- \rightarrow 2S_2O_3^{2-}$	+ 0.170	
Cu	$Cu^{2+} + 2e^- \rightarrow Cu$	+ 0.337	
I_2	$I_2 + 2e^- \rightarrow 2I^-$	+ 0.534	
Fe	$Fe^{3+} + e^- \rightarrow Fe^{2+}$	+0.77	
Ag	$Ag^+ + e^- \rightarrow Ag$	+ 0.799	
Hg	$\mathrm{Hg}^{2+} + 2\mathrm{e}^{-} \rightarrow \mathrm{Hg}$	+ 0.854	
Br_2	$Br_2 + 2e^- \rightarrow 2Br^-$	+ 1.066	
O_2	$O_2 + 4H^+ + 2e^- \rightarrow 2H_2O$	+ 1.230	
Cr	$Cr_{2}O_{7}^{2-} + 14H^{+} + 6e^{-} \rightarrow 2Cr^{3+} + 7H_{2}O$	+ 1.330	
Cl_2	$\text{Cl}_2 + 2e^- \rightarrow 2\text{Cl}^-$	+ 1.359	
Au	$Au^{3+} + 3e^- \rightarrow Au$	+ 1.498	
Mn	$\mathrm{MnO_4^-} + 8\mathrm{H^+} + 5\mathrm{e^-} \rightarrow \mathrm{Mn^2} + 4\mathrm{H_2O}$	+ 1.510	
F_2	$F_2 + 2e^- \rightarrow 2F^-$	+ 2.870	

Table 13.2 : Standared Electrode Potentials and Electrochemical Series

The most active metal lithium is placed at the top and the most active non metal fluorine at the bottom. Thus we find that lithium is the most powerful reducing agent and flourine is most powerful oxidising agent.

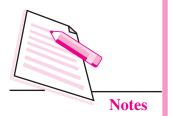
13.11.5 Applications of Electrochemical Series

(i) **It helps to predict a redox reaction.** A given ion will oxidise all the metals below it and a given metal will reduce ions of any metal placed above it in the series.



MODULE - 5

Chemical Dynamics



Example 13.5 : Predict the redox reaction between zinc and iron. Given E^0 of Zn^{2+} / Zn is -0.763 and E^0 for Fe²⁺ / Fe is -0.44 V.

The E^0 value of Zn^{2+}/Zn is lower than Fe^{2+}/Fe . It means Zn has a greater reducing power than Fe or zinc can undergo oxidation more quickly than Fe. Zinc will reduce Fe^{2+} ions and itself undergoes oxidation. The given reaction between Zn and Fe will take place as shown.

$$Zn + Fe^{2+} \longrightarrow Fe + Zn^{2}$$

$$E_{cell}^0 = E_{cathode}^0 - E_{anode}^0$$

 E^0 cell should always be positive. If E^0 cell comes as –ve it means the cell cannot work and electrodes should be interchanged.

Example : Predict the E° for the cell

$$\mathbf{M}g \mid \mathbf{M}g^{2+}(1\mathbf{M}) \parallel \mathbf{A}g^{+}(1\mathbf{M}) \mid \mathbf{A}g$$

From the table

$$E_{cell}^{0} = E_{cathode}^{0} - E_{anode}^{0}$$

$$E_{Mg^{2+}/Mg}^{0} = -2.365V \text{ and}$$

$$E_{Ag^{+}/Ag}^{0} = 0.80V$$

$$E_{cell}^{0} = 0.80 - (-2.365)V$$

$$= 0.80 + 2.365$$

$$= 3.165 V$$

(iii) It helps to predict the feasibility of a redox reaction

The feasibility of a redox reaction can be predicted by calculating E^0 cell for the redox reaction. The redox reaction is broken in two half reactions : oxidation half reaction acts as anode and reduction half acts as cathode. The positive E^0 cell indicates the redox reaction is possible.

Example 13.3 : Predict whether the following reaction is feasible or not?

$$Cu^{2+}(aq) + 2Ag(s) \longrightarrow Cu(s) + 2Ag^{+}(aq)$$

n
$$E^{0}_{Ag^{+}/Ag} = 0.80V \text{ and } E^{0}_{Cu^{2+}/cu} = 0.34V$$

Given

The given redox reaction can be written as two half reactions

Anode (Oxidation) $2Ag(s) \longrightarrow 2Ag^{+}(aq) + 2e^{-}$. Cathode (Reduction) $Cu^{2+}(aq) + 2e^{-} \longrightarrow Cu(s)$

 E^{0} cell = E^{0} cathode — E^{0} anode = E^{0} Cu²⁺/Cu — E^{0} Ag⁺/Ag = 0.34 V - 0.80 V = -0.46V

The –ve E^0 value indicates that the above reaction will never take place and silver cannot displace Copper from a solution of Cu^{2+} ion. Instead the reverse reaction would be feasible.

(iv) It helps to predict whether a metal can liberate hydrogen from acids. Any metal which is above hydrogen in the electro chemical series can liberate hydrogen from acid since it is a better reducing agent than hydrogen. Thus metals like, Zinc, Magnesium, Calcium etc can displace hydrogen from HCl or H_2SO_4 but metals like Copper, silver etc cannot displace hydrogen from acid.

13.12 NERNST EQUATION FOR ELECTRODE POTENTIAL

Nernst equation relates electrode potential to the concentration of ions in the electrolyle. An electrode reaction is always written as reduction reaction. Let us take a general example for a metal M.

 $M^{n+}(aq) + ne \longrightarrow M(s)$

The Nernst equation for its electrode potentials is :

$$E = E^{0} - \frac{2.303 \text{ RT}}{nF} \log \frac{[M]}{[M^{n+}]}$$
(*i*)

where

E = Electrode potential

 E^0 = Standard electrode Potential (Reduction)

 $R = gas constant in JK^{-1} mol^{-1}$

T = Temperature in Kelvin

F = Faraday constant

Е

n = number of electrons involved in the electrode

reaction

 $[M^{n+}]$ = molar concentration of M^{n+} ion

[M] = concentration of pure solid metal taken as unity

$$= E^{0} - \frac{2.303 \text{ RT}}{nF} \log \frac{1}{[M^{n+}]}$$

Therefore,


CHEMISTRY

MODULE - 5



MODULE - 5

Chemical Dynamics



Electrochemistry

(ii)

If we put the values of R, T and F in equation (i)

 $R = 8.314 \text{ J } \text{K}^{-1} \text{ mol}^{-1} \qquad F = 96500 \text{ Coulomb}$

$$T = 298 K$$

we have

 $E = E^0 - \frac{0.0591}{n} \log \frac{1}{[M^{n+}]}$

For example : For copper electrode as half cell

 $Cu^{2+}(aq) + 2e \longrightarrow Cu(s)$ here n = 2. $E^{0}_{Cu^{2+}/Cu} = + 0.34V$

$$E_{Cu^{2+}/Cu} = E_{Cu^{2+}/Cu}^{0} - \frac{0.0591}{2} \log \frac{1}{[Cu^{2+}]}$$

Since $E^0_{Cu^{2+}/Cu}$ is 0.34 V the equation beccomes

$$= 0.34 - 0.0295 \log \frac{1}{[Cu^{2+}]}$$

Example 13.7 : Calculate the reduction potential for the following half cell at 298 K

$$Ag^{+} (0.1M) + e^{-} \longrightarrow Ag(s)$$

$$E^{0} = 0.80V$$

$$E = E^{0} - \frac{0.0591}{n} \log \frac{1}{[Ag^{+}]}$$

$$= 0.80 - \frac{0.0591}{1} \log \frac{1}{0.1}$$

$$= 0.80 - 0.0591 \log 10$$

$$= 0.80 - 0.0591 = 0.741V$$

13.12.1 Nernst Equation for Cell emf

For a general cell reaction :

$$aA + bB \longrightarrow xX + yY$$
$$E cell = E^{0} cell - \frac{2.303 \text{ RT}}{nF} \log \frac{[X]^{x}[Y]^{y}}{[A]^{a}[B]^{b}}$$

Thus, for the cell reaction :

$$Ni(s) + 2Ag^{+}(aq) \longrightarrow Ni^{2+}(aq) + 2Ag$$
$$E cell = E^{0}cell - \frac{2.303 \text{ RT}}{n \text{ F}} \log \frac{[Ni^{2+}]}{[Ag^{++}]}$$

Note: Only the ions are written in the fraction as concentration of pure solid or liquid is taken as unity.

To determine the value of *n* the reaction is written in two half reactions.

Anode reaction (oxidation)

Ni(s) \longrightarrow Ni²⁺(aq) + 2e⁻

Cathode reaction (reduction)

$$2Ag^{+}(aq) + 2e^{-} \longrightarrow 2Ag(s)$$

This can be represented in the form of a cell as

$$Ni | Ni^{2+} | Ag^{+} | Ag$$

The value of n = 2 as $2e^{-}$ are exchange between anode and cathode

Example 13.8 : Calculate the EMF of the following cell at 298 K

Ni(s)|Ni²⁺ (0.001M) || Ag⁺ (0.1M) | Ag(s)

$$E_{Ni^{2+}|Ni}^{0} = 0.25V$$
 $E_{Ag^{+}|Ag}^{0} = 0.80V$

From the given values first find

 E^{0} cell = E^{0} cathode - E^{0} anode = 0.80 - (-0.25) V = 1.05V

$$E \text{ cell} = E^{0} \text{ cell} - \frac{0.0591}{2} \log \frac{[\text{N}i^{2^{+}}]}{[\text{Ag}^{+}]^{2}}$$
$$= 1.05 - \frac{0.0591}{2} \log \frac{0.001}{(0.1)^{2}} = 1.05 - 0.0295 \log \frac{10^{-3}}{10^{-2}}$$
$$= 1.05 + 0.0295 \log 10^{-1} = 1.0795 \text{ V}$$



INTEXT QUESTION 13.2


- 1. What type of process-spontaneous or non-spontaneous, occurs in (i) electrolytz cell (ii) halvanic cell.
- 2. Atomic mass of setner is 108 u. What is its electrochemical equivalent?
- 3. Why is salt bridge used for setting up of galvanic cells.
- 4. A galvanic cell is made in which the following reactioin occurs.

 $Fe(s) + CuSOu(aq) \rightarrow FeSou(aq) + Cu(s)$

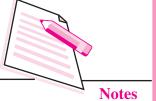
Write down the cell notation, for this cell.

CHEMISTRY

MODULE - 5







5. Prodict whether the following reaction is feasible or not?

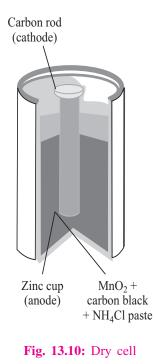
Cu(s) + Zn²⁺(aq) → Cu²⁺(aq) + 2n(s) Given $E^{\circ}_{Cu^{2+}|Cu} = +0.34$ V and $E^{\circ}_{2n^{2+}|Zn} = -0.76$ V

13.13 BATTERIES AND FUEL CELLS

The cells and batteries (combination of 2 or more cells) that we use for various purposes from torch lights, cameras, watches to cars and bikes, are basically of three types: dry cells or primary cells, storage cells or secondary cells and fuel cells. A primary cell is the one that is consumed chemically when current is drawn from it. A secondary cell is the one which after discharge can be recharged by passing electricity through it and carrying out electrolysis. In fuel cells the oxidizing and reducing agents are fed continuously to the cell from outside.

(i) Dry cell (Primary cell)

It is the cell commonly used in torches transistor radios, portable music players, clock etc. It is also known as Leclanche cell after the name of its inventer. It consists of a zinc container which also acts as the anode and a carbon (graphite) rod which acts as the cathode. Around carbon rod, a moist paste of graphite, ammonium chloride and manganese dioxide is placed which acts as the electrolyte (Fig 13.10). The electrode reactions that occur are complex but can be written in simplified way as:



Anodic process (*oxidation*): $Zn(s) \rightarrow Zn^{2+}(aq) + 2e^{-}$ Cathodic process (reduction):

 $2MnO_2(s) + NH_4^+(aq) e^- \rightarrow MnO(OH)(aq) + NH_3(g)$

The ammonia gas evolved at cathode combines with Zn^{2+} ions produced at anode to give complex ion $[Zn(NH_3)_4]^{2+}$. A single dry cell has a potential of nearly 1.5V. It can be used only once and cannot be recharged.

(ii) Lead Storage Battery (Secondary cell)

Lead storage batteries are used in automobiles (cars, bikes, trucks, buses etc) and in inverters.

A lead storage battery consists of alternate plates of anodes and cathodes. The anode consists of lead plate and the cathode of a grid of lead packed with lead dioxide (PbO₂). The electrolyte is an aqueous solution of sulphuric acid which is 38% or 3.7 M. (See Fig. 13.11) The reactions that occur at the electrodes during the discharge of the battery when it is used to draw current are:

Anodic process (*oxidation*): $Pb(s) + SO_4^{2-}(aq) \rightarrow PbSO_4(s) + 2e^{-}$

Cathodic process (reduction):

 $PbO_{2}(s) + SO_{4}^{2-}(aq) + 4H^{+}(aq) + 2e^{-} \rightarrow PbSO_{4}(s) + 2H_{2}O(l)$

Net reaction: $Pb(s) + PbO_2(s) + 2H_2SO_4(aq) \rightarrow 2PbSO_4(s) + 2H_2O(l)$

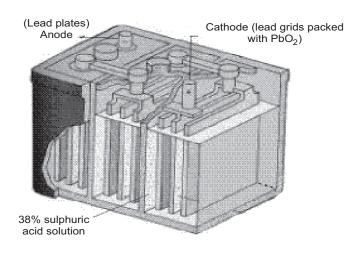



Fig. 13.11: Lead storage battery

The battery can be recharged by passing current through it. Now it acts like an electrolytic cell and the electrode reactions are reversed and the original reactants are regenerated. The battery can be charged and discharged a large number of times.



MODULE - 5 Chemical Dynamics



(iii) Fuel Cells

The maximum amount of electricity is produced by thermal power plants which use fossil fuel like coal or natural gas. Their efficiency is very low but these plants can be run continuously by constant feeding of the fuel. Galvanic cells have high efficiency but can be used only once and then have to be discarded, because reactants can not be fed into them continuously. Fuel cells combine the advantages of the two. They are efficient and can be used continuously. Most of the fuel cells are based on combustion reactions of fuels like hydrogen, methane, methanol etc which are fed continuously into fuel cells. One of the most successful fuel cells uses the combustion reaction of hydrogen (Fig. 13.12).

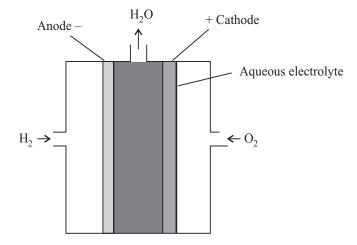


Figure 13.12: Hydrogen-oxygen fuel cell

The electrodes used in it are made of porus carbon impregnated with catalyst (finely divided Pt or Pd). The electrolyte used is an aqueous solution of KOH. Hydrogen gas is bubbled around the anode and oxygen gas around the cathode. The electrode process are:

Anodic process (*oxidation*): $2H_2(g) + 4OH^-(aq) \rightarrow 4H_2O + 4e^-$

Cathodic process (reduction): $O_2(g) + 2H_2O(l) + 4e^- \rightarrow 4OH^-(aq)$

Overall process: $2H_2(g) + O_2(g) \rightarrow 2H_2O(l)$

The cell potential of this cell is 0.9V. It was used as a power source in Apollo space programme and water produced was used for drinking purpose by the crew of the spacecraft.

13.14 CELL EMF AND GIBBS ENERGY

The maximum amount of work that a cell in its standard state can perform is given by

$$W_{max} = -n FE^0$$

The significance of –ve sign is that the *work is done* by the cell. Since the maximum amount of useful work which a system can perform is equal to decrease in Gibbs energy thus

$$W_{max} = \Delta G^0 = -nFE^0$$

If ΔG^0 calculated is negative, then the cell reaction is spontaneons otherwise not.

Example 13.9 : Calculate the standard Gibb's energy ΔG^0 for the reaction occurring in Daniell cell

$$\operatorname{Zn}(s) + \operatorname{Cu}^{2+}(aq) \longrightarrow \operatorname{Zn}^{2+}(aq) + \operatorname{Cu}(s)$$

at 298 K. The E^0 cell at this temperature is 1.1V. Is the reaction spontaneous.

For Daniell cell, n = 2.

Solution :

$$\Delta G^0 = -nFE^0$$
$$\Delta G^0 = -2 \times 96500 \times 1.1$$
$$= -212,300J$$
$$= -212.3kJ$$

Since ΔE^0 is –ve, the cell reaction is spontaneous



INTEXT QUESTIONS 13.4

- 1. Differentiate between electrolytic cell and galvanic cell.
- 2. What is a salt bridge? What is the role of the salt bridge?
- 3. What is electrochemical series? List any two applications of the series.
- 4. With reference to the electrochemical series arrange the following metals in the order in which they displace each other from their salt solutions.

Al, Cu, Ge, Mg, Zn, Ag

13.15 CORROSION


Corrosion is the process of deterioration of metals due to their exposure to environment. It slowly forms a layer of oxides, basic carbonates or other salts on the surface of metals. Rusting of iron and tarnishing of silver objects are common examples of corrosion. Corrosion results in huge material loss resulting in damage to buildings, ships, bridges, machinery etc.

Corrosion is essentially an electrochemical process involving anodic oxidation of metals resulting in the formation of their ions and a cathodic process that





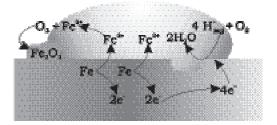
385



MODULE - 5

Notes

consumes the electrons. Though rusting is a complex process. The following reactions can be considered to be taking place. One spot on the surface of iron becomes anode and undergoes *oxidation*.



Oxidation: Fe (s) \rightarrow Fe[>] (aq) $\pm 2e^{-}$ Reduction: O₂ (g) $\pm 4H'(aq) \pm 4e^{-} \rightarrow 2H_{2}O(l)$ Atomospheric exidation: 2Fe^{2*} (aq) $\pm 2H_{2}O(l) \pm 5O_{2}(g) \rightarrow Fe_{2}O_{3}(g) \pm 4H'(aq)$

Fig. 13.13: Corrosion of iron

Anodic process: $2Fe(s) \rightarrow 2Fe^{2+}(aq) + 4e^{-}$ $E^{\circ} = -0.44V$

The electrons released here move through the metal to another place which acts like a cathode. Here the *reduction* of oxygen takes place in presence of H⁺ ions.

Cathodic proess: $O_2(g) + 4H^+(aq) + 4e^- \rightarrow 2H_2O$ $E^\circ = +1.23 V$

The overall process is

$$2Fe(s) + O_2(g) + 4H^+(aq) \rightarrow 2Fe^{2+}(aq) + 2H_2O \quad E_{cell}^{\circ} = 1.67$$

The positive sign of E_{cell}° indicates that this reaction occurs spontaneously. Fe²⁺ ions formed heroe are further oxidized to Fe³⁺ ions by atmospheric oxygen to form rust

$$4Fe^{2+}(aq) + O_{2}(g) + 4H_{2}O(l) \rightarrow 2Fe_{2}O_{3}(s) + 8H^{+}(aq)$$

Fe₂O₃(s) + xH₂O(l) \rightarrow Fe₂O₃ · xH₂O(s) (rust)

Rusting requires the combined effect of oxygen and water. It is accelerated by CO_2 and SO_2 (acidic conditions) and retarded by alkalis. It has been observed that completely homogeneous iron does not rust.

Protection against corrosion

There are two general methods used for protection of metallic objects against corrosion.

- (a) application of protective layer to inhibit anodic process
- (b) cathodic protection

(a) Use of Protective Layer

Many substances are used for applying a protective layer to prevent or limit corrosion:

- (i) Machinery, tools and automobile engine parts are often protected by a thin film of oil or grease.
- (ii) Metalic doors, windows, coolers are painted with a suitable paint to prevent corrosion.
- (iii) In automobile industry, the chassis of vehicles is painted with phosphoric acid which reacts with iron to form an insoluble film of iron (III) phosphate.
- (iv) Iron containers are made from tin plated sheets. Tin is less reactive than iron and forms a protective layer. However, if tin layer is broken, rusting starts because iron is more electropositive than tin $(E_{Fe^{2+}/Fe}^{\circ} = -0.44V)$

and $\tilde{E}_{Sn^{2+}/Sn}^{\circ} = -0.14$ V). In contact with each other and with atmosphere, iron becomes anode and tin becomes cathode and rusting of iron begins.

(b) Cathodic Protection

Cathodic protection of a metal can be done by coating it with a more reactive or more electropositive metal with smaller electrode potential.

(i) Galvanisation:

Iron sheets or other objects are coated with a layer of zinc by dipping them in molten zinc or using electrolysis. Zinc layer is protected against corrosion by a firmly sticking layer of ZnO. Even when the zinc layer is broken, zinc being more electropestive than iron becomes the anode and iron $(E_{Zn^{2+}/Zn}^{\circ} = -0.76 \text{ V}; E_{Fe^{2+}/Fe}^{\circ} = -0.44 \text{ V})$ becomes the cathode, the cell reaction that occurs is

$$Zn(s) + Fe^{2+}(aq) \rightarrow Zn^{2+}(aq) + Fe(s)$$

Thus, any Fe^{2+} irons formed as a result of atmospheric oxidation are reduced back to iron at the cost of zinc. Therefore, zinc coating becomes **sacrificial anode.**

(ii) Chromium plating (electroplating) is not only decorative, but also protects iron against rusting. Like zinc, chromium is also more electropositive than iron

 $(\dot{E}_{Cr^{3+}/Cr}^{\circ} = -0.74 \text{ V}; \dot{E}_{Fe^{2+}/Fe}^{\circ} = -0.44 \text{ V})$. Chromium itself is not affected by atmospheric oxygen. Its layer protects iron. Once this layer is broken, chromium becomes the anode and iron the cathode and the following reaction occurs:

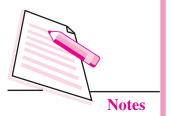
 $2Cr(s) + 3Fe^{2+}(aq) \rightarrow 2Cr^{3+}(aq) + 3Fe(s)$

MODULE - 5



MODULE - 5

Chemical Dynamics



(iii) Cathodic protection can also be provided by attaching, rather than coating, a piece of more reactive metal to the object to be protected. Ships, water pipes, iron tanks etc. are often protected against corrosion by connecting a piece of magnesium either directly or through a wire. Magnesium being more electropositive than iron $(E_{Mg^{2+}/Mg}^{\circ} = -2.36V; E_{Fe^{2+}/Fe}^{\circ} = -0.44V)$ becomes sacrificial anode. The following reaction occurs in the cell formed.

$$Mg(s) + Fe^{2+}(aq) \rightarrow Mg^{2+}(a) + Fe(s)$$

WHAT YOU HAVE LEARNT

- Oxidation is a process in which electrons are lost by an atom or ion.
- Reduction is a process in which electrons are gained by an atom or ion.
- Atoms or ions undergoing oxidation are reducing agents and atoms or ions undergoing reduction are oxidising agents.
- Oxidation number is the state of oxidation of an element in a compound, which is calculated by a set of rules. It is based on the concept that electrons in a covalent bond belong to the more electro negative element.
- Oxidation number of an atom in elemental form is zero. Otherwise the number is always written with positive or negative sign.
- A substance, if in its molten state or aqueous solution conducts current is called electrolyte and if it doesnot conduct electric current then it is called non-electrolyte.
- Ions carry charge in an electrolyte from one point to other. The conduction of electricity follows Ohm's law.
- Reciprocal of resistance and resistivity are called conductance and conductivity respectively.
- On dilution of a solution, its conductivity decreases while molar conductivity increases.
- Electrolysis is a process in which electrical energy is used to decompose an electrolyte into its ions and it is done in an electrolytic cell
- Electrochemical cell or Galvanic cell produce electricity due to oxidation and reduction reactions occurring in their half cells. Oxidation occurs at the anode (negative electrode) and reduction at the cathode (positive electrode).

- A galvanic cell can be written in symbolic form as Anode Electrolyte Electrolyte Cathode.
- The emf of a cell is the potential difference between two electrodes in the open circuit.
- When a metal is dipped in its own salt solution then the potential of metal with respect to solution is called electrode potential. This potential is measured with respect to a reference electrode called Standard Hydrogen electrode.
- Electrochemical series is the arrangement of electrodes in the order of their • increasing electrode potential.
- The cell emf is related to the electrode potential (reduction) •
 - $E_{cell} = E_{cathode} E_{anode}$ The Nernst equation is
- •

$$E = E^{0} - \frac{2.303RT}{nF} \log \frac{[Red]}{[Oxi]}$$

The standard Gibbs energy of the cell reaction ΔG^0 is related to the standard • cell emf as $\Delta G^0 = -nFE^0$.



1. Calculate the Oxidation number of the elements written in **bold** letters

 $[Cr(H_2O)_6]^{3+}$, $[Fe(CN)_6]^{3-}$, HCO_3^- , Pb_3O_4

2. Balance the following reactions by oxidation number method

(a)
$$\operatorname{Fe}_2O_3 + C \longrightarrow \operatorname{Fe} + CO$$

- (b) $C_6H_6 + O_2 \longrightarrow CO_2 + H_2O$
- Balance the following reactions by ion-electron method: 3.
 - (i) $Zn + HNO_3 \longrightarrow Zn (NO_3)_2 + NO_2 + H_2O_3$
 - (ii) $ClO_3^- + Mn^{2+} \longrightarrow MnO_2 + Cl^-$ in acidic medium
 - (iii) $Fe(OH)_2 + H_2O_2 \longrightarrow Fe(OH)_3 + H_2O$ in basic medium
- Define the following and give its units: 4.
 - (i) Conductivity
 - (ii) Molar conductivity

CHEMISTRY

MODULE - 5



MODULE - 5

Chemical Dynamics



5. Draw a graph showing the variation in molar conductivity in a weak and a strong electrolytes with concentration.

- 6. Explain why the molar conductivity of an electrolyte increases with dilution while conductivity decreases on dilution.
- 7. The measured resistance of a conductance cell containing 7.5×10^{-3} M solution of KCl at 25°C was 1005 ohms. Calculate (a) Conductivity (b) Molar conductivity of the solution. Given the cell constant 1.25 cm⁻¹.
- 8. The conductivity of 0.05M solution of an electrolyte at 298 K is 0.0025 cm⁻¹. Calculate the molar conductivity.
- 9. How much aluminium will be deposited on passing a current of 25 A for 10 hr by electrolysis of malten Al₂O₃?
- 10. Equivalent mass of an element is 94 g. What is its electrochemical equivalent?
- Two electrolytic cells A and B containing ZnSO₄ and CuSO₄ solutions respectively are connected in series on passing certain amount of electricity, 15.2 g of zinc was deposited in cell A. How much copper would be deposited in cell B?
- 12. Explain the term standard electrode potential. How is it determined experimentally.
- 13. Draw the diagram of the cell whose cell reaction is

$$\operatorname{Zn}(s) + 2\operatorname{Ag}^{+}(aq) \longrightarrow \operatorname{Zn}^{2+}(aq) + 2\operatorname{Ag}(s)$$

14. For the cell

$$Mg | Mg^{2+} || Zn^{2+} | Zn^{2+} | Zn$$

- (i) Draw the cell diagram
- (ii) Identify anode and cathode
- (iii) Write cell reaction
- (iv) Write Nernst equation for the cell
- (v) Calculate E^0 use the data given the table 13.2
- 15. What are the functions of a salt bridge?
- 16. Using electro chemical series predict whether the following reaction is feasible or not

$$Ni(s) + Cu^{2+}(aq) \longrightarrow Cu(s) + Ni^{2+}(aq)$$

- 17. Explain with the help of electro-chemical series whether any reaction will take place when
 - (i) Steam is passed over hot Cu.
 - (ii) Tin is dipped in hydrochloric acid
- 18. Calculate ΔG^0 for the reaction

 $2\text{Al}(s) + 3\text{Sn}^{4+}(aq) \longrightarrow 2\text{Al}^{3+}(aq) + 2\text{Sn}^{2+}(aq)$

19. Calculate emf of the cell

 $Cr | Cr^{3+} (.1M) || Fe^{2+} (0.1M) | Fe$

20. Calculate emf of the given cell reaction at 298k

 $\operatorname{Sn}^{4+}(1.5M) + \operatorname{Zn}(s) \longrightarrow \operatorname{Sn}^{2+}(0.5M) + \operatorname{Zn}^{2+}(2M)$

- 21. The blue colour of $CuSO_4$ is discharged when a rod of zinc is dipped in it? Explain.
- 22. Why oxidation cannot occur without reduction.
- 23. Knowing that

 $Cu²⁺ + 2e \longrightarrow Cu; \qquad E⁰ = .34V$ 2Ag⁺ + 2e \longrightarrow 2Ag; E⁰ = +.80V

reason out whether 1M silver nitrate solution can be stored in copper vessel or 1M copper sulphate can be stored in silver vessel.



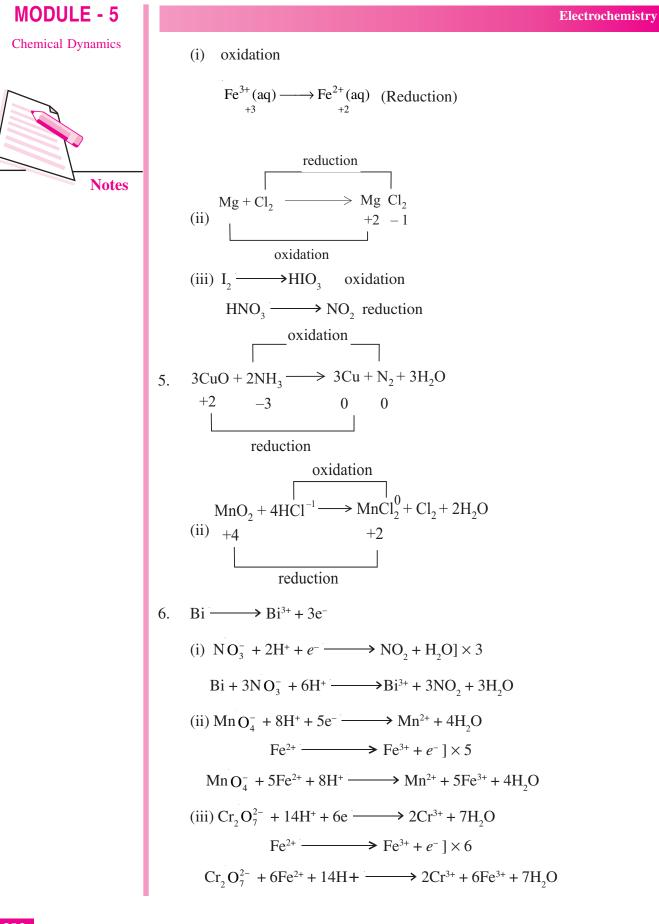
13.1

Oxidation Number

- 1. -4, -3, +3, +2, +7, +5, 0, +5
- 2. In oxidation O.N. increases In reduction O.N. decreases
- 3. Oxidising agent HNO_3 reducing agent H_2S
- 4. $I^{-}(aq) \longrightarrow I_2(s)$







(iv) $Al + 4 0H^{-} \longrightarrow NH_{3} + 9 OH^{-} > 8$ $NO_{3}^{-} + 6H_{2}0 + 8e^{-} \longrightarrow NH_{3} + 9 OH^{-} > 3$ $8Al + 3NO_{3}^{-} + 18H_{2}O + 5OH^{-} \longrightarrow 8Al(OH)_{4}^{-} + NH_{3}$

13.2

- 1. Electrolytes give ions in the solution and these ions conduct electricity by moving to their respective electrodes i.e. cations towards cathode and anions towards anode.
- 2. Specific conductance is the conductance of a solution taken in a cell in which two electrodes are 1cm apart and surface area of each one of them is 1cm².

Equivalent conductance is the conductance of all the ions furnished by an equivalent of the electrolyte in a solution of given concentration.

- 3. Conductance S; specific conductance Scm⁻¹
- 4. Nature of electrolyte (strong or weak), valency of its ions, speed of ions, concentration and temperature.
- 5. See Fig. 13.2.
- 6. $\lambda_m^{\infty} \operatorname{Al}_2 (\operatorname{SO}_4)_3 = 2 \lambda_m^{\infty} \operatorname{Al}^{3+} + 3 \lambda_m^{\infty} \operatorname{SO}_4^{2-}$

13.3

- 1. (i) non-spontaneous (ii) spontaneous
- 2. $1.12 \times 10^{-3} \text{ g c}^{-1}$
- 3. See section 13.8.2
- 4. Fe(s) | Fe SO₄(aq) || CuSO₄(aq) | Cu(s)
- 5. In feasible since $E^\circ = -1.10 V$

13.4

- 1. In electrolytic cell electrical energy is used for carrying out redox reaction while in an electrochemical cell a redox reaction is used for producing electrical energy.
- 2. See sec. 13.6.2
- 3. See sec. 13.8
- 4. Mg > Al > Zn > Fe > Cu > Ag.

CHEMISTRY



Chemical Dynamics



393

MODULE - 5

Chemical Dynamics



14

CHEMICAL KINETICS

You know that a knowledge of Gibbs energy change in a given process can tell you whether the process is feasible or not. However, the Gibbs energy decrease does not indicate anything about the speed of a reaction. For example, the reaction between hydrogen and oxygen to give water is accompanied by a large decrease in Gibbs energy. However, you would not be able to observe the formation of water, even if hydrogen and oxygen are kept in contact with each other for ever. On the other hand, there are reactions which take place instantaneously. For example, when HCl is added to $AgNO_3$, white precipitate of AgCl is formed instantaneously. In this lesson we shall study the speed or rate of reactions which are neither very slow nor very fast. We shall also study the factors that control the rate of a reaction.



After reading this lesson you will be able to :

- explain the rate of a chemical reaction;
- differentiate between average rate and instantaneous rate;
- correlate the average and instantaneous rates with changes in concentrations of various reactants and products;
- explain the factors that affect the rate of a reaction;
- define rate law and rate constant;
- define order and molecularity of a reaction;
- distinguish between order and molecularity;
- derive rate law for first order reaction and define half life period for first order reaction;

- derive a relationship between half life and rate constant for first order reaction;
- solve numericals on the relationships;
- explain collision theory of reaction rates.
- explain the effect of temperature on reaction rate, and
- explain Arrhenius equation and activation energy.

14.1 RATE OF A CHEMICAL REACTION

When the reactants are mixed to perform a reaction, there are no products present initially. As time passes, the concentration of the products increases and that of the reactants decreases. The rate of any chemical reaction can be expressed as the rate of the change in concentration of a reactant (or a product).

Rate of a chemical reaction = $\frac{\text{Change in concentration}}{\text{Time taken}}$ of a reactant or a product = $\frac{\text{mol litre}^{-1}}{\text{monometric}}$

Let us consider the following chemical reaction :

$$2NO(g) + Br_2(g) \longrightarrow 2NOBr(g)$$

The rate for this reaction can be determined by measuring the increase in the molar concentration of NOBr at different time intervals.

Let us see how we can express the rate of this reaction. You know that molar concentration of a substance is expressed by enclosing the formula of the substance in square bracket.

For example, [NOBr] represents the molar concentration of NOBr.

Let us suppose that $[NOBr]_1$ is the molar concentration at time t_1 and $[NOBr]_2$ is the molar concentration at time t_2 .

Then, change in molar concentration = $[NOBr]_2 - [NOBr]_1 = \Delta[NOBr]$

Time required for the change = $t_2 - t_1 = \Delta t$

Here, Δ means change in the respective quantity.

Therefore, the rate of formation of NOBr = $\frac{\Delta[\text{NOBr}]}{\Delta t}$


This expression gives the rate of reaction in terms of NOBr.

If the decrease in the molar concentration of NO or Br_2 is measured we can write the rate of the reaction with respect to NO as

$$=\frac{-\Delta[\text{NO}]}{\Delta t}$$

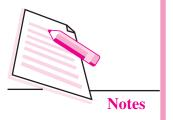
MODULE - 5

Chemical Dynamics



395

MODULE - 5 Chemical Dynamics



and w.r.t.
$$Br_2$$
 as $= \frac{-\Delta[Br_2]}{\Delta t}$

Thus, the rate of a reaction can be expressed either in terms of reactants or products. We find in the reaction mentioned above that two moles of NO react with one mole of Br_2 . Therefore, the change in concentration of NO in a given time Δt will be double than that for Br_2 . Thus, in order to make the rates with respect to different reactants or products equal, the rate expression is divided by the storichrometric coefficient in the balanced chemical equation.

For example, in the equation,

$$2NO(g) + Br_2(g) \longrightarrow 2NOBr(g)$$

The rate of reaction with respect to reactants and products is expressed as

rate of reaction
$$= +\frac{1}{2}\frac{\Delta[\text{NOBr}]}{\Delta t} = -\frac{1}{2}\frac{\Delta[\text{NOBr}]}{\Delta t} = \frac{-\Delta[\text{Br}_2]}{\Delta t}$$

14.2 AVERAGE RATE AND INSTANTANEOUS RATE

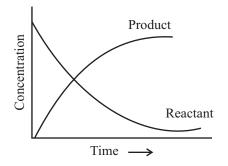
The rate of a reaction depends on the concentration of reactants. As the reaction proceeds the reactants get consumed and their concentration decreases with time. Therefore, the rate of reaction does not remain constant during the entire reaction.

The rate of a reaction given as $\frac{\Delta[\text{concentration}]}{\Delta t}$ gives an average rate.

For example, $\frac{\Delta[\text{NOBr}]}{\Delta t}$ gives the average rate of reaction. Instantaneous rate of a reaction is the rate of reaction at any particular instant of time, we express instantaneous rate by making Δt very small ϕ

$$\lim_{\Delta t \to 0} \frac{[\text{NOBr}]}{\Delta t} = \frac{d[\text{NOBr}]}{dt}$$

When concentration of any of the reactants or products is plotted against time, the graph obtained is as given below :



For the reaction,

$$2N_2O_5(g) \longrightarrow 2NO_2(g) + O_2(g)$$

Average rate of reaction

$$= -\frac{1}{2} \frac{\Delta[N_2O_5]}{\Delta t} = \frac{1}{2} \frac{\Delta[NO_2]}{\Delta t} = \frac{\Delta[O_2]}{\Delta t}$$

and instantaneous rate = $-\frac{1}{2}\frac{d[N_2O_5]}{dt} = \frac{1}{2}\frac{d[NO_2]}{dt} = \frac{d[O_2]}{dt}$

14.3 FACTORS AFFECTING RATE OF A REACTION

The rate of a chemical reaction is affected by the following factors :

- **1.** The concentration of reactants : Generally the rate of a reaction increases as the concentration of the reactants is increased.
- 2. **Temperature** A reaction is faster when the reaction temperature is increased.
- **3. Presence of a catalyst** A catalyst alters the reaction rate without being consumed by the reaction.

For example :

(i) Reaction between hydrogen and oxygen to form water is extremely slow. It occurs very fast in the presence of platinum as catalyst.

You would study these effects in more detail in the following sections of this lesson.

Example 14.1 : Express the average and instantaneous rate of the following reaction

 $N_2(g) + 3H_2(g) \longrightarrow 2NH_3(g)$

in terms of (i) rate of formation of NH_3 ,

(ii) rate of disappearance N_2 , and

(iii) rate of disappearance of H_2 .

Write the different expressions for the rate of reactions.

Solution : The expression for the three rates are :

Average rate of formation of
$$NH_3 = \frac{\Delta[NH_3]}{\Delta t}$$

Average rate of disappearance of N₂ = $-\frac{\Delta[N_2]}{\Delta t}$

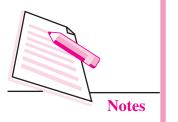
CHEMISTRY

MODULE - 5



MODULE - 5

Chemical Dynamics



Average rate of disappearance of $H_2 = \frac{\Delta[H_2]}{\Delta t}$ Instantaneous rate of formation of $NH_3 = \frac{d[NH_3]}{dt}$ Instantaneous rate of disappearance of $N_2 = -\frac{d[N_2]}{dt}$ Instantaneous rate of disappearance of $H_2 = \frac{d[H_2]}{dt}$

To equate the three rates, divide each rate by the coefficient of the corresponding substances in the balanced equation.

Average rate
$$= +\frac{1}{2} \frac{\Delta[\mathrm{NH}_3]}{\Delta t} = -\frac{\Delta[\mathrm{N}_2]}{\Delta t} = -\frac{1}{3} \frac{\Delta[\mathrm{H}_2]}{\Delta t}$$

Instantaneous rate $=\frac{1}{2} \frac{\mathrm{d}[\mathrm{NH}_3]}{\mathrm{d}t} = -\frac{\mathrm{d}[\mathrm{N}_2]}{\mathrm{d}t} = -\frac{1}{3} \frac{\mathrm{d}[\mathrm{H}_2]}{\mathrm{d}t}$

INTEXT QUESTIONS 14.1

- 1. Which of the following units could be used to express the rate of reaction between magnesium and hydrochloric acid?
 - (a) $cm^{-3} s$
 - (b) $\text{cm}^3 \text{min}^{-1}$
 - (c) $cm^3 s^{-1}$
 - (d) mol dm⁻³ min⁻¹
- 2. For the following reaction,

$$2NO_2(g) + F_2(g) \longrightarrow 2NO_2F(g)$$

Write the expression for the average, rate of reaction in terms of :

- (a) rate of formation of NO_2F
- (b) rate of disappearance of NO_2
- (c) rate of disappearance of F_2
- (d) equivalent rate of formation of product and disappearance of reactants.
- 3. Express the instantaneous rates of formation of product and disappearance of reactants for the above reaction.
- 4. Explain why the reaction $CO(g) + NO_2(g) \rightarrow CO_2(g) + NO(g)$ occurs more slowly when the volume of the system is increased.

14.4 DEPENDENCE OF REACTION RATE UPON CONCENTRATION

Rate law : If we follow a chemical reaction over a period of time, we find that its rate slowly decreases as the reactants are consumed. We can say that the rate is related to the concentration of the reactants. Rate is directly proportional to the concentration of the reactants raised to some power.

For example, consider the reaction

$$xA(g) + yB(g) \rightarrow Products$$
 ...(i)

where a and b are coefficients of A and B respectively in the balanced equation. We can express the rate as

Rate α [A]^{*x*} [B]^{*y*}

or Rate = $k [A]^x [B]^y$

where k is the constant of proportionality.

The above equation is known as the rate law for the reaction.

Rate law is defined as the mathematical relationship between rate of a reaction and the concentration of the reactants.

It is important to note that x and y are not necessarily equal to the stoichiometric coefficient of A and B in the reaction. The constant k in the rate law is called the **rate constant**. It is numerically equal to the rate of the reaction if all the concentrations were set equal to unity.

rate =
$$k [1]^x [1]^y$$

rate = k

It means that large values of k indicate fast reaction and small values of k indicate slow reactions. Each reaction is characterised by its own rate constant, whose value is dependent on the temperature, but independent of concentration of the reactants.

14.5 ORDER AND MOLECULARITY OF A REACTION

Order and molecularity are two properties of a chemical reaction. In this section we shall learn about these.

14.5.1 Order of a Reaction

The powers to which the concentration terms are raised in the rate expression describes the order of the reaction with respect to that particular reactant

In the rate law,

...

rate = $k [A]^{x} [B]^{y}$

CHEMISTRY




Chemical Dynamics



399

MODULE - 5

Chemical Dynamics



the values of x and y are order of the reaction with respect to the reactants A and B respectively. The sum of the powers x + y represents the overall order of the reaction.

For example in the reaction $2NO(g) + O_2(g) \longrightarrow 2NO_2(g)$

The rate law as found by experiment is

rate =
$$k [NO]^2 [O_2]^1$$

Here the order of reaction with respect to NO is 2 and with respect to O_2 is 1. The sum of the powers is termed as overall order of reaction. In the above example it is 2 + 1 = 3.

It must be remembered that order of a reaction *must be determined experimentally* and cannot be deduced from the coefficients in the balanced equation

$$2N_2O_5(g) \longrightarrow 4NO_2(g) + O_2(g)$$

The overall order is 1 and it is termed as first order reaction.

The order of reaction can be 0, 1, 2, 3 called as zero order, first order, second order and third order respectively. The order of a reaction can be a fraction as well; for example the decomposition of ethanal to methane and carbon monoxide,

$$CH_{3} CHO (g) \xrightarrow{723 K} CH_{4}(g) + CO(g)$$

is experimentally found to the following rate law :

rate =
$$k [CH_3CHO]^{3/2}$$

14.5.2 Difference between Rate of Reaction and Rate Constant

Rate of reaction	Rate constant
1. It is the speed at which the reactants	It is the proportionality constant
are converted into products. It is	in the rate law and is defined as
measured as the rate of decrease	the rate of the reaction when
of concentration of reactant or	the concentration of each of the
rate of increrase in the concentration	reactant is unity.
of the products.	
2. It depends upon the initial	It is independent of the initial
concentration of the reactant.	concentration of reactant.

14.5.3 Molecularity of a Reaction

A reaction occurs when its reactants are mixed. At molecular level, this 'mixing' occurs through molecular collisions. The balanced chemical equation does not always gives the correct picture of how a reaction is occurring at molecular level. For the following reaction to occur

$$MnO_4^- + 5Fe^{2+} + 8H^+ \rightarrow Mn^{2+} + 5Fe^{3+} + 4H_2O$$

apparently 14 ionic species must collide. However, the probability of a collision involving more than 3 particles is practically zero. Therefore, this reaction must be occurring in many steps, each step involving collision of not more than 3 species. Such reactions are called complex reactions and each step is called an **elementary reaction step**. Some reactions occur in a single step and such reactions are called **simple reactions**.

Molecularity is the number of molecules, atoms or ions taking part in an elementary reaction step, which must collide simultaneously in order to bring about the chemical reaction.

Molecularity of a reactions is its characteristic property and reactions are classified according the their molecularity.

(i) Unimolecular reactions

These are reactions whose molecularity is one. For example

$$NH_4NO_2 \rightarrow N_2 + 2H_2O$$
$$2N_2O_5 \rightarrow 2N_2O_4 + O_2$$

(ii) Bimolecular reactions

These are the reactions with molecularity equal to two, for example:

$$2\mathrm{HI} \rightarrow \mathrm{H}_2 + \mathrm{I}_2$$

$$CH_3COOC_2H_5 + H_2O \xrightarrow{[H^+]} CH_3COOH + C_2H_5OH.$$

(iii) Termolecular or trimolecular reactions

These reactions have molecularity equal to three, for example

 $2NO + O_2 \rightarrow 2NO_2$ $2NO + Cl_2 \rightarrow 2NOCl$

Termolecular reactions are rare because the probability of three molecules colliding simultaneously is very small. Most of the reactions are unimolecular or bimolecular.

Molecularity of a reaction can only be a whole number, 1, 2 or 3. It is never zero, fractional or more than 3.

14.6 UNITS OF RATE CONSTANT

For zero order

Rate = k [A]° Rate = k





Chemical Dynamics

MODULE - 5

Notes

The unit for rate of a reaction is mol L^{-1} s⁻¹. The unit of *k* for zero order is same as that for rate.

For a first order reaction

Rate = $k [A]^1$ $\frac{\text{mol } L^{-1}}{s} = k \text{ mol } L^{-1}$ $k = s^{-1}$

For a first order reaction, the unit for rate constant is time⁻¹. For second order reaction

> Rate = $k [A]^2$ $\frac{\text{mol } L^{-1}}{s} = k (\text{mol } L^{-1})^2$

Therefore

In general for any order n the unit for rate constant k is given as

 $k = (\text{mol } L^{-1})^{1-n} s^{-1}$

 $k = \text{mol}^{-1} \text{ L s}^{-1}$

14.6.1 Zero Order Reactions

Zero order reactions are those whose rate is proportional to zeroth power of concentration, that is, the rate is independent of concentration of the reactant.

Table:	Compession	of	Order	and	molecularity
--------	------------	----	-------	-----	--------------

Order	Molecularity
1. It is the sum of powers of concentration terms in the experimentally determined rate equation	It is the number of molecules, atoms or ions which must collide simultaneo- usly in order to bring about the chem- cal reaction.
2. Order of a reaction can be 1, 2, 3, zero or fractional.	Molecularity can be 1, 2 or 3 only. It cannot be zero or fractional.
3. It is an experimental quantity.	It is a theoretical quantity and depen- ds on the mechanism of the reaction.
4. It is applicable to elementary as well as complex reaction.	It is applicable to only elementary reaction.
5. For complex reactions, order is deter- mined by the slovest step and the order and molecularity of the slowest step are the same.	For complex reactions, molecularity has no meaning.

Examples of Zero Order Reactions

Some reactions show zero order under certain conditions.

- (1) Decomposition of HI on the surface of gold catalyst when the *pressure of HI is high*.
- (2) Photochemical combination of H_2 and Cl_2 to form HCl when carried out over water.
- (3) Enzyme reactions *when the substrate concentration is high* in comparison to the enzyme concentration.

Consider the reaction:

$$A \rightarrow Products.$$

Since the order of the reaction is zero, its differential rate equation is

$$Rate = -\frac{d[A]}{dt} = k[A]^0$$

Since anything raised to the power zero is equal to 1,

$$Rate = -\frac{d[A]}{dt} = k$$
(1)

Separating the variables, we get

Substituting for I in equation (2)

d[A] = -kdt

Integrating both sides

$$\int d[\mathbf{A}] = -k \int dt$$

$$[\mathbf{A}] = -kt + \mathbf{I}$$
(2)

Where [A] is the concentration of A at time *t* and *I* is the constant of integration. It can be evaluated from the initial conditions. When t = 0, [A] = [A]₀, where [A]₀ is the initial concentration of the reactant. Substituting in equation (2)

$$[\mathbf{A}]_0 = -k \times 0 + I = 0 + I$$

$$[\mathbf{A}]_0 = \mathbf{I}$$
(3)

...


$$[\mathbf{A}] = -kt + [\mathbf{A}]_0 \tag{4}$$

This equation is the **integrated rate equation for a zero order reaction.** This equation is an equation of a straight line and is of the form

$$y = mx + c$$







MODULE - 5

Notes

It [A] is plotted as a function of *t*, the plot is a straight line graph with intercept equal to $[A]_0$ and slope equal to -k.

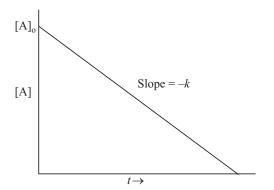


Fig. Concentration versus time plot for a zero order reaction.

Units of k

Equation (4) can be rearranged as

$$kt = [A]_0 - [A]$$

or

$$k = \frac{[A]_0 - [A]}{t} = \frac{\text{concentration}}{\text{time}}$$
(5)

= Concentration time⁻¹ = mol $L^{-1}s^{-1}$

Half-Life Period, $t_{1/2}$

It is the time during which one-half of the initial amount of the reactant reacts. It is denoted by $t_{1/2}$ or $t_{0.5}$. It is also called **half-change period.** It can be obtained from equation (4). Rearranging it, we get

$$t = \frac{[\mathbf{A}]_0 - [\mathbf{A}]}{k} \tag{6}$$

when $t = t_{1/2}$, $[A] = \frac{1}{2} [A]_0$

that is after half-life period, one-half of the reactant is consumed. Also, one-half reactant is left unreacted or $[A] = \frac{1}{2}[A]_0$.

Putting in equation (6)

$$t_{1/2} = \frac{[A]_0 - \frac{1}{2}[A]_0}{k}$$

$$t_{1/2} = \frac{[A]_0}{2k}$$
(7)

Thus, the half-life period of a zero order reaction depends upon the initial concentration of the reactant $[A]_0$ and from the above equation

 $t_{1/2} \propto [\mathrm{A}]_0$

the half-life period is directly proportional to the initial concentration of the reactant.

Example: The rate constant of a zero order reaction is 2.4×10^{-3} mol L⁻¹s⁻¹. What would be the half-life of the reaction if the initial concentration of the reactant is 1.2×10^{-2} mol L⁻¹?

Solution

For a zero order reaction

$$t_{1/2} = \frac{[A]_0}{2k}$$

Given: initial concentration of the reactant, $[A]_0 = 1.2 \times 10^{-2} \text{ mol } \text{L}^{-1}$ and $k = 2.4 \times 10^{-3} \text{ mol } \text{L}^{-1} \text{s}^{-1}$.

$$\therefore \qquad t_{1/2} = \frac{1.2 \times 10^{-2} \text{ mol } \text{L}^{-1}}{2 \times 2.4 \times 10^{-3} \text{ mol } \text{L}^{-1} \text{s}^{-1}}.$$

= 2.5 s.

14.6.2 First Order Reaction

We will now discuss how to determine the rate constant for a first order reaction. For the first order reaction, this equation would tell us how does the concentration vary with time. The predicted variations can then be compared with the experimental data to obtain the order of the reaction.

Let us consider for the reaction $A \longrightarrow$ Product.

For first order reaction.

rate =
$$\frac{-d[A]}{dt} = k_1[A]$$

where k_1 is the rate constant,

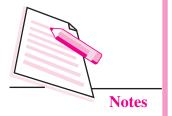






MODULE - 5

Chemical Dynamics



Rearranging the rate expression, we have :

$$\frac{-\mathbf{d}[\mathbf{A}]}{[\mathbf{A}]} = k_1 \mathbf{d}\mathbf{t}$$

Integrating the two sides we get :

$$-\ln [A] = k_1 t + \text{constant}$$
 ...(i)

where the constant can be determined from the initial conditions.

Let $[A]_0$ be concentration of [A] when t = 0 i.e., at the beginning of the reaction, then $-\ln [A] = -\ln [A]_0$, when t = 0

$$constant = -1n [A]_{o}$$

Putting the value of the constant in equation

or
$$-\ln [A] = k_1 t - \ln[A]_0$$

 $-\ln [A] + \ln [A]_0 = k_1 t$

or

or

Rate constant,
$$k_1 = \frac{1}{t} \cdot \ln \frac{[A]_0}{[A]}$$

 $\frac{\ln[\mathbf{A}]_0}{[\mathbf{A}]} = k_1 t$

We can convert it in to log to the base 10

$$k_{1} = \frac{2.303}{t} \log \frac{[A]_{0}}{[A]}$$
$$\frac{k_{1}t}{2.303} = \log [A]_{0} - \log [A]$$
$$-\frac{k_{1}t}{2.303} = \log [A] - \log [A]_{0}$$
$$\log [A] = -\left(\frac{k_{1}}{2.303}\right)t + \log [A]_{0}$$

The unit of $k_1 = \text{time}^{-1}$

This equation has the same form as the equation of a straight line.

$$y = mx + c$$

where *m* is the slope and *c* is the intercept. If we plot $\log_{10} [A]$ vs *t*, it would give a straight line with a slope equal to $-\frac{k_1}{2.303}$. The rate constant, k_1 can then be calculated from the slope as shown in Fig. 14.1.

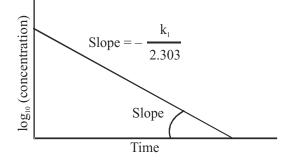


Fig. 14.1 : A graph of log₁₀ (concentration) against time for a first-order reaction.

14.6.3 Half-Life Period

The time taken for a reaction to reach the half-way stage i.e. when half of the starting material has reacted is called half-life period of the reaction. It is denoted by $t_{1/2}$ or $t_{0.5}$. Let us now see how the half-life period of a first order reaction is calculated.

You know that

$$\ln[A] = \ln[A]_0 - k_1 t$$

 $t = t_{1/2}$ (half life period)

when $[A] = \frac{1}{2} [A]_0$ (reactant reduces to half of the initial concentration)

then

Therefore, we have

$$\ln\left\{\frac{[A]_{0}}{2}\right\} = \ln[A]_{0} - k_{1}t_{1/2}$$

or

$$\ln \left\{ \frac{[A]_0}{2} \right\} - \ln [A]_0 = -k_1 t_{1/2}$$

or

or

$$t_{1/2} = \frac{\ln 2}{k_1} = \frac{0.693}{k_1}$$

You would notice that half-life period is independent of the initial concentration.

Example 14.2: The decomposition of hydrogen peroxide to water and oxygen.

$$2\mathrm{H}_{2}\mathrm{O}_{2}(\ell) \longrightarrow 2\mathrm{H}_{2}\mathrm{O}\left(\ell\right) + \mathrm{O}_{2}(g)$$

is a first order reaction with a rate constant of 0.0410 min⁻¹. If we start with 0.20 M solution of H_2O_2 , what will be concentration after 10 minutes?

CHEMISTRY

MODULE - 5

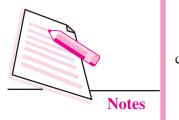
Chemical Dynamics



 $\ln\frac{1}{2} = -k_1 t_{1/2}$

MODULE - 5

Chemical Dynamics



Solution : We have equation for first order reaction as

$$k = \frac{1}{t} \ln \frac{[A]_0}{[A]}$$

converting it into \log_{10} base

$$k = \frac{2.303}{t} \log \frac{[A]_0}{[A]}$$

If [A] = x, after 10 minutes then subsituting the values of k and t, we have

$$0.0410 \,(\mathrm{min}^{-1}) = \frac{2.303}{10(\mathrm{min})} \log \frac{0.20}{\mathrm{x}}$$

or

Taking antilog

$$\frac{0.20}{x} = \text{antilog } 0.178 = 1.51$$
$$x = \frac{0.20}{1.51} = 0.132 \text{ mol litre}^{-1}.$$

 $\log \frac{0.20}{x} = \frac{10(\min)(0.0410 \min^{-1})}{2.303} = 0.178$

Solving

Example 14.3 : In example 14.2 if we start with initial concentration of 0.50 how long will it take for this concentration to drop to 0.10 M.

Solution : We have to find the time taken by the reaction starting from concentration of H_2O_2 of 0.5M to concentration of 0.1 M.

We have the equation,

$$k = \frac{2.303}{t} \log \frac{[A]_0}{[A]}$$

Substituting the values of k, $[A]_0$ and [A] we have

$$0.0410\,\mathrm{min}^{-1} = \frac{2.303}{t}\log\frac{0.50}{0.10}$$

$$t = \log 5 \times \frac{2.303}{0.0410 \text{ min}^{-1}} = \frac{0.699 \times 2.303}{0.041} \text{ min}$$

or

Example 14.4 : In example 14.2, how long will it take for the sample to decompose to 50%.

Solution : When half the sample has decomposed, we have

t = 39 minutes

$$t_{1/2} = \frac{0.693}{k}$$

Putting the value of $k = 0.0414 \text{ min}^{-1}$ we have

$$t = \frac{0.693}{0.0414}$$
 min = 16.9 minutes

INTEXT QUESTIONS 14.2

1. The rate of a certain reaction, A \longrightarrow Product is 1.0×10^{-3} mol/litre.

When conc. A = 0.020M, what is rate constant *k*, if the reaction is :

- (a) zero order
- (b) first order
- 2. For the following reaction

$$C_2H_4(g) + I_2(g) \longrightarrow C_2H_4I_2(g)$$

the rate equation is

rate = k [C₂H₄(g)] [I₂(g)]^{3/2}

- (a) What is the order of reaction with respect to each reactant?
- (b) What is the overall order of reaction?
- (c) What is the unit of k, if concentrations are measured in mol dm^{-3} ?
- 3. The first order rate constant for the decomposition of C_2H_5Cl at 700K is 2.5 $\times 10^{-3}$ min⁻¹. If the initial concentration is 0.01 mol L⁻¹, calculate the time required for the concentration of C_2H_5Cl to drop to half of its original value.

14.7 COLLISION THEORY OF REACTION RATES

Collision theory was proposed to explain the rates of reactions occurring in gas phase. It is largely based on kinetic molecular theory of gases. According to this theory:


- 1. A reaction would occur only when the reactant molecules collide with one another. Thus, the rate of a reaction would depend upon the *collision frequency*, Z_{AB} which is the number of collisions involving one molecule each of two reactants A and B occurring in unit volume of the gaseous reaction mixture and in unit time.
- 2. Not all molecular collisions result in chemical reaction. Only effective collisions can bring about chemical reaction. An effective collision is the one

MODULE - 5

Chemical Dynamics



MODULE - 5 **Chemical Dynamics**



in which the combined kinetic energy of colliding moleculas is equal to or more than the activation energy of the reaction E_a . The fraction of molecules possessing a minimum of activation energy E_a at a particular temperature *T* is given by $e^{-\frac{E_a}{RT}}$.

- 3. For a reaction to occur not only the collision should be energetically effective, the orientation of the colliding molecules should be such which would permit the formation of new bonds. Consider, for example, the decomposition reaction of HI

$$2\mathrm{HI}(\mathrm{g}) \to \mathrm{H}_2(\mathrm{g}) + \mathrm{I}_2(\mathrm{g})$$

The product would be formed only if during the collision the two H atoms are near each other and so are the two I atoms. (Fig 14.3(a)). This would permit the formation of bond between two H atoms and another bond between two I atoms. If orientation is not proper (Fig 14.3(b), it is not possible as two I atoms are too far apart for the bond formation. After the collision, the two HI molecules rebound back without any reaction. Only a certain fraction of energetically effective collisions would have proper orientation and would result in a chemical reaction. This fraction is represented in terms of probability P, that molecules during a given collision would have proper orientation. P is called probability factor or steric factor.

$$\begin{array}{ll} H \longrightarrow I & H \longrightarrow I \\ H \longrightarrow I & I \longrightarrow H \\ (a) & (b) \end{array}$$

Fig. 14.3 (a) Proper orientation of two HI molecules (b) Improper orientation.

Taking these three factors into account, the rate of the reaction is given by the relation

Rate =
$$Z_{AB} \cdot e^{-\frac{E_a}{RT}} \cdot P$$

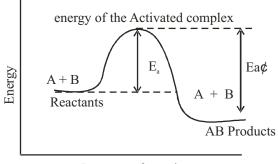
14.7 **DEPENDENCE OF REACTION RATE ON TEMPERATURE**

You have learnt earlier that an increase in temperature causes an increase in the rate of reaction. The rate is about doubled, for many reactions, by a 10 degree rise in temperature. How can we explain this behaviour?

In order for a chemical reaction to occur, the reacting molecules must collide with each other. Only fast moving molecules i.e. the molecules having high energy are able to react. There must be some minimum energy possessed by the reacting molecules during the collision. This is called the **threshold energy**. All molecules

having energy higher than the threshold energy are therefore, capable of reacting. What would happen if we increase the number of molecules having higher energy? More molecules will react. In other words rate of reaction would increase. Thus, if we increase the temperature, we increase the rate of reaction. Let us see if we can express it quantitatively.

The change in energy that takes place during the course of a reaction is shown in Fig. 14.2. The horizontal axis denotes the progress of the reaction and it indicates the extent to which the reaction has progressed towards completion. The graph indicates that the reactant molecules A and B must possess enough energy. This is known as Activation energy, to climb the potential energy hill to form the activated complex. All the reacting molecules do not possess energy equal to threshold energy in their normal energy state. Therefore a certain extra energy needs to be supplied so that their energy equals the threshold energy. The potential energy of activated complex is maximum. The reaction thereafter proceeds to completion (i.e. formation AB). Ea indicates the activation energy of forward reaction and Ea' is the activation energy of the backward reaction.



Progress of reaction

Fig. 14.2 Energy diagram for a reaction

You know that rate of reaction = k [concentration]. If we have value of concentration as unity, then rate of reaction is equal to the rate constant, k. The rate constant k depends on the magnitude of the activation energy, E_a , and also on the absolute temperature (T), k is small when E_a is very large or the temperature is low.

We can express this relationship by a mathematical equation known as *Arrhenius equation* after its discoverer, S. Arrhenius as follows :

 $k = Ae^{-Ea/RT}$

Where A is a proportionality constant and is also known as frequency factor, R is the gas constant. How can we utilise this relationship between k, Ea and T? We

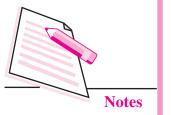
Notes

MODULE - 5

Chemical Dynamics

Chemical Dynamics

MODULE - 5



can calculate activation energy, if we measure the rate constant at two different temperatures.

Taking natural logarithm of equation, we get

$$\ln k = \ln A - \frac{Ea}{RT}$$

We can compare this equation with that of a straight line y = mx + c as follow :

$$\ln k = \frac{-E_a}{R} \left(\frac{1}{T}\right) + \ln A$$

The plot of in k vs 1/T gives a straight line whose slope is equal to -Ea/R and whose intercept is In A (in Fig. 14.3).

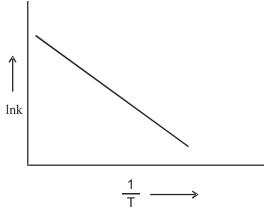


Fig. 14.3 Graphical determination of E_{a} .

We can also obtain Ea from k at two temperatures by direct computation. At T_1 , the equation becomes

At
$$T_2$$
, we can write

$$k_2 = Ae^{-Ea/RT_2}$$

 $k_1 = Ae^{-Ea/RT_1}$

Dividing
$$k_1$$
 by k_2 we get $\frac{k_1}{k_2} = \frac{Ae^{-Ea/RT_1}}{Ae^{-Ea/RT_2}}$

taking natural logarithm

$$\ln \frac{k_1}{k_2} = \frac{-\mathbf{E}_a}{\mathbf{R}} \left(\frac{1}{\mathbf{T}_1} - \frac{1}{\mathbf{T}_2} \right)$$

Converting into logarithm (base 10)

$$\log \frac{k_1}{k_2} = \frac{-E_a}{2.303R} \left(\frac{T_2 - T_1}{T_1 \cdot T_2} \right)$$

Multiply by -1 on both sides and inverting the fraction

$$\log \frac{k_2}{k_1} = \frac{E_a}{2.303R} \left(\frac{T_2 - T_1}{T_1 \cdot T_2} \right)$$

CHEMISTRY

This equation can also be used to calculate the rate constant at some specific temperature if E_a and k at some other temperature are known.

Example 14.5 : What must be the value of E_a if the rate constant for a reaction is doubled when the temperature increases from 300K to 310K?

Solution : Given
$$\frac{k_2}{k_1} = 2$$
, R = 8.31 JK⁻¹

 $T_2 = 310 \text{ K}$ $T_1 = 300 \text{ K}$ $E_a = ?$

We have equation :

$$\log \frac{k_2}{k_1} = \frac{E_a}{2.303 \text{ R}} \left(\frac{T_2 - T_1}{T_1 \cdot T_2} \right)$$

substituting the values we have

$$\log 2 = \frac{E_a}{2.303 \times 8.31 \,\text{JK}^{-1}} \frac{(310 - 300)\text{K}}{(310\text{K} \times 300\text{K})}$$

solving, we have

$$E_a = 53.5 \text{ kJ}$$

- 1. As a rough rule of thumb, the rates of many reactions double for every 10°C rise in temperature? Explain.
- 2. The rate constant of a reaction at 288 K is 1.3×10^{-5} litre/mol. While at 323K its rate constant is 8.0×10^{-3} lit./mol. What is the E_a for the reaction.
- 3. The rate of the reaction triples when temperature changes from 293 K to 323 K. Calculate the energy of activation for such a reaction.
- 4. $H_2(g)$ and $O_2(g)$ combine to form $H_2O(\ell)$ by an exothermic reaction. Why do they not combine when kept together for any period of time.
- 5. What is an effective collision?



• The rate of a chemical reaction can be expressed as the rate of change in concentration of a reactant or product.





Chemical Dynamics

MODULE - 5



- The factors that affect the rate of a chemical reaction are : the concentration of the reactants, temperature and catalyst.
- Rate law is defined as the mathematical relationship between rate of a reaction with the concentration of the reactant.
- The constant *k* in the rate law is called the rate constant. It is numerically equal to the rate of the reaction if all the concentrations were set equal to unity.
- The sum of the powers to which the concentration terms are raised in the rate expression describe the order of the reaction.
- The rate constant of a first order reaction, k_1 , is given by

$$k_1 = \frac{1}{t} \ln \frac{[A]_0}{[A]}$$

- The time taken for a reaction to reach the half way stage, i.e., when half of the starting material has reacted is called half-life period of a reaction.
- According to the collision theory, a reaction occurs only when the reactant molecules collide provided they have sufficient energy and proper orientation.
- The dependence of the rate constant on the magnitude of the activation energy, E_a , and the absolute temperature, T, is given by the Arrhenius equation, $k = Ae^{-Ea/RT}$.
- The activation energy for the decomposition of a compound corresponds to the difference between the energy of the reactants and the maximum on the energy curve.

TERMINAL EXERCISE

- 1. Sketch an energy vs progress of reaction diagram for a reaction. Indicate the activation energy for both forward (E_a) and reverse reaction (E'_a).
- 2. For the reaction $2N_2O_5(g) \rightarrow 4NO_2(g) + O_2(g)$, it is found that N_2O_5 is decomposing at the rate of 0.02 mol/litre sec. Calculate to rate of reaction defined as $\frac{\Delta[NO_2]}{\Delta t}$ with Δt in seconds.
- 3. The rate constant for a certain first order decomposition reaction is 0.23 s⁻¹ at 673K. Calculate the half-change period for this reaction.

- 4. The rate constant for a certain first order reaction is 1.00×10^{-3} s⁻¹ at 298K. The rate constant for the reaction is 1.4×10^{-2} s⁻¹ at 323K. Calculate the activation energy for this reaction.
- 5. The rate of a reaction was found to be 3.0×10^{-4} mol/litre second. What will be the rate if it were expressed in the units mol/litre minute.
- 6. List the three factors that affect the rate of a chemical reaction.
- 7. For a certain first order reaction the concentration of the reactant decreases from 2.00 mol/litre to 1.50 mol/litre in 64 minutes. Calculate the rate constant for this reaction.
- 8. The rate constant for a certain first order reaction is 1.0×10^{-3} min⁻¹ at 298K. If the activation energy is 10.0 k cal, calculate the rate constant at 323K.
- 9. The reaction

$$A_2 + B \longrightarrow C + D$$

Occurs in the following steps

(i) $A_2 \longrightarrow 2A$ (ii) $A + B \longrightarrow X$ (iii) $A + X \longrightarrow C + D$

The order of this reaction is one. What is its molecularity. What one of the three steps is the slowest or rate determining step?

ANSWERS TO INTEXT QUESTIONS

1. d

2. (i)
$$\frac{\Delta[\text{NO}_2\text{F}]}{\Delta t}$$
 (ii) $\frac{-\Delta[\text{NO}_2]}{\Delta t}$

(iii)
$$\frac{-\Delta[F_2]}{\Delta t}$$
 (iv) $\frac{1}{2} \frac{\Delta[NO_2F]}{\Delta t} = -\frac{1}{2} \frac{\Delta[NO_2]}{\Delta t} = \frac{-\Delta[F_2]}{\Delta t}$

3.
$$\frac{1}{2} \frac{d[\text{NO}_2\text{F}]}{dt} = -\frac{1}{2} \frac{d[\text{NO}_2]}{dt} = \frac{d[\text{F}_2]}{dt}$$

4. Increase in volume would decrease the pressure which would decrease the rate of reaction.

MODULE - 5

Chemical Dynamics



CHEMISTRY

MODULE - 5

Chemical Dynamics



Chemical Kinetics

14.2

1. (a) 1.0×10^{-3} mol litre⁻¹ s⁻¹

(b)
$$5.0 \times 10^{-2} \text{ s}^{-1}$$

2. (a) First order with respect to
$$C_2H_4$$
 and 1.5 with respect to I_2 .

(b) The over all order of reaction is 2.5

(c)
$$k = \frac{\sec^{-1}}{(\mod \dim^{-3})^{3/2}}$$

= $\mod^{-3/2} dm^{9/2} \operatorname{s}^{-1}$.

3. (a)
$$2.5 \times 10^{-3} \,(\text{min}^{-1}) = \frac{2.303}{10 \,\text{min}} \log_{10} \frac{0.01 \,\text{mol} \,\text{L}^{-1}}{x}$$

(b) When half of the sample is decomposed

$$t_{1/2} = \frac{0.693}{2.5 \times 10^{-3}} \min = 0.277 \times 10^3 \min = 2.77 \times 10^2 \min$$

14.3

- 1. 10
- 2. 34.0 K cal mol⁻¹
- 3. 28.82 kJ
- 4. Molecules do not have enough energy to be equal to threshold energy.

15

ADSORPTION AND CATALYSIS

Surface of solids plays a crucial role in many physical and chemical phenomena. There are two main reasons for this special role. Firstly, the surface of a substance interacts first with its surroundings. Secondly, the surface molecules are in a different state as compared to the molecules in the interior of the solid. The surface molecules interact more readily with other substances which come close by and are responsible for many special properties. In this lesson we shall study about two such properties – adsorption and catalysis.

OBJECTIVES

After reading this lesson you will be able to :

- define adsorption;
- distinguish between physical adsorption and chemisorption;
- list and explain the various factors that affect adsorption;
- state Freundlich adsorption isotherm mathematically and explain it;
- explain Langmuir isotherm;
- define catalysis;
- distinguish between homogeneous and heterogeneous catalysis, and
- explain the role of activation energy in catalysis.

15.1 ADSORPTION

The surface of a solid attracts and retains molecules of a gas or a dissolved substance which comes in its contact. These molecules remain only at the surface and do not go deeper into the bulk Fig. 15.2(a).

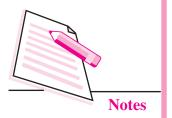
CHEMISTRY

MODULE - 5 Chemical Dynamics



417

MODULE - 5 Chemical Dynamics



The phenomenon of attracting and retaining the molecules of a gas or a dissolved substance by the surface of a solid, resulting in their higher concentration on the surface is called adsorption.

The substance which gets adsorbed is called the **adsorbate** and the solid substance which adsorbs is called the **adsorbent**.

A molecule in the interior of a solid is surrounded by other molecules in all directions (Fig. 15.1). However, a molecule at the surface is surrounded by other molecules within the solid phase but not from the outside. Therefore, these surface molecules have some unbalanced or residual forces.

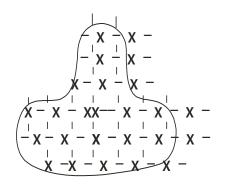


Fig. 15.1 : Molecules in the interior and at the surface of a solid

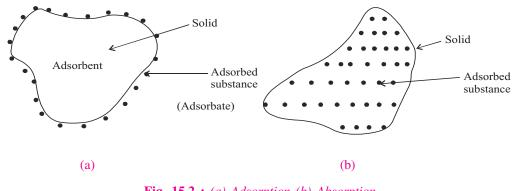


Fig. 15.2 : (a) Adsorption (b) Absorption

15.1.1 Adsorption and Absorption

The phenomenon of *adsorption* is different from that of *absorption*. The latter term implies that a substance is uniformly distributed throughout the body of a solid, Fig. 15.2(b). If we leave a small lump of calcium chloride in open, it absorbs water vapour (moisture) from air and after some time even starts dissolving in it. On the other hand if we keep a sample of silica gel in open, it adsorbs water vapour on its surface as shown in Fig. 15.2 (a).

15.1.2 Factors Affecting Adsorption

Adsorption occurs on the surface of almost all solids. However, the extent of adsorption of a gas on the surface of a solid depends upon the following factors:

- (i) Nature and surface area of the adsorbent
- (ii) Nature of the adsorbed gas
- (iii) Temperature
- (iv) Pressure of the gas

Let us now discuss these factors briefly.

(i) Nature and Surface Area of the Adsorbent

Different solids would adsorb different amounts of the same gas even under similar conditions. Substances like charcoal and silica gel are excellent adsorbents. The substances that are porous in nature and have rough surfaces are better adsorbents.

The extent of adsorption also depends upon the surface area of the solid. Greater the surface area, more is the surface available for adsorption and greater is the adsorption. The surface area depends upon the particle size of the substance. A cube of each side equal to 1cm has six faces. Each of them is a square with surface area of 1cm². Thus, the total surface area of this cube is 6 cm² Fig. 15.3 (a). If its each side is divided into two equal halves, $\frac{1}{2}$ cm long, and the cube is divided into two equal halves, $\frac{1}{2}$ cm long, and the cube is divided in the Fig (b), the cube would be divided into 8 smaller cubes with each side 0.5 cm long [Fig. 15.3 (b)]. Surface area of all the 8 smaller cubes would be 12 cm² which is double the surface area of the original cube. If it is subdivided into smaller cubes, each of side equal to 1×10^{-6} cm the surface area will increase to 6×10^{6} cm² or 600 m². The increase in surface area would result in greater adsorption.

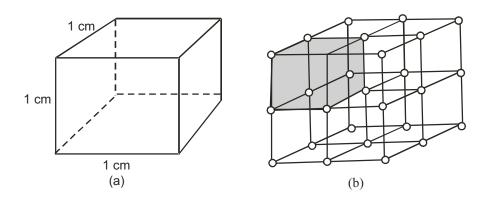



Fig. 15.3 : Subdivision of a cube







Notes

Now we can explain why the solids that are porous in nature and have rough surfaces are better adsorbents. It is so because each of these features increases the surface area.

(ii) The Nature of the Adsorbed Gas

The extent of adsorption also depends upon the nature of the gas. The gases which are more easily liquifiable or are more soluble in water are more readily adsorbed than others. For example, under similar conditions, the amount of SO_2 or NH_3 adsorbed by charcoal is much more than that of H_2 or O_2 gases. It is because the intermolecular forces are stronger in more easily liquifiable gases, therefore, they get adsorbed more strongly.

(iii) Temperature

The extent of adsorption decreases with rise in temperature. For example, under one atmosphere pressure, one gram of charcoal adsorbs about 10 cm³ of N_2 gas at 272 K, 20 cm³ at 248 K and 45 cm³ at 195 K.

Adsorption is an exothermic process. The change in enthalpy when one mole of a substance is adsorbed, is called **enthalpy of adsorption**. The adsorption process is similar to the condensation process. The reverse process is called **desorption** and is *endothermic* in nature. It is similar to the evaporation process. When a gas is kept in contact with a solid adsorbent in a closed container, a dynamic equilibrium is established in due course of time.

 $gas + solid \iff gas adsorbed on the solid + heat$ adsorbate adsorbent

Since the forward process (adsorption) is exothermic in nature, according to the Le Chatelier's principle, it would be favoured at low temperature. Therefore, the extent of adsorption would increase on decreasing the temperature and would decrease on increasing the temperature.

(iv) Pressure of the gas

At a constant temperature the extent of adsorption increases with increase in the pressure of the gas (adsorbate). We shall study the relation between the two in detail a little later.

15.1.3 Physical and Chemical Adsorption

Adsorption can be divided into two main categories – physical and chemical adsorption.

(i) Physical Adsorption

It is the common type of adsorption. The basic feature of **physical adsorption** is that the adsorbate molecules are held at the surface of the adsorbent by weak van

der Waals forces. These are the forces that exist between particles of all matter. Because of their universal nature, these forces would operate between any adsorbent and adsorbate pair. Therefore, the physical adsorption is observed on surface of any solid. Only, the extent of adsorption varies according to the nature of the adsorbent and adsorbate as discussed earlier.

Physical adsorption is characterized by low *enthalpy of adsorption*, that is about 10 - 40 kJ mol⁻¹.

Another feature of the physical adsorption of a gas by a solid is that it is *reversible* in nature and an equilibrium is established between the adsorbent and the adsorbate as discussed earlier. Increase of pressure increases the adsorption and the release of pressure desorbs the gas. When temperature is increased, the physical adsorption decreases and when it is lowered, the adsorption increases. In physical adsorption, several layers of adsorbate are adsorbed one over the other.

(ii) Chemisorption or Chemical Adsorption

We have seen earlier that some unsaturated valancies exist on the surface of a solid. Whenever a chemical combination takes place between the adsorbent and the adsorbate the adsorption becomes very strong. This type of adsorption caused by forces similar to chemical bonds between the adsorbent and the adsorbate is called **chemisorption** or **chemical adsorption**.

The enthalpy of chemisorption is as high as that of chemical bonds (bond enthalpies) and is in the range of 40 - 400 kJ mol⁻¹. Chemisorption is highly specific and is possible between a specific adsorbent – adsorbate pair. Like most of the chemical changes it is irreversible. Attempts to release the adsorbed gas gives the gas and some amount of a definite compound. For example, oxygen gas is chemisorbed on tungsten. It is released from the surface of tungsten as a mixture of oxygen and tungsten oxide. Unlike physical adsorption, chemisorption first increases and then decreases with rise in temperature [Fig. 15.4 (b)]. This shows that chemisorption has an energy of activation*. During chemisorption, only one layer of adsorbate molecules is adsorbed. The main distinctions between physical adsorption and chemisorption are summarized in Table 15.1.

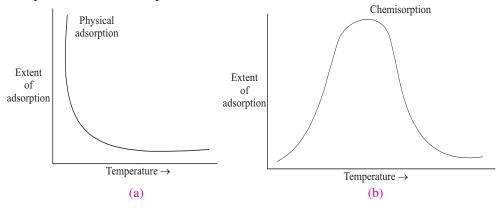


Fig. 15.4 : Effect of temperature on (a) physical adsorption and (b) chemisorption.

* You will learn more about energy of activation later in this lesson.

MODULE - 5

Chemical Dynamics



MODULE - 5

Chemical Dynamics



Physical Adsorption	Chemisorption					
1. The forces operating between adsorbate and adsorbent are the weak van der Waals forces.	1. The forces operating between adsorbate and adsorbent are strong and similar to chemical bonds.					
2. The enthalpy of adsorption is low and ranges from 10 to 40 kJ mol ⁻¹ .	2. The enthalpy of adsorption is high and ranges from 40 to 400 kJ mol ⁻¹ .					
3. No activation energy is involved.	3. Significant activation energy is involved.					
4. Adsorption occurs more readily at low temperature and high pressure.	4. Chemisorption occurs at relatively high temperature and high pressure.					
5. It is not specific in nature. All gases are adsorbed on all solids and no compounds are formed.	5. It is highly specific in nature and occurs between those adsorbents and adsorbates which have a possibility of compound formation between them.					
6. It is reversible in nature. The gas is desorbed on increasing the temperature or decreasing the pressure.	6. It is irreversible in nature. Desorption also separates some amount of the compound formed.					
7. Multilayer formation is common.	7. Monolayer formation occurs.					

Table 15.1 : Physical Adsorption and Chemisorption

15.1.4 Adsorption Isotherms

The extent of adsorption is measured in terms of the quantity $\frac{x}{m}$ where, x is the mass of the gas (adsorbate) adsorbed at equilibrium on mass m of the adsorbent. $\frac{x}{m}$ is the mass of the adsorbate adsorbed per unit mass of the adsorbent. The graph showing variation in $\frac{x}{m}$ with pressure(p) at a constant temperature is called **adsorption isotherm**. Let us see the variation in extent of adsorption in case of gases and of solutes from their solutions.

(i) Adsorption of Gases

The adsorption isotherm of a gas which is adsorbed on a solid is shown in Fig. 15.5. It shows that the extent of adsorption of a gas on a solid increases with the increase in the pressure of the gas, p at three different constant temperatures. The curves also show that the extent of adsorption, decreases at a fixed pressure as the temperature is increased (see the dotted line).

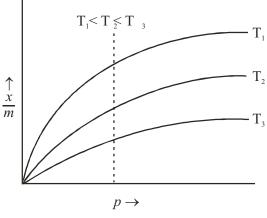


Fig. 17.5 : Adsorption isotherm of a gas

CHEMISTRY

Freundlich Adsorption Isotherm

Freundlich gave an empirical mathematical relationship between the extent of

adsorption $\left(\frac{x}{m}\right)$ and the equilibrium pressure (*p*) of the gas as :

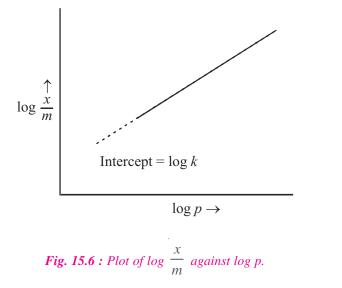
$$\frac{x}{m} = k p^{\frac{1}{n}}$$
 where n > 1

In this relation k is a constant at a given temperature and depends upon the nature of the adsorbate and adsorbent. The value of n changes with pressure. It is 1 at low pressures and increases with pressure. The relationship is valid at a constant temperature. Therefore, it is called **Freundlich Adsorption Isotherm**. On taking logarithm of the above equation, we get

$$\log \frac{x}{m} = \log k + \frac{1}{n} \log p$$

This is an equation of a straight line and a plot of $\log \frac{x}{m}$ against $\log p$ should be

a straight line with slope $\frac{1}{n}$ as depicted in Fig. 15.6. In actual practice, a straight line is obtained provided the data at very low and very high pressures is neglected.




15.1.5 Langmuir Adsortion Isotherm

Adsorption Isotherm : One of the drawbacks of the Freundlich adsorption isotherm is that it fails at high pressure of the gas. Langmuir derived an adsorption isotherm on theoretical considerations based on kinetic theory of gases. This is







MODULE - 5

Notes

named as the Langmuir adosrption isotherm. This isotherm is based on the assumption that every adsorption site is equivalent and that the ability of a particle to bind there is independent of whether or not nearby sites are occupied. In his derivation, Langmuir considered adsorption to consist of the following two opposing processes :

Asorption of the gas molecules on the surface of the solid.

Desorption of the adsorbed molecules from the surface of the solid.

Langmuir believed that eventually a dynamic equilibrium is established between the above two opposing processes. He also assumed that the layer of the adsorbed gas is only one molecule thick i.e., unimolecular. Since such type of adsorption is obtained in the case of **chemisorption**. Langmuir adsorption isotherm works particularly well for chemisorption.

The Langmuir adsorption isotherm is represented by the relation.

$$\frac{x}{m} = \frac{a p}{1 + bp} \qquad \dots (15.1)$$

where *a* and *b* are two Langmuir parameters. At very high pressure, the above isotherm acquires the limiting form.

$$\frac{x}{m} = \frac{a}{b}$$
 (at very high pressure) ...(15.2)

At very low pressure, Eq. (15.1) is reduced to x/m = ap (at very low pressure) ...(15.3)

In order to determine the parameters a and b, Eq. (15.1) may be written in its inverse form:

$$\frac{m}{x} = \frac{1+bp}{ap} = \frac{b}{a} + \frac{1}{ap}$$
 ...(15.4)

A plot of m/x against 1/p gives a straight line the slope and intercept equal to 1/a and b/a, respectively. Thus, both parameters can be determined.

The Langmuir isotherm, in the form of Eq. (15.1) is generally more successful in interpreting the data than the Freundlich isotherm when a monolayer is formed. A plot of x/m versus p is shown in (Fig15.7). At low pressures, according to Eq. (15.3), pressure x/m increases linearly with p. At high pressure according to Eq. (15.2), x/m becomes constant i.e. the surface is fully covered and change in pressure has no effect and no further adsorption takes place, as is evident from Fig. 15.7.

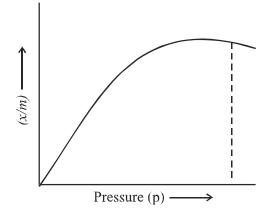


Fig. 15.7 : Langmuir Adsorption isotherm.

(ii) Adsorption from Solutions.

Adsorption occurs from solutions also. The solute gets adsorbed on the surface of a solid adsorbent. Charcoal, a good adsorbent, is often used to adsorb acetic acid, oxalic acid and organic dyestuffs from their aqueous solutions.

The extent of adsorption, $\frac{x}{m}$ depends upon the concentration c of the solute.

Freundlich isotherm is applicable to adsorption from solutions when concentration is used in place of pressure as shown below.

$$\frac{x}{m} = k c^{\frac{1}{n}}$$

and in the logarithmic form as

$$\log \frac{x}{m} = \log k + \frac{1}{n} \log c$$

The plot of log $\frac{x}{m}$ against *c* is also a straight line, provided very low and very high concentrations are avoided.

15.1.6 Applications of Adsorption

The phenomenon of adsorption finds many applications, some of which are given below:

- 1. Activated charcoal is used in gas masks in which toxic gases are adsorbed and air passes through it.
- 2. Silica gel packed in small cloth bags is used for adsorbing moisture in bottles of medicine and in small electronic instruments.
- 3. Animal charcoal is used for decolourizing many compounds during their manufacture.

CHEMISTRY

MODULE - 5

Chemical Dynamics



MODULE - 5

Chemical Dynamics



4. In chromatography, the selective adsorption of different solutes on the surface of solid adsorbent helps in their separation.

Adsorption and Catalysis

5. Mordants are used during dyeing process with certain dyes. In such cases, the mordants fix the dye on the fabric by adsorption.

INTEXT QUESTIONS 15.1

- 1. Indicate which of the following statements are true or false. (T/F)
 - (i) More easily liquifiable gases are adsorbed more strongly.
 - (ii) Non-porous adsorbents would adsorb more quantity of a gas than porous adsorbents under similar conditions.
 - (iii) The extent of adsorption increases with rise in temperature.
 - (iv) Chemisorption is highly specific in nature.
 - (v) Adsorption can occur from solutions also.

15.2 CATALYSIS

When hydrogen and oxygen gases are kept in contact with each other, no observable reaction occurs. If we add a small piece of platinum gauge in the mixture of these gases, the reaction occurs readily. Here platinum gauge speeds up the reaction and is called a **catalyst**.

A catalyst is a substance which changes the rate of a reaction but remains chemically unchanged at the end of the reaction.

The phenomenon of change of reaction rate by addition of a substance which itself remains unchanged chemically is called **catalysis**. The following are some more examples of catalysis:

(i) Decomposition of potassium chlorate occurs at high temperature. If a small amount of the manganese dioxide is added, the decomposition occurs at much lower temperature. Here, manganese dioxide acts as catalyst.

$$2 \text{ KClO}_2(s) \xrightarrow{\text{MnO}_2(s)} 2 \text{KCl}(s) + 3 \text{O}_2(g)$$

(ii) The evolution of hydrogen by the reaction between zinc and hydrochloric acid is catalysed by Cu²⁺(aq) ions.

$$Zn(s) + 2HCl(aq) \xrightarrow{Cu^{2+}(aq)} ZnCl_2(aq) + H_2(g)$$

(iii) The oxidation of hydrogen chloride gas by oxygen occurs more quickly if the gases are passed over cupric chloride.

4HCl(g) + $O_2(g) \xrightarrow{CuCl_2(s)} 2H_2O(g)$ + $Cl_2(g)$

Auto-catalysis

In certain reactions, one of the products of the reaction acts as the catalyst. For example, the oxidation of oxalic acid by acidified potassium permanganate occurs as

 $2KMnO_4(aq) + 3H_2SO_4(aq) + 5(COOH)_2(aq) \longrightarrow K_2SO_4(aq) + 2MnSO_4(aq) + 8H_2O(\ell) + 10 CO_2(g)$

At room temperature, the reaction is quite slow in the beginning. Gradually it becomes fast due to the catalytic action of Mn^{2+} ions which are one of the products as $MnSO_4$ in the reaction.

The phenomenon in which one of the products of a reaction acts as a catalyst is known as auto-catalysis.

Negative Catalysis

Some catalysts retard a reaction rather than speed it up. They are known as negative catalysts. For example :

- (i) Glycerol retards the decomposition of hydrogen peroxide.
- (ii) Phenol retards the oxidation of sulphurous acid.

Promoters and Poisons

Certain substances increase or decrease the activity of the catalyst, although, by themselves they do not show any catalytic activity.

The substances which increase the activity of a catalyst are called **promoters** and those which decrease the activity of a catalyst are called **poisons**. For example:

(i) In Haber's process for the manufacture of ammonia, the catalytic activity of iron is enhanced by molybdenum which acts as promoter.

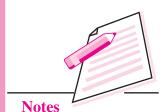
$$N_2(g) + 3H_2(g) \xrightarrow{Fe(s)} 2NH_3(g)$$


- (ii) Copper promotes the catalytic activity of nickel during hydrogenation of oils.
- (iii) In Haber's process the catalyst iron is poisoned by hydrogen sulphide H₂S.
- (iv) In contact process for the manufacture of sulphuric acid, the catalyst platinum is poisoned by even the traces of arsenious oxide As_2O_3 .

15.2.1 General Characteristics of a Catalyst

The following are the general characteristics of a catalyst :

(i) A catalyst remains unchanged at the end of the reaction.





Notes

The amount and the chemical composition of a catalyst remain unchanged in a catalytic reaction. However, the catalyst may undergo a physical change. For example, manganese dioxide, which is used as a catalyst in thermal decomposition of potassium chlorate becomes powder during the course of the reaction.

(ii) A small quantity of the catalyst is generally enough.

In most of the reactions, only a minute amount of catalyst is required. Only one gram of Cu^{2+} ions is sufficient to catalyse the oxidation of 10^9 litres of sodium sulphite solution. In some cases, the rate of reaction is directly proportional to the concentration of catalyst present. Catalysis by acids or bases is usually of this type.

(iii) A catalyst does not alter the position of equilibrium state of a reversible reaction.

A catalyst allows the equilibrium to be reached faster. However, it does not alter the equilibrium composition of the reaction mixture. It is because, a catalyst increases the rates of forward and backward reaction equally.

(iv) Catalysts are generally specific in their action.

Generally, one catalyst will change the rate of only one reaction. For example, manganese dioxide catalyses the decomposition of potassium chlorate but not of potassium perchlorate.

(v) A catalyst cannot initiate a reaction.

A catalyst can change the rate of a reaction which occurs even in the absence of catalyst. It cannot start a reaction.

(vi) The activity of a catalyst can be increased by the presence of promoters and decreased by the presence of poisons.

Presence of a promoter increases the activity of a catalyst, while the presence of a poison decreases it.

15.2.2 Homogeneous and Heterogeneous Catalysis

The phenomenon of catalysis can be divided into two main types – homogeneous and heterogeneous catalysis, on the bases of the number of phases present in the reaction mixture (A phase is a homogeneous part of a system).

(a) Homogeneous Catalysis

When the catalyst is present in the same phase as the reactants, the phenomenon is called **homogeneous catalysis**. For example :

(i) Nitric oxide catalyses the oxidation of sulphur dioxide to sulphur trioxide in the lead chamber process.

$$2SO_2(g) + O_2(g) \xrightarrow{NO(g)} 2SO_3(g)$$

(ii) Hydrogen ions catalyse the inversion of cane sugar

$$C_{12}H_{22}O_{11}(aq) + H_2O(aq) \xrightarrow{H^+(aq)} C_6H_{12}O_6(aq) + C_6H_{12}O_6(aq)$$

Glucose
Fructose

(b) Heterogeneous Catalysis

When the catalyst is present in a phase other than that of reactants the phenomenon is called **heterogeneous catalysis**. For example :

(i) Iron (s) catalyses the formation of NH₃ gas.

$$N_2 + 3H_2 \xrightarrow{Fe(s)} 2NH_3$$

(ii) In contact process for the manufacture of sulphuric acid, platinized asbestos is used as the catalyst

$$2 \operatorname{SO}_2(g) + \operatorname{O}_2(g) \xrightarrow{\operatorname{Pt}(s)} 2 \operatorname{SO}_3(g)$$

15.2.3 Catalysis and Activation Energy

We have seen that a catalyst increases the rate of a reaction. We explain it by considering the Fig 15.8.

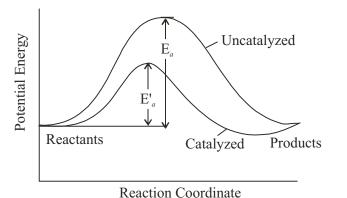


Fig. 15.8 : Graphical representation of the effect of catalyst on a reaction.

In this figure E_a is the activation energy of uncatalysed reaction and E'_a is the activation energy of the catalysed reaction. A catalyst lowers the activation energy as you can see in the figure (E'a < Ea). The reduction in activation energy is achieved by providing an alternative pathway of lower energy for the reaction.

You can also see in this figure that the relative energies of reactants and products are not changed. The enthalpy change is the same for the catalysed and uncatalysed reactions.



Chemical Dynamics



MODULE - 5

Chemical Dynamics



INTEXT QUESTIONS 15.2

- 1. List any two characteristics of a catalyst.
- 2. A small amount of alcohol when added to a solution of sodium sulphite slows down its oxidation to sodium sulphate. What type of catalyst is alcohol?
- 3. How would the activation energy be affected in the above reaction (given in Q.No.2) on adding the alcohol?
- 4. Addition of molybdenum enhances the catalytic activity of iron in the Haber's process for the manufacture of ammonia. What are the substances like molybdenum called?



- The phenomenon of attracting and retaining the molecules of a gas or of a dissolved substance on the surface of a solid is called adsorption.
- The substance which gets adsorbed is called the adsorbate and the solid substance which adsorbs is called the adsorbent.
- The substances that are porous in nature and have rough surfaces are better adsorbent.
- Easily liquifiable gases are more readily adsorbed.
- Extent of adsorption decreases with rise in temperature and increases with the increase in pressure of the gas.
- Physical adsorption is due to van der Waal forces and chemisorption is due to forces similar to chemical bonds.
- Pressure dependence of adsorption of a gas at a constant temperature is given by Freundich Adsorption Isotherm

$$\frac{x}{m} = k p^{\frac{1}{n}}$$

- A catalyst is the substance which changes the rate of a reaction, but itself remains chemically unchanged during the reaction.
- The catalysts which increase the rate of a reaction are called the positive catalysts while those which decrease the rate are called the negative catalysts.
- Auto catalysed reactions are those in which one of the products acts as the catalyst.

- A promoter enhances the activity of a catalyst while a poison hampers it.
- A catalyst can't initiate a reaction, nor can it alter the position of equilibrium state of a reversible reaction.
- When the catalyst is present in the same phase as the reactants it is called a homogeneous catalyst.
- When the catalyst is present in a phase other than that of reactants it is called a heterogenous catalyst.
- A catalyst changes the rate of a reaction by changing its path and the activation energy.

TERMINAL EXERCISE

- 1. What is the difference between adsorption and absorption?
- 2. Distinguish between physical and chemical adsorption.
- 3. List the factors that affect adsorption.
- 4. What type of solids make better adsorbents?
- 5. Easily liquifiable gases are adsorbed more readily. Explain.
- 6. What is 'extent of adsorption'?
- 7. How does extent of adsorption vary with temperature in case of (i) physical adsorption and (ii) chemisorption? Depict graphically.
- 8. What is enthalpy of adsorption?
- 9. Explain the effect of temperature on extent of physical adsorption with the help of Le Chatelier's Principle.
- 10. What is an adsorption isotherm?
- 11. State mathematically Freundlich Adsorption Isotherm and depict it graphically. Under what conditions is it applicable.
- 12. Give the mathematical equation of Frundlich Isotherm for adsorption of solutes from solutions.
- 13. Give any three applications of adsorption.
- 14. What is a (i) catalyst and (ii) negative catalyst?
- 15. What are promoters and poisons? Give one example of each.

CHEMISTRY


MODULE - 5

Chemical Dynamics



431

MODULE - 5 Chemical Dynamics



- Adsorption and Catalysis
- 16. What is auto catalysis. Give one example.
- 17. Give any five characteristics of catalysis.
- 18. Distinguish between homogeneous and heterogeneous catalysis.
- 19. Give two examples each of homogeneous and heterogenous catalysis.
- 20. How does a catalyst change the rate of reaction. Explain with the help of appropriate example.

ANSWERS TO THE INTEXT QUESTIONS

15.1

(i) T, (ii) F, (iii) F, (iv) T, (v) T

15.2

- 1. See text section 15.2.1
- 2. Negative catalyst
- 3. Increase
- 4. Promoters

Lesson	Lesson Name		Conten	Content		Language		Illustrations		What You Have Learnt		
No.		Difficult	Interesting	Confusing	Simple	Complex	Useful	Not useful	Very he	elpful	Not helpf	
1.										-		
2.												
3.												
4.												
5.												
6.												
7.												
8.												
9.												
10.												
11. 12.												
12.												
13.												
15.												
] Fourthfold				Seed back on Questions Intext Questions Lesson No. Lesson Name				inal Ques	tions			
			Less	on No.	Lesson N	ame	Useful	Not useful	Easy	Diff.	V. diff.	
			1.				Userur	Not useful	Lasy	Din.	v. uiii.	
Dear Learr			2.									
	ave enjoyed going through you											
	endeavor to make the study mo											
	and interesting. Production of		s u									
two way process. Your feedback would help us improve the study material. Do take a few minutes of your time												
	the feedback form so that an											
	y material can be made.	incresing t	10.									
U .	-		11.									
Thank you			12.]			<u> </u>	
Coordinators (Chemistry)		<u> </u>										
Chemistry	/		14.									
			15.									

Complete and Post the feedback form today

No Enclosu	Stamp	Name : Enrolment No: Address :	Yours suggestion
pamolle Assistant Director (Acad.)	National Institute of Open Schooling A-24-25, Institutional Area Sector-62, NOIDA (U.P.)	Subject : Book No:	? Yes/No