CHAPTER 13



Magnetic Effects of Electric Current

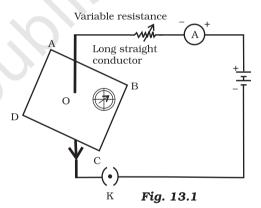
Multiple Choice Questions

- 1. Choose the incorrect statement from the following regarding magnetic lines of field
 - (a) The direction of magnetic field at a point is taken to be the direction in which the north pole of a magnetic compass needle points
 - (b) Magnetic field lines are closed curves
 - (c) If magnetic field lines are parallel and equidistant, they represent zero field strength
 - (d) Relative strength of magnetic field is shown by the degree of closeness of the field lines
- 2. If the key in the arrangement (Figure 13.1) is taken out (the circuit is made open) and magnetic field lines are drawn over the horizontal plane ABCD, the lines are
 - (a) concentric circles
 - (b) elliptical in shape
 - (c) straight lines parallel to each other
 - (d) concentric circles near the point O but of elliptical shapes as we go away from it
- A circular loop placed in a plane perpendicular to the plane of paper carries a current when the key is ON. The current as seen from points A and B (in the plane of paper and on the axis of the coil) is anti clockwise and clockwise respectively. The magnetic field lines point from B to A. The N-pole of the resultant magnet is on the face close to



(b) B

- (c) A if the current is small, and B if the current is large
- (d) B if the current is small and A if the current is large



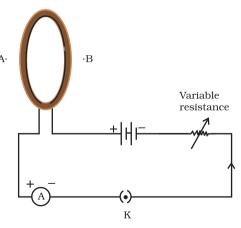


Fig. 13.2

- **4.** For a current in a long straight solenoid N- and S-poles are created at the two ends. Among the following statements, the incorrect statement is
 - (a) The field lines inside the solenoid are in the form of straight lines which indicates that the magnetic field is the same at all points inside the solenoid
 - (b) The strong magnetic field produced inside the solenoid can be used to magnetise a piece of magnetic material like soft iron, when placed inside the coil
 - (c) The pattern of the magnetic field associated with the solenoid is different from the pattern of the magnetic field around a bar magnet
 - (d) The N- and S-poles exchange position when the direction of current through the solenoid is reversed

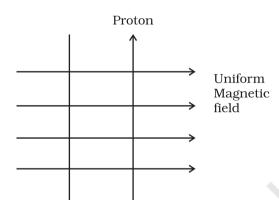


Fig. 13.3

- **5.** A uniform magnetic field exists in the plane of paper pointing from left to right as shown in Figure 13.3. In the field an electron and a proton move as shown. The electron and the proton experience
 - (a) forces both pointing into the plane of paper
 - (b) forces both pointing out of the plane of paper
 - (c) forces pointing into the plane of paper and out of the plane of paper, respectively
 - (d) force pointing opposite and along the direction of the uniform magnetic field respectively
- **6.** Commercial electric motors do not use
 - (a) an electromagnet to rotate the armature
 - (b) effectively large number of turns of conducting wire in the current carrying coil
 - (c) a permanent magnet to rotate the armature
 - (d) a soft iron core on which the coil is wound

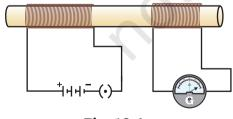


Fig. 13.4

- 7. In the arrangement shown in Figure 13.4 there are two coils wound on a non-conducting cylindrical rod. Initially the key is not inserted. Then the key is inserted and later removed. Then
 - (a) the deflection in the galvanometer remains zero throughout
 - (b) there is a momentary deflection in the galvanometer but it dies out shortly and there is no effect when the key is removed

Electron

- (c) there are momentary galvanometer deflections that die out shortly; the deflections are in the same direction
- (d) there are momentary galvanometer deflections that die out shortly; the deflections are in opposite directions
- **8.** Choose the incorrect statement
 - (a) Fleming's right-hand rule is a simple rule to know the direction of induced current
 - (b) The right-hand thumb rule is used to find the direction of magnetic fields due to current carrying conductors
 - (c) The difference between the direct and alternating currents is that the direct current always flows in one direction, whereas the alternating current reverses its direction periodically
 - (d) In India, the AC changes direction after every $\frac{1}{50}$ second
- **9.** A constant current flows in a horizontal wire in the plane of the paper from east to west as shown in Figure 13.5. The direction of magnetic field at a point will be North to South

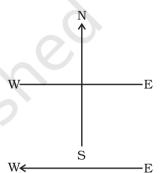


Fig. 13.5

- (a) directly above the wire
- (b) directly below the wire
- (c) at a point located in the plane of the paper, on the north side of the wire
- (d) at a point located in the plane of the paper, on the south side of the wire
- **10.** The strength of magnetic field inside a long current carrying straight solenoid is
 - (a) more at the ends than at the centre
 - (b) minimum in the middle
 - (c) same at all points
 - (d) found to increase from one end to the other
- 11. To convert an AC generator into DC generator
 - (a) split-ring type commutator must be used
 - (b) slip rings and brushes must be used
 - (c) a stronger magnetic field has to be used
 - (d) a rectangular wire loop has to be used
- **12.** The most important safety method used for protecting home appliances from short circuiting or overloading is
 - (a) earthing
 - (b) use of fuse
 - (c) use of stabilizers
 - (d) use of electric meter

Short Answer Questions

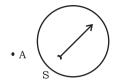
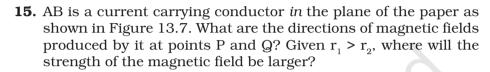
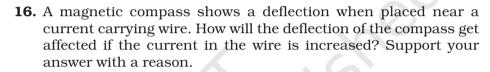
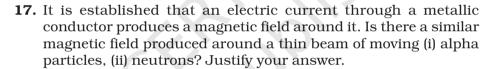


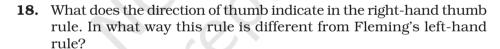
Fig. 13.6

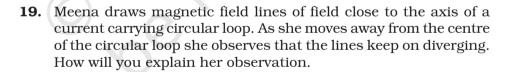
- **13.** A magnetic compass needle is placed in the plane of paper near point A as shown in Figure 13.6. In which plane should a straight current carrying conductor be placed so that it passes through A and there is no change in the deflection of the compass? Under what condition is the deflection maximum and why?
- **14.** Under what conditions permanent electromagnet is obtained if a current carrying solenoid is used? Support your answer with the help of a labelled circuit diagram.

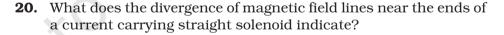












- **21.** Name four appliances wherein an electric motor, a rotating device that converts electrical energy to mechanical energy, is used as an important component. In what respect motors are different from generators?
- **22.** What is the role of the two conducting stationary brushes in a simple electric motor?
- **23.** What is the difference between a direct current and an alternating current? How many times does AC used in India change direction in one second?

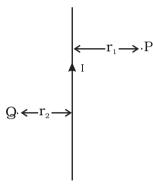


Fig. 13.7

24. What is the role of fuse, used in series with any electrical appliance? Why should a fuse with defined rating not be replaced by one with a larger rating?

Long Answer Questions

- **25.** Why does a magnetic compass needle pointing North and South in the absence of a nearby magnet get deflected when a bar magnet or a current carrying loop is brought near it. Describe some salient features of magnetic lines of field concept.
- **26.** With the help of a labelled circuit diagram illustrate the pattern of field lines of the magnetic field around a current carrying straight long conducting wire. How is the right hand thumb rule useful to find direction of magnetic field associated with a current carrying conductor?
- **27.** Explain with the help of a labelled diagram the distribution of magnetic field due to a current through a circular loop. Why is it that if a current carrying coil has *n* turns the field produced at any point is *n* times as large as that produced by a single turn?
- **28.** Describe the activity that shows that a current-carrying conductor experiences a force perpendicular to its length and the external magnetic field. How does Fleming's left-hand rule help us to find the direction of the force acting on the current carrying conductor?
- **29.** Draw a labelled circuit diagram of a simple electric motor and explain its working. In what way these simple electric motors are different from commercial motors?
- **30.** Explain the phenomenon of electromagnetic induction. Describe an experiment to show that a current is set up in a closed loop when an external magnetic field passing through the loop increases or decreases.
- **31.** Describe the working of an AC generator with the help of a labelled circuit diagram. What changes must be made in the arrangement to convert it to a DC generator?
- **32.** Draw an appropriate schematic diagram showing common domestic circuits and discuss the importance of fuse. Why is it that a burnt out fuse should be replaced by another fuse of identical rating?