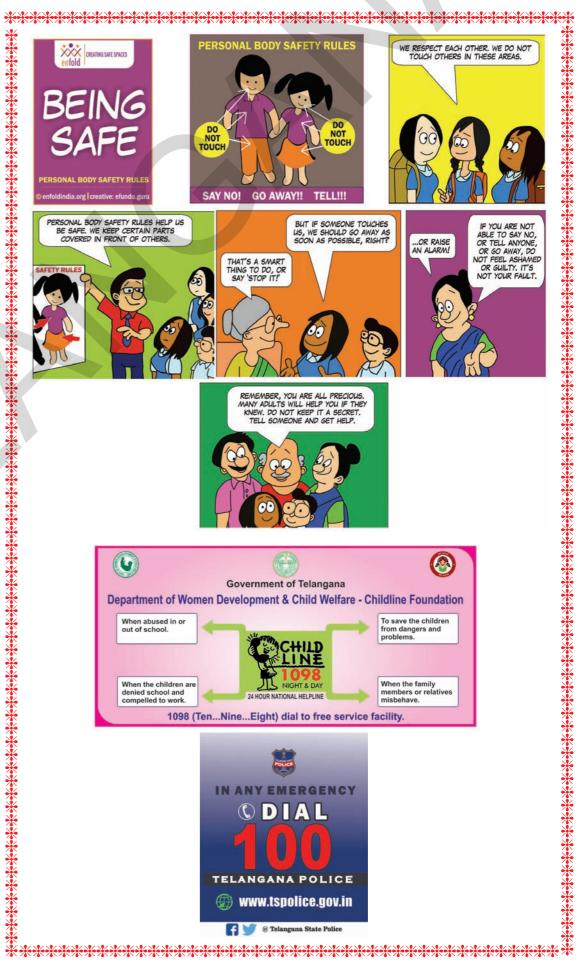




Free distribution by T.S. Government

My name	:
Ay family members' nan	nes :
My date of birth	:
My village/ town	:
My school	:
My class	:
My favourite food	:
My favourite TV Show	:
My favourite thing to do i	in school :
My favourite game	:
My favourite colour	:
My pet's name	:
When I grow up I want to	



MY ENGLISH WORLD Class V

TEXTBOOK DEVELOPMENT & PUBLISHING COMMITTEE

:

:

Chief Production Officer

Chief Production Organiser

Sri. A. Satyanarayana Reddy Director, SCERT, Hyderabad.

Sri. B. Sudhakar Director, Govt.Textbook Press, Hyderabad.

Organising Incharge

Dr. Nannuru Upender Reddy Prof. & Head, Curriculum and Textbooks Department, SCERT, Hyderabad.



Published by The Government of Telangana, Hyderabad.



© Government of Telangana, Hyderabad.

First Published 2013 New Impressions 2014, 2015, 2016, 2017, 2018, 2019, 2020, 2021

All rights reserved

No part of this publication may be reproduced, stored in a retrieval system, or transmitted, in any form or by any means without the prior permission in writing of the publisher, nor be otherwise circulated in any form of binding or cover other than that in which it is published and without a similar condition including this condition being imposed on the subsequent purchaser.

The copyright holder of this book is the Director of School Education, Hyderabad, Telangana.

This book has been printed on 70 G.S.M. SS Maplitho Title Page 200 G.S.M. White Art Card

Free Distribution by T.S. Government 2021-22

Printed in India at the Telangana Govt. Textbook Press, Mint Compound, Hyderabad, Telangana.

Free Distribution by T.S. Government 2021-22

11

Preface

The State Council of Educational Research and Training has developed the State Curriculum Framework - 2011 and Position Papers in tune with the National Curriculum Framework - 2005 and the Right to Education Act - 2009. Accordingly a new set of textbooks has been designed to be introduced in a phased manner. In the year 2012-13, the first of this series of textbooks has been developed for classes I, II, III, VI, and VII. Practising teachers have involved in the production of the books along with the state level and national level experts.

Hitherto, English was introduced in Non-English Medium Schools in class III. The State Government introduced English for the first time in class I in 2011-12 in all Non-English Medium Schools . This year, i.e., 2012-13, English is being introduced in class II in all Non-English Medium Schools. With this, all the classes from I to X will have English as one of the subjects, irrespective of the medium of instruction. Therefore, in order to have parity among students of English and non-English medium a common English Textbook is introduced in all media from June - 2012. Moreover, since IT enabled learning, multilingualism, and language across the curriculum would greatly enhance the child's learning, it would not be a problem for the non - English medium child to learn English as effectively as the one in English medium does. This single textbook norm is already in practice in many states including Tamil Nadu, Bihar, and Kerala.

This Textbook titled 'MY ENGLISH WORLD' Class V is prepared based on holistic approach of language learning. The language skills namely listening, speaking, reading, and writing are integrated in the larger context of the themes suggested in NCF - 2005. The activities are designed as per children's knowledge and experiences which ensure their active participation in Teaching Learning Process.

The main aim of teaching English is to help learners evolve themselves as independent users of English. I hope this textbook will help teachers and students achieve this by making the teaching-learning process effective.

Inclusion of Gender Sensitivity and Child Sexual Abuse in School Text Books published by School Education Department with support of UNICEF is taken up to ensure protection of children through various interventions like personal safety rules, gender sensitivity, child sexual abuse, self esteem and life skills. In these areas safety mechanisms and laws related to child protection are taken care of. Hence, the teachers must know about these things and bring awareness among all the stakeholders.

I thank all the institutions and experts at the state and national level, the members of the textbook production committee, the staff members of SCERT and all others who have contributed directly or indirectly for the successful production of this textbook.

Any suggestions for the improvement of this book are welcome.

Director SCERT., Hyderabad.

11-11-2012 Hyderabad.

Textbook Development Committee Class V

Members

Smt. V. Latha Madhavi, S.A., ZPHS, Nandikandi, Medak Dist.
Smt K. Mohanambal, SGT,PS Tambiganipalli, Kuppam, Chittoor Dist.
Sri A. Madhu Babu, Tutor, DCE, DIET, Vomaravalli, Srikakulam Dist.
Sri B. Ashok Reddy, S.A, ZPHS, Masaipet, Yadagirigutta, Nalgonda Dist.
Sri P. Subba Raju, SA, ZPHS, Vetlapalem, East Godavari Dist.
Sri D. Balu, SGT, PS, Mamidala, Thipparti, Nalgonda Dist.
Sri S. Suryaprakash, SA, ZPHS, Std Road, Elamanchili, Visakhapatnam Dist.

Smt Vinjamaram Neeraja, SGT, GPS, CPL, Amberpet, Hyderabad.

Member Coordinators

Sri Khanderao Ramesh Rao, S.A., GHS, Huzurabad, Karimnagar Dist. Sri G.G.S. Nageshwar Rao, Lecturer, DIET, Vizianagaram Dist.

Chief Coordinator

Dr. P. Jani Reddy, Lecturer, DIET, Vikarabad, Ranga Reddy Dist.

Academic Advisors

Dr. D. Kanakadurga, Rtd. Professor, Osmania University, Hyderabad.
 Dr. Vasundara, Principal. Govt. Degree College, Shadnagar.
 Sri K. Venugopal Rao, Rtd, Lecturer, SCERT, Hyderabad.
 Ms. Saloni Jain, Faculty Assistant, Vidya Bhawan Education Resource Centre, Udaipur.

Editors

Dr. A.L.Khanna, ELT Consultant, Rtd. Associate Professor, University of Delhi. Dr. K. N. Anandan, Linguist & ELT Expert, Kerala.

Dr. P.K. Jayaraj, Faculty RIESI, Bengaluru.

Chief Editor

Dr. Rama Kant Agnihotri, Rtd. Professor, University of Delhi.

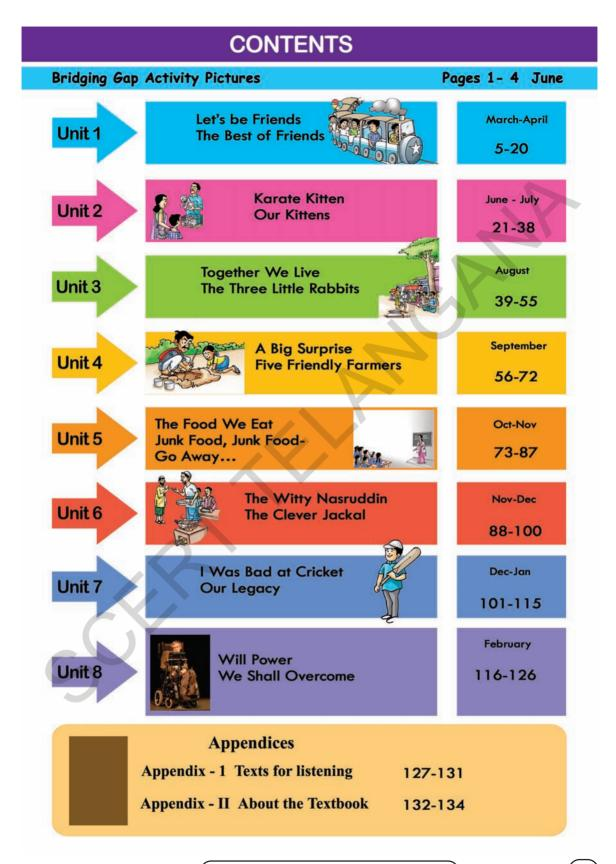
Illustrator

Sri B. Kishore Kumar, SGT, MPUPS, Vootkur, Nidmanoor(M), Nalgonda Dist.

Layout Design Sri S.G.V.N.

iv





Free Distribution by T.S. Government 2021-22

V

OUR NATIONAL ANTHEM

- Rabindranath Tagore


Jana-gana-mana-adhinayaka, jaya he Bharata-bhagya-vidhata. Punjab-Sindh-Gujarat-Maratha Dravida-Utkala-Vanga Vindhya-Himachala-Yamuna-Ganga Uchchala-Jaladhi-taranga. Tava shubha name jage, Tava shubha aasisha mage, Gahe tava jaya gatha, Jana-gana-mangala-dayaka jaya he Bharata-bhagya-vidhata. Jaya he, jaya he, jaya he, Jaya jaya jaya, jaya he!

PLEDGE

- Pydimarri Venkata Subba Rao

India is my country. All Indians are my brothers and sisters. I love my country, and I am proud of its rich and varied heritage. I shall always strive to be worthy of it. I shall give my parents, teachers and all elders respect, and treat everyone with courtesy. I shall be kind to animals. To my country and my people, I pledge my devotion. In their well-being and prosperity alone lies my happiness.

Bridging Gap Activity Picture - 1



- 1. What is the place you see in the picture?
- 2. What things do you see in the picture?
- 3. Who are the people you see in the picture?
- 4. What are they doing?

Note to the teacher:-

The pictures given for bridging activities are meant for classroom interaction in order to equip the children to acquire basic language competencies and familiarise with the primary discourses i.e., description, conversation and story writing. The transaction process suggested is - whole class, group and individual activity. These pictures can be used for writing descriptions, conversations and stories.

The teacher can also make use of some more pictures which have scope for interaction. The teacher may refer the teacher's handbook for detailed process.

Bridging Gap Activity Picture - 2




Interactive questions for description:

- 1. What is the place you see in the picture?
- 2. What things do you see in the picture?
- 3. Who are the people you see in the picture?
- 4. What are they doing?

Interactive questions for conversation:


- 1. Who are the characters speaking? (two characters in conversation)
- 2. Who would speak first?
- 3. What would the first character say?
- 4. What would be the second character's response?

Bridging Gap Activity Picture - 3



Note : Use this picture for producing description, conversation and story.

Bridging Gap Activity Picture - 4



Note : Use this picture for producing description and conversation.