Lesson 3

Bird Talk

Name the following common birds:



Let's talk:

- i) Do you think birds have families?
- ii) Do you think birds can talk?
- iii) Have you seen people flying in the sky like birds?
- iv) Do you think trees have a very special place in the lives of birds? Why and how?

Let's find out what the two birds Robin and Jay are talking about.

Bird Talk <

Think.....' said the robin, 'Think.....' said the jay, sitting in the garden talking one day.

'Think about people the way they grow: they don't have feathers at all, you know.

> They don't eat beetles, they don't grow wings, they don't like sitting on wires and things'.

> > 'Think !' said the robin, 'Think!' said the jay, 'Aren't people funny to be that way?'

> > > Aileen Fisher

34

ACTIVITIES

1. Let's see how much we have understood:

Write the rhyming words from the poem for the ones given below:



2. Write the answer of the following questions:

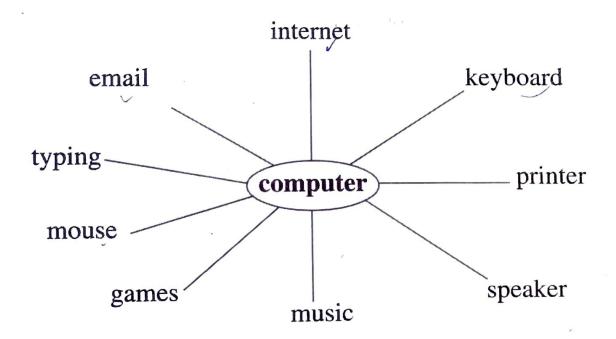
- a) Which birds are talking in the poem?
- b) Who are they talking about?
- c) "They do not have feathers at all" who are 'they' here?
- d) "Birds eat beetles A
 - They grow wings
 - They like sitting

on wires and things" - Who are 'they' here?

- e) Why, according to Robin and Jay, are people funny?
- 3. Read the statements and arrange them in sequence to make the summary of the poem:
 - a) People don't eat beetles. They don't have wings either.
 - b) The robin and the jay thought people were funny to be like that.
 - c) One day the robin and the jay were sitting and talking in the garden.
 - d) They were talking about people, and that they don't have feathers.

4. Let's read the discussion:

- **Arun:** Do you know Bina, in ancient times, birds used to carry letters? Then the postman came. He used to go from door to door to deliver letters.
- **Bina:** Yes, they used to take so much pain to give us our letters. But see! How the days have changed!
- Arun: Yes, it's true. Now we have so many modes of communication.
- **Bina:** Yes, the computer is the most wonderful discovery of modern times.
- 5. Let's read a few words related to computers:



6. Let's read:

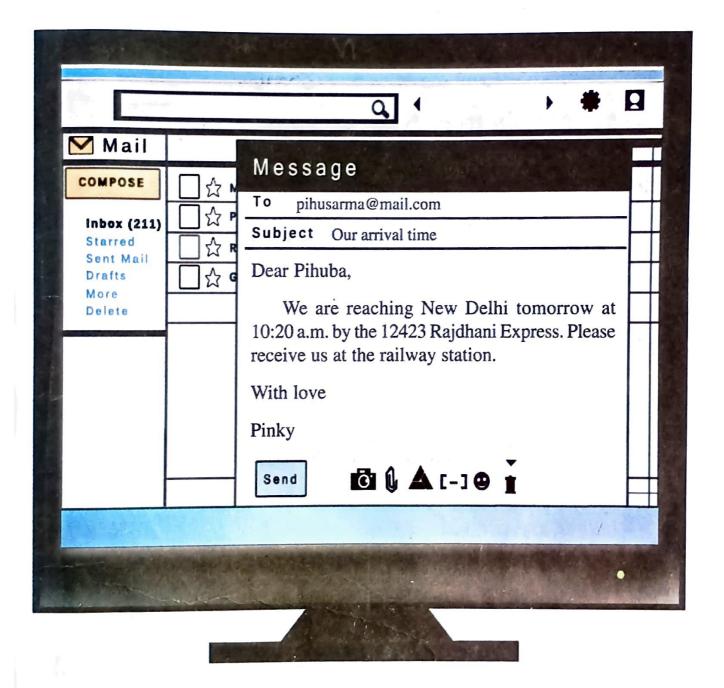
A keyboard is to type, a printer is to print.

A speaker is to sound, a mouse is to click.

The teacher will discuss with learners how we can receive and send messages through computers.

36

7. Pinky and her mother are leaving for New Delhi tomorrow. Pinky sends an email to her sister Pihu who lives in New Delhi, asking her to receive them at the railway station.

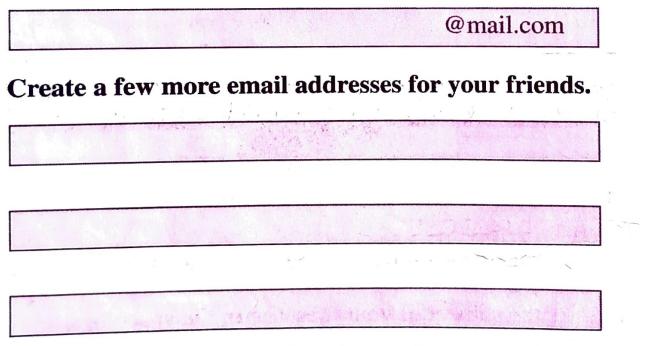


Pinky clicks 'Send' at the bottom of the page.

8. Let's read:



9. Create an imaginary email address by writing your name on the space below:



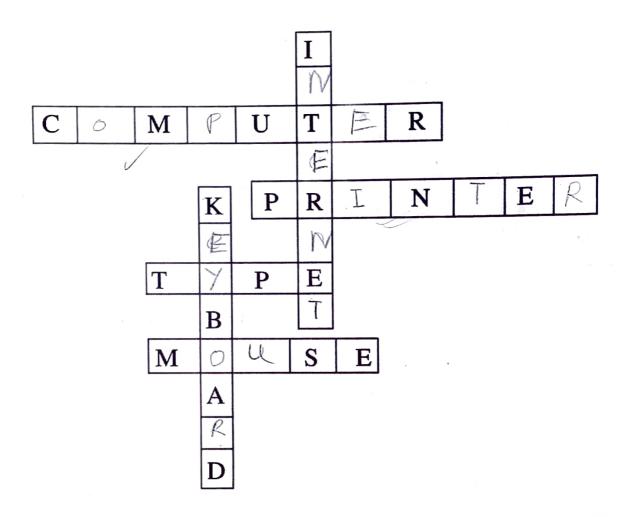
You can create real email addresses by using Gmail, Yahoo, Hotmail and other email providers. 10. The Annual Prize Distribution Ceremony of your school will be held next Monday. Write an email to your friend requesting him/her to visit your school on that occasion:

🗹 Mail				in De Canada	al al and	
COMPOSE		Messa	ge			
Inbox (211) Starred Sent Mail		To Subject		1	200	
Drafts More Delete	☆ G			••••••		
		•••••••••	••••••	••••••		
				••••••		
		Send	ō () 4	A [-] @]		
The Property				A Walt		

Let's read. These are the steps to write an email to your friend:

- a) Click 'COMPOSE'.
- b) Enter the email address of your friend who should receive your message.
- c) Enter the subject of your message in the space beside 'Subject'.
- d) Write your message in the space provided.
- e) Now click 'Send'.

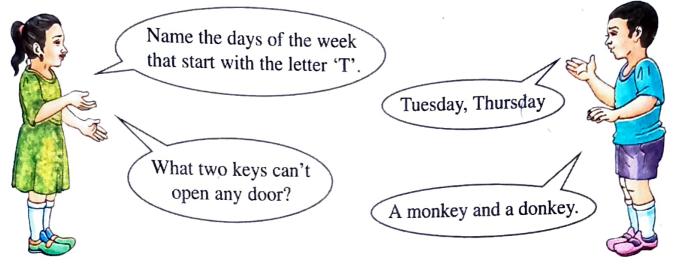
11. Make words related to a computer, e-mails etc. to complete the grid:



12. Tongue twisters.
Say these as fast as you can:
Blue birds below the bridge.
Six silly sheep still asleep.
Bipul blows big blue bubbles.




13. It's riddle time:



14. Reading for pleasure:

It's a hot summer day. The sun is shining bright. Everyone is feeling the heat. People are drinking coconut water, having ice cream and taking rest under the shade of a tree.

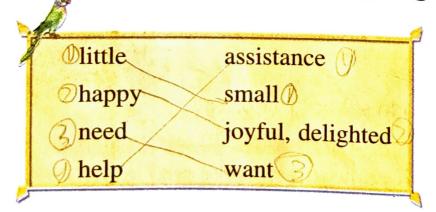


Two birds are sitting on the branch of a tree. They are very thirsty. They are unable to find water anywhere.



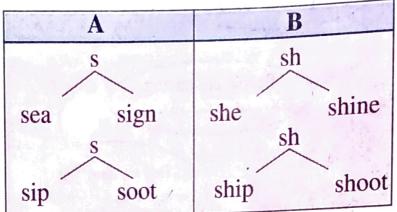
A little girl is standing under the tree and listening to their discussion. She is feeling sorry for them and is rushing back home to bring them a bowl of water. She brings a bowl of water and places it under the tree. The birds see the bowl of water and come down and refresh themselves with that water. They are very happy and fresh now. They thank the little girl for her kindness. She goes back happily and tells her mother about the incident. Mother is very happy to hear that and appreciates her for her good deed. She tells her that people should always help others in need.

15. Match the words which have the same meaning:



(42)

16. Let's read the following words aloud. In column B, when 'h' combines with 's' it makes a new sound:



17. Here is a message Rimpi has written to Riki on her mobile:

Rimpi is telling Riki about her plans for tomorrow. She is writing about what they will be doing during their holiday. Let's read a few more sentences which talk about an action that is likely to take place later on or in the future. We use <u>will/</u> <u>shall</u> to describe such actions.



- a) I will go to school tomorrow.
- b) I shall visit the zoo next Sunday.
- c) Rina will come to our home next week.
- d) We will sing a chorus on our school Annual Day.

18. Tomorrow is weekly market at Beharbari. Robin and his father will go there to sell vegetables. Let's read what Robin is planning for tomorrow:



I am so happy that tomorrow I will be going to the weekly market with my father. I will wear the new shirt that I bought last month. I am very excited because we will carry our vegetables to the market in our new van. It will take an hour to reach the market, so we will start very early in the morning. I will help my father in selling the vegetables. My friends from the nearby villages will also come. I will buy toys for my sister. She will be very happy. While coming back I shall buy some sweets for my mother.

19. Rewrite the following sentences using "will" or "shall":

- a) We sell our vegetables at the weekly market.
- b) We take our vegetables in our van.
- c) It takes an hour to reach the market.
- d) My friends also come to the weekly market.
- e) I buy toys for my sister.

The teacher will take care that students change 'takes' to 'take' while rewriting sentence 19(c).

(44)

20. Let's talk:

Look at the pictures below and imagine what is going on. Sit in pairs and ask your friend a question and he/she will say the answer by looking at the picture. One is done for you as an example:



Student A: Why is the girl happy?

Student B:

She is happy because she is wearing a beautiful frock.



Question:

Answer:



Question:

Answer:



Question:

Answer:




Question:

Answer:

45

21. Let's talk. Discuss in pairs the differences between the pictures and make a list of the differences:



Now, tell a story to your friend based on the pictures. You may use the following words and phrases while telling the story.

one day, my friends, bought a sapling, digging a hole, planting, watering, flowers, goat, leaf, beautiful, rainbow, tall trees, cleaning, eating