

Recording of Transactions-I

3

LEARNING OBJECTIVES

After studying this chapter, you will be able to:

- describe the nature of transaction and source documents;
- explain the preparation of accounting vouchers:
- apply accounting equation to explain the effect of transactions;
- record transactions using rules of debit and credit;
- explain the concept of book of original entry and recording of transactions in journal;
- explain the concept of ledger and posting of journal entries to the ledger accounts.

In chapter 1 and 2, while explaining the development and importance of accounting as a source of disseminating the financial information along with the discussion on basic accounting concepts that guide the recording of business transactions, it has been indicated that accounting involves a process of identifying and analysing the business transactions, recording them, classifying and summarising their effects and finally communicating it to the interested users of accounting information.

In this chapter, we will discuss the details of each step involved in the accounting process. The first step involves identifying the transactions to be recorded and preparing the source documents which are in turn recorded in the basic book of original entry called journal and are then posted to individual accounts in the principal book called *ledger*.

3.1 Business Transactions and Source Document

After securing good percentage in your previous examination, as promised, your father wishes to buy you a computer. You go to the market along with your father to buy a computer. The dealer gives a *cash memo* along with the computer and in exchange your father makes cash payment of ₹ 35,000. Purchase of computer for cash is an example of a *transaction*, which involves reciprocal exchange of two things: (i) *payment of cash*, (ii) *delivery of a computer*. Hence, the transaction

involves this aspect, i.e. *Give* and *Take*. Payment of cash involves *give* aspect and delivery of computer is a *take* aspect. Thus, business transactions are exchanges of economic consideration between parties and have two-fold effects that are recorded in at least two accounts.

Business transactions are usually evidenced by an appropriate documents such as Cash memo, Invoice, Sales bill, Pay-in-slip, Cheque, Salary slip, etc. A document which provides evidence of the transactions is called the *Source Document or a Voucher*. At times, there may be no documentary for certain items as in case of petty expenses. In such case voucher may be prepared showing the necessary details and got approved by appropriate authority within the firm. All such documents (vouchers) are arranged in chronological order and are serially numbered and kept in a separate file. All recording in books of account is done on the basis of vouchers.




Fig. 3.1: Showing specimen transaction voucher

3.1.1 Preparation of Accounting Vouchers

Accounting vouchers may be classified as cash vouchers, debit vouchers, credit vouchers, journal vouchers, etc. There is no set format of accounting vouchers. A specimen of a simple transaction voucher is used in practice is shown in figure 3.1.

These must be preserved in any case till the audit of the accounts and tax assessments for the relevant period are completed. Now a days, accounting is computerised and the necessary accounting vouchers showing the code number and name of the accounts to be debited and credited are prepared for the purpose of necessary recording of transactions. A transaction with one debit and one credit is a simple transaction and the accounting vouchers prepared for such transaction is known as *Transaction Voucher*, the format of

which is shown in figure 3.1. Voucher which records a transaction that entails multiple debits/credits and one credit/debit is called compound voucher. Compound voucher may be: (a) *Debit Voucher o7r (b) Credit Voucher*; the specimen is shown in figure 3.2.

Debit Voucher Name of Firm:

Voucher No : Credit Account : Amount :				Date :
			Debit Accounts	
S. No.	Code	Account Name	Amount ₹	Narration (i.e. Explanation)
Authorised By :				Prepared By :
			Credit Voucher Name of Firm :	
D	oucher ebit Ac mount	ccount:		Date :
			Credit Accounts	
S. No.	Code	Account Name	Amount ₹	Narration (i.e. Explanation)

Fig. 3.2: Showing debit and credit vouchers

Prepared By:

Authorised By:

Transactions with multiple *debits* and multiple *credits* are called complex transactions and the accounting voucher prepared for such transaction is known as *Complex Voucher/ Journal Voucher*. The format of a complex transaction voucher is shown in figure 3.3.

			Journal Voucher	r
			Name of Firm:	
Vo	ucher	· No :		Date:
			Debit Accounts	
S. No.	Code	Account Name	Amount ₹	Narration (i.e. Explanation)
			Credit Accounts	
	_		Cledit Accounts	
S. No.	Code	Account Name	Amount ₹	Narration (i.e. Explanation)
Αι	ıthoris	sed By:		Prepared By :
		-		

Fig. 3.3: Showing specimen of complex transaction voucher

The design of the accounting vouchers depends upon the nature, requirement and convenience of the business. There is no set format of an accounting voucher. To distinguish various vouchers, different colour papers and different fonts of printing are used. Some of the specimen of the accounting vouchers are given in the earlier pages. An accounting voucher must contain the following essential elements:

- It is written on a good quality paper;
- Name of the firm must be printed on the top;
- Date of transaction is filled up against the date and not the date of recording of transaction is to be mentioned;
- The number of the voucher is to be in a serial order;
- Name of the account to be debited or credited is mentioned;

• Debit and credit amount is to be written in figures against the amount;

- Description of the transaction is to be given account wise;
- The person who prepares the voucher must mention his name along with signature; and
- The name and signature of the authorised person are mentioned on the voucher.

3.2 Accounting Equation

Accounting equation signifies that the assets of a business are always equal to the total of its liabilities and capital (*owner's equity*). The equation reads as follows:

A = L + C

Where.

A = Assets

L = Liabilities

C = Capital

The above equation can also be presented in the following forms as its derivatives to enable the determination of missing figures of Capital(C) or Liabilities(L).

- (i) A L = C
- (ii) A C = L

Since, the accounting equation depicts the fundamental relationship among the components of the balance sheet, it is also called the Balance Sheet Equation. As the name suggests, the balance sheet is a statement of assets, liabilities and capital.

At any point of time resources of the business entity must be equal to the claims of those who have financed these resources. The proprietors and outsiders provide the resources of the business. The claim of the proprietors is called *capital* and that of the outsides is known as *liabilities*. Each element of the equation is the part of balance sheet, which states the financial position of the business on a particular date. When we analyse the transactions, we actually try to know that how balance sheet of a business entity gets affected.

Asset side of the balance sheet is the list of assets, which the business entity owns. The liabilities side of the balance sheet is the list of owner's claims and outsider's claims, i.e., what the business entity owes. The equality of the assets side and the liabilities side of the balance sheet is an undeniable fact and this justifies the name of accounting equation as balance sheet equation also.

For example, Rohit started business with a capital of $\ref{5,00,000}$. From the accounting point of view, the resources of this business entity is in the form of cash, i.e., $\ref{5,00,000}$. Sources of this business entity is the contribution by Rohit (Proprietor) $\ref{5,00,000}$ as Capital.

(For the purpose of understanding we will refer this example as example 1, throughout the chapter) .

If we put this information in the form of equality of resources and sources, the picture would emerge somewhat as follows:

Books of Rohi	t
Balance Sheet as at	

Liabilities	Amount ₹	Assets	Amount ₹
Capital	5,00,000	Cash in hand	5,00,000
	5,00,000		5,00,000

In the above balance sheet, the total assets are equal to the liabilities of the business. Since, the business has not yet started its activities and has not earned any profits; the amount invested in business is still $\stackrel{?}{\sim} 5,00,000$. In case any profits are earned, it will increase the invested amount in business. On the other hand, if business suffers any losses, it will decrease the invested amount in business.

We will now analyse the transactions listed in example 1 and its effect on different elements and you will observe that the accounting equation always remain balanced:

Example 1.

- 1. Opened a bank account in State Bank of India with an amount of ₹ 4.80,000.
 - *Analysis of transaction:* This transaction increases the cash at bank (assets) and decreases cash (asset) by $\stackrel{?}{<}$ 4,80,000.
- 2. Bought furniture for $\stackrel{?}{\sim} 60,000$ and cheque was issued on the same day. Analysis of transaction: This transaction increases furniture (assets) and decreases bank (assets) by $\stackrel{?}{\sim} 60,000$.
- 3. Bought plant and machinery for the business for ₹ 1,25,000 and an advance of ₹ 10,000 in cash is paid to M/s Ramjee Lal.
 - Analysis of transaction: This transaction increases plant and machinery (assets) by $\raiset{1,25,000}$, decreases cash by $\raiset{10,000}$ and increases liabilities (M/s Ramjee lal as creditor) by $\raiset{1,15,000}$.

4. Goods purchased from M/s Sumit Traders for ₹ 55,000.

Analysis of transaction: This transaction increases goods (assets)

Analysis of transaction: This transaction increases goods (assets) and increases liabilities (M/s Sumit Traders as creditors) by ₹55,000.

5. Goods costing ₹25,000 sold to Rajani Enterprises for ₹35,000.

Analysis of transaction: This transaction decreases stock of goods (assets) by $\ref{25,000}$ and increases assets (Rajani Enterprises as debtors $\ref{35,000}$) and capital (with the profit of $\ref{10,000}$)

The final equation as per the above analysis table can be summarised in the form of a balance sheet as under:

Liabilities	Amount ₹	Assets	Amount ₹
Outsider's Claims (Creditors) Capital	1,70,000 5,10,000	Cash Bank Debtors Stock Furniture Plant & Machinery	10,000 4,20,000 35,000 30,000 60,000 1,25,000
	6,80,000		6,80,000

Balance Sheet as at.....2017

In terms of accounting equation A = L + C ₹ 6.80,000 = ₹ 1,70,000 + ₹ 5,10,000

3.3 Using Debit and Credit

As already stated every transaction involves give and take aspect. In double entry accounting, every transaction affects and is recorded in at least two accounts. When recording each transaction, the total amount debited must equal to the total amount credited. In accounting, the terms — debit and credit indicate whether the transactions are to be recorded on the left hand side or right hand side of the account. In its simplest form, an account looks like the letter T. Because simple form called a shape, this T-account figure 3.4). Notice that the T format has a left side and a right side for recording increases and decreases in the item. This helps in ascertaining the ultimate position of each item at the end of an accounting period. For example, if it is an account of a customer all goods sold shall appear on the left (debit) side of customer's account and all payments received on the right side. The difference between the totals of the two sides called balance shall reflect the amount due to the customer. In a T account, the left side is called *debit* (often abbreviated as Dr.) and the right side is known as credit (often abbreviated as Cr.). To

The summary of effects of transactions on accounting equation is in the following analysis table:

(Figures in rupees)

Transaction No.	Cash	Bank	Assets Debtors	Goods (Stock)	Furniture	Plant and Machinery	Total Assets	Liabilities	Capital	Total
	5,00,000						5,00,000		5,00,000	5,00,000
1. Post Trans. Equation	(4,80,000) 20,000	4,80,000 4,80,000					5,00,000		5,00,000	5,00,000
2. Post Trans. Equation	20,000	(60,000) 4,20,000			60,000 60,000		5,00,000		5,00,,000	5,00,000
3. Post Trans. Equation	(10,000) 10,000	4,20,000			60,000	1,25,000 1,25,000	1,15,000 6,15,000	1,15,000 1,15,000	5,00,000	1,15,000 6,15,000
4. Post Trans. Equation	10,000	4,20,000		55,000 55,000	60,000	1,25,000	55,000 6,70,000	55,000 1,70,000	5,00,000	55,000 6,70,000
5.			35,000	(25,000)			10,000		10,000	10,000
Final Equation	10,000	4,20,000	35,000	30,000	60,000	1,25,000	6,80,000	1,70,000	5,10,000	6,80,000

enter amount on the left side of an account is to *debit* the account. To enter amount on the right side is to *credit* the account.




Fig. 3.4: Showing T-account

3.3.1 Rules of Debit and Credit

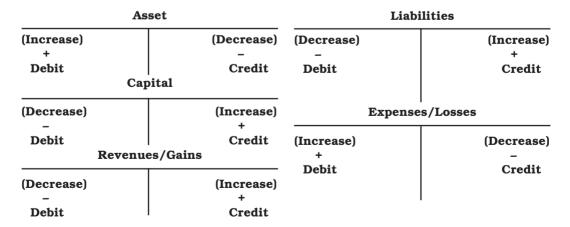
All accounts are divided into five categories for the purposes of recording the transactions: (a) Asset (b) Liability (c) Capital (d) Expenses/Losses, and (e) Revenues/Gains.

Two fundamental rules are followed to record the changes in these accounts:

- (1) For recording changes in Assets/Expenses (Losses):
 - (i) "Increase in asset is debited, and decrease in asset is credited."
 - (ii) "Increase in expenses/losses is debited, and *decrease* in expenses/losses is credited."
- (2) For recording changes in Liabilities and Capital/Revenues (Gains):
 - (i) "Increase in liabilities is credited and decrease in liabilities is debited."
 - (ii) "Increase in capital is credited and decrease in capital is debited."
 - (iii) "Increase in revenue/gain is credited and decrease in revenue/gain is debited."

The rules applicable to the different kinds of accounts have been summarised in the following chart:

Rules of Debit and Credit



The transactions in Example 1 on page 46 will help you to learn how to apply these debit and credit rules. Observe the analysis table given on page 48 carefully to be sure that you understand before you go on to the next one. To illustrate different kinds of events, three more transactions have been added (transactions 7 to 9).

1. Rohit started business with cash ₹ 5,00,000

Analysis of Transaction: The transaction increases cash on one hand and increases capital on the other hand. Increases in assets are debited and increases in capital are credited. Therefore record the transaction with debit to Cash and credit to Rohit's Capital.

Cash A	Account	Capital	Account
(1) 5,00,000			(1) 5,00,000
			(6) 10,000

2. Opened a bank account with an amount of ₹ 4,80,000

Analysis of Transaction: The transaction increases the cash at bank on one hand and decreases cash in hand on the other hand. Increases in assets are debited and a decreases in assets are credited. Therefore, record the transactions with debit to Bank account and credit to Cash account.

	Cash A	Account	Bank Account		
(1)	5,00,000	(2) 4,80,000	(2) 4,80,000		

3. Bought furniture for ₹ 60,000 and issued cheque for the same

Analysis of Transaction: This transaction increases furniture (assets) on one hand and decreases bank (assets) on the other hand by ₹ 60,000. Increases in assets are debited and decreases are credited. Therefore record the transactions with debit to Furniture account and credit to Bank account.

Furniture Accou	nt Bank	Account
(1) 60,000	(2) 4,80,000	(3) 60,000

4. Bought Plant and Machinery from Ramjee lal for the business for - ₹ 1,25,000 and an advance of ₹ 10,000 in cash is given.

Analysis of Transaction: This transaction increases plant and machinery (assets) by ₹ 1,25,000, decreases cash by ₹ 10,000 and increases liabilities (M/s Ramjee Lal as creditor) by ₹ 1,15,000. Increases in assets are debited whereas decreases in assets are credited. On the other hand increases in liabilities are credited. Therefore, record the transaction with debit to furniture account and with credit to Cash and Ramjee Lal's account.

Cash A	Account	Plant and M	Machinery Account
(1) 5,00,000	(2) 4,80,000 (4) 10,000	(4) 1,25,000	
Ramjee La	l's Account		
	(4) 1,15,000		

5. Goods purchased from Sumit Traders for ₹ 55,000

Analysis of transaction: This transaction increases purchases (expenses) and increases liabilities (M/s Sumit Traders as creditors) by ₹55,000. Increases in expenses are debited and increases in liabilities are credited. Therefore record the transaction with debit to Purchases account and credit to Sumit Traders account.

Purchases Account	Sumit Traders Account
(5) 55,000	(5) 55,000

6. Goods costing ₹ 25,000 sold to Rajani Enterprises for ₹ 35,000

Analysis of transaction: This transaction increases sales (Revenue) and increases assets (Rajani Enterprises as debtors). Increases in assets are debited and increases in revenue are credited. Therefore record the entry with credit to Sales account and debit to Rajani Enterprises account.

Sales Account	Rajani Enterprises Account		
(6) 35,000	(6) 35,000		

7. Paid the monthly store rent ₹ 2,500 in cash

Analysis of transaction: The payment of rent is an expense which decreases capital thus, are recorded as debits. Credit cash to record decrease in assets.

Rent Account		Cash Account			
(7) 2,500		(7) 5,00,000	(2) 4,80,000 (4) 10,000 (7) 2,500		

8. Paid ₹ 5,000 as salary to the office employees

Analysis of transaction: The payment of salary is an expense which decreases capital thus, are recorded as debits. Credit Cash to record decrease in assets.

Salary Account	Cash Account
(8) 5,000	(1) 5,00,000 (2) 4,80,000 (4) 10,000 (7) 2,500 (8) 5,000

9. Received cheque as full payment from Rajani Enterprises and deposited same day into bank

Analysis of transaction: This transaction increase assets (Bank) on the one hand and decreases assets (Rajani Enterprises as debtors) on the other hand. Increase in assets is debited whereas decrease in assets is credited. Therefore record the entry with debit to Bank account and credit to Rajani Enterprises account.

Rajani Enter	prises Account	Bank's Account			
(6) 35,000	(9) 35,000	(2) 4,80,000 (9) 35,000	(3) 60,000		

Test Your Understanding - I

- 1. Double entry accounting requires that:
 - (i) All transactions that create debits to asset accounts must create credits to liability or capital accounts;
 - (ii) A transaction that requires a debit to a liability account require a credit to an asset account:
- (iii) Every transaction must be recorded with equal debits equal total credits.
- 2. State different kinds of transactions that increase and decrease capital.
- 3. Does debit always mean increase and credit always mean decrease?
- 4. Which of the following answers properly classifies these commonly used accounts: (1) Building (2) Wages (3) Credit sales (4) Credit purchases (5) Electricity charges due but not yet paid (outstanding electricity bills) (6) Godown rent paid in advance (prepaid godown rent) (7) Sales (8) Fresh capital introduced (9) Drawings (10) Discount paid

	Assets	Liabilities	Capital	Revenue	Expense
(i)	5,4,	3,	9,6	2,10	8,7
(ii)	1, 6	4, 5	8	7, 3	2,9,10
(iii)	2,10,4	4,6	8	7,5	1,3,9

Illustration 1

Analyse the effect of each transaction on assets and liabilities and show that the both sides of Accounting Equation (A = L + C) remains equal :

(i) Introduced ₹8,00,000 as cash and ₹50,000 by stock.

(ii) Purchased plant for ₹ 3,00,000 by paying ₹ 15,000 in cash and balance at a later date.

- (iii) Deposited ₹ 6,00,000 into the bank.
- (iv) Purchased office furniture for ₹ 1,00,000 and made payment by cheque.
- (v) Purchased goods worth $\stackrel{?}{\scriptstyle{\leftarrow}}$ 80,000 for cash and for $\stackrel{?}{\scriptstyle{\leftarrow}}$ 35,000 in credit.
- (vi) Goods amounting to ₹45,000 was sold for ₹60,000 on cash basis.
- (vii) Goods costing to ₹80,000 was sold for ₹1,25,000 on credit.
- (viii) Cheque issued to the supplier of goods worth ₹ 35,000.
- (ix) Cheque received from customer amounting to ₹75,000.
- (x) Withdrawn by owner for personal use ₹25,000.

Solution

Transaction (i) It affects Cash and Inventory on the assets side and Capital on the other hand. There is increase in cash by ₹ 8, 00,000 and Inventory of goods by ₹ 50,000 on assets side of the equation. Capital is increased by ₹ 8, 50,000.

	= 8,50,0	
Cash + Inventory(Stock) 8,00,000 + 50,000	=	8,50,000
Assets	= Liabil	ities + Capital

Transaction (ii) It affects Cash and Plant and Machinery on the assets side and liabilities on the other side of the equation. There is an increase in plant and machinery by ₹3, 00,000 and decrease in cash by ₹15,000. Liability to pay to the supplier of plant and machinery increases by ₹2,85,000.

Assets		=	Liabilities + Capital
Cash	+Inventory + Plant and Machinery		
8,00,000	+ 50,000	=	8,50,000
(15,000)	3,00,000	=	2,85,000
7,85,000	+ 50,000 +3,00,000	=	2,85,000 + 8,50,000
Total	11,35,000	=	11,35,000

Transaction (iii) It affects assets side only. The composition of the asset side changes. Cash decreases by ₹ 6.00,000 and by the same amount bank increases.

₹

Assets	= Liabilities+ Capital
Cash +Inventory + Plant and + Bank Machinery	=
7,85,000 + 5,0000 + 3,00,000	= 2,85,000 + 8,50,000
(6,00,000) + 6,00,000	
1,85,000 + 50,000 + 3,00,000 + 6,00,000	= 2,85,000 + 8,50,000
Total 11,35,000	= 11,35,000

Transaction (iv) It affects assets side only. The composition of the asset side changes. Furniture increases by ₹ 1,00,000 and by the same amount bank decreases.

Assets					=]	Liabilities	+	Capital
Cash +	Inventory	+ Plant and Machinery	+ Bank	+ Furniture				
1,85,000+	50,000	+ 3,00,000 + 6,00,000 (1,00,000)		+ 1,00,000	=	2,85,000	+8	,50,000
1,85,000+	50,000	+3,00,000 +5,00,000	+1,00,00	0	=	2,85,000+	8,5	0,000
Total 1	11,35,000				=	11,35,000		

Transaction (v) It affects Cash and Inventory on the assets side and liability on the other side. There is decrease in cash by ₹ 80,000 and increase of inventory of goods by ₹ 1,15,000 on the assts side of the equation. Liabilities increases by ₹ 35,000.

		Υ
Assets		= Liabilities + Capital
Cash +Inven	tory +Plant and + Bank +Furniture Machinery	-
	000 +3,00,000 +5,00,000 + 1,00,000	= 2,85,000 + 8,50,000
(80,000) + 1,15,	000	= 35,000
1,05,000 + 1,65,	000 +3,00,000 +5,00,000 +1,00,000	= 3,20,000 +8,50,000
Total 11,70,	000	= 11,70,000

Transaction (vi) It affects Cash and Inventory on the assets side and capital on the other side. There is an increase in cash by ₹ 60,000 and decrease in inventory of goods by ₹ 45,000 on the assets side of the equation. Capital increases by ₹ 15,000.

Assets		=Liabilities + Capital
Cash +Inventory	+ Plant and + Bank + Furniture Machinery	
1,05,000 + 1,65,000 60,000 + (45,000)	+3,00,000 +5,00,000 + 1,00,000	= 3,20,000 + 8,50,000 + 15,000
1,65,000 + 1,20,000	+3,00,000 +5,00,000 + 1,00,000	= 3,20,000 + 8,65,000
Total 11,85,000		= 11,85,000

Transaction (vii) It affects Debtors and Inventory on the assets side and capital on the other side. There is increase in debtors by ₹1, 25,000 and decrease in Inventory of goods by ₹80,000 on the assets side of the equation. Capital increases by Rs.45, 000.

```
₹
Assets
                                                                 =Liabilities +
                                                                                Capital
Cash
        +Inventory +Plant and +
                                   Bank +Furniture + Debtors
                     Machinery
1,65,000 + 1,20,000 + 3,00,000 + 5,00,000 + 1,00,000
                                                                    3,20,000 + 8,65,000
           (80,000)
                                                                                45.000
                                                     +1.25.000
1,65,000+
            40,000 +3,00,000 +5,00,000 + 1,00,000 + 1,25,000
                                                                = 3,20,000 + 9,10,000
Total
         12,30,000
                                                                 = 12,30,000
```

Transaction (viii) It affects Bank on the assets side on one side and liability on the other side. There is decrease in bank by ₹ 35,000 on the assets side and liability also decreases by ₹ 35,000.

```
Assets
                                                                 =Liabilities +
                                                                                 Capital
Cash
        +Inventory +Plant and +
                                   Bank +Furniture + Debtors
                     Machinery
1.65.000 +
            40,000 + 3,00,000 + 5,00,000 + 1,00,000 + 1,25,000
                                                                   3,20,000 + 9,10,000
                                (35,000)
                                                                    (35.000)
1,65,000 + 40,000 + 3,00,000 + 4,65,000 + 1,00,000 + 1,25,000 =
                                                                 2.85.000 + 9.10.000
Total
        11.95.000
                                                                 = 11,95,000
```

Transaction (ix) It affects assets side only. The composition of the assets side changes. Bank increases by ₹ 75,000 and by the same amount Debtors decreases.

```
Assets
                                                                 =Liabilities +
                                                                                Capital
Cash
        +Inventory +Plant and +
                                   Bank + Furniture + Debtors
                     Machinery
1.65.000 +
            40,000 + 3,00,000 + 4,65,000 + 1,00,000 + 1,25,000
                                                                 = 2.85.000 + 9.10.000
                              + 75,000
                                                       (75.000)
1.65.000 +
            40.000 + 3.00.000 + 5.40.000 + 1.00.000 +
                                                         50,000
                                                                 = 2.85.000 + 9.10.000
Total
        11,95,000
                                                                 = 11,95,000
```

Transaction (x) It affects Cash on the asset side and Capital on the other hand. There is decrease in Cash by ₹ 25,000 on the assets side whereas capital decreases by ₹ 25,000.

```
Assets
                                                                 =Liabilities +
                                                                                Capital
Cash
        +Inventory +Plant and +
                                   Bank +Furniture + Debtors
                     Machinery
1.65.000 +
            40,000 + 3,00,000 + 5,40,000 + 1,00,000 +
                                                        50.000
                                                                    2.85.000 + 9.10.000
(25,000)
                                                                             + (25,000)
           40,000 +3,00,000 +5,40,000 + 1,00,000 +
                                                        50.000
1,40,000+
                                                                = 2,85,000 + 8,85,000
         11,95,000
                                                                 = 11,95,000
Total
```

3.4 Books of Original Entry

In the preceding pages, you learnt about debits and credits and observed how transactions affect accounts. This process of analysing transactions and recording their effects directly in the accounts is helpful as a learning exercise. However, real accounting systems do not record transactions directly in the accounts. The book in which the transaction is recorded for the first time is called journal or book of original entry. The source document, as discussed earlier, is required to record the transaction in the journal. This practice provides a complete record of each transaction in one place and links the debits and credits for each transaction. After the debits and credits for each transaction are entered in the journal, they are transferred to the individual accounts. The process of recording transactions in journal is called journalising. Once the *journalising* process is completed, the journal entry provides

a complete and useful description of the event's effect on the organisation. The process of transferring journal entry to individual accounts is called *posting*. This sequence causes the journal to be called the *Book of Original Entry* and the ledger account as the *Principal Book* of entry. In this context, it should be noted that on account of the number and commonality of most transactions, the journal is subdivided into a number of books of original entry as follows:

- (a) Journal Proper
- (b) Cash book
- (c) Other day books:
 - (i) Purchases (journal) book
 - (ii) Sales (journal) book
 - (iii) Purchase Returns (journal) book
 - (iv) Sale Returns (journal) book
 - (v) Bills Receivable (journal) book
 - (vi) Bills Payable (journal) book

In this chapter you will learn about the process of journalising and their posting into ledger. The cash book and other day books are dealt in detail in chapter 4.

3.4.1 Journal

This is the basic book of original entry. In this book, transactions are recorded in the chronological order, as and when they take place. Afterwards, transactions from this book are posted to the respective accounts. Each transaction is separately recorded after determining the particular account to be debited or credited. The format of Journal is shown is figure 3.5

Journal

Date	Particulars	L.F.	Debit Amount ₹	Credit Amount ₹

Fig. 3.5: Showing the format of journal

The first column in a journal is *Date* on which the transaction took place. In the *Particulars* column, the account title to be debited is written on the first line beginning from the left hand corner and the word 'Dr.' is written at the end of the column. The account title to be credited is written on the second line leaving sufficient margin on the left side with a prefix 'To'. Below the account titles, a

brief description of the transaction is given which is called *Narration*. Having written the *Narration* a line is drawn in the Particulars column, which indicates the end of recording the specific journal entry. The column relating to *Ledger Folio* records the page number of the ledger book on which relevant account is appears. This column is filled up at the time of posting and *not* at the time of making journal entry.

The *Debit amount* column records the amount against the account to be debited and similarly the *Credit Amount* column records the amount against the account to be credited. It may be noted that, the number of transactions is very large and these are recorded in number of pages in the journal book. Hence, at the end of each page of the journal book, the amount columns are totaled and carried forward (c/f) to the next page where such amounts are recorded as brought forward (b/f) balances.

The journal entry is the basic record of a business transaction. It may be simple or compound. When only two accounts are involved to record a transaction, it is called a simple journal entry.

For Example, Goods Purchased on credit for Rs.30,000 from M/s Govind Traders on December 24, 2017, involves only two accounts: (a) Purchases A/c (Goods), (b) Govind Traders A/c (Creditors). This transaction is recorded in the journal as follows:

Journal

Date	Particulars		L.F.	Debit Amount ₹	Credit Amount ₹
2014					
Dec.24	Purchases A/c To Govind Traders A/c (Purchase of goods- in-trade from Govind Traders)	Dr.		30,000	30,000

It will be noticed that although the transaction results in an increase in stock of goods, the account debited is purchases, not goods. In fact, the goods account is divided into five accounts, viz. purchases account, sales account, purchases returns account, sales returns account, and stock account. When the number of accounts to be debited or credited is more than one, entry made for recording the transaction is called *compound* journal entry. That means compound journal entry involves multiple accounts. For example, Office furniture is purchased from Modern Furniture's on July 4, 2017 for ₹ 25,000 and ₹ 5,000 is paid by cash immediately and balance of ₹ 20,000 is still payable. It increases furniture (assets) by ₹ 25,000, decreases cash (assets) by ₹ 5,000 and increases liability by ₹ 20,000. The entry made in the journal on July 4, 2017 is :

Journal

Date	Particulars		L.F.	Debit Amount ₹	Credit Amount ₹
2017 July 4	Office Furniture A/c To Cash A/c To Modern Furniture A/c (Purchase of office furniture from Modern Furnitures)	Dr.		25,000	5,000 20,000

Now refer to example 1 on page 46 again and observe how the transactions listed are recorded in the journal:

Books of Rohit Journal

Date	Particulars		L.F.	Debit Amount ₹	Credit Amount ₹
	Cash A/c To Capital A/c (Business started with cash)	Dr.		5,00,000	5,00,000
	Bank A/c To Cash A/c (Opened bank account with State Bank of India)	Dr.		4,80,000	4,80,000
	Furniture A/c To Bank A/c (Purchased furniture and made payment through bank)	Dr.		60,000	60,000
	Plant and Machinery A/c To Cash A/c To Ramjee Lal (Bought Plant and Machinery from M/s Ramjee Lal, made an advance payment by cash for ₹ 10,000 and balance at the later date)			1,25,000	10,000 1,15,000
	Purchases A/c To M/s Sumit Traders A/c (Goods bought on credit)	Dr.		55,000	55,000
	Rajani Enterprises A/c To Sales A/c (Goods sold on profit)	Dr.		35,000	35,000
	Total			12,55,000	12,55,000

 ${\it Illustration~2.}$ Soraj Mart furnishes the following information: Transactions during the month of April, 2017 are as under:

Date	Details
01.4.2017	Business started with cash ₹ 1,50,000.
01.4.2017	Goods purchased form Manisha ₹ 36,000.
01.4.2017	Stationery purchased for cash ₹ 2,200.
02.4.2017	Open a bank account with SBI for ₹ 35,000.
02.4.2017	Goods sold to Priya for ₹ 16,000.
03.4.2017	Received a cheque of ₹ 16,000 from Priya.
05.4.2017	Sold goods to Nidhi ₹ 14,000.
08.4.2017	Nidhi pays ₹ 14,000 cash.
10.4.2017	Purchased goods for ₹ 20,000 on credit from Ritu.
14.4.2017	Insurance paid by cheque ₹ 6,000.
18.4.2017	Paid rent ₹ 2,000.
20.4.2017	Goods costing ₹ 1,500 given as charity.
24.4.2017	Purchased office furniture for ₹ 11,200.
29.4.2017	Cash withdrawn for household purposes ₹ 5000.
30.4.2017	Interest received cash₹1,200.
30.4.2017	Cash sales ₹2,300.
30.4.2017	Commission paid ₹ 3,000 by cehque.
30.4.2017	Telephone bill paid by cheque ₹ 2,000.
30.4.2017	Payment of salaries in cash ₹ 12,000.

Journalise the transactions.

Solution

Books of Saroj Mart Journal

Date	Particulars		L.F.	Debit Amount ₹	Credit Amount ₹
2017 Apr.01	Cash A/c To Capital A/c (Business started with cash)	Dr.		1,50,000	1,50,000
Apr.01	Purchases A/c To Manisha A/c (Goods purchase on credit)	Dr.		36,000	36,000
Apr.01	Stationery A/c To Cash A/c (Purchase of stationery for cash)	Dr.		2,200	2,200
	Total c/f			1,88,200	1,88,200

	Total b/f		1,88,200	1,88,200
Apr.02	Bank A/c To Cash A/c (Opened a bank account with SBI	Dr.	35,000	35,000
Apr.02	Priya A/c To Sales A/c (Goods sold to Priya On Credit)	Dr.	16,000	16,000
Apr.03	Bank A/c To Priya A/c (Cheque Received from Priya)	Dr.	16,000	16,000
Apr.05	Nidhi A/c To Sales A/c (Sale of goods to Nidhi on credit)	Dr.	14,000	14,000
Apr.08	Cash A/c To Nidhi A/c (Cash received from Nidhi)	Dr.	14,000	14,000
Apr.10	Purchases A/c To Ritu A/c (Purchase of goods on credit)	Dr.	20,000	20,000
Apr.14	Insurance Premium A/c To Bank A/c (Payment of Insurance premium becheque)	Dr.	6,000	6,000
Apr.18	Rent A/c To Cash A/c (Rent paid)	Dr.	2,000	2,000
Apr.20	Charity A/c To Purchases A/c (Goods given as charity)	Dr.	1,500	1,500
Apr.24	Furniture A/c To Cash A/c (Purchase of office furniture)	Dr.	11,200	11,200
Apr.29	Drawings A/c To Cash A/c (With drawl of cash from the busi for personal use of the proprietor)		5,000	5,000
Apr.30	Cash A/c To Interest received A/c (Interest received)	Dr.	1,200	1,200
Apr.30	Cash A/c To Sales A/c (Sale of goods for cash)	Dr.	2,300	2,300
	Total c/f		3,32,400	3,32,400

	Total c/f		3,32,400	3,32,400
Apr.30	Commission A/c To Bank A/c (Commission paid by cheque)	Dr.	3,000	3,000
Apr.30	Telephone expenses A/c To Cash A/c (Payment of telephone bill)	Dr.	2,000	2,000
Apr.30	Salaries A/c To Cash A/c (Payment of salary to the office per	Dr.	12,000	12,000
	Total		3,49,400	3,49,400

Illustration 3

Prove that the accounting equation is satisfied in all the following transactions of Sita Ram house by preparing the analysis table. Also record the transactions in Journal.

- (i) Business commenced with a capital of $\stackrel{?}{\stackrel{?}{\sim}}$ 6,00,000.
- (ii) ₹4,50,000 deposited in a bank account.
- (iii) ₹2,30,000 Plant and Machinery Purchased by paying ₹30,000 cash immediately.
- (iv) Purchased goods worth ₹ 40,000 for cash and ₹ 45,000 on account.
- (v) Paid a cheque of ₹ 2, 00,000 to the supplier for Plant and Machinery.
- (vi) ₹70,000 cash sales (of goods costing ₹50,000).
- (vii) Withdrawn by the proprietor ₹ 35,000 cash for personal use.
- (viii) Insurance paid by cheque of ₹2,500.
- (ix) Salary of ₹ 5,500 outstanding.
- (x) Furniture of ₹ 30,000 purchased in cash.

Solution

Journal

Date	Particulars		L.F.	Debit Amount ₹	Credit Amount ₹
(i)	Cash A/c To Capital A/c (Business started with cash)	Dr.		6,00,000	6,00,000
(ii)	Bank A/c To Cash A/c (Cash deposited into the bank)	Dr.		4,50,000	4,50,000
	Total c/f			10,50,000	10,50,000

10,50,000	10,50,000	e/f	Total	
30,000 2,00,000	2.30,000		Plant and Machinery A/c To Cash A/c To Creditors A/c (Purchase of plant and machine paying ₹ 30,000 cash and bala on a later date)	(iii)
40,000 45,000	85,000	Dr. as on	Purchases A/c To Cash A/c To Creditors A/c (Bought goods for cash as well credit)	(iv)
2,00,000	2,00,000	Dr. of plant	Creditor's A/c To Bank A/c (Payment made to the supplie and machinery)	(v)
70,000	70,000	Dr.	Cash A/c To Sales A/c (Sold goods on profit)	(vi)
35,000	35,000	Dr.	Drawings A/c To Cash A/c (Withdrew cash for personal u	(vii)
2,500	2,500	Dr.	Insurance A/c To Bank A/c (Paid insurance by cheque)	(viii)
5,500	5,500	Dr.	Salary A/c To Outstanding salary A/c (Salary outstanding)	(ix)
30,000	30,000	Dr.	Furniture A/c To Cash A/c (Furniture purchased for cash	(x)
17,08,000	17,08,000	Total		

Test Your Understanding - II

State the title of the accounts affected, type of account and the account to be debited and account to be credited:

		ζ.
1.	Bhanu commenced business with cash	1,00,000
2.	Purchased goods on credit from Ramesh	40,000
3.	Sold goods for cash	30,000
4.	Paid salaries	3,000
5.	Furniture purchased for cash	10,000

Statement showing the effect of various transaction on accounting equation

(Figures in rupees)

_											o art rapees,
No.	Cash	Bank	Stock	Fur- niture	Plant and Machinery	Total	=	Non-trade Creditors	Trade Creditors	Capital	Total
				700000	macerial terrig			0.000000	0.000000		
1	6,00,000					6,00,000	=			6,00,000	6,00,000
	6,00,000	-	-	-	-	6,00,000	=	-	-	6,00,000	6,00,000
2	(4,50,000)	4,50,000									
	1,50,000	4,50,000			-	6,00,000	=	-	-	6,00,000	6,00,000
3	(30,000)	-	-	-	2,30,000	2,00,000		2,00,000	-	-	2,00,000
	1,20,000	4,50,000	-	-	2,30,000	8,00,000	=	2,00,000	-	600,000	8,00,000
4	(40,000)	-	85,000	-	-	45,000		-	45,000	-	45,000
	80,000	4,50,000	85,000	-	2,30,000	8,45,000	=	2,00,000	45,000	600,000	8,45,000
5	-	(2,00,000)	-	-	-	(2,00,000)		(2,00,000)	-	-	(2,00,000)
	80,000	2,50,000	85,000	-	2,30,000	6,45,000	=	-	45,000	6,00,000	20,000
6	70,000	-	(50,000)	-	-	20,000		-	-	20,000	20,000
	1,50,000	2,50,000	35,000	-	2,30,000	6,65,000	=	-	45,000	6,20,000	6,65,000
7	(35,000)	-	-			(35,000)				(35,000)	(35,000)
	1,15,000	2,50,000	35,000	-	2,30,000	6,30,000	=	-	45,000	5,85,000	6,30,000
8		(2,500)				(2,500)				(2,500)	(2,500)
	1,15,000	2,47,500	35,000	-	2,30,000	6,27,500	=	-	45,000	5,82,500	6,27,500
9								5,500	-	(5,500)	
	1,15,000	2,47,500	35,000	-	2,30,000	6,27,500	=	5,500	45,000	5,77,000	6,27,500
10	(30,000)	-	-	30,000	-	-		-	-	-	
	85,000	2,47,500	35,000	30,000	2,30,000	6,27,500	=	5,500	45,000	5,77,000	6,27,500
Ш							<u> </u>				

6.	6. Borrowed from bank 50,000							
7.	7. Sold goods to Sarita 10.							
8.	Cash p	oaid to Rai	mesh on a	ccount		20,000		
9.	Rent p	aid				1,500		
Trans	saction	Name of A	Accounts	Type of Accoun	ats	Affected A	ccounts	
No.		Affected		(Assets, Liabili		Increase/		
				Revenues and I	Expenses)		_	
		1	2	1	2	1	2	
1.								
2.								
3.								
4.								
5.								
6.								
7.								

Accounting Entries under Goods and Services Tax

Illustration: 4

8. 9.

Record necessary Journal entries assuming CGST @ 5% and SGST @ 5% and all transactions are occurred within Delhi)

- i. Shobit bought goods ₹ 1,00,000 on credit
- ii. He sold them for ₹ 1,35,000 in the same state on credit
- iii. He paid for Railway transport ₹ 8,000
- iv. He bought computer printer for ₹ 10,000
- v. Paid postal charges ₹ 2000

Solution

Journal

Date	Particulars		L.F.	Debit Amount ₹	Credit Amount ₹
(i)	Purchases A/c Input CGST A/c Input SGST A/c To Creditors A/c (Being Goods bought on credit)	Dr. Dr. Dr.		1,00,000 5,000 5,000	1,10,000
(ii)	Debtors A/c To Sales A/c To Output CGST A/c To Output SGST A/c (Being Goods sold on credit)	Dr.		1,48,500	1,35,000 6,750 6,750
(iii)	Transport Charges A/c Input CGST A/c Input SGST A/c To Bank A/c (Being tranport charges paid)	Dr. Dr. Dr.		8,000 400 400	8,800
(iv)	Computer printer A/c Input CGST A/c Input SGST A/c To Bank A/c (Being Computer-Printer bought)	Dr. Dr. Dr.		10,000 500 500	11,000
(v)	Postal charges A/c Input CGST A/c Input SGST A/c To Bank A/c (Being Paid for Portage)	Dr. Dr. Dr.		2,000 100 100	2,200
(vi)	Output CGST A/c Output SGST A/c To Input CGST A/c To Input SGST A/c To Electronic Cash Ledger A/c (Being GST set off and balance par	Dr. Dr.		6,750 ³ 6,750 ⁴	$6,000^{1}$ $6,000^{2}$ $1,500$

Working Notes :-

Total Input CGST = ₹ 5,000 + ₹ 400 + ₹500 + ₹100 = ₹6,000¹ Total Input SGST = ₹ 5,000 + ₹ 400 + ₹500 + ₹100 = ₹6,000²

Total Output CGST = $₹6,750^3$ Total Output SGST = $₹6,750^4$

Net CGST Payable = ₹6,750 - ₹6,000 = ₹750Net SGST Payable = ₹6,750 - ₹6,000 = ₹750

Illustration: 5

Record necessary Journal entries in the books of Suman of Bihar assuming CGST @ 9% and SGST @ 9% :

- a. Bought goods ₹ 3,50,000 from Jharkhand.
- b. Sold goods for ₹ 2,00,000 Uttar Pradesh.
- c. Sold goods for ₹ 4,00,000 locally.
- d. Paid Insurance premium ₹30,000.
- e. Bought furniture for office ₹ 50,00\(\rightarrow\)22-23

Solution

Books of Suman Journal

Data	Darticulare		I D	Dahit	Onod:+
Date	Particulars		L.F.	Debit	Credit
				Amount ₹	Amount ₹
				,	, , , , , , , , , , , , , , , , , , ,
(i)	Purchases A/c	Dr.		3,50,000	
	Input IGST A/c	Dr.		63,000	
	To Bank A/c				4,13,000
	(Being goods bought)				
(ii)	Bank A/c	Dr.		2,36,000	
	To Sales A/c				2,00,000
	To Output IGST A/c				36,000
	(Being goods sold outside the state	e)			
(iii)	Debtors A/c	Dr.		4,72,000	
	To Sales A/c			, , , ,	4,00,000
	To Output CGST A/c				36,000
	To Output SGST A/c				36,000
	(Being goods sold on credit locally))			
(iv)	Insurance Premium A/c	Dr.		30,000	
(11)	Input CGST A/c	Dr.		2,700	
	Input SGST A/c	Dr.		2,700	
	To Bank A/c	21.		_,. 00	35,400
	(Being insurance premium paid)				,
(v)	Furniture A/c	Dr.		50,000	
(V)	Input CGST A/c	Dr.		4,500	
	Input SGST A/c	Dr.		4,500	
	To Bank A/c	D1.		4,000	59,000
	(Being furniture bought)				00,000
(:)		Dr.		24.000	
(vi)	Output CGST A/c To Input CGST A/c	Dr.		34,200	7.200
	To Input IGST A/c				27,000
	(Being set off against CGST ouput				21,000
	made)				
(vii)	Output SGST A/c	Dr.		7,200	
()	To Input SGST A/c			,	7,200
	(Being set off against SGST output	t			ŕ
	made)				
(viii)	Output IGST A/c	Dr.		36,200	
	To Input IGST A/c				36,000
	(Being set off against SGST outpu	t			
	made)				
(ix)	Output CGST A/c	Dr.		1,800	
	Output SGST A/c			28,800	
	To Electronic Cash Ledger A/c				30,600
	(Being final payment made)				

Working Notes:

Calculation Sheet

Particulars	CGST	SGST	IGST
Output liability	36,000	36,000	36,000
Loss : Input tax Credit			
CGST	7,200		
SGST		7,200	
IGST	27,000		36,000
Amount Payable	1,800	28,800	NIL

• Any IGST credit will first be applied to set off IGST and then CGST. Balance, if any, will be applied to set off SGST.

3.5 The Ledger

The ledger is the principal book of accounting system. It contains different accounts where transactions relating to that account are recorded. A ledger is the collection of all the accounts, debited or credited, in the journal proper and various special journal (about which you will learn in chapter 4). A ledger may be in the form of bound register, or cards, or separate sheets may be maintained in a loose leaf binder. In the ledger, each account is opened preferably on separate page or card.

Utility

A ledger is very useful and is of utmost importance in the organisation. The net result of all transactions in respect of a particular account on a given date can be ascertained only from the ledger. For example, the management on a particular date wants to know the amount due from a certain customer or the amount the firm has to pay to a particular supplier, such information can be found only in the ledger. Such information is very difficult to ascertain from the journal because the transactions are recorded in the chronological order and defies classification. For easy posting and location, accounts are opened in the ledger in some definite order. For example, they may be opened in the same order as they appear in the profit and loss account and in balance sheet. In the beginning, an index is also provided. For easy identification, in big organisations, each account is also allotted a code number.

Format of the account is shown in figure 3.6.

Name of the Account

Dr.							Cr.
Date	Particulars	J.F.	Amount ₹	Date	Particulars	J.F.	Amount ₹

Fig. 3.6: Showing format of a ledger

According to this format the columns will contain the information as given below:

An account is debited or credited according to the rules of debit and credit already explained in respect of each category of account.

Title of the account: The Name of the item is written at the top of the format as the title of the account. The title of the account ends with suffix 'Account'.

Dr./Cr.: Dr. means Debit side of the account that is left side and Cr. means Credit side of the account, i.e. right side.

Date: Year, Month and Date of transactions are posted in chronological order in this column.

Particulars: Name of the item with reference to the original book of entry is written on debit/credit side of the account.

Journal Folio: It records the page number of the original book of entry on which relevant transaction is recorded. This column is filled up at the time of posting.

Amount: This column records the amount in numerical figure, corresponding to what has been entered in the amount column of the original book of entry.

Test Your Understanding - III

Choose the Correct Answer:

- 1. The ledger folio column of journal is used to:
 - (a) Record the date on which amount posted to a ledger account.
 - (b) Record the number of ledger account to which information is posted.
 - (c) Record the number of amounts posted to the ledger account.
 - (d) Record the page number of the ledger account.
- 2. The journal entry to record the sale of services on credit should include:
 - (a) Debit to debtors and credit to capital.
 - (b) Debit to cash and Credit to debtors.
 - (c) Debit to fees income and Credit to debtors.
 - (d) Debit to debtors and Credit to fees income.
- 3. The journal entry to record purchase of equipment for ₹ 2,00,000 cash and a balance of ₹ 8,00,000 due in 30 days include:
 - (a) Debit equipment for ₹2,00,000 and Credit cash ₹2,00,000.

- (b) Debit equipment for ₹10,00,000 and Credit cash ₹2,00,000 and creditors ₹8,00,000.
- (c) Debit equipment ₹ 2,00,000 and Credit debtors ₹ 8,00,000.
- (d) Debit equipment ₹ 10,00,000 and Credit cash ₹ 10,00,000.
- 4. When an entry is made in journal:
 - (a) Assets are listed first.
 - (b) Accounts to be debited listed first.
 - (c) Accounts to be credited listed first.
 - (d) Accounts may be listed in any order.
- 5. If a transaction is properly analysed and recorded:
 - (a) Only two accounts will be used to record the transaction.
 - (b) One account will be used to record transaction.
 - (c) One account balance will increase and another will decrease.
 - (d) Total amount debited will equals total amount credited.
- 6. The journal entry to record payment of monthly bill will include:
 - (a) Debit monthly bill and Credit capital.
 - (b) Debit capital and Credit cash.
 - (c) Debit monthly bill and Credit cash.
 - (d) Debit monthly bill and Credit creditors.
- 7. Journal entry to record salaries will include:
 - (a) Debit salaries Credit cash.
 - (b) Debit capital Credit cash.
 - (c) Debit cash Credit salary.
 - (d) Debit salary Credit creditors.

Distinction between Journal and Ledger

The Journal and the Ledger are the most important books of the double entry mechanism of accounting and are indispensable for an accounting system. Following points of comparison are worth noting:

- 1. The Journal is the book of *first* entry (original entry); the ledger is the book of *second* entry.
- 2. The Journal is the book for *chronological* record; the ledger is the book for *analytical* record.
- 3. The Journal, as a book of source entry, gets greater importance as *legal evidence* than the ledger.
- 4. *Transaction* is the basis of classification of data within the Journal; *Account* is the basis of classification of data within the ledger.
- 5. Process of recording in the Journal is called Journalising; the process of recording in the ledger is known as *Posting*.

3.5.1 Classification of Ledger Accounts

We have seen earlier that all ledger accounts are put into five categories namely, assets, liabilities, capital, revenues/gains and expense losses. All these accounts may further be put into two groups, i.e. permanent accounts and temporary accounts. All permanent accounts are balanced and carried forward to the next accounting period. The temporary accounts are closed at the end of the accounting period by transferring them to the trading and profit and loss account. All permanent accounts appears in the balance sheet. Thus, all assets, liabilities and capital accounts are permanent accounts and all revenue and expense accounts are temporary accounts. This classification is also relevant for preparing the financial statements.

3.6 Posting from Journal

Posting is the process of transferring the entries from the books of original entry (journal) to the ledger. In other words, posting means grouping of all the transactions in respect to a particular account at one place for meaningful conclusion and to further the accounting process. Posting from the journal is done periodically, may be, weekly or fortnightly or monthly as per the requirements and convenience of the business.

The complete process of posting from journal to ledger has been discussed below:

- Step 1: Locate in the ledger, the account to be debited as entered in the journal.
- Step 2: Enter the date of transaction in the date column on the debit side.
- Step 3: In the 'Particulars' column write the name of the account through which it has been debited in the journal. For example, furniture sold for $\cosh \stackrel{?}{_{\sim}} 34,000$. Now, in cash account on the debit side in the particulars column 'Furniture' will be entered signifying that cash is received from the sale of furniture. In Furniture account, in the ledger on the credit side is the particulars column, the word, cash will be recorded. The same procedure is followed in respect of all the entries recorded in the journal.
- Step 4: Enter the page number of the journal in the folio column and in the journal write the page number of the ledger on which a particular account appears.
- Step 5: Enter the relevant amount in the amount column on the debit side.

It may be noted that the same procedure is followed for making the entry on the credit side of that account to be credited. An account is opened only once in the ledger and all entries relating to a particular account is posted on the debit or credit side, as the case may be.

We will now see how the transactions listed in example on *page 46-47* are posted to different accounts from the journal.

Cash Account

Dr.							Cr.
Date	Particulars	J.F.	Amount	Date	Particulars	J.F.	Amount
			₹				₹
	Capital		5,00,000		Bank		4,80,000
					Plant and		10,000
					Machinery		

Capital Account

Dr.							Cr.
Date	Particulars	J.F.	Amount ₹	Date	Particulars	J.F.	Amount ₹
					Cash		5,00,000

Bank Account

Dr.	Cr.

Date	Particulars	J.F.	Amount ₹	Date	Particulars	J.F.	Amount ₹
	Cash		4,80,000		Furniture		60,000

Furniture Account

Dr.			_		_		Cr.
Date	Particulars	J.F.	Amount ₹	Date	Particulars	J.F.	Amount ₹
	Bank		60,000				

Plant and Machinery Account

Dr.							Cr.
Date	Particulars	J.F.	Amount	Date	Particulars	J.F.	Amount
			₹				₹
	Cash		10,000				
	Ramiee lal		1.15.000	l			

Ramjee Lal's Account

Dr.							Cr.
Date	Particulars	J.F.	Amount ₹	Date	Particulars	J.F.	Amount ₹
					Plant and Machinery		1,15,000

Purchases Account

Dr.	Cr.

Date	Particulars	J.F.	Amount ₹	Date	Particulars	J.F.	Amount ₹
	Sumit Traders		55,000				

Sumit Traders Account

Dr. Cr.

Date	Particulars	J.F.	Amount ₹	Date	Particulars	J.F.	Amount ₹
					Purchases		55,000

Rajani Enterprises Account

Dr. Cr.

Date	Particulars	J.F.	Amount ₹	Date	Particulars	J.F.	Amount ₹
	Sales		35,000				

Sales Account

Dr.							Cr.
Date	Particulars	J.F.	Amount ₹	Date	Particulars	J.F.	Amount ₹
					Rajani Enter prises		35,000

Test Your Understanding - IV

Fill in the blanks:

- 1. Issued a cheque for ₹8,000 to pay rent. The account to be debited is
- 2. Collected ₹ 35,000 from debtors. The account to be credited is
- 3. Purchased office stationary for ₹ 18,000. The account to be credited is
- 4. Purchased new machine for ₹ 1,70,000 and issued cheque for the same. The account to be debited is
- 5. Issued cheque for ₹ 70,000 to pay off on of the creditors. The account to be debited is
- 6. Returned damaged office stationary and received ₹ 50,000. The account to be credited is
- 7. Provided services for ₹65,000 on credit. The account to be debited is

Illustration 4

Journalise the following transactions of M/s Mallika Fashion House and post the entries to the Ledger:

Date	Details	Amount
2017		₹
June 05	Business started with cash	2,00,000
June 08	Opened a bank account with Syndicate Bank	80,000
June 12	Goods purchased on credit from M/s Gulmohar Fashion House	30,000
June 12	Purchase office machines, paid by cheque	20,000
June 18	Rent paid by cheque	5,000
June 20	Sale of goods on credit to M/s Mohit Bros	10,000
June 22	Cash sales	15,000
June 25	Cash paid to M/s Gulmohar Fashion House	30,000
June 28	Received a cheque from M/s Mohit Bros	10,000
June 30	Salary paid in cash	6,000

Solution

(i) Recording the transactions

Books of Mallika Fashion House Journal

Date	Particulars		L.F.	Debit	Credit
				Amount	Amount
				₹	₹
2017					
June 05	, -	Dr.		2,00,000	
	To Capital A/c				2,00,000
	(Business started with cash)				
June 08	Bank A/c	Dr.		80,000	
	To Cash A/c				80,000
	(Opened a current account with				
	syndicate bank)				
June 12	Purchases A/c	Dr.]	30,000	
	To Gulmohar Fashion House A/	'c			30,000
	(Goods purchased on credit)				
June 12	Office Machines A/c	Dr.		20,000	
	To Bank A/c				20,000
	(Office machine purchased)				
June 18	Rent A/c	Dr.]	5,000	
	To Bank A/c				5,000
	(Rent paid)				
June 20	Mohit Bros A/c	Dr.	1	10,000	
	To Sales A/c				10,000
	(Goods sold on credit)				
	Total c/f]	3,45,000	3,45,000

	Total b/f		3,45,000	3,45,000
June 22	Cash A/c To Sales A/c (Goods sold for cash)	Dr.	15,000	15,000
June 25	Gulmohar Fashion House A/c To Cash A/c (Cash paid to Gulmohar Fashion House)	Dr.	30,000	30,000
June 28	Bank A/c To Mohit Bros A/c (Payment received in full and final settlement)	Dr.	10,000	10,000
June 30	Salary A/c To Cash A/c (Monthly salary paid)	Dr.	6,000	6,000
	Total		4,06,000	4,06,000

(ii) Posting in the Ledger Book

Cash Account

Dr.							Cr.
Date	Particulars	J.F.	Amount	Date	Particulars	J.F.	Amount
			₹				₹
2017				2017			
June 5	Capital		2,00,000	June 8	Bank		80,000
June 22	Sales		15,000	June 25	Gulmohar		30,000
					Fashion House		
				June 30	Salary		6,000

Capital Account

Dr.						_	Cr.
Date	Particulars	J.F.	Amount ₹	Date	Particulars	J.F.	Amount ₹
				<i>2017</i> June 5	Cash		2,00,000

Bank Account

Dr.							Cr.
Date	Particulars	J.F.	Amount	Date	Particulars	J.F.	Amount
			₹				₹
2017				2017			
June 08 June 28	Cash Mohit Bros.		·	June 12 June 18	Office Machines Rent		30,000 5,000

Purchases Account

Dr	Cr

Date	Particulars	J.F.	Amount ₹	Date	Particulars	J.F.	Amount ₹
2017				2017			
June 12	Gulmohar Fashion House		30,000				

Gulmohar Fashion House Account

Dr. Cr.

Date	Particulars	J.F.	Amount ₹	Date	Particulars	J.F.	Amount ₹
2017 June 25	Cash		30,000	<i>2017</i> June 12	Purchases		30,000

Office Machines Account

Date	Particulars	J.F.	Amount ₹	Date	Particulars	J.F.	Amount ₹
2017 June 12	Bank		20,000				

Rent Account

Dr. Cr.

Date	Particulars	J.F.	Amount ₹	Date	Particulars	J.F.	Amount ₹
2017 June 18	Bank		5,000				

Mohit Bros. Account

Dr. Cr.

Date	Particulars	J.F.	Amount ₹	Date	Particulars	J.F.	Amount ₹
2017 June 20	Sales		10,000	2017 June 28	Cash		10,000

Sales Account

Dr. Cr.

Date	Particulars	J.F.	Amount	Date Particulars		J.F.	Amount
			₹				₹
2017				2017			
June 20				June 20	Mohit Bros.		10,000
				June 22	Cash		15,000

Salary Account

Dr. Cr.

Date	Particulars	J.F.	Amount ₹	Date	Particulars	J.F.	Amount ₹
2017 June 30	Cash		6,000				

Illustration 5

Journalise the following transactions of M/s Time Zone and post them to the ledger accounts :

Date 2017	Details	Amount ₹
Dec. 01	Business started with cash	1,20,000
Dec. 02	Opened a bank account with ICICI	4,00,00
Dec. 04	Goods purchased for cash	12,000
Dec. 10	Paid cartage	500
Dec. 12	Goods sold on credit to M/s Lara India	25,000
Dec. 14	Cash received from M/s Lara India	10,000
Dec. 16	Goods returned from Lara India	3,000
Dec. 18	Paid trade expenses	700
Dec. 19	Goods purchased on credit from Taranum	32,000
Dec. 20	Cheque received from M/s Lara India for final settlement	11,500
	and deposited sameday into bank	
Dec. 22	Goods returned to Taranum	1,500
Dec. 24	Paid for stationery	1,200
Dec. 26	Cheque given to Taranum on account	20,000
Dec. 28	Paid rent by cheque	4,000
Dec. 29	Drew cash for personal use	10,000
Dec. 30	Cash sales	12,000
Dec. 31	Goods sold to M/s Rupak Traders	11,000

Solution

Books of Time Zone Journal

Date	Particulars		L.F.	Debit	Credit
				Amount	Amount
				₹	₹
2017					
Dec. 01	Cash A/c	Dr.		1,20,000	
	To Capital A/c				1,20,000
	(Business started with cash)				
02	Bank A/c	Dr.		40,000	
	To Cash A/c				40,000
	(Opened a current account with				
	ICICI bank)				
04	Purchases A/c	Dr.		12,000	
	To Cash A/c				12,000
	(Goods purchased for cash)				
	Total c/f			1,72,000	1,72,000

	Total b/f	:	1,72,000	1,72,000
10	Cartage A/c To Cash A/c (Cartage paid)	Dr.	500	500
12	Lara India A/c To Sales A/c (Goods sold on credit)	Dr.	25,000	25,000
14	Cash A/c To Lara India A/c (Cash received from Lara India)	Dr.	10,000	10,000
16	Sales Return A/c To Lara India A/c (Goods returned from Lara India)	Dr.	3,000	3,000
18	Trade Expenses A/c To Cash A/c (Trade expenses paid)	Dr.	700	700
19	Purchases A/c To Tranum's A/c (Goods purchased on credit)	Dr.	32,000	32,000
20	Bank A/c Discount A/c To Lara India A/c (Cheque received for final settlem	Dr. Dr. nent)	11,500 500	12,000
22	Taranum's A/c To Purchase Return's A/c (Goods returned to Tranum)	Dr.	1,500	1,500
24	Stationery A/c To Cash A/c (Cash paid for stationery)	Dr.	1,200	1,200
26	Taranum's A/c To Bank A/c (Cheque given to Tranum)	Dr.	20,000	20,000
28	Rent A/c To Bank A/c (Rent paid by cheque)	Dr.	4,000	4,000
29	Drawings A/c To Cash A/c (Cash withdrawn for personal use	Dr.	10,000	10,000
30	Cash A/c To Sales A/c (Goods sold for cash)	Dr.	12,000	12,000
31	Rupak Trader A/c To Sales A/c (Goods sold on credit)	Dr.	11,000	11,000
	Total		3,14,900	3,14, 900

Posting in the Ledger Book :

Cash Account

Dr.							Cr.
Date	Particulars	J.F.	Amount ₹	Date	Particulars	J.F.	Amount ₹
2017				2017			
Dec. 01	Capital		1,20,000	Dec. 02	Bank		40,000
Dec. 14	Lara India		10,000	Dec. 04	Purchase		12,000
Dec. 30	Sales		12,000	Dec. 10	Cartage		500
				Dec. 18	Trade		700
				l	Expenses		
				Dec. 24.	Stationery		1,200
				Dec. 29	Drawings		1,000

Capital Account

Dr.			•				Cr.	
Date	Particulars	J.F.	Amount ₹	Date	Particulars	J.F.	Amount ₹	
				2017 Dec.01	Cash		1,20,000	

Bank Account

Dr. Cr.

Date	Particulars	J.F.	Amount	Date	Particulars	J.F.	Amount
			₹				₹
2017				2017			
Dec.02	Cash		40,000	Dec.26	Taranum's		20,000
Dec.20	Lara India		11,500	Dec.28	Rent		4,000

Purchases Account

Dr. Cr.

Date	Particulars	J.F.	Amount	Date	Particulars	J.F.	Amount
			₹				₹
2017							
Dec.04	Cash		12,000				
Dec.19	Taranum		32,000				
			·				

Cartage Account

Dr.							Cr.
Date	Particulars	J.F.	Amount ₹	Date	Particulars	J.F.	Amount ₹
2017 Dec.10	Cash		500				

Lara India Account

Dr.	Cr.
Dr.	Cr.

Date	Particulars	J.F.	Amount ₹	Date	Particulars	J.F.	Amount ₹
2017 Dec.12	Sales		25,000	2017 Dec. 14 Dec. 16 Dec. 20	Cash Sales return Bank Discount		10,000 3,000 11,500 500

Sales Account

Dr. Cr.

Date	Particulars	J.F.	Amount	Date	Particulars	J.F.	Amount
			₹				₹
				2017			
				Dec.12	Lara India		25,000
				Dec.30	Cash		12,000
				Dec.31	Rupak Traders		11,000

Sales Return Account

Dr. Cr.

Date	Particulars	J.F.	Amount ₹	Date	Particulars	J.F.	Amount ₹
2017 Dec.16	Lara India		3,000				

Trade Expenses Account

Dr. Cr.

Date	Particulars	J.F.	Amount ₹	Date	Particulars	J.F.	Amount ₹
2017 Dec.18	Cash		700				

Taranum Account

Dr. Cr.

Date	Particulars	J.F.	Amount ₹	Date	Particulars	J.F.	Amount ₹
2017 Dec.22	Purchase Return		1,500	2017 Dec.19	Purchase		32,000
Dec.26	Bank		20,000				

Dr.

Cr.

Discount Paid Account

Dr.							Cr.
Date	Particulars	J.F.	Amount ₹	Date	Particulars	J.F.	Amount ₹
2017 Dec.20	Lara India		500				

Purchases Return Account

Dr.							Cr.
Date	Particulars	J.F.	Amount ₹	Date	Particulars	J.F.	Amount ₹
				2017 Dec.22	Taranum		1.500

Stationery Account

Dr.						_	Cr.
Date	Particulars	J.F.	Amount ₹	Date	Particulars	J.F.	Amount ₹
			\				\ \ \
2017							
Dec.	Cash		1,200				

Rent Account

ы.							<u> </u>
Date	Particulars	J.F.	Amount	Date	Particulars	J.F.	Amount
			₹				₹
2017							
Dec. 28	Bank		4,000				

Drawings Account

Date	Particulars	J.F.	Amount ₹	Date	Particulars	J.F.	Amount ₹
2017 Dec. 29	Cash		10,000				

Rupak Traders Account

Dr.			-				Cr.
Date	Particulars	J.F.	Amount	Date	Particulars	J.F.	Amount
			₹				₹
2017							
Dec. 31	Sales		11,000				

Test Your Understanding - V

Select Right Answer:

- 1. Voucher is prepared for:
 - (i) Cash received and paid
 - (ii) Cash/Credit sales
 - (iii) Cash/Credit purchase
 - (iv) All of the above
- 2. Voucher is prepared from:
 - (i) Documentary evidence
 - (ii) Journal entry
 - (iii) Ledger account
 - (iv) All of the above
- 3. How many sides does an account have?
 - (i) Two
 - (ii) Three
 - (iii) one
 - (iv) None of These
- 4. A purchase of machine for cash should be debited to:
 - (i) Cash account
 - (ii) Machine account.
 - (iii) Purchase account
 - (iv) None of these
- 5. Which of the following is correct?
 - (i) Liabilities = Assets + Capital
 - (ii) Assets = Liabilities Capital
 - (iii) Capital = Assets Liabilities
 - (iv) Capital = Assets + Liabilities.
- 6. Cash withdrawn by the Proprietor should be credited to:
 - (i) Drawings account
 - (ii) Capital account
 - (iii) Profit and loss account
 - (iv) Cash account
- 7. Find the correct statement:
 - (i) Credit a decrease in assets
 - (ii) Credit the increase in expenses
 - (iii) Debit the increase in revenue
 - (iv) Credit the increase in capital
- 8. The book in which all accounts are maintained is known as:
 - (i) Cash Book
 - (ii) Journal
 - (iii) Purchases Book
 - (iv) Ledger
- 9. Recording of transaction in the Journal is called:
 - (i) Casting
 - (ii) Posting
 - (iii) Journalising
 - (iv) Recording

Key Terms Introduced in the Chapter

- Source Documents
- Accounting Equation
- Books of Original Entry
- Journalising and Posting
- Double Entry Book Keeping-
- Credit
- Debit
- Account.
- Ledger
- Journal

Summary with Reference to Learning Objectives

- 1. *Meaning of source documents*: Various business documents such as invoice, bills, cash memos, vouchers, which form the basis and evidence of a business transaction recorded in the books of account, are called source documents.
- 2. Meaning of accounting equation: A statement of equality between debits and credits signifying that the assets of a business are always equal to the total liabilities and capital.
- 3. Rules of debit and credit: An account is divided into two sides. The left side of an account is known as debit and the credit. The rules of debit and credit depend on the nature of an account. Debit and Credit both represent either increase or decrease, depending on the nature of an account. These rules are summarised as follows:

Name of an account	Debit	Credit
Assets	Increase	Decrease
Liabilities	Decrease	Increase
Capital	Decrease	Increase
Revenues	Decrease	Increase
Expenses	increase	Decrease

- 4. Books of Original entry: The transactions are first recorded in these books in a chronological order. Journal is one of the books of original entry. The process of recording entries in the journal is called *journalising*.
- 5. *Ledger*: A book containing all accounts to which entries are transferred from the books of original entry. *Posting* is process of transferring entries from books of original entry to the ledger.

Questions for Practice

Short Answers

- 1. State the three fundamental steps in the accounting process.
- 2. Why is the evidence provided by source documents important to accounting?
- 3. Should a transaction be first recorded in a journal or ledger? Why?
- 4. Are debits or credits listed first in journal entries? Are debits or credits indented?
- 5. Why are some accounting systems called double accounting systems?
- 6. Give a specimen of an account.

- 7. Why are the rules of debit and credit same for both liability and capital?
- 8. What is the purpose of posting J.F numbers that are entered in the journal at the time entries are posted to the accounts.
- 9. What entry (debit or credit) would you make to: (a) increase revenue (b) decrease in expense, (c) record drawings (d) record the fresh capital introduced by the owner.
- 10. If a transaction has the effect of decreasing an asset, is the decrease recorded as a debit or as a credit? If the transaction has the effect of decreasing a liability, is the decrease recorded as a debit or as a credit?

Long Answers

- 1. Describe the events recorded in accounting systems and the importance of source documents in those systems?
- 2. Describe how debits and credits are used to analyse transactions.
- 3. Describe how accounts are used to record information about the effects of transactions?
- 4. What is a journal? Give a specimen of journal showing at least five entries.
- 5. Differentiate between source documents and vouchers.
- 6. Accounting equation remains intact under all circumstances. Justify the statement with the help of an example.
- 7. Explain the double entry mechanism with an illustrative example.

Numerical Questions

Analysis of Transactions

- 1. Prepare accounting equation on the basis of the following:
 - (a) Harsha started business with cash ₹2.00.000
 - (b) Purchased goods from Naman for cash ₹ 40,000
 - (c) Sold goods to Bhanu costing ₹10,000/-₹12,000
 - (d) Bought furniture on credit ₹7.000

(Ans: Asset = cash ₹ 1,60,000 + Goods ₹ 30,000 + Debtors ₹ 12,000 + Furniture ₹ 7,000 = ₹ 2,09,000; Liabilities = Creditors ₹ 7,000 + Capital ₹ 2,02,000 = ₹ 2,09,000)

- 2. Prepare accounting equation from the following:
 - (a) Kunal started business with cash ₹2,50000
 - (b) He purchased furniture for cash ₹ 35.000
 - (c) He paid commission ₹2,000

	(d) He purchases goods on credit	₹40,000
	(e) He sold goods (Costing ₹20,000) for cash	₹26,000
	(<i>Ans:</i> Asset = Cash ₹ 2,39,000 + Furniture ₹ 35,000 + Go ₹ 2,94,000; Liabilities = Creditors ₹ 40,000 + Capital ₹ 2,54,0	
3.	Mohit has the following transactions, prepare accounting	equation:
	(a) Business started with cash	₹1,75,000
	(b) Purchased goods from Rohit	₹50,000
	(c) Sales goods on credit to Manish (Costing ₹ 17,500)	₹20,000
	(d) Purchased furniture for office use	₹10,000
	(e) Cash paid to Rohit in full settlement	₹48,500
	(f) Cash received from Manish	₹20,000
	(g) Rent paid	₹1,000
	(h) Cash withdrew for personal use	₹3,000
	(Ans: Cash ₹ 1,32,500 + Goods ₹ 32,500 + Furni = ₹ 1,75,000; Liabilition = Capital ₹ 1,75,000)	ture ₹ 10,000
4.	Rohit has the following transactions:	
	(a) Commenced business with cash	₹1,50,000
	(b) Purchased machinery on credit	₹40,000
	(c) Purchased goods for cash	₹20,000
	(d) Purchased car for personal use	₹80,000
	(e) Paid to creditors in full settlement	₹38,000
	(f) Sold goods for cash costing ₹ 5,000	₹4,500
	(g) Paid rent	₹1,000
	(h) Commission received in advance	₹2,000
	Prepare the Accounting Equation to show the effect of the about the assets, liabilities and capital.	ove transactions
	(Ans: Assets = Cash ₹ 17,500 + Machine ₹ 40,000 + 0 = ₹ 72,500; Liabilities = Commission ₹ 2,000 + Ca = ₹ 72,500)	
5.	Use accounting equation to show the effect of the following M/s Royal Traders:	transactions of
	(a) Started business with cash	₹1,20,000
	(b) Purchased goods for cash	₹10,000
	(c) Rent received	₹5,000
	(d) Salary outstanding	₹2,000
	(e) Prepaid Insurance	₹1,000
	(f) Received interest	₹700

(g) Sold goods for cash (Costing ₹ 5,000) ₹ 7,000 (h) Goods destroyed by fire ₹ 500

(*Ans:* Assets = Cash ₹ 1,21,200 + Goods ₹ 4,500 + Prepaid insurance ₹ 1,000; Liabilities = Outstanding salary ₹ 2,000 + Capital ₹ 1,25,200)

- 6. Show the accounting equation on the basis of the following transaction:
 - (a) Udit started business with:

	(i) Cash	₹ 5,00,000
	(ii) Goods	₹1,00,000
(b)	Purchased building for cash	₹2,00,000
(c)	Purchased goods from Himani	₹ 50,000
(d)	Sold goods to Ashu (Cost ₹ 25,000)	₹36,000
(e)	Paid insurance premium	₹3,000
(f)	Rent outstanding	₹5,000
(g)	Depreciation on building	₹8,000
(h)	Cash withdrawn for personal use	₹20,000
(i)	Rent received in advance	₹5,000
(j)	Cash paid to himani on account	₹20,000
(k)	Cash received from Ashu	₹30,000

(Ans: Assets = Cash ₹ 2,92,000 + Goods ₹ 1,25,000 + Building ₹ 1,92,000 + Debtors ₹ 6,000 = 6,15,000: Laibilities = Creditors ₹ 30,000 + Outstanding Rent ₹ 5,000 + Accounts receiavable ₹ 5,000 + Capital ₹ 5,75,000 = ₹ 6,15,000)

7. Show the effect of the following transactions on Assets, Liabilities and Capital through accounting equation:

•	g	
(a)	Started business with cash	₹1,20,000
(b)	Rent received	₹ 10,000
(c)	Invested in shares	₹50,000
(d)	Received dividend	₹5,000
(e)	Purchase goods on credit from Ragani	₹35,000
(f)	Paid cash for house hold Expenses	₹7,000
(g)	Sold goods for cash (costing ₹10,000)	₹ 14,000
(h)	Cash paid to Ragani	₹35,000
(i)	Deposited into bank	₹20,000

(Ans: Assets = Cash ₹ 37,000 + Shares ₹ 50,000 + Goods ₹ 25,000 + Bank ₹ 20,000 = ₹ 1,32,000; Liabilities = Capital ₹ 1,32,000)

- 8. Show the effect of following transaction on the accounting equation:
 - (a) Manoj started business with

(i)	Cash	₹2,30,000
(ii)	Goods	₹1,00,000
(iii)	Building	₹2,00,000

(b)	He purchased goods for cash	₹50,000			
(c)	He sold goods (costing ₹20,000)	₹35,000			
(d)	He purchased goods from Rahul	₹55,000			
(e)	He sold goods to Varun (Costing ₹ 52,000)	₹60,000			
(f)	He paid cash to Rahul in full settlement	₹53,000			
(g)	Salary paid by him	₹20,000			
(h)	Received cash from Varun in full settlement	₹59,000			
(i)	Rent outstanding	₹3,000			
(j)	Prepaid Insurance	₹2,000			
(k)	Commission received by him	₹ 13, 000			
(1)	Amount withdrawn by him for personal use	₹20,000			
(m)	Depreciation charge on building	₹10,000			
(n)	Fresh capital invested	₹50,000			
(o)	Purchased goods from Rakhi	₹10,000			
(<i>Ans</i> : Assets = Cash ₹ 2,42,000 + Goods ₹ 1,43,000 +Building ₹1,90,000 + Prepaid Insurouce ₹ 2,000 = ₹ 5,77,000; Liabilities = Outstanding Rent ₹ 3,000 + Creditor ₹ 10,000 + Capital ₹ 5,64,000 = ₹ 5,77,000)					

9. Transactions of M/s Vipin Traders are given below.

Show the effects on Assets, Liabilities and Capital with the help of accounting Equation.

(a)	Business started with cash	₹1,25,000	
(b)	Purchased goods for cash	₹50,000	
(c)	Purchase furniture from R.K. Furniture	₹10,000	
(d)	Sold goods to Parul Traders (Costing ₹ 7,000 vide bill no. 5674)	₹9,000	
(e)	Paid cartage	₹ 100	
(f)	Cash Paid to R.K. furniture in full settlement	₹9,700	
(g)	Cash sales (costing ₹10,000)	₹12,000	
(h)	Rent received	₹4,000	
(i)	Cash withdrew for personal use	₹3,000	
(Ans: Asset = cash ₹ 78,200 + Goods ₹ 33,000 + Furniture ₹ 10,000 Debtors ₹ 9,000 = ₹ 1,30,200; Liabilities = Capital ₹ 1,30,200)			

- 10. Bobby opened a consulting firm and completed these transactions during November, 2017:
 - (a) Invested $\ref{4,00,000}$ cash and office equipment with $\ref{1,50,000}$ in a business called Bobbie Consulting.
 - (b) Purchased land and a small office building. The land was worth $\stackrel{?}{\stackrel{?}{$\sim}}$ 1,50,000 and the building worth $\stackrel{?}{\stackrel{?}{\stackrel{?}{$\sim}}}$ 3, 50,000. The purchase price was

paid with $\stackrel{?}{\sim} 2,00,000$ cash and a long term note payable for $\stackrel{?}{\sim} 3,00,000$.

- (c) Purchased office supplies on credit for ₹ 12,000.
- (d) Bobbie transferred title of motor car to the business. The motor car was worth $\ref{90,000}$.
- (e) Purchased for ₹30,000 additional office equipment on credit.
- (f) Paid ₹ 75,00 salary to the office manager.
- (g) Provided services to a client and collected ₹ 30,000
- (h) Paid ₹ 4,000 for the month's utilities.
- (i) Paid supplier created in transaction c.
- (j) Purchase new office equipment by paying $\stackrel{?}{\stackrel{?}{$\sim}} 93,000$ cash and trading in old equipment with a recorded cost of $\stackrel{?}{\stackrel{?}{$\sim}} 7,000$.
- (k) Completed services of a client for $\stackrel{?}{\scriptstyle{\checkmark}}$ 26,000. This amount is to be paid within 30 days.
- (l) Received ₹ 19,000 payment from the client created in transaction k.
- (m) Bobby withdrew ₹20,000 from the business.

Analyse the above stated transactions and open the following **T**-accounts: Cash, client, office supplies, motor car, building, land, long term payables, capital, withdrawals, salary, expense and utilities expense.

Journalising

0017

11. Journalise the following transactions in the books of Himanshu:

2017		₹
Dec.01	Business started with cash	75,000
Dec.07	Purchased goods for cash	10,000
Dec.09	Sold goods to Swati	5,000
Dec.12	Purchased furniture	3,000
Dec.18	Cash received from Swati In full settlement	4,000
Dec.25	Paid rent	1,000
Dec.30	Paid salary	1,500
Enter the fol	Harring Transactions in the Jarrenal of Mudit	

12. Enter the following Transactions in the Journal of Mudit:

	₹
Commenced business with cash	1,75,000
Building	1,00,000
Goods purchased for cash	75,000
Sold goods to Ramesh	30,000
Paid wages	500
Sold goods for cash	10,000
Paid for trade expenses	700
	Building Goods purchased for cash Sold goods to Ramesh Paid wages Sold goods for cash

Jan. 12

Dec.20

Dec.22

Dec.23

Dec.25

Dec.26

Dec.28

Dec.29

Dec.31

29.500

10,000

2,000

16,000

10.000

2.000

10,000

1,200

4.500

		Discount allowed	500
	Jan.14	Goods purchased for Sudhir	27,000
	Jan.18	Cartage paid	1,000
	Jan.20	Drew cash for personal use	5,000
	Jan.22	Goods use for house hold	2,000
	Jan.25	Cash paid to Sudhir	26,700
		Discount allowed	300
13.	Journalise t	he following transactions:	
	2017		₹
	Dec. 01	Hema started business with cash	1,00,000
	Dec. 02	Open a bank account with SBI	30,000
	Dec. 04	Purchased goods from Ashu	20,000
	Dec.06	Sold goods to Rahul for cash	15,000
	Dec.10	Bought goods from Tara for cash	40,000
	Dec.13	Sold goods to Suman	20,000
	Dec.16	Received cheque from Suman	19,500
		Discount allowed	500

Cash received from Ramesh

14. Jouranlise the following transactions in the books of Harpreet Bros.:

Paid telephone expenses by cheque

Cheque given to Ashu on account

Machine purchased from Parigya

(a) ₹1,000 due from Rohit are now bad debts.

Rent paid by cheque

Deposited into bank

Trade expenses

Paid salary

(b) Goods worth ₹2,000 were used by the proprietor.

Cheque issued to Parigya

- (c) Charge depreciation @ 10% p.a for two month on machine costing ₹30,000.
- (d) Provide interest on capital of $\ref{1,50,000}$ at 6% p.a. for 9 months.
- (e) Rahul become insolvent, who owed is ₹ 2,000 a final dividend of 60 paise in a rupee is received from his estate.
- 15. Prepare Journal from the transactions given below:
 - (a) Cash paid for installation of machine ₹ 500(b) Goods given as charity ₹ 2,000

	(c)	Interest capital v	charge on capital @7% p.a. when total were	₹70,000
	(d)	Received	d₹1,200 of a bad debts written-off last year.	
	(e)	Goods d	estroyed by fire	₹2,000
	(f)	Rent ou	tstanding	₹1,000
	(g)	Interest	on drawings	₹900
	(h) Sudhir Kumar who owed me ₹ 3,000 has failed to pay the arr pays me a compensation of 45 paise in a rupee.			nount. He
	(i)	Commis	sion received in advance	₹7,000
Postii	na			
16.		rnalise tl	ne following transactions, post to the ledger:	
	201			₹
	Nov	. 01	Business started with (i) Cash	1,50,000
			(ii) Goods	50,000
	Nov	. 03	Purchased goods from Harish	30,000
	Nov	. 05	Sold goods for cash	12,000
	Nov	. 08	Purchase furniture for cash	5,000
	Nov	. 10	Cash paid to Harish on account	15,000
	Nov	. 13	Paid sundry expenses	200
	Nov	. 15	Cash sales	15,000
	Nov	. 18	Deposited into bank	5,000
	Nov	. 20	Drew cash for personal use	1,000
	Nov	. 22	Cash paid to Harish in full settlement of account	14,700
	Nov	. 25	Good sold to Nitesh	7,000
	Nov	. 26	Cartage paid	200
	Nov	. 27	Rent paid	1,500
	Nov	. 29	Received cash from Nitesh	6,800
			Discount allowed	200
	Nov	. 30	Salary paid	3,000
17.		thers and	he following transactions is the journal of M/s Goel d post them to the ledger.	₹
		. 01	Started business with cash	1,65,000
		. 01	Opened bank account in PNB	80,000
		. 02	Goods purchased from Tara	22,000
		. 04	Goods purchased for cash	30,000
		. 03	Goods sold to Naman	12,000
		. 10	Cash paid to Tara	22,000
	Juli		casii paid to Idid	22,000

18

19.

_	,		
	Jan. 15	Cash received from Naman	11,700
		Discount allowed	300
	Jan. 16	Paid wages	200
	Jan. 18	Furniture purchased for office use	5,000
	Jan. 20	withdrawn from bank for personal use	4,000
	Jan. 22	Issued cheque for rent	3,000
	Jan. 23	goods issued for house hold purpose	2,000
	Jan. 24	drawn cash from bank for office use	6,000
	Jan. 26	Commission received	1,000
	Jan. 27	Bank charges	200
	Jan. 28	Cheque given for insurance premium	3,000
	Jan. 29	Paid salary	7,000
	Jan. 30	Cash sales	10,000
	•	entries of M/s Mohit traders, Post them to the Leo	dger
		owing transactions :	
	August 2017	•	₹
	1. Comn	nenced business with cash	1,10,000
	2. Open	ed bank account with H.D.F.C.	50,000
	3. Purch	nased furniture	20,000
	7. Bough	ht goods for cash from M/s Rupa Traders	30,000
	8. Purch	nased good from M/s Hema Traders	42,000
	10. Sold g	goods for cash	30,000
	14. Sold g	goods on credit to M/s. Gupta Traders	12,000
	16. Rent	-	4,000
	18. Paid t	rade expenses	1,000
	20. Receiv	ved cash from Gupta Traders	12,000
	22. Goods	s return to Hema Traders	2,000
	23. Cash	paid to Hema Traders	40,000
	25. Bough	ht postage stamps	100
	30. Paid s	salary to Rishabh	4,000
Journalise the following transaction in the Books of the M/s Bhanu Traders and Post them into the Ledger.			Bhanu
	December,	2017	₹
	1. Started	business with cash	92,000
	2. Deposit	ted into bank	60,000
	4. Bought	goods on credit from Himani	40,000
	6. Purchas	sed goods from cash	20,000
	8. Returne	ed goods to Himani	4,000
		ods for cash	20,000
	14. Cheque	given to Himani	36,000

			Accountancy
	17.	Goods sold to M/s Goyal Traders.	3,50,000
	19.	Drew cash from bank for personal use	2,000
	21.	Goyal traders returned goods	3,500
	22.	Cash deposited into bank	20,000
	26.	Cheque received from Goyal Traders	31,500
	28.	Goods given as charity	2,000
	29.	Rent paid	3,000
	30.	Salary paid	7,000
	31.	Office machine purchased for cash	3,000
20.		rnalise the following transaction in the Book of M/s Beauters. Also post them in the ledger.	i
		Dec. 2017	₹
	1.	Started business with cash	2,00,000
	2.	Bought office furniture	30,000
	3.	Paid into bank to open an current account	1,00,000
	5.	Purchased a computer and paid by cheque	2,50,000
	6.	Bought goods on credit from Ritika	60,000
	8.	Cash sales	30,000
	9.	Sold goods to Karishna on credit	25,000
	12.	Cash paid to Mansi on account	30,000
	14.	Goods returned to Ritika	2,000
	15.	Stationery purchased for cash	3,000
	16.	Paid wages	1,000
	18.	Goods returned by Karishna	2,000
	20.	Cheque given to Ritika	28,000
	22.	Cash received from Karishna on account	15,000
	24.	Insurance premium paid by cheque	4,000
	26.	Cheque received from Karishna	8,000
	28.	Rent paid by cheque	3,000
	29.	Purchased goods on credit from Meena Traders	20,000
	30.	Cash sales	14,000
21.		rnalise the following transaction in the books of Sanjana a them into the ledger :	
		muary, 2017	₹
	1.	Cash in hand	6,000
		Cash at bank	55,000
		Stock of goods	40,000
		Due to Rohan	6,000
		Due from Tarun	10,000

96

3.	Sold goods to Karuna	15,000
4.	Cash sales	10,000
6.	Goods sold to Heena	5,000
8.	Purchased goods from Rupali	30,000
10.	Goods returned from Karuna	2,000
14.	Cash received from Karuna	13,000
15.	Cheque given to Rohan	6,000
16.	Cash received from Heena	3,000
20.	Cheque received from Tarun	10.000
22.	Cheque received from to Heena	2,000
25.	Cash given to Rupali	18,000
26.	Paid cartage	1,000
27.	Paid salary	8,000
28.	Cash sale	7,000
29.	Cheque given to Rupali	12,000
30.	Sanjana took goods for Personal use	4,000
31.	Paid General expense	500

- 22. Record journal entries for the following transactions in the books of Anudeep of Delhi:
 - (a) Bought goods ₹ 2,00,000 from Kanta of Delhi (CGST @ 9%, SGST @ 9%)
 - (b) Bought goods ₹ 1,00,000 for cash from Rajasthan (IGST @ 12%)
 - (c) Sold goods ₹ 1,50,000 to Sudhir of Punjab (IGST @ 18%)
 - (d) Paid for Railway Transport ₹ 10,000 (CGST @ 5%, SGST @ 5%)
 - (e) Sold goods ₹ 1,20,000 to Sidhu of Delhi (CGST @ 9%, SGST @ 9%)
 - (f) Bought Air-Condition for office use ₹ 60,000 (CGST @ 9%, SGST @ 9%)
 - (g) Sold goods ₹ 1,50,000 for cash to Sunil to Uttar Pradesh (IGST 18%)
 - (h) Bought Motor Cycle for business use ₹ 50,000 (CGST 14%, SGST @ 14%)
 - (i) Paid for Broadband services ₹ 4,000 (CGST @ 9%, SGST @ 0%)
 - (j) Bought goods ₹ 50,000 from Rajesh, Delhi (CGST @ 9%, SGST @ 9%)

Checklist to Test Your Understanding

Test Your Understanding - I

1. (iii), 2 (Capital increases by net profit and fresh capital introduced, decreases by drawings and net loss), 3 (No), 4 (ii)

Test Your Understanding - II

- 1. Cash account and capital account, Assets and Liabilities, Assest increase and capital increase.
- 2. Purchase account and Remesh account, Expenses and Liabilities, Expenses and Liabilities increases.

3. Cash account and sales account, Assets and Revenues, Assets and Revenues increases

- 4. Salaries account and cash account, Expense and Assets, Expenses increases Assets decreases.
- 5. Furniture account and Cash account, Asset increases Asset decreases.
- 6. Loan account and Bank, Liability and Asset, Liabilities increases Asset decreases.
- 7. Sarita account and Sales account, Asset and Revenue, Assets decreases Revenue decreases.
- 8. Ramesh account and Cash, liabilities and Assets, Liabilities decreases Assets increases.
- 9. Rent account and Cash account, Expense and Assets, Expenses increases Assets decreases.

Test Your Understanding - III

1(d), 2(d), 3(b), 4(b), 5(d), 6(c), 7(a)

Test your understanding - IV

1. Rent 2. Debtors 3. Cash

4. Machine 5. Creditors 6. Office stationary

7. Debtors

Test Your Understanding - V

1 (iv), 2 (i), 3 (i), 4 (ii), 5 (iii), 6 (iv), 7 (iv), 8 (iv), 9 (iii).