# **Surface Areas and Volumes**

### **OBJECTIVE TYPE QUESTIONS**



cuboid.

Multiple Choice Questions (MCQs)							
<ol> <li>The surface area of a cube whose side is 5 cm is</li> <li>(a) 125 cm<sup>2</sup></li> <li>(b) 28 cm<sup>2</sup></li> </ol>	<ul><li>(a) 144</li><li>(b) 48</li><li>(c) 24</li><li>(d) 104</li><li>11. If each side of a cube is increased by 50%,</li></ul>						
(c) 100 cm <sup>2</sup> (d) 150 cm <sup>2</sup> 2. The total surface area of a cube is 216 cm <sup>2</sup> , its each side is	then the surface area of the cube increases by (a) 50% (b) 100% (c) 125% (d) 150%  12. Find the radius of the base of a right circular cylinder whose curved surface area is 2/3 of the sum of the surface areas of two circular faces. The height of the cylinder is given to be 15 cm.						
<ul> <li>(a) 4 cm</li> <li>(b) 5 cm</li> <li>(c) 6 cm</li> <li>(d) 7 cm</li> <li>3. The total surface area of a cuboid of dimensions x units, y units and z units is sq. units.</li> <li>(a) 4{xy + yz + zx}</li> <li>(b) 2{xy + yz + zx}</li> </ul>							
<ul> <li>(c) 3{xy + yz + zx}</li> <li>(d) none of these</li> <li>4. The lateral surface area of a cube of side</li> </ul>	(a) 22 cm (b) 22.5 cm (c) 20 cm (d) 20.5 cm						
a units is sq. units. (a) $4a^2$ (b) $6a^2$ (c) $a^2$ (d) $a^3$ 5. Number of pair of surfaces of same area in	13. If the total surface area of a cylinder is 550 cm <sup>2</sup> and its base circumference is 50 cm, then the sum of its height and radius is						
a cuboid are (a) 6 (b) 4 (c) 2 (d) 3	(a) 11 cm (b) 50 cm (c) 45 cm (d) 55 cm						
<ul> <li>6. The lateral surface area of a cube of side 6 units is</li> <li>(a) 144 sq. units</li> <li>(b) 154 sq. units</li> <li>(c) 134 sq. units</li> <li>(d) 216 sq. units</li> <li>7. A cuboid is 12 cm long, 9 cm broad and 8</li> </ul>	14. The altitude of a circular cylinder is increased by six times and the base area is decreased by one-ninth of its value. The factor by which the lateral surface area of the cylinder increases, is						
cm high. Its total surface area is (a) 864 cm <sup>2</sup> (b) 552 cm <sup>2</sup> (c) 432 cm <sup>2</sup> (d) 276 cm <sup>2</sup>	(a) $2/3$ (b) $1/2$ (c) $3/2$ (d) $2$ <b>15.</b> The curved surface area of the cone of slant height $x/2$ is $2\pi x$ . Then area of its base is						
8. The side of a cube is 1 cm. The total surface area of the figure formed by joining two such cubes is	(a) $4\pi$ sq. units (b) $4\pi x^2$ sq. units (c) $\pi x^2$ sq. units (d) $16\pi$ sq. units <b>16.</b> The diameters of two cones are equal. If						
(a) $2(2 + 1 + 2) \text{ cm}^2$ (b) $2(2 + 2 + 2) \text{ cm}^2$ (c) $2(1 + 1 + 1) \text{ cm}^2$ (d) $2(1 + 1 + 2) \text{ cm}^2$	their slant heights are in the ratio 5: 4, then the ratio of their curved surface areas is						
<b>9.</b> If each edge of a cuboid of total surface area <i>S</i> is doubled, then total surface area of the resulting cuboid is	<ul> <li>(a) 4:5</li> <li>(b) 25:16</li> <li>(c) 16:25</li> <li>(d) 5:4</li> <li>17. The total surface area of a cone of radius</li> </ul>						
(a) $2S$ (b) $4S$ (c) $6S$ (d) $8S$ 10. If 6 cubes of side 2 cm are joined, then find the total surface area (in cm <sup>2</sup> ) of resulting	'2r' and slant height 'l/2' is  (a) $2\pi r (l+r)$ (b) $\pi r \left(l+\frac{r}{4}\right)$						

(c)  $\pi r (4r + l)$ 

(d)  $2\pi r$ 

(a) $\pi(r_1^2 + r_2^2)$		(a) (c)	3 times 9 times		6 times 27 times	
(c) $2\pi(r_2^2 - r_1^2)$	(d) $\pi(r_2^2 - r_1^2)$	, ,				
19. The ratio of the	radii of two spheres is	<b>28.</b> If the radius and height of a cone are both increased by 10%, then the volume of the cone				
4:5. The ratio of their	<u>_</u>	is approximately increased by				
(a) 4:5	(b) $2:\sqrt{5}$	(a)	10% (b) 21%	(c)	33% (d) 100%	
(c) 5:4	(d) 16:25	29.	If $h$ , $S$ and $V$ d	lenot	te respectively the	
<b>20.</b> The radius of a sp from 7 cm to 14 cm as it. The ratio of the sur	height, curved surface area and volume of a right circular cone, then $3\pi Vh^3 - S^2h^2 + 9V^2$ is equal to					
in the two cases is	race areas of the bandon	_		(0)	$4\pi$ (d) $32\pi^2$	
	(c) 2:3 (d) 2:1	(a)	` *		` ,	
•	$6 \text{ m} \times 5 \text{ m} \times 4 \text{ m}$ . Its with water. The volume	<b>30.</b> The diameter of a sphere is decreased by 25%. By what percentage its volume will decrease?				
of water is (a) 80 m <sup>3</sup> (b) 60 m <sup>3</sup>	(c) $50 \text{ m}^3$ (d) $40 \text{ m}^3$	(a) (c)	25% 43.50%	. ,	57.81% 50%	
	are the areas of three boid, then its volume is (b) $2ABC$	<b>31.</b> A cone, a hemisphere and a cylinder stand on equal bases and have the same height. The ratio of their volumes is				
(c) $\sqrt{ABC}$	(d) $A + B + C$	(a)	1:2:3	(b)	2:1:3	
23. If the areas of t	he adjacent faces of a	(c)	2:3:1	(d)	3:2:1	
rectangular block are its volume is 9000 cm	<ul><li>32. Volume of a hemisphere is 19404 cubic cm.</li><li>The total surface area is</li><li>(a) 2772 sq. cm</li><li>(b) 4158 sq. cm</li></ul>					
shortest edge is (a) 30 cm	(b) 20 cm	(a) (c)	2772 sq. cm 5544 sq. cm			
(c) 15 cm	(d) 10 cm	` ′			cut off from a cube	
	wo cylinders are in the rolumes are in the ratio	of si		me o	f the sphere will be $30\pi \text{ cm}^3$	
20: 27. Then the ratio (a) 25: 9	of their radii is (b) 5:3	(c)	$108\pi~\mathrm{cm}^3$	(d)	$\frac{125\pi}{6}$ cm <sup>3</sup>	
(c) 4:9	(d) 2:3	34.	A cylindrical vess	sel 60	0 cm in diameter is	
increased three times	a circular cylinder is s and the base area is h of its value. The ratio ler is	partially filled with water. A sphere of 60 cm in diameter is gently dropped into the vessel. To what further height will water rise in the cylinder?				
(a) 2:3	(b) 1:2	(a)	15 cm	(b)	30 cm	
(c) 3:1	(d) 2:1	(c)	40 cm	(d)	25 cm	
8			<b>35.</b> The length of diagonal of cube is			
•	and diameter of its base	(11× vo) cm. The volume of the case is				
is 30 cm. Then the vol. (a) 11400 cm <sup>3</sup>	(b) $11560 \text{ cm}^3$	(a)	$2744\sqrt{3}\mathrm{cm}^3$	(b)	$2744~\mathrm{cm}^3$	
(c) $12700 \text{ cm}^3$	(d) $11600 \text{ cm}^3$	(c)	$588~\mathrm{cm}^3$	(d)	$3528~\mathrm{cm}^3$	

27. The radius of a wire is decreased by one-

third. The volume remains same, if the length

will increase

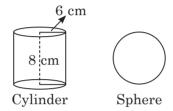
18. The internal and external radii of a hemi-

spherical container are  $r_1$  and  $r_2$  respectively. The curved surface area of the container is

## Case Based MCQs

Case I: Read the following passage and answer the questions from 36 to 40.

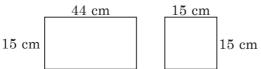
A class teacher brings some clay in the classroom to teach the topic mensuration. First she forms a cylinder of radius 6 cm and height 8 cm and then she moulds that cylinder into sphere.



- **36.** Find the volume of the cylindrical shape.
- (a)  $288 \, \pi \, \text{cm}^3$
- (b)  $244 \text{ m cm}^3$
- (c)  $240 \text{ m cm}^3$
- (d)  $216 \, \pi \, \text{cm}^3$
- **37.** The formula for 'volume of sphere' is
- (a)  $\frac{4}{3}\pi r^2$  (b)  $\pi r^2 h$  (c)  $\frac{4}{3}\pi r^3$  (d)  $\frac{2}{3}\pi r^3$
- 38. When clay changes into one shape to other, which of the following remains same?
- (b) C.S.A (c) Radius (d) Volume (a) Area
- **39.** The radius of the sphere is
- (b) 4 cm (c) 5 cm (a) 2 cm (d) 6 cm
- 40. Find the volume of sphere, the teacher made.
- (a)  $288\pi \text{ cm}^3$
- (b)  $184\pi \text{ cm}^3$
- (c)  $240\pi \text{ cm}^3$
- (d)  $216\pi \text{ cm}^3$

Case II: Read the following passage and answer the questions from 41 to 45.

Ankita realised the need of food for birds on her terrace and decided to make a bird feeder. She got a flexible plastic rectangular sheet of size  $44 \text{ cm} \times 15 \text{ cm}$ . She rolled it along its length and joined the two opposite ends using a tape for circular base of cylinder. She found a square sheet of size 15 cm × 15 cm by cutting it into required circular shape she prepared the bird feeder as shown in figure.





- 41. The curved surface area of the cylinder formed is
- (a)  $550 \text{ cm}^2$
- $430 \text{ cm}^2$
- (b) 660 cm<sup>2</sup> (d) 840 cm<sup>2</sup>
- **42.** The radius of the base of the cylinder is
- (a) 5 cm (b) 6 cm
- (c) 7 cm (d) 8 cm
- **43.** The area of the circular base required for the cylinder is
- $154 \; {\rm cm}^2$
- (b) 164 cm<sup>2</sup> (d) 184 cm<sup>2</sup>
- $240 \text{ cm}^2$
- 44. How much will be the area of square sheet left unused after removing the circular base of the cylinder from it?
- (a)  $78 \text{ cm}^2$
- (b)  $62 \text{ cm}^2$
- (c)  $75 \text{ cm}^2$
- (d)  $71 \text{ cm}^2$
- 45. Volume of the seeds that can be filled in the cylinder, for birds is
- (a)  $2310 \text{ cm}^3$
- (b)  $2425 \text{ cm}^3$
- (c)  $2623 \text{ cm}^3$
- (d)  $2810 \text{ cm}^3$

Case III: Read the following passage and answer the questions from 46 to 50.

Nakul was doing an experiment to find the radius r of a ball. For this he took a cylindrical container with radius R = 7 cm and height 10 cm. He filled the container almost half by water as shown in the figure-1. Now he dropped the ball into the container as in figure-2.

He observed that in figure-2, the water level in the container raised from P to Q *i.e*, to 3.4 cm.

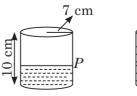




Figure - 1

Figure - 2

- **46.** What is the approximate radius of the ball?
- (a) 3 cm (b) 5 cm (c) 7 cm (d) 9 cm

- **47.** What is the volume of the cylinder?
- (a)  $1260 \text{ cm}^2$
- (b)  $540 \text{ cm}^3$
- (c)  $1620 \text{ cm}^3$
- (d)  $1540 \text{ cm}^3$
- **48.** What is the volume of the spherical ball?
- (a)  $620 \text{ cm}^3$
- (b)  $824.26 \text{ cm}^3$
- (c)  $523.81 \text{ cm}^3$
- (d)  $430.1 \text{ cm}^3$

- 49. How many litres of water can be filled in the full container?
- (a) 1.54 litres
- (b) 2 litres
- (c) 5 litres
- (d) 7.5 litres
- 50. What is the total surface area of the spherical ball?
- (a)  $441.34 \text{ cm}^2$
- (b)  $314.29 \text{ cm}^2$
- (c)  $620 \text{ cm}^2$
- (d)  $816 \text{ cm}^2$

## Assertion & Reasoning Based MCQs

Directions (Q.51 to 55): In these questions, a statement of Assertion is followed by a statement of Reason is given. Choose the correct answer out of the following choices:

- (a) Assertion and Reason both are correct statements and Reason is the correct explanation of Assertion.
- (b) Assertion and Reason both are correct statements but Reason is not the correct explanation of Assertion.
- (c) Assertion is correct statement but Reason is wrong statement.
- (d) Assertion is wrong statement but Reason is correct statement.
- **51. Assertion**: The external dimensions of a wooden box are 18 cm, 10 cm and 6 cm respectively and thickness of the wood is 5 mm, then the internal volume is 765 cm<sup>3</sup>.

Reason: If external dimensions of a rectangular box be l, b and h and the thickness of its sides be x, then its internal volume is (l-2x)(b-2x)(h-2x).

**52. Assertion**: A cone is a solid figure.

**Reason**: A cone is generated when rectangular sheet is rotated about its axis.

53. Assertion: If curved surface area of a cone is 550 cm<sup>2</sup> and its diameter is 14 cm. Then, its slant height will be 20 cm.

**Reason:** Curved surface area of a cone having base radius r and slant height l is  $\pi rl$ .

**54. Assertion**: If the radius of a sphere is tripled, then the ratio of the volume of the original sphere to that of the new is 1:27.

**Reason :** Volume of a sphere with radius r is  $4\pi r^3$ .

**55. Assertion**: If a cone and a hemisphere have equal base and volume, then the ratio of their heights is 2:1.

**Reason:** Volume of a cylinder of height h and base radius r is  $\pi r^2 h$ .

### **SUBJECTIVE TYPE QUESTIONS**



## Very Short Answer Type Questions (VSA)

- 1. A metal sheet 27 cm long, 8 cm broad and 1 cm thick is melted and recast into a cube. Then find the volume of cube formed.
- The dimensions of an open box are 52 cm, 40 cm and 29 cm. Its thickness is 2 cm. If 1 cm<sup>3</sup> of metal used in the box weighs 0.5 gms, then find the weight of the box.
- The radius of a circular cylinder is same as that of a sphere. Their volumes are equal. Then find height of the cylinder.
- 4. A solid cube is cut into two cuboids of equal volumes. Find the total surface area of one of the cuboids.
- 5. If the radius of a sphere is doubled, what is the ratio of the volume of the first sphere to that of the second sphere.
- The dimensions of a cinema hall are 120 m, 50 m, 30 m. Then find the volume of hall.

- 7. If a sphere is inscribed in a cube, find the ratio of the volume of cube to the volume of the sphere.
- **8.** A teak wood log is in the form of a cuboid of volume 76800 m $^3$ . How many rectangular planks of size 40 m  $\times$  12 m  $\times$  20 m can be cut from the cuboid?
- **9.** The radii of the bases of a cylinder and a cone are in the ratio 3: 4 and their heights are in the ratio 2: 3. Then, find the ratio of their volumes.
- 10. Area of base of a solid hemisphere is  $81\pi$  sq. cm. Then find its volume.

### Short Answer Type Questions (SA-I)

- 11. Three cubes each of edge 5 cm are joined end to end. Find the surface area of the resulting cuboid.
- **12.** Find the diameter of the sphere, whose total surface area is 616 cm<sup>2</sup>.
- 13. A cube of 8 cm edge is immersed completely in a rectangular vessel containing water. If the dimensions of its base are 17 cm and 14 cm. Find the rise in water level in the vessel.
- **14.** The length of a cold storage is three times its breadth. Its height is 5 m. The area of its four walls (including doors) is 256 m<sup>2</sup>. Find its volume.
- **15.** Two cones have their heights in the ratio 1: 4 and radii of their bases in the ratio 4: 1. Find the ratio of their volumes.

- 16. The radius of the circular part of a hemispherical bowl is 9 cm. Find the total capacity of 21 such bowls.
- 17. Find the length of cloth used for making a cone of height 2 times the base radius, which is square of 2, if the cloth is  $100\pi$  m wide.
- 18. The dome of a building is in the form of a hemisphere. If its radius is 14 cm, find the cost of painting it at the rate of  $\mathfrak{T}$  3 per sq. cm.
- **19.** The curved surface area of a cone is  $154 \text{ cm}^2$ . If its radius is x cm and slant height is 7 cm. Find the value of 20x.
- **20.** If the height of a cylinder is 11 cm and area of curved surface is 968 sq. cm. Find the radius of the cylinder.



## **Short Answer Type Questions (SA-II)**

- **21.** The base of a cubical box has a perimeter 250 m. Find the cost of painting its lateral surface area at the rate of  $\mathbb{Z}$  10 per m<sup>2</sup>.
- **22.** Find the total surface area, lateral surface area and the length of diagonal of a cube, each of whose edges measues 20 cm.

(Take 
$$\sqrt{3} = 1.732$$
)

- **23.** Three equal cubes are placed adjacently in a row. Find the ratio of the total surface area of the resulting cuboid to that of the sum of the surface areas of three cubes.
- **24.** A room is 16 m long, 9 m wide and 3 m high. It has two doors, each of dimensions  $(2 \text{ m} \times 2.5 \text{ m})$  and three windows, each of dimensions  $(1.6 \text{ m} \times 75 \text{ cm})$ . Find the cost of distempering the walls of the room from inside at the rate of  $\mathbb{Z}$  8 per sq. metre.

- **25.** A cuboidal oil tin box is 4 m by 2 m by 0.75 m. Find the cost of the tin sheet required for making 20 such tin boxes, if the cost of tin sheet is ₹20 per square metre.
- **26.** The external diameter of an iron pipe is 35 cm and its length is 30 cm. If the thickness of the pipe is 2.5 cm, find the curved surface area of the pipe.
- 27. A right triangle, with sides 5 cm, 12 cm and 13 cm is revolved about the side 12 cm and 5 cm respectively. Find the ratio of the total surface areas of two cones so formed.
- 28. On a construction site, a deep pit is barricaded from the remaining portion by using 100 hollow cones. Each one has a base diameter 20 cm and height half a meter. What is the cost of painting the outer surface of all

the cones, if cost of painting is  $\stackrel{?}{=}$  30 per m<sup>2</sup>? [Use,  $\pi = 3.14, \sqrt{26} = 5.1$ ]

- **29.** Find the volume of a lead pipe 3.5 m long, if the external diameter of the pipe is 2.4 cm, thickness of lead is 3 mm and 1 cm<sup>3</sup> of lead weighs 12 g.
- **30.** The total cost of making a solid spherical ball is ₹67914 at the rate of ₹14 per cubic metre. Find the radius of this ball.
- **31.** The length and breadth of a rectangular solid are respectively 35 cm and 20 cm. If its volume is 7000 cm<sup>3</sup>, then find its height (in cm).

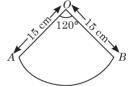
- **32.** If volume and surface area of a sphere is numerically equal then find its radius (in units).
- **33.** How many spherical balls of diameter 1 cm can be made from an iron ball of diameter 6 cm?
- **34.** A closed cuboidal tank can store 5040 litres of water. The external dimensions of the tank are  $2.2 \text{ m} \times 1.7 \text{ m} \times 1.7 \text{ m}$ . If the walls of the tank are 5 cm thick, then what is the thickness of the bottom (top) of the tank if they are same?
- **35.** The slant height of a cone is 25 cm and the vertical height is 24 cm. Find the radius and the total surface area of the cone.



### Long Answer Type Questions (LA)

- **36.** The internal and external diameters of a hollow hemispherical vessel are 24 cm and 25 cm respectively. The cost of painting one sq. cm of the surface is 7 paise. Find the total cost to paint the vessel all over. (Ignore the area of edge)
- **37.** Coins of same size (say 10 rupee coin) are placed one above the other and a cylindrical block is obtained. The volume of this block is 67.76 cm<sup>3</sup>. Find the number of coins arranged in the block, if thickness of each coin is 2 mm and radius of each coin is 1.4 cm.
- **38.** A sector of a circle of radius 15 cm and central angle of 120°. It is rolled up and the two bounding radii are joined together to form a cone of radius 5 cm. Find:

- (i) the volume of the cone.
- (ii) the total surface area of the cone.



- **39.** Three identical cylinders of base radius r units and height h units is placed one above the other to form a new cylinder. Find the ratio (in terms of r and h) of the curved surface area to the total surface area of the cylinder thus formed.
- **40.** A plot of land is in the form of rectangle has dimension  $240 \text{ m} \times 180 \text{ m}$ . A drainlet 10 m wide is dug around it (on the outside) and the earth dug out is evenly spread out over the plot increasing its surface level by 25 cm. Find the depth of the drainlet.

### **ANSWERS**

[Given]

### **OBJECTIVE TYPE QUESTIONS**

- **1. (d)** : Side of cube (a) = 5 cm
- :. Surface area of cube =  $6a^2 = 6(5)^2 = 6 \times 25 = 150 \text{ cm}^2$
- **2. (c)** : TSA of a cube =  $216 \text{ cm}^2$
- $\Rightarrow$  6 × (Side)<sup>2</sup> = 216  $\Rightarrow$  (Side)<sup>2</sup> = 36
- $\Rightarrow$  (Side)<sup>2</sup> = 6<sup>2</sup>  $\Rightarrow$  Side = 6 cm
- 3. **(b)**: TSA of cuboid with dimensions x units, y units and z units is  $2\{xy + yz + zx\}$  sq. units
- **4.** (a): The lateral surface area of a cube of side *a* units is  $4a^2$  sq. units.
- 5. (d): 3 such pairs exist.

- **6. (a)**: Lateral surface area of cube with side 6 units = 144 sq. units
- 7. **(b)**: Total surface area of a cuboid = 2(lb + bh + lh)
- $= 2 [(12 \times 9) + (9 \times 8) + (12 \times 8)]$
- $= 2 (108 + 72 + 96) = (2 \times 276) = 552 \text{ cm}^2$
- **8. (a)**: If two cubes of side 1 cm are joined, then dimensions of the resulting cuboid are
- l = 2 cm, b = 1 cm, h = 1 cm
- $\therefore$  Total surface area = 2(lb + bh + hl)

$$= 2(2 \times 1 + 1 \times 1 + 1 \times 2)$$

$$= 2(2 + 1 + 2) \text{ cm}^2$$

**9. (b)**: Let *l*, *b* and *h* be the length, breadth and height of the original cuboid respectively.

$$\therefore \quad 2(lb+bh+hl)=S \qquad \qquad \dots (i)$$

According to question,

New length = 2l, new breadth = 2b and new height = 2h

:. Total surface area of resulting cuboid =  $2(4lb + 4bh + 4lh) = 2 \times 4(lb + bh + lh) = 4S$ [Using (i)]

l blace

**10. (d):** If six cubes of side 2 cm are joined, then dimensions of the resulting cuboid are

$$l = 2 + 2 + 2 + 2 + 2 + 2 = 12$$
 cm,

b = 2 cm and h = 2 cm

 $\therefore \text{ Total surface area of resulting cuboid}$  = 2 (lb + bh + hl)  $= 2[(12 \times 2) + (2 \times 2) + (2 \times 12)] = 104 \text{ cm}^2$ 

**11. (c)** : Let  $S_1$  and  $S_2$  be the surface areas of the original cube and the new cube respectively. Let a be the side of the original cube.

$$\therefore S_1 = 6a^2$$

Now, side of the new cube = a + 50% of  $a = \left(a + \frac{a}{2}\right) = \frac{3}{2}a$ 

$$\therefore S_2 = 6 \left(\frac{3}{2}a\right)^2 = \frac{9}{4}(6a^2)$$

:. Percentage increase in surface area

$$= \frac{\text{Chagne in surface area}}{\text{Original surface area}} \times 100\% = \frac{S_2 - S_1}{S_1} \times 100\%$$

$$= \frac{\frac{9}{4}(6a^2) - (6a^2)}{(6a^2)} \times 100\% = 125\%$$

**12. (b)**: Given, height of cylinder, h = 15 cm

C.S.A. of cylinders

= 
$$\frac{2}{3}$$
 (Sum of surface area of circular faces)

$$\Rightarrow 2\pi rh = \frac{2}{3} (2\pi r^2) \Rightarrow 15 = \frac{2}{3} r$$

$$\Rightarrow \frac{45}{2} = r \Rightarrow r = 22.5 \text{ cm}.$$

**13. (a)**: Let *h* and *r* be the height and radius of the cylinder respectively. Then,

Total surface area = 
$$2\pi r(h + r) = 550$$
 cm (i)

Circumference of base = 
$$2\pi r = 50$$
 cm (ii)

Dividing (i) by (ii), we get

$$\frac{2\pi r(r+h)}{2\pi r} = \frac{550}{50} \implies (h+r) = 11 \text{ cm}$$

**14.** (d): Let r and h be the radius and height of the cylinder.

 $\therefore$  Original lateral surface area =  $2\pi rh$ 

New height = 6 h

New base area = 
$$\frac{1}{9} \pi r^2 = \pi \left(\frac{r}{3}\right)^2 \Rightarrow \text{New radius} = \frac{r}{3}$$

Now, new lateral surface area =  $2\pi \times \frac{r}{3} \times 6h = 4\pi rh$ 

 $\therefore$  Required factor by which lateral surface area increases =  $\frac{4\pi rh}{2\pi rh}$  = 2

**15. (d)**: Let *R* be the radius of base of the cone.

$$\therefore$$
 Curved surface area of cone,  $\pi R\left(\frac{x}{2}\right) = 2\pi x$ 

 $\Rightarrow R = 4$ 

 $\therefore$  Area of its base =  $\pi R^2 = \pi (4)^2 = 16\pi$  sq. units

**16. (d)**: Let r be the radius of two cones and 5x and 4x be their slant heights.

: The ratio of their curved surface areas

$$=\frac{\pi r (5x)}{\pi r (4x)} = \frac{5}{4} \text{ or } 5:4$$

**17. (c)** : Total surface area of cone =  $\pi R(L + R)$ , where R and L are radius and slant height respectively.

$$= \pi(2r) \left(\frac{l}{2} + 2r\right) = \pi r(l+4r)$$

**18. (b)**: Inner curved surface area of hemi-spherical container =  $2\pi r_1^2$ 

Outer curved surface area of hemi-spherical container =  $2\pi r_2^2$ 

 $\therefore$  Total curved surface area =  $2\pi r_1^2 + 2\pi r_2^2 = 2\pi (r_1^2 + r_2^2)$ 

**19. (d)**: Let  $r_1$  and  $r_2$  be the radii and  $S_1$  and  $S_2$  be the surface areas of two spheres respectively.

$$\therefore \frac{r_1}{r_2} = \frac{4}{5} \text{ Now, } \frac{S_1}{S_2} = \frac{4\pi r_1^2}{4\pi r_2^2} = \left(\frac{r_1}{r_2}\right)^2 = \left(\frac{4}{5}\right)^2 = \frac{16}{25}$$

**20.** (a): Let  $S_1$  and  $S_2$  be the surface areas of the spherical balloons with radii 7 cm and 14 cm respectively.

$$S_1 = 4\pi(7)^2 = 196\pi \text{ cm}^2 \text{ and}$$
$$S_2 = 4\pi(14)^2 = 784\pi \text{ cm}^2$$

$$S_1: S_2 = 196\pi: 784\pi = 196: 784 = 1:4$$

21. (a): Volume of water in tank =  $\frac{2}{3}$  of volume of tank =  $\frac{2}{3} \times (6 \times 5 \times 4) = 80 \text{ m}^3$ 

**22.** (c): Let 
$$A = lb$$
,  $B = bh$  and  $C = hl$  ...(i)

[Where *l*, *b* and *h* be the length, breadth and height of cuboid respectively.]

Volume of cuboid = *lbh* 

$$= \sqrt{(lbh)^2} = \sqrt{lb \times bh \times hl} = \sqrt{ABC}$$
 [Using (i)]

**23. (c)** : Let *l*, *b* and *h* be the length, breadth and height of the block respectively.

 $\therefore$  Volume of the block = lbh

= 
$$9000 \text{ cm}^3 \text{ [Given]}$$
 ...(i)

Area of their adjacent faces are

$$bh = 3x$$
 ...(iii

Multiplying (ii), (iii) and (iv), we get

$$l^2b^2h^2 = (2x)(3x)(4x) = 24x^3$$

$$\Rightarrow$$
  $(lbh)^2 = 24x^3$ 

$$\Rightarrow$$
  $(9000)^2 = 24x^3$  [Using (i)]

$$\Rightarrow x^3 = \frac{9000 \times 9000}{24} = 3375000 \Rightarrow x^3 = 150^3 \Rightarrow x = 150$$

:. From (ii), 
$$lb = 300$$

$$\Rightarrow \frac{lbh}{h} = 300 \Rightarrow h = \frac{9000}{300}$$
 [Using (i)]

$$\Rightarrow h = 30 \text{ cm}$$

Similarly, from (iii) and (iv), we get

$$l = 20 \text{ cm} \text{ and } b = 15 \text{ cm}$$

:. The length of the shortest edge of the rectangular block is 15 cm.

**24.** (d): Let  $r_1$ ,  $h_1$ ,  $V_1$  and  $r_2$ ,  $h_2$ ,  $V_2$  be the radii, heights and volumes of two cylinders respectively.

$$\therefore \frac{h_1}{h_2} = \frac{5}{3} \text{ and } \frac{V_1}{V_2} = \frac{20}{27}$$
 [Given]

Now, 
$$\frac{V_1}{V_2} = \frac{\pi r_1^2 h_1}{\pi r_2^2 h_2} = \frac{r_1^2 h_1}{r_2^2 h_2} \implies \frac{20}{27} = \left(\frac{r_1}{r_2}\right)^2 \times \frac{5}{3}$$

$$\Rightarrow \left(\frac{r_1}{r_2}\right)^2 = \frac{20}{27} \times \frac{3}{5} = \frac{4}{9} = \left(\frac{2}{3}\right)^2 \Rightarrow \frac{r_1}{r_2} = \frac{2}{3} \text{ or } 2:3$$

**25.** (c): Let r and h be the radius and height of the original cylinder respectively.

$$\therefore$$
 New height =  $3h$ 

New base area = 
$$\frac{1}{9}\pi r^2 = \pi \left(\frac{r}{3}\right)^2 \Rightarrow \text{New radius} = \frac{r}{3}$$

Now, volume of original cylinder,  $V_1 = \pi r^2 h$ 

Volume of new cylinder,  $V_2 = \pi \left(\frac{r}{3}\right)^2 \times 3h = \frac{\pi r^2 h}{3}$ 

$$\therefore \frac{V_1}{V_2} = \frac{\pi r^2 h}{\frac{\pi r^2 h}{3}} = \frac{3}{1} \text{ or } 3:1$$

**26.** (a): Let h be the height of the cylinder.

Now, curved surface area =  $2\pi rh$  = 1520 cm<sup>2</sup> [Given]

$$\Rightarrow$$
  $\pi(15)h = 760$ 

$$\Rightarrow h = \frac{760}{15\pi}$$

$$\therefore \text{ Volume of cylinder } = \pi r^2 h = \pi (15)^2 \times \frac{760}{15\pi}$$
$$= 11400 \text{ cm}^3$$

**27. (c)**: Let  $r_1$  and  $h_1$  be the radius and length of original wire respectively. Also,  $r_2$  and  $h_2$  be the radius and length of new wire respectively.

$$\therefore r_2 = \frac{r_1}{3} \implies r_1 = 3r_2$$

Now, 
$$\pi r_1^2 h_1 = \pi r_2^2 h_2 \Rightarrow (3r_2)^2 h_1 = r_2^2 h_2$$

$$\Rightarrow 9r_2^2h_1 = r_2^2h_2 \Rightarrow 9h_1 = h_2$$

:. The length of wire increases by 9 times.

**28.** (c): Let  $V_1$  and  $V_2$  be the volumes of original and new cones respectively. r and h are radius and height of original cone.

$$\therefore V_1 = \frac{1}{3}\pi r^2 h, V_2 = \frac{1}{3}\pi \left(r + \frac{10r}{100}\right)^2 \left(h + \frac{10h}{100}\right)$$
$$= \frac{1331}{1000} \left(\frac{1}{3}\pi r^2 h\right)$$

:. Required increased percentage in volume

$$= \left(\frac{\text{New volume} - \text{Original volume}}{\text{Original volume}}\right) \times 100\%$$

$$= \frac{V_2 - V_1}{V_1} \times 100\% = \left(\frac{1331}{1000} - 1\right) \times 100\%$$

= 33.1% = 33% (approx.)

**29. (b)**: Let *r* and *l* be the radius and slant height of the cone.

$$\therefore S = \pi r l = \pi r \sqrt{r^2 + h^2} \text{ and } V = \frac{1}{3} \pi r^2 h$$

Now,  $3\pi V h^3 - S^2 h^2 + 9V^2$ 

$$=3\pi \left(\frac{1}{3}\pi r^2 h\right) h^3 - (\pi r \sqrt{r^2 + h^2})^2 h^2 + 9\left(\frac{1}{3}\pi r^2 h\right)^2$$

$$= \pi^2 r^2 h^4 - \pi^2 r^2 h^2 (r^2 + h^2) + \pi^2 r^4 h^2$$
  
=  $\pi^2 r^2 h^4 - \pi^2 r^4 h^2 - \pi^2 r^2 h^4 + \pi^2 r^4 h^2 = 0$ 

**30. (b)**: Let 2*d* and *V* be the diameter and volume of the sphere respectively.

$$\therefore$$
 Volume of sphere =  $\frac{4}{3}\pi r^3 = \frac{4}{3}\pi (d)^3$ 

New diameter = 
$$(2d - 25\% \text{ of } 2d) = \left(2d - \frac{25}{100} \times 2d\right)$$
  
=  $\frac{3d}{2}$ 

 $\therefore$  New radius =  $\frac{3d}{4}$ 

Now, new volume = 
$$\frac{4}{3}\pi \left(\frac{3d}{4}\right)^3 = \frac{9d^3}{16}\pi$$

:. Required percentage decrease

$$= \left(\frac{\text{Original volume} - \text{New volume}}{\text{Original volume}}\right) \times 100\%$$

$$= \left(\frac{\frac{4}{3}\pi d^3 - \frac{9}{16}\pi d^3}{\frac{4}{3}\pi d^3}\right) \times 100\% = \left(\frac{\frac{4}{3} - \frac{9}{16}}{\frac{4}{3}}\right) \times 100\% = 57.81\%$$

**31. (a)** : Let *r* be the radius of cone, hemisphere and cylinder.

Height of hemisphere = Radius of hemisphere = r

Height of cylinder, h = Height of hemisphere = rSimilarly, height of cone = r

Now, volume of cone = 
$$\frac{1}{3}\pi r^2(r) = \frac{1}{3}\pi r^3$$

Volume of hemisphere = 
$$\frac{2}{3}\pi r^3$$

Volume of cylinder =  $\pi r^2(r) = \pi r^3$ 

:. Required ratio = 
$$\frac{1}{3}\pi r^3 : \frac{2}{3}\pi r^3 : \pi r^3 = \frac{1}{3} : \frac{2}{3} : 1$$
  
= 1 : 2 : 3.

32. (b): Volume of the hemisphere =  $19404 \text{ cm}^3$ 

$$\Rightarrow \frac{2}{3}\pi r^3 = 19404 \Rightarrow r^3 = \frac{3 \times 19404 \times 7}{22 \times 2}$$

$$\Rightarrow$$
  $r^3 = (21)^3 \Rightarrow r = 21 \text{ cm}$ 

$$\therefore$$
 Total surface area =  $3\pi r^2$ 

$$=3\times\frac{22}{7}\times(21)^2=4158$$
 sq. cm.

**33. (d)**: Let *r* be the radius of the largest sphere that can be cut off from the cube.

Then, diameter of sphere =  $5 \text{ cm} \Rightarrow 2r = 5$ 

$$\Rightarrow r = \frac{5}{2} \text{cm}$$

$$\therefore$$
 Volume of sphere =  $\frac{4}{3}\pi r^3$ 

$$= \frac{4}{3} \times \pi \times \frac{5 \times 5 \times 5}{2 \times 2 \times 2} = \frac{125\pi}{6} \text{ cm}^3$$



**34. (c)** : Let *h* be the height of displaced water. Radius of both cylindrical vessel and sphere

is 
$$\frac{60}{2} = 30 \, \text{cm}$$

According to question,

Volume of displaced water = Volume of sphere

$$\Rightarrow \pi (30)^2 h = \frac{4}{3}\pi (30)^3 \Rightarrow h = \frac{4 \times 30}{3} = 40 \text{ cm}$$

**35. (b)**: Let 'a' be the side of cube

Length of diagonal =  $\sqrt{3}a = 14 \times \sqrt{3} \Rightarrow a = 14$  cm.

$$\therefore$$
 Volume of cube =  $(14 \times 14 \times 14)$  cm<sup>3</sup> = 2744 cm<sup>3</sup>

36. (a): Volume of cylinder = 
$$\pi r^2 h = \pi (6)^2 \times 8$$
  
= 288  $\pi$  cm<sup>3</sup>

37. (c) : Volume of sphere = 
$$\frac{4}{3}\pi r^3$$

38. (d): Its volume will not change.

**39. (d)**: Let *R* be the radius of the sphere. Since volume of sphere = volume of cylinder

$$\Rightarrow \frac{4}{3}\pi R^3 = \pi r^2 h$$

$$\Rightarrow$$
  $R^3 = \frac{3}{4}(6)^2 \times 8 = 6^3 \Rightarrow R = 6 \text{ cm}$ 

40. (a): Volume of sphere = volume of cylinder  $= 288\pi \text{ cm}^3$ 

41. (b): Curved surface area of cylinder formed = Area of plastic rectangular sheet  $= (44 \times 15) \text{ cm}^2 = 660 \text{ cm}^2$ 

**42. (c)** : Circumference of base = Length of rectangular sheet

$$\Rightarrow$$
  $2\pi r = 44 \text{ cm} \Rightarrow r = 44 \times \frac{7}{22} \times \frac{1}{2} = 7 \text{ cm}$ 

**43.** (a): Required area =  $\pi r^2$  $= \left(\frac{22}{7} \times 7 \times 7\right) \text{cm}^2 = 154 \text{ cm}^2$ 

44. (d): Area of square sheet =  $(15 \times 15)$  cm<sup>2</sup>  $= 225 \text{ cm}^2$ 

Area of square sheet left unused = Area of square - Area of base of cylinder  $= (225 - 154) \text{ cm}^2 = 71 \text{ cm}^2$ 

45. (a): Volume of seeds that can be filled in the cylinder = Volume of cylinder =  $\pi r^2 h$ 

$$= \left(\frac{22}{7} \times 7 \times 7 \times 15\right) \text{cm}^3 = 2310 \text{ cm}^3$$

**46. (b)**: Volume of ball = Increased volume of water

$$\Rightarrow \frac{4}{3}\pi r^3 = \pi(7)^2 \times 3.4$$

$$\Rightarrow r^3 = \frac{7 \times 7 \times 3.4 \times 3}{4} = 124.95 \Rightarrow r \approx 5 \text{ cm}.$$

**47.** (d): Volume of cylinder =  $\pi R^2 h$ 

$$=\frac{22}{7} \times 7 \times 7 \times 10 = 1540 \text{ cm}^3$$

**48.** (c): Volume of spherical ball =  $\frac{4}{2}\pi r^3$ 

$$= \frac{4}{3} \times \frac{22}{7} \times 5 \times 5 \times 5 = \frac{11000}{21} = 523.81 \text{ cm}^3$$

**49.** (a): Volume of cylinder =  $1540 \text{ cm}^3$ 

$$= \frac{1540}{1000} \text{ litres}$$

$$= 1.54 \text{ litres}$$

 $[:: 1l = 1000 \text{ cm}^3]$ 

**50. (b)**: Total surface area of spherical ball =  $4\pi r^2$ 

$$= 4 \times \frac{22}{7} \times 5 \times 5 = 314.29 \text{ cm}^2$$

51. (a): Length of box = 18 cm

Width of box = 10 cm

Height of box = 6 cm

Thickness of box = 5 mm =  $\frac{1}{2}$  cm

Internal length, width, height of the box is

$$\left(18 - \frac{2 \times 1}{2}\right), \left(10 - \frac{2 \times 1}{2}\right), \left(6 - \frac{2 \times 1}{2}\right)$$

Internal volume of box =  $17 \times 9 \times 5 = 765 \text{ cm}^3$ 

Both Assertion and Reason are correct and Reason is the correct explanation of Assertion.

**52. (c)** : Clearly, Assertion is correct. But when a rectangular sheet is rotated about its axis, then a cylinder is generated.

:. Assertion is correct but Reason is wrong.

53. (d): Reason is clearly correct.

Curved surface area of cone =  $550 \text{ cm}^2$ 

$$\Rightarrow \pi r l = 550 \Rightarrow \frac{22}{7} \times 7 \times l = 550$$
 [:.  $d = 14$  cm (Given)]

$$\Rightarrow l = \frac{550}{22} = 25 \text{ cm}$$

So, slant height of the cone is 25 cm.

:. Assertion is wrong but Reason is correct.

**54.** (c): Let r be the radius of original sphere.

 $\therefore$  Radius of new sphere = 3r

:. Required ratio = 
$$\frac{\frac{4}{3}\pi r^3}{\frac{4}{3}\pi (3r)^3} = \frac{1}{27}$$
 or 1 : 27.

Here, Reason is clearly wrong.

:. Assertion is correct but Reason is wrong.

**55. (b)**: Let *r* be the radius of base of both cone and hemisphere and *h* be the height of cone.

: Volume of cone = Volume of hemisphere

$$\therefore \frac{1}{3}\pi r^2 h = \frac{2}{3}\pi r^3 \implies \frac{h}{r} = \frac{2}{1} \text{ or } 2:1$$

:. Both Assertion and Reason are correct but Reason is not the correct explanation of Assertion.

### **SUBJECTIVE TYPE QUESTIONS**

1. Volume of sheet =  $(27 \times 8 \times 1) \text{ cm}^3$ =  $216 \text{ cm}^3$ 

Volume of cube formed =  $216 \text{ cm}^3$ 

2. Volume of metal

$$= (52 \times 40 \times 29 - 48 \times 36 \times 27) \text{ cm}^3 = 13664 \text{ cm}^3$$

:. Weight of the box = 
$$\left(\frac{13664 \times 0.5}{1000}\right)$$
 kg = 6.832 kg

3. Let h be the height of cylinder.

Radius of cylinder = Radius of sphere = r

Then, we have 
$$\frac{4}{3}\pi r^3 = \pi r^2 h \Rightarrow h = \frac{4}{3}r$$

 $\therefore$  Height of cylinder =  $\frac{4}{3}$  times its radius.

**4.** Let edge of the solid cube be *a* cm.

Then, dimensions of each of the cuboids will be a cm,

$$a \text{ cm} \text{ and } \frac{a}{2} \text{ cm}.$$

:. Total surface area of one of the cuboids

$$= 2\left(a \times a + a \times \frac{a}{2} + \frac{a}{2} \times a\right) = 2\left(a^2 + \frac{a^2}{2} + \frac{a^2}{2}\right) = 4a^2 \text{ cm}^2$$

**5.** Let the old radius be r.

Then, new radius = 2r

Volume of old sphere = 
$$\frac{4}{3}\pi r^3$$

Volume of new sphere =  $\frac{4}{3}\pi(2r)^3$ 

$$= \frac{4}{3}\pi \times 8r^3 = \frac{32}{3}\pi r^3$$

:. Required ratio = 
$$\frac{4}{3}\pi r^3 : \frac{32}{3}\pi r^3 = 1 : 8$$

6. Length(l) = 120 m, Breadth(b) = 50 m,

Height 
$$(h) = 30 \text{ m}$$

Since the shape of cinema hall is of cuboid

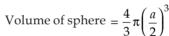
$$\therefore \text{ Volume of hall} = l \times b \times h$$
$$= 120 \times 50 \times 30 \text{ m}^3 = 180000 \text{ m}^3$$

7. If sphere is completely inscribed in a cube then edge of cube is the diameter of sphere.

Let *a* be the edge of cube.

So *a* is the diameter of sphere

$$\Rightarrow$$
 Volume of cube =  $(a^3)$ 





$$\therefore \text{ Required ratio} = \frac{a^3}{\frac{4}{3}\pi\left(\frac{a^3}{8}\right)} = a^3 : \frac{\pi}{6}a^3 = 6 : \pi$$

8. Number of rectangular planks

$$= \frac{\text{Volume of cuboid of wood log}}{\text{Volume of one plank}} = \frac{76800}{40 \times 12 \times 20} = 8$$

9. Let the radii of the bases of a cylinder and a cone be 3x and 4x respectively and let their heights be 2y and 3y respectively.

$$\therefore \text{ Ratio of their volumes} = \frac{\pi \times (3x)^2 \times 2y}{\frac{1}{3}\pi \times (4x)^2 \times 3y} = \frac{9}{8} \text{ or } 9:8.$$

**10.** Let *r* be the radius of the hemisphere.

$$\therefore \pi r^2 = 81\pi \Rightarrow r^2 = 81 \Rightarrow r = 9 \text{ cm}.$$

Volume of hemisphere = 
$$\frac{2}{3}\pi r^3 = \frac{2}{3}\pi (9)^3 = 486\pi \text{ cm}^3$$

**11.** When three cubes are joined end to end, we get a cuboid such that

Length of the resulting cuboid, l

$$= 5 \text{ cm} + 5 \text{ cm} + 5 \text{ cm} = 15 \text{ cm}$$

Breadth of resulting cuboid, b = 5 cm

Height of the resulting cuboid, h = 5 cm

Surface area of the cuboid = 2(lb + bh + hl)

$$= 2 (15 \times 5 + 5 \times 5 + 5 \times 15) \text{ cm}^2$$

$$= 2 (75 + 25 + 75) \text{ cm}^2 = 350 \text{ cm}^2$$

**12.** Let *r* be the radius of the sphere.

Total surface area of sphere =  $4\pi r^2$ 

$$\Rightarrow$$
 616 =  $4 \times \frac{22}{7} \times r^2 \Rightarrow r^2 = \frac{616 \times 7}{4 \times 22} = 49 \Rightarrow r = 7 \text{ cm}$ 

 $\therefore$  Diameter =  $2r = 2 \times 7 = 14$  cm

13. Edge of the cube = 8 cm

$$\therefore$$
 Volume of the cube =  $a^3 = (8)^3 = 512 \text{ cm}^3$ 

If the cube is immersed in the vessel, then the water level rises. Let the rise in water level be *x*.

Clearly, Volume of the displaced water = Volume of the cube

 $\Rightarrow$  Volume of the cube = 17 cm × 14 cm × x cm

$$\Rightarrow$$
 512 = 17 × 14 × x

$$\Rightarrow x = \frac{512}{17 \times 14} \Rightarrow x = \frac{512}{238} = 2.15 \text{ cm}$$

**14.** Let length, breadth and height of the cold storage be *l*, *b* and *h* respectively.

Then, l = 3b and h = 5 m.

Now, area of four walls =  $256 \text{ m}^2$ 

$$\Rightarrow$$
 2  $(l + b)h = 256 \Rightarrow 2 (3b + b) \times 5 = 256$ 

$$\Rightarrow$$
 40b = 256  $\Rightarrow$  b = 6.4 metres

$$l = 3b = 3 \times 6.4 = 19.2 \text{ m}$$

Volume of the cold storage =  $l \times b \times h$ 

$$= (19.2 \times 6.4 \times 5) \text{ m}^3 = 614.4 \text{ m}^3$$

**15.** Let the heights of the cones be h and 4h and radii of their bases be 4r and r and  $V_1$  and  $V_2$  are their respective volumes.

$$V_1 = \frac{1}{3}\pi (4r)^2 h = \frac{16}{3}\pi r^2 h, \ V_2 = \frac{1}{3}\pi (r)^2 4h = \frac{4}{3}\pi r^2 h$$

$$\Rightarrow \frac{V_1}{V_2} = \frac{\frac{16}{3}\pi r^2 h}{\frac{4}{3}\pi r^2 h} = \frac{4}{1} \Rightarrow V_1: V_2 = 4:1$$

**16.** Volume of one bowl = Volume of hemisphere

$$=\frac{2}{3}\pi r^3 = \left(\frac{2}{3} \times \frac{22}{7} \times 9^3\right) \text{cm}^3$$

Capacity of 21 such bowls =  $21 \times \frac{2}{3} \times \frac{22}{7} \times 9^3$ =  $32076 \text{ cm}^3$ 

17. Let r and h be the radius and height of cone respectively.

$$\Rightarrow$$
  $h = 2r$  and  $r = 4$  m  $\Rightarrow$   $h = 8$  m

$$l = \sqrt{r^2 + h^2} = \sqrt{(4)^2 + (8)^2} = \sqrt{16 + 64} = \sqrt{80} \text{ cm}$$

Lateral or curved surface area =  $\pi rl$ 

$$= \pi \times 4 \times \sqrt{80} = 16 \sqrt{5} \pi \text{ m}^2$$

$$\therefore \text{ Length of cloth} = \frac{16\sqrt{5} \pi}{100 \pi} \text{ m} = 0.36 \text{ m} = 36 \text{ cm}$$

**18.** Since the dome of building is in the shape of hemisphere

 $\Rightarrow$  Curved surface area of dome =  $2\pi r^2$ 

$$= 2 \times \frac{22}{7} \times 14 \times 14 = 2 \times 22 \times 2 \times 14 = 1232 \text{ cm}^2$$

Cost of painting the dome at the rate of 1 sq. cm = 3

:. Cost of painting of 1232 cm<sup>2</sup> dome  
= 
$$3 \times 1232 = 3696$$

19. We have, curved surface area =  $154 \text{ cm}^2$ 

$$\Rightarrow \pi rl = 154 \Rightarrow r = \frac{154 \times 7}{22 \times 7} = 7$$

Now, r = x cm = 7 cm.

$$\therefore$$
  $x = 7 \Rightarrow 20x = 20 \times 7 = 140$ 

20. Height of cylinder = 11 cm

Curved surface area =  $968 \text{ cm}^2$ 

$$\Rightarrow 2\pi rh = 968$$

$$\Rightarrow 2 \times \frac{22}{7} \times \pi \times 11 = 968 \Rightarrow r = 14 \text{ cm}$$

**21.** Let the side of cubical box be *a* m.

Perimeter of base of a cubical box = 4a m

$$\Rightarrow$$
 250 = 4a  $\Rightarrow$  a = 62.5 m

Now, LSA of cubical box =  $4a^2 = 4 \times (62.5)^2 = 15625 \text{ m}^2$ Cost of painting 1 m<sup>2</sup> = ₹ 10

∴ Total cost of painting =  $15625 \times 10 = ₹ 156250$ .

**22.** Here, side (a) = 20 cm

 $\therefore \text{ Total surface area of the cube} = 6a^2 = 6(20)^2$  $= 2400 \text{ cm}^2$ 

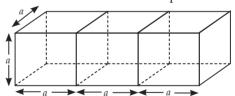
and, lateral surface area of the cube =  $4a^2 = 4(20)^2$ = 1600 cm<sup>2</sup>

Also, length of diagonal of a cube =  $\sqrt{3}a$ =  $\sqrt{3} \times 20$  =  $(1.732 \times 20)$  = 34.64 cm.

**23.** Let the side of each cube be *a* units.

$$\therefore$$
 TSA of 1 cube =  $6a^2$  sq. units

$$\Rightarrow$$
 TSA of 3 cubes =  $3 \times 6a^2 = 18a^2$  sq. units



Now length, breadth and height of the resulting cuboid is 3*a* units, *a* units and *a* units respectively.

TSA of cuboid = 
$$2(lb + bh + hl)$$

$$= 2(3a \times a + a \times a + a \times 3a)$$

$$=2(3a^2 + a^2 + 3a^2) = 2 \times 7a^2 = 14a^2$$
 sq. units.

So, required ratio =  $\frac{14a^2}{18a^2} = \frac{7}{9}$  or 7:9

**24.** Given, length (l) = 16 m, breadth (b) = 9 m and height (h) = 3 m

$$\therefore$$
 Area of 4 walls of the room =  $2(l + b) \times h$ 

$$= 2(16 + 9) \times 3 = 150 \text{ m}^2.$$

Area of 2 doors =  $2 \times (2 \times 2.5) = 10 \text{ m}^2$ 

Area of 3 windows = 
$$3 \times \left(1.6 \times \frac{75}{100}\right) = 3.6 \text{ m}^2$$
.

Area not to be distempered =  $10 + 3.6 = 13.6 \text{ m}^2$ 

Area to be distempered =  $150 - 13.6 = 136.4 \text{ m}^2$ 

Cost of distempering the walls = ₹  $(136.4 \times 8)$  = ₹ 1091.20

**25.** Length, l = 4 m, breadth, b = 2 m and height, h = 0.75 m

Surface area of one tin box = 2(lb + bh + hl)

$$= 2 (4 \times 2 + 2 \times 0.75 + 0.75 \times 4)$$

$$= 2 (8 + 1.5 + 3) = 2 \times 12.5 = 25 \text{ m}^2$$

:. Surface area of 20 such tin boxes =  $(20 \times 25)$  m<sup>2</sup> = 500 m<sup>2</sup>

Now, cost of 1 square metre of tin sheet = ₹20

- ∴ Cost of 500 m<sup>2</sup> of tin sheet = ₹(20 × 500) = ₹ 10000
- **26.** Length of the pipe, h = 30 cm

External radius of the pipe,  $R = \frac{35}{2}$  cm = 17.5 cm

- $\therefore$  Thickness of the pipe = 2.5 cm
- :. Internal radius of the pipe, r = (17.5 2.5) cm = 15 cm

Now, curved surface area of the pipe = External curved surface area + Internal curved surface area

$$=2\pi Rh+2\pi rh=2\pi h\left( R+r\right)$$

$$= 2 \times \frac{22}{7} \times 30(17.5 + 15) = 2 \times \frac{22}{7} \times 30 \times 32.5$$

$$= \frac{42900}{7} = 6128.57 \,\mathrm{cm}^2$$

**27.** Let  $S_1$  and  $S_2$  be the total surface areas of two cones so formed by revolving about side 12 cm and 5 cm respectively.

Total surface area of a cone =  $\pi r(l + r)$ 

$$S_1 = \pi(5) (13 + 5) = 90\pi \text{ cm}^2$$

$$S_2 = \pi(12) (12 + 13) = 300\pi \text{ cm}^2$$

$$\therefore \text{ Required ratio} = \frac{S_1}{S_2} = \frac{90 \,\pi}{300 \,\pi} = 3:10$$

**28.** Radius of cone,  $r = \frac{20}{2} = 10 \text{ cm} = 0.1 \text{ m}$ 

Height of cone,  $h = \frac{1}{2}$  m

Slant height of cone,  $l = \sqrt{h^2 + r^2}$ 

$$\Rightarrow l = \sqrt{\left(\frac{1}{2}\right)^2 + (0.1)^2} \Rightarrow l = \sqrt{\frac{26}{100}} = \frac{5.1}{10} = 0.51 \text{ m}$$

Curved surface area of 100 cones =  $(100 \times \pi rl)$ m<sup>2</sup> =  $(100 \times 3.14 \times 0.1 \times 0.51)$ m<sup>2</sup> = 16.014 m<sup>2</sup>

Total cost of painting = 30 × 16.014 = ₹ 480.42

**29.** External diameter of the pipe = 2.4 cm

External radius of the pipe,  $(R) = \frac{2.4}{2}$  cm = 1.2 cm

Thickness of the pipe = 3 mm = 0.3 cm

Internal radius, (r) = External radius – thickness = 1.2 cm - 0.3 cm = 0.9 cm

Length of the pipe (h) = 3.5 m = 350 cm

Volume of lead =  $\pi (R^2 - r^2)h$ 

= 
$$\frac{22}{7}$$
 × [(1.2)<sup>2</sup>- (0.9)<sup>2</sup>] × 350 =  $\frac{22}{7}$  × 0.63 × 350 = 693 cm<sup>3</sup>

30. Volume of spherical ball =  $\frac{\text{Total cost}}{\text{Cost of 1 m}^3}$ 

$$\Rightarrow \frac{4}{3}\pi r^3 = \frac{67914}{14} \Rightarrow \frac{4}{3} \times \frac{22}{7} \times r^3 = \frac{67914}{14}$$

$$\Rightarrow$$
  $r^3 = \frac{101871}{88} \Rightarrow r^3 = 1157.625 \Rightarrow r = 10.5 \text{ m}$ 

- **31.** Let h be the height of the solid.
- $\therefore$  Volume of cuboid =  $l \times b \times h$

$$\Rightarrow$$
 7000 = 35 × 20 × h  $\Rightarrow$  h =  $\frac{7000}{700}$  = 10 cm

- **32.** Let *r* be the radius of the sphere.
- ∵ Volume of sphere = Surface area of sphere

$$\therefore \quad \frac{4}{3}\pi r^3 = 4\pi r^2 \Rightarrow \frac{r^3}{r^2} = 3 \Rightarrow r = 3 \text{ units}$$

33. Volume of iron ball having diameter, 6 cm

$$= \frac{4}{3} \pi \left(\frac{6}{2}\right)^3 = \frac{4}{3} \pi (3)^3$$

Volume of small ball of diameter, 1 cm =  $\frac{4}{3}\pi \left(\frac{1}{2}\right)^3$ 

.. Number of balls 
$$=\frac{\frac{4}{3}\pi(3)^3}{\frac{4}{3}\pi(\frac{1}{2})^3} = 27 \times 8 = 216$$

**34.** Capacity of tank = 5040 litres

$$=\frac{5040}{1000}$$
 m<sup>3</sup> = 5.040 m<sup>3</sup>

Internal length of tank =  $\left(2.2 - 2 \times \frac{5}{100}\right)$  m = 2.1 m

Internal breadth of tank = 
$$\left(1.7 - 2 \times \frac{5}{100}\right)$$
 m = 1.6 m

Let the thickness of tank in the bottom be *x* m.

$$\therefore$$
 Internal height of tank =  $(1.7 - 2x)$  m

Now, Internal volume of tank = Capacity of tank

$$\Rightarrow$$
 2.1 × 1.6 × (1.7 – 2x) = 5.040

$$\Rightarrow$$
 1.7 - 2x =  $\frac{5.040}{2.1 \times 1.6}$  = 1.5

$$\Rightarrow$$
 2x = 1.7 - 1.5 = 0.2

$$\Rightarrow x = 0.1 \text{ m} = 0.1 \times 100 \text{ cm} = 10 \text{ cm}$$

So, required thickness = 10 cm

**35.** Here, h = 24 cm and slant height (l) = 25 cm Let r be the radius of cone. Then,

$$l^2 = h^2 + r^2$$

$$\Rightarrow r^2 = 25^2 - 24^2 = 49 \Rightarrow r = 7$$

Total surface area of the cone =  $\pi r(l + r)$ 

$$= \left[ \frac{22}{7} \times 7 \times (25+7) \right] \text{cm}^2 = 704 \text{ cm}^2.$$

**36.** Let R cm and r cm be respectively the external and internal radii of the hemispherical vessel.

Then, R = 12.5 cm, r = 12 cm.

Now, External surface area of the vessel

$$=2\pi R^2 = 2 \times \frac{22}{7} \times (12.5)^2$$

Internal surface area of the vessel =  $2\pi r^2$ 

$$=2\times\frac{22}{7}\times(12)^2$$

∴ Total area to be painted

$$= 2 \times \frac{22}{7} \times (12.5)^2 + 2 \times \frac{22}{7} \times 12^2$$

$$=2\times\frac{22}{7}\times\left\{\left(\frac{25}{2}\right)^2+12^2\right\}$$

$$=2\times\frac{22}{7}\times\left(\frac{625}{4}+144\right)=\frac{13211}{7}$$
cm<sup>2</sup>

Cost of painting at the rate of 7 paise per sq. cm

$$=$$
 ₹  $\left(\frac{13211}{7} \times \frac{7}{100}\right) =$  ₹ 132.11

**37.** Let h be the height of cylindrical block and n be the number of coins used to obtain it.

Volume of block = 
$$\pi r^2 h \Rightarrow 67.76 = \frac{22}{7} \times 1.4 \times 1.4 \times h$$
  
 $\Rightarrow h = \frac{67.76 \times 7}{22 \times 1.4 \times 1.4} = 11 \text{ cm} = 110 \text{ mm} [\because 1 \text{ cm} = 10 \text{ mm}]$ 

Now,  $n \times$  thickness of a coin = height of block

$$\Rightarrow$$
  $n \times 2 = 110 \Rightarrow n = 55$ 

**38.** (i) The slant height of the cone = Radius of the given sector of a circle = 15 cm.

Now, let *h* be the height of the cone. Then,

$$h = \sqrt{l^2 - r^2}$$
 [where  $l = \text{slant height}, r = \text{radius of cone}$ ]

$$=\sqrt{(15)^2 - (5)^2} = \sqrt{225 - 25} = \sqrt{200} = 10\sqrt{2} \text{ cm}$$

$$\therefore$$
 Volume of the cone =  $\frac{1}{3}\pi r^2 h$ 

$$= \frac{1}{3}\pi(5)^2 \times 10\sqrt{2} = \frac{1}{3} \times \frac{22}{7} \times 25 \times 10 \times \sqrt{2} = 369.29 \text{ cm}$$

(ii) Total surface area of the cone =  $\pi r(r + l)$ 

$$= \frac{22}{7} \times 5(5+15) = \frac{22}{7} \times 5 \times 20 = 314.29 \text{ cm}^2$$

**39.** Since, three identical cylinders of radius r units and height h units are place one above the other.

:. Height of cylinder thus formed 
$$= 3 \times h = 3h$$
 units

And radius of new cylinder = r units

.. CSA of new cylinder = 
$$2\pi r(3h)$$
  
=  $6\pi rh$  sq. units

And TSA of new cylinder =  $2\pi r(r + 3h)$  sq. units

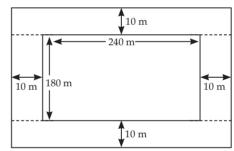
Now, required ratio = 
$$\frac{6\pi rh}{2\pi r(r+3h)} = \frac{3h}{r+3h}$$
  
or  $3h: (r+3h)$ .

**40.** Volume of earth dug out =  $l \times b \times h$ 

$$= 240 \times 180 \times \frac{25}{100} \,\mathrm{m}^3 = 10800 \,\mathrm{m}^3$$

Let the depth of the drainlet be x m.

:. Volume of drainlet = 
$$2[260 \times 10 \times x] + 2[180 \times 10 \times x]$$
  
=  $8800 x \text{ m}^3$ 



Now, volume of earth dug out = Volume of drainlet

$$\Rightarrow$$
 10800 = 8800x  $\Rightarrow$  x =  $\frac{10800}{8800}$  = 1.23 m (approx.)