## CBSE Class 11 physics Important Questions Chapter 3 Motion in A Straight Line

**1 Marks Questions** 

#### **1.** Under what condition is the relation s = Ut correct?

**Ans:**When the particle moves with uniform velocity and along a straight line.

### 2.Two balls of different masses are thrown vertically upward with same initial speed. Which one will rise to a greater height?

Ans: Both the balls will rise to a greater height.

#### 3.What is the relative velocity of two bodies having equal velocities?

Ans: If Va = Vb = V(say)Then  $\overrightarrow{Vab} = \overrightarrow{Va} - \overrightarrow{Vb} = \overrightarrow{V} - \overrightarrow{V} = 0$ 

# 4.A railway train 400m long is going from New Delhi railway station to Kanpur. Can we consider railway train as a point object

**Ans:**Yes, because length of the train is smaller as compared to the distance between New Delhi and Kanpur.

5.Shipra went from her home to school 2.5km away. On finding her home closed she returned to her home immediately. What is her net displacement? What is the total distance covered by her?

**Ans:** Displacement = 0 Distance = 2.5km + 2.5km = 5.0km.

#### 6.Can speed of an object be negative? Justify

Ans:No speed of an object can never be negative because distance is also always positive.

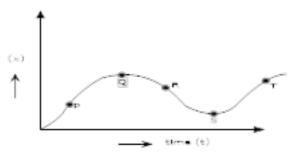
# 7.Under what condition the displacement and the distance of a moving object will have the same magnitude?

**Ans:**Distance and displacement have the same magnitude when the object moves in a straight line.

#### 8.What is the shape of the displacement time graph for uniform linear motion?

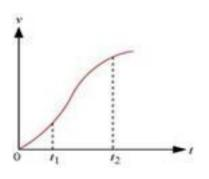
Ans: A straight line inclined to time axis (x – axis)

9.Figure shows a displacements time graph. Comment on the sign of velocities at point P, Q, R, S and T.



**Ans:** Velocity at P and T is positive Velocity at Q and S is zero Velocity at R is negative

10. The velocity-time graph of a particle in one-dimensional motion is shown in Fig. 3.29:



Which of the following formulae are correct for describing the motion of the particle over the time-interval *t*<sup>2</sup> to *t*<sup>1</sup>?

(a)  $x(t_2) = x(t_1) + v(t_1)(t_2 - t_1) + \left(\frac{1}{2}\right) a(t_2 - t_1) 2$ (b)  $v(t_2) = v(t_1) + a(t_2 - t_1)$ (c)  $vAverage = (x(t_2) - x(t_1)) / (t_2 - t_1)$ (d)  $aAverage = (v(t_2) - v(t_1)) / (t_2 - t_1)$ (e)  $x(t_2) = x(t_1) + vAverage(t_2 - t_1) + (\frac{1}{2}) aAverage(t_2 - t_1)^2$ 

(f)  $x(t_2) - x(t_1) =$  area under the v - t curve bounded by the *t*-axis and the dotted line shown.

Ans. The correct formulae describing the motion of the particle are (c), (d) and, (f)

The given graph has a non-uniform slope. Hence, the formulae given in (a), (b), and (e) cannot describe the motion of the particle. Only relations given in (c), (d), and (f) are correct equations of motion.

# 11. In which of the following examples of motion, can the body be considered approximately a point object:

(a) a railway carriage moving without jerks between two stations.

(b) a monkey sitting on top of a man cycling smoothly on a circular track.

(c) a spinning cricket ball that turns sharply on hitting the ground.

(d) a tumbling beaker that has slipped off the edge of a table.

Ans. (a), (b)

(a) The size of a carriage is very small as compared to the distance between two stations.

Therefore, the carriage can be treated as a point sized object.

**(b)** The size of a monkey is very small as compared to the size of a circular track. Therefore, the monkey can be considered as a point sized object on the track.

(c) The size of a spinning cricket ball is comparable to the distance through which it turns sharply on hitting the ground. Hence, the cricket ball cannot be considered as a point object.

(d) The size of a beaker is comparable to the height of the table from which it slipped. Hence, the beaker cannot be considered as a point object.

## CBSE Class 11 physics Important Questions Chapter 3 Motion in A Straight Line

2 Marks Questions

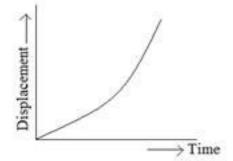
#### 1.Write the characteristics of displacement?

Ans: (1) It is a vector quantity having both magnitude and direction.

(2) Displacement of a given body can be positive, negative or zero.

#### 2.Draw displacement time graph for uniformly accelerated motion. What is its shape?

Ans: The graph is parabolic in shape



3.Sameer went on his bike from Delhi to Gurgaon at a speed of 60km/hr and came back at a speed of 40km/hr. what is his average speed for entire journey.

Ans:

$$vav = \frac{2v_1v_2}{v_1 + v_2} = \frac{2 \times 60 \times 40}{60 + 40} = 48 \text{ km/ hr}.$$

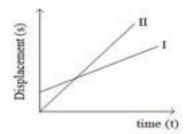
#### 4.What causes variation in velocity of a particle?

Ans: Velocity of a particle changes

(1) If magnitude of velocity changes

(2) If direction of motion changes.

5.Figure. Shows displacement – time curves I and II. What conclusions do you draw from these graphs?



Ans: (1) Both the curves are representing uniform linear motion.

(2) Uniform velocity of II is more than the velocity of I because slope of curve (II) is greater.

6.Displacement of a particle is given by the expression  $x = 3t^2 + 7t - 9$ , where x is in meter and t is in seconds. What is acceleration?

Ans: 
$$x = 3t^2 + 7t - 9$$
  
 $v = \frac{dx}{dt} = 6t + 7 \text{ m/s}$   
 $a = \frac{d9}{dt} = 6m/s^2$ 

7.A particle is thrown upwards. It attains a height (h) after 5 seconds and again after 9s comes back. What is the speed of the particle at a height h?

Ans:

$$s = ut + \frac{1}{2}at^2$$

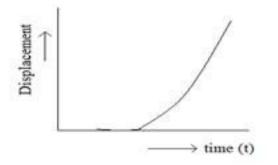
As the particle comes to the same point as 9s where it was at 5s. The net displacement at 4s is

zero.

$$0 = v \times 4 - \frac{1}{2}(g) \times (4)^{2}$$
$$4v = \frac{1}{2} \times 9.8 \times 16$$
$$v = 2 \times 9.8$$
$$v = 19.6m/s$$

8.Draw displacement time graph for a uniformly accelerated motion? What is its shape?

**Ans:** Graph is parabolic in shape



9.The displacement x of a particle moving in one dimension under the action of constant force is related to the time by the equation where x is in meters and t is in seconds. Find the velocity of the particle at (1) t = 3s (2) t = 6s.

Ans: 
$$t = \sqrt{x} - 3$$
  
 $\sqrt{x} = t + 3$   
 $x = (t+3)^2$   
(i)  $v = \frac{dx}{dt} = 2(t+3)$ 

For 
$$t = 3 \sec v = 2(3+3) = 12m/s$$
  
(ii) For  $t = 6 \sec v = 2(6+3) = 18m/s$ 

10.A balloon is ascending at the rate of 4.9m/s. A pocket is dropped from the balloon when situated at a height of 245m. How long does it take the packet to reach the ground? What is its final velocity?

Ans: 
$$u = 4.9m/s$$
 (upward)

$$h = 245m$$

For packet (care of free fall)  $a = g = 9.8 \text{m/s}^2$  (downwards)

$$s = ut + \frac{1}{2}at^{2}$$

$$245 = -4.9 \times t + \frac{1}{2}(9.8) \times t^{2}$$

$$4.9t^{2} - 4.9t = 245$$

$$t = 7.6s \text{ or } -5.6s \text{ Since time cannot be negative}$$

$$\therefore t = 7.6s$$
Now  $v = u + at$ 

$$v = -4.9 + (9.8)(76)$$

11.A car moving on a straight highway with speed of 126km/hr. is brought to stop within a distance of 200m. What is the retardation of the car (assumed uniform) and how long does it take for the car to stop?

**Ans:** u = 126 km / hr = 35m / s

v = 69.6 m / s

$$v = 0 \ s = 200m$$

$$v^{2} - v^{2} = 29s$$

$$a = \frac{v^{2} - v^{2}}{2s}$$

$$a = \frac{(0)^{2} - (126)^{2}}{2 \times 200} = \frac{(0)^{2} - (35)^{2}}{2 \times 200}$$

a = -3.06 m/s<sup>2</sup> (Retardation)

Now V = u + at

$$t = \frac{V - v}{a} = \frac{0 - 35}{-3.06}$$

12. In Exercises 3.13 and 3.14, we have carefully distinguished between *average* speed and magnitude of *average* velocity. No such distinction is necessary when we consider instantaneous speed and magnitude of velocity. The instantaneous speed is always equal to the magnitude of instantaneous velocity. Why?

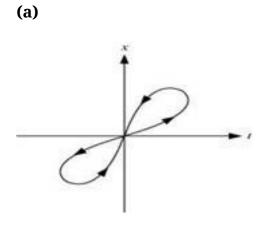
Ans. Instantaneous velocity is given by the first derivative of distance with respect to time

i.e., 
$$V_{ln} = \frac{dx}{dt}$$

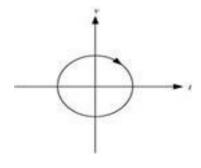
Here, the time interval *dt* is so small that it is assumed that the particle does not change its direction of motion. As a result, both the total path length and magnitude of displacement become equal is this interval of time.

Therefore, instantaneous speed is always equal to instantaneous velocity.

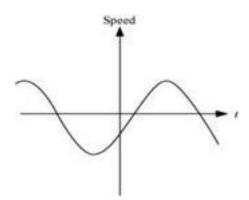
13. Look at the graphs (a) to (d) (Fig. 3.20) carefully and state, with reasons, which of these *cannot* possibly represent one-dimensional motion of a particle.



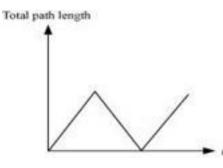












**Ans. (a)** The given *x*-*t* graph, shown in (a), does not represent one-dimensional motion of the particle. This is because a particle cannot have two positions at the same instant of time.

**(b)** The given *v*-*t* graph, shown in (b), does not represent one-dimensional motion of the particle. This is because a particle can never have two values of velocity at the same instant of time.

(c) The given *v*-*t* graph, shown in (c), does not represent one-dimensional motion of the particle. This is because speed being a scalar quantity cannot be negative.

(d) The given *v*-*t* graph, shown in (d), does not represent one-dimensional motion of the particle. This is because the total path length travelled by the particle cannot decrease with time.

14. Figure 3.21 shows the *x*-*t* plot of one-dimensional motion of a particle. Is it correct to say from the graph that the particle moves in a straight line for t < 0 and on a parabolic path for t > 0? If not, suggest a suitable physical context for this graph.

(Fig 3.21)

#### Ans. No

The *x*-*t* graph of a particle moving in a straight line for t < 0 and on a parabolic path for t > 0 cannot be shown as the given graph. This is because, the given particle does not follow the trajectory of path followed by the particle as t = 0, x = 0. A physical situation that resembles the above graph is of a freely falling body held for sometime at a height.

15. A police van moving on a highway with a speed of 30  $_{\rm km}$   $_{\rm h}^{-1}$  fires a bullet at a thief's car speeding away in the same direction with a speed of  $_{192}$   $_{\rm km}$   $_{\rm h}^{-1}$ . If the muzzle speed of the bullet is  $_{150}$  m s<sup>-1</sup>, with what speed does the bullet hit the thief's car ? (Note: Obtain that speed which is relevant for damaging the thief's car).

Ans. Speed of the police van,  $v_p$  = 30 km/h = 8.33 m/s

Muzzle speed of the bullet,  $v_b$  = 150 m/s

Speed of the thief's car,  $v_t = 192 \text{ km/h} = 53.33 \text{ m/s}$ 

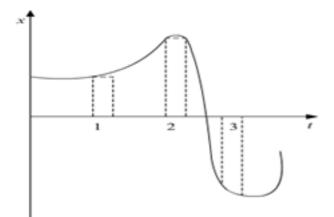
Since the bullet is fired from a moving van, its resultant speed can be obtained as:

= 150 + 8.33 = 158.33 m/s

Since both the vehicles are moving in the same direction, the velocity with which the bullet hits the thief's car can be obtained as:

 $v_{ht} = v_h - v_t$  = 158.33 - 53.33 = 105 m/s

16. Figure 3.24 gives the *x*-*t* plot of a particle in one-dimensional motion. Three different equal intervals of time are shown. In which interval is the average speed greatest, and in which is it the least? Give the sign of average velocity for each interval.





Ans. Interval 3 (Greatest), Interval 2 (Least)

Positive (Intervals 1 & 2), Negative (Interval 3)

The average speed of a particle shown in the *x*-*t* graph is obtained from the slope of the graph in a particular interval of time.

It is clear from the graph that the slope is maximum and minimum restively in intervals 3 and 2 respectively. Therefore, the average speed of the particle is the greatest in interval 3 and is the least in interval 2. The sign of average velocity is positive in both intervals 1 and 2 as the slope is positive in these intervals. However, it is negative in interval 3 because the

slope is negative in this interval.

17. A boy standing on a stationary lift (open from above) throws a ball upwards with the maximum initial speed he can, equal to 49 m/s. How much time does the ball take to return to his hands? If the lift starts moving up with a uniform speed of 5 m/s and the boy again throws the ball up with the maximum speed he can, how long does the ball take to return to his hands?

**Ans.** Initial velocity of the ball, *u* = 49 m/s

Acceleration,  $a = -g = -9.8 m/s^2$ 

Case I:

When the lift was stationary, the boy throws the ball.

Taking upward motion of the ball,

Final velocity, v of the ball becomes zero at the highest point.

From first equation of motion, time of ascent (*t*) is given as:

$$v = u + at$$
$$t = \frac{v - u}{a}$$
$$= \frac{-49}{-9.8} = 5s$$

But, the time of ascent is equal to the time of descent.

Hence, the total time taken by the ball to return to the boy's hand = 5 + 5 = 10 s.

Case II:

The lift was moving up with a uniform velocity of 5 m/s. In this case, the relative velocity of the ball with respect to the boy remains the same i.e., 49 m/s. Therefore, in this case also, the ball will return back to the boy's hand after 10 s.

18. A jet airplane travelling at the speed of  $500 \text{ km h}^{-1}$  ejects its products of combustion at the speed of  $1500 \text{ km h}^{-1}$  relative to the jet plane. What is the speed of the latter with respect to an observer on ground?

**Ans.** Speed of the jet airplane,  $v_{jet} = 500$  km/h

Relative speed of its products of combustion with respect to the plane,

$$V_{smake}$$
 = - 1500 km/h

Speed of its products of combustion with respect to the ground =  $V''_{smoke}$ 

Relative speed of its products of combustion with respect to the airplane,

$$V_{smoke} = V''_{smoke} - V_{jet}$$
$$-1500 = V''_{smoke} - 500$$
$$V''_{smoke} = -1000 \text{ km/h}$$

The negative sign indicates that the direction of its products of combustion is opposite to the direction of motion of the jet airplane.

19. Two trains A and B of length 400 m each are moving on two parallel tracks with a uniform speed of 72 km h<sup>-1</sup> in the same direction, with A ahead of B. The driver of B decides to overtake A and accelerates by  $1 \text{ m} / \text{s}^2$ . If after 50 s, the guard of B just brushes past the driver of A, what was the original distance between them?

Ans. For train A:

Initial velocity, u = 72 km/h = 20 m/s

Time, *t* = 50 s

Acceleration,  $a_I = 0$  (Since it is moving with a uniform velocity)

From second equation of motion, distance (  ${\tt s}_{{\it I}}$  ) covered by train A can be obtained as:

$$s_1 = ut + \frac{1}{2}a_1t^2$$

= 20 × 50 + 0 = 1000 m

For train B:

Initial velocity, u = 72 km/h = 20 m/s

Acceleration, 
$$a = 1 m / s^2$$

Time, *t* = 50 s

From second equation of motion, distance (  ${\bf 5}_{I\!I}$  ) covered by train A can be obtained as:

$$s_u = ut + \frac{1}{2}at^2$$
  
= 20×50 +  $\frac{1}{2}$ ×1×(50)<sup>2</sup> = 2250m

Hence, the original distance between the driver of train A and the guard of train B is 2250 -1000 = 1250 m.

# CBSE Class 11 physics Important Questions Chapter 3 Motion in A Straight Line

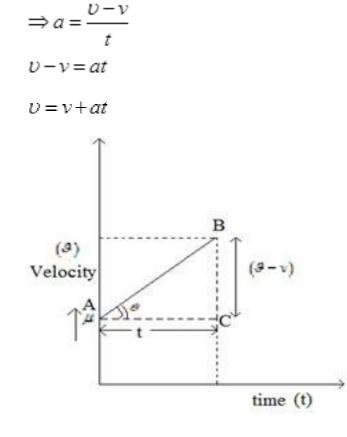
#### **3 Marks Questions**

**1.Define**  $\mathcal{G} = v + \alpha t$  from velocity time graph.

**Ans:** Slope of  $\upsilon - t$  graph

$$\tan \theta = \frac{\upsilon - \upsilon}{t}$$

But  $\tan \theta = \operatorname{acceleration}(a)$ 



2.A particle is moving along a straight line and its position is given by the relation  $x = (t^3 - 6t^2 - 15t + 40)m$  Find (a) The time at which velocity is zero.

(b) Position and displacement of the particle at that point.

(c) Acceleration for the particle at the line.

Ans:  $x = t^3 - 6t^2 - 15t + 40$   $v = \frac{dx}{dt} = (3t^2 - 12t - 15)^{m/5}$   $a = \frac{dv}{dt} = (6t - 12)^{m/5}$ (a)  $3t^2 - 12t - 15 = 0$   $3t^2 - 15t + 3t - 15 = 0$  3t(t - 5) + 3(t - 5) = 0(3t + 3)(t - 5) = 0Either t = -1 or t = 5Time cannot be negative  $\therefore t = 5$  seconds. (b) Position at t = 5 s At t = 0 s

 $x = (5)^3 - 6(5)^2 - 15(5) + 40 \qquad x = 40m$ x = -60m

Displacement at t = 5 s and t = 0s

$$s = x_5 - x_0$$
$$x_5 = -60m$$

$$x_0 = 40m$$
  
 $s = -60 - 40$   
 $s = -100m$   
(c) Acceleration at t = 5s  
 $a = 6(5) - 12$   
 $a = (30 - 12)$ 

 $a = 18m / s^2$ 

3.A police jeep on a petrol duty on national highway was moving with a speed of 54km/hr. in the same direction. It finds a thief rushing up in a car at a rate of 126km/hr in the same direction. Police sub – inspector fired at the car of the thief with his service revolver with a muzzle speed of 100m/s. with what speed will the bullet hit the car of thief?

**Ans:** $V_{PJ}$  = 54km/hr = 15m/s  $V_{TC}$  = 126km/hr = 35m/s

Muzzle speed of the bullet  $v_h = 100 m / s$ .

 $V_{CP}$  = 35 – 15 = 20m/s.  $V_{CP}$  = Velocity of car w.r.t. police

 $V_{BC}$ = 100 – 20 = 80 m/s  $V_{BC}$  = Velocity of bullet w.r.t car

Thus bullet will hit the car with a velocity 80m/s.

4.Establish the relation  $Snth = u + \frac{a}{2}(2n-1)$  where the letters have their usual meanings.

Ans:  $Snth = Sn - Sn_{-1}$ 

$$S_n = un + \frac{1}{2}an^2$$

$$S_{n-1} = u(n-1) + \frac{1}{2}a(n-1)^{2}$$

$$Snth = un + \frac{1}{2}an^{2} - u(n-1) - \frac{1}{2}a(n-1)^{2}$$

$$un + \frac{\gamma}{2}an^{2} - un + u - \frac{\gamma}{2}an^{2} - \frac{1}{2}a + na$$

$$Snth = u - \frac{1}{2}a + na$$

$$= u + \frac{a}{2}(2n-1)$$

Hence proved.

# 5.A stone is dropped from the top of a cliff and is found to ravel 44.1m diving the last second before it reaches the ground. What is the height of the cliff? $g = 9.8 m/s^2$

Ans:Let h be the height of the cliff

n be the total time taken by the stone while falling

u = 0

 $A = g = 9.8 m/s^2$ 

 $Snth = u + \frac{a}{2}(2n-1)$ 

$$44.1 = 0 + \frac{9.8}{2} (2n - 1)$$

$$n = \frac{10}{2} = 55$$

Height of the cliff

$$h = ut + \frac{1}{2}at^{2}$$

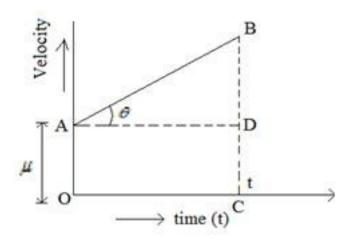
$$h = un + \frac{1}{2}gn^{2}$$

$$h = 0 \times 5 + \frac{1}{2} \times 9.8 \times (5)^{2}$$

$$h = 4.9 \times 25$$

$$h = 122.5m$$

6.Establish  $s = ut + \frac{1}{2}at^2$  from velocity time graph for a uniform accelerated motion?



Ans:Displacement of the particle in time (t)

S = area under  $\upsilon - t$  graph

S = area OABC

S = area of rectangle AODC + area of  $\triangle$  ADB

$$S = OA \times OC + \frac{1}{2}AD \times BD$$
$$S = ut + \frac{1}{2}(AD) \times \left(\frac{AD \times DB}{AD}\right)$$

$$S = ut + \frac{1}{2} (AD)^{2} \times \left(\frac{DB}{AD}\right)$$
$$S = ut + \frac{1}{2} (t)^{2} \times \left(\frac{DB}{AD}\right)$$
$$S = ut + \frac{1}{2} (t)^{2} \times (a) \left[\because a = \tan \theta = \frac{BD}{AD}\right]$$
$$S = ut + \frac{1}{2} at^{2}$$

7.(a) Define the term relative velocity?

(b) Write the expression for relative velocity of one moving with respect to another body when objects are moving in same direction and are moving in opposite directions?

(c) A Jet airplane traveling at the speed of 500km/hr ejects its products of combustion at the speed of 1500km/h relative to the Jet plane. What is the speed of the latter with respect to an observer on the ground?

Ans: (a) Relative velocity  $V\overline{AB}$  of body A with respect to body B is defined as the time rate of change of position of A wrt. B.

(b) (i) When two objects move in the same direction

$$V\overrightarrow{AB} = V\overrightarrow{A} - V\overrightarrow{B} \quad A \to V\overrightarrow{A}$$
$$B \to V\overrightarrow{B}$$
$$\to V\overrightarrow{AB}$$

(ii) When two objects move in the opposite direction

$$VA\vec{B} = \vec{VA} - (-\vec{VB}) \quad A \to \vec{v_A}$$
$$VA\vec{B} = \vec{VA} + \vec{VB} \quad \leftarrow \vec{vB}$$
$$\to \vec{VAB}$$

(c) Velocity of the Jet plane  $V_J$  = 500km/hr velocity of gases wrt. Jet plane  $V_{gJ}$  = -1500km/hr (direction is opposite)

$$\begin{split} V_{gJ} &= V_g - V_J \\ V_g &= V_{gJ} + V_J \end{split}$$

Velocity of the Vg = -1500 + 500 = -1000km/hr

(As hot gases also comes out in opposite direction of the Jet plane)

# 8.Define (i) v = u + at (ii) $V^2 - u^2$ = 2as by calculus method

Ans.: We know

(i) 
$$a = \frac{dv}{dt}$$

dv = adt

Integrating  $\int dv = \int a dt$ 

V = at + k - - - -(1)

Where K is constant of integration

when t = 0  $\mathcal{P} = u$   $\Rightarrow K = u$  V = at + u(ii)  $v^2 - v^2 = 2as$ We know

$$a = \frac{dv}{dt}$$

Multiply and Divide by dx

$$a = \frac{dv}{dt} \times \frac{dx}{dx}$$
$$a = \frac{dv}{dx} \times \vartheta$$
$$adx = vdv$$
$$\left(\because \frac{dx}{dt} = v\right)$$

Integrating within the limits

$$a\int_{20}^{x} dx = \int_{0}^{0} v dv$$
$$a(x - x_{0}) = \frac{v^{2}}{2} - \frac{v^{2}}{2}$$
$$as = \frac{v^{2} - v^{2}}{2} (\because (x - x_{0}) = s = displacement)$$
$$v^{2} - v^{2} = 2as$$

9. A woman starts from her home at 9.00 am, walks with a speed of  $5 \text{ km h}^{-1}$  on a straight road up to her office 2.5 km away, stays at the office up to 5.00 pm, and returns home by an auto with a speed of  $25 \text{ km h}^{-1}$ . Choose suitable scales and plot the *x*-*t* graph of her motion.

**Ans.** Speed of the woman = 5 km/h

Distance between her office and home = 2.5 km

Time taken= $\frac{\text{Distance}}{\text{Speed}}$ 

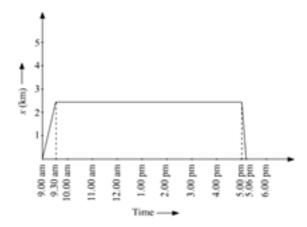
$$=\frac{2.5}{5}=0.5h=30min$$

It is given that she covers the same distance in the evening by an auto.

Now, speed of the auto = 25 km/h

Time taken= $\frac{\text{Distance}}{\text{Speed}}$  $=\frac{2.5}{25} = \frac{1}{10} = 0.1\text{h} = 6\text{min}$ 

The suitable *x*-*t* graph of the motion of the woman is shown in the given figure.



10. A drunkard walking in a narrow lane takes 5 steps forward and 3 steps backward, followed again by 5 steps forward and 3 steps backward, and so on. Each step is 1 m long and requires 1 s. Plot the *x*-*t* graph of his motion. Determine graphically and otherwise how long the drunkard takes to fall in a pit 13 m away from the start.

Ans. Distance covered with 1 step = 1 m Time taken = 1 s Time taken to move first 5 m forward = 5 s Time taken to move 3 m backward = 3 s Net distance covered = 5 - 3 = 2 m Net time taken to cover 2 m = 8 s

Drunkard covers 2 m in 8 s.

Drunkard covered 4 m in 16 s.

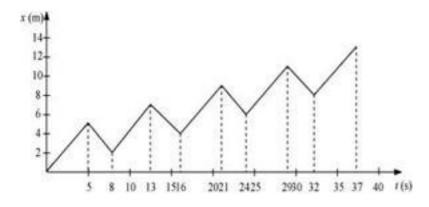
Drunkard covered 6 m in 24 s.

Drunkard covered 8 m in 32 s.

In the next 5 s, the drunkard will cover a distance of 5 m and a total distance of 13 m and falls into the pit.

Net time taken by the drunkard to cover 13 m = 32 + 5 = 37 s

The *x*-*t* graph of the drunkard's motion can be shown as:



11. A car moving along a straight highway with a speed of 126km  $h^{-1}$  is brought to a stop within a distance of 200m. What is the retardation of the car (assumed uniform), and how long does it take for the car to stop?

Ans. Initial velocity of the car, u=126km/h = 35m/s

Final velocity of the car, v=0

Distance covered by the car before coming to rest, s =200m

Retardation produced in the car= a

From third equation of motion, a can be calculated as:

$$v^{2} - u^{2} = 2as$$
  
(0)<sup>2</sup> - (35)<sup>2</sup> = 2×a×200  
 $a = -\frac{35\times35}{2\times200} = -3.06m / s^{2}$ 

From first equation of motion, time (t) taken by the car to stop can be obtained as:

$$v = u + at$$
  
 $t = \frac{v - u}{a} = \frac{-35}{-3.06} = 11.44s$ 

12. Read each statement below carefully and state with reasons and examples, if it is true or false;

- A particle in one-dimensional motion
- (a) with zero speed at an instant may have non-zero acceleration at that instant
- (b) with zero speed may have non-zero velocity,
- (c) with constant speed must have zero acceleration,
- (d) with positive value of acceleration must be speeding up.
- Ans. (a) True
- (b) False
- (c) True
- (d) False

#### **Explanation:**

(a) When an object is thrown vertically up in the air, its speed becomes zero at maximum height. However, it has acceleration equal to the acceleration due to gravity (g) that acts in the downward direction at that point.

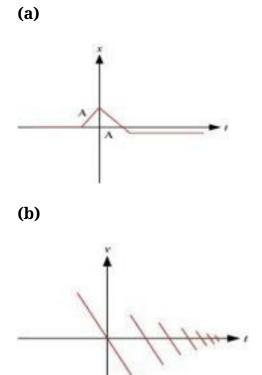
**(b)** Speed is the magnitude of velocity. When speed is zero, the magnitude of velocity along with the velocity is zero.

(c) A car moving on a straight highway with constant speed will have constant velocity. Since acceleration is defined as the rate of change of velocity, acceleration of the car is also zero.

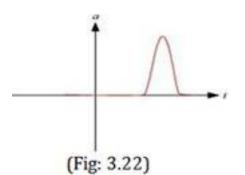
(d) This statement is false in the situation when acceleration is positive and velocity is negative at the instant time taken as origin. Then, for all the time before velocity becomes zero, there is slowing down of the particle. Such a case happens when a particle is projected upwards.

This statement is true when both velocity and acceleration are positive, at the instant time taken as origin. Such a case happens when a particle is moving with positive acceleration or falling vertically downwards from a height.

#### 13. Suggest a suitable physical situation for each of the following graphs (Fig 3.22):



(c)

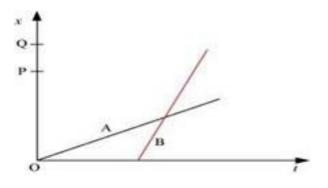


**Ans. (a)** The given *x-t* graph shows that initially a body was at rest. Then, its velocity increases with time and attains an instantaneous constant value. The velocity then reduces to zero with an increase in time. Then, its velocity increases with time in the opposite direction and acquires a constant value. A similar physical situation arises when a football (initially kept at rest) is kicked and gets rebound from a rigid wall so that its speed gets reduced. Then, it passes from the player who has kicked it and ultimately gets stopped after sometime.

(b)In the given *v*-tgraph, the sign of velocity changes and its magnitude decreases with a passage of time. A similar situation arises when a ball is dropped on the hard floor from a height. It strikes the floor with some velocity and upon rebound, its velocity decreases by a factor. This continues till the velocity of the ball eventually becomes zero.

(c)The given *a*-*t* graph reveals that initially the body is moving with a certain uniform velocity. Its acceleration increases for a short interval of time, which again drops to zero. This indicates that the body again starts moving with the same constant velocity. A similar physical situation arises when a hammer moving with a uniform velocity strikes a nail.

14. The position-time (*x-t*) graphs for two children A and B returning from their school O to their homes P and Q respectively are shown in Fig. 3.19. Choose the correct entries in the brackets below;



- (a) (A/B) lives closer to the school than (B/A)
- (b) (A/B) starts from the school earlier than (B/A)
- (c) (A/B) walks faster than (B/A)
- (d) A and B reach home at the (same/different) time
- (e) (A/B) overtakes (B/A) on the road (once/twice).
- Ans. (a) A lives closer to school than B.
- (b) A starts from school earlier than B.
- (c) B walks faster than A.
- (d) A and B reach home at the same time.
- (e) B overtakes A once on the road.

#### **Explanation:**

(a) In the given *x*-*t* graph, it can be observed that distance OP < OQ. Hence, the distance of school from the **A's** home is less than that from **B's** home.

(b) In the given graph, it can be observed that for x = 0, t = 0 for **A**, whereas for x = 0, t has some finite value for **B**. Thus, **A** starts his journey from school earlier than **B**.

(c) In the given *x*-*t* graph, it can be observed that the slope of **B** is greater than that of **A**. Since the slope of the *x*-*t* graph gives the speed, a greater slope means that the speed of **B** is greater than the speed **A**.

(d) It is clear from the given graph that both **A** and **B** reach their respective homes at the same time.

(e) **B** moves later than **A** and his/her speed is greater than that of **A**. From the graph, it is clear that **B** overtakes **A** only once on the road.

### CBSE Class 11 physics Important Questions Chapter 3 Motion in A Straight Line

**4 Marks Questions** 

1. On a two-lane road, car A is travelling with a speed of  $36 \text{ km h}^{-1}$ . Two cars B and C approach car A in opposite directions with a speed of  $54 \text{ km h}^{-1}$  each. At a certain instant, when the distance AB is equal to AC, both being 1 km, B decides to overtake A before C does. What minimum acceleration of car B is required to avoid an accident?

Ans. Velocity of car A,  $v_A = 36$  km/h = 10 m/s

Velocity of car B,  $v_R = 54$  km/h = 15 m/s

Velocity of car C,  $v_C$  = 54 km/h = 15 m/s

Relative velocity of car B with respect to car A,

 $\mathbf{v}_{BA} = \mathbf{v}_B - \mathbf{v}_A$ 

= 15-10 = 5 m/s

Relative velocity of car C with respect to car A,

 $v_{CA} = v_C \cdot (-v_A)$ 

= 15 + 10 = 25 m/s

At a certain instance, both cars B and C are at the same distance from car A i.e.,

*s* = 1 km = 1000 m

Time taken (*t*) by car C to cover 1000 m =  $\frac{1000}{25} = 40s$ 

Hence, to avoid an accident, car B must cover the same distance in a maximum of 40 s.

From second equation of motion, minimum acceleration (*a*) produced by car B can be obtained as:

$$s = ut + \frac{1}{2}at^{2}$$

$$1000 = 5 \times 40 + \frac{1}{2} \times \alpha \times (40)^{2}$$

$$\alpha = \frac{1600}{1600} = 1 \text{m} / \text{s}^{2}$$

2. Explain clearly, with examples, the distinction between:

(a) magnitude of displacement (sometimes called distance) over an interval of time, and the total length of path covered by a particle over the same interval;

(b) magnitude of average velocity over an interval of time, and the average speed over the same interval. [Average speed of a particle over an interval of time is defined as the total path length divided by the time interval]. Show in both (a) and (b) that the second quantity is either greater than or equal to the first.

When is the equality sign true? [For simplicity, consider one-dimensional motion only].

**Ans. (a)** The magnitude of displacement over an interval of time is the shortest distance (which is a straight line) between the initial and final positions of the particle.

The total path length of a particle is the actual path length covered by the particle in a given interval of time.



For example, suppose a particle moves from point A to point B and then, comes back to a point, C taking a total time *t*, as shown below. Then, the magnitude of displacement of the particle = AC.

Whereas, total path length = AB + BC

It is also important to note that the magnitude of displacement can never be greater than the total path length. However, in some cases, both quantities are equal to each other.

(b) Magnitude of average velocity=  $\frac{\text{Magnitude of displacem ent}}{\text{Time interval}}$ 

For the given particle,

Average velocity=  $\frac{AC}{t}$ Average speed= $\frac{\text{Total path length}}{\text{Time interval}}$  $=\frac{AB+BC}{t}$ 

Since (AB + BC) > AC, average speed is greater than the magnitude of average velocity. The two quantities will be equal if the particle continues to move along a straight line.

3. Figure 3.23 gives the x-t plot of a particle executing one-dimensional simple harmonic motion. (You will learn about this motion in more detail in Chapter14). Give the signs of position, velocity and acceleration variables of the particle at t = 0.3 s, 1.2 s, - 1.2 s.

(Fig: 3.23)

**Ans.** Negative, Negative, Positive (at *t* = 0.3 s) Positive, Positive, Negative (at t = 1.2 s) Negative, Positive, Positive (at t = -1.2 s)

For simple harmonic motion (SHM) of a particle, acceleration (*a*) is given by the relation:

$$a = -\omega^2 x \omega \rightarrow angular frequency ... (i)$$

*t* = 0.3 s

In this time interval, *x* is negative. Thus, the slope of the *x*-*t* plot will also be negative. Therefore, both position and velocity are negative. However, using equation (i), acceleration of the particle will be positive.

#### *t* = 1.2 s

In this time interval, *x* is positive. Thus, the slope of the *x*-*t* plot will also be positive. Therefore, both position and velocity are positive. However, using equation (i), acceleration of the particle comes to be negative.

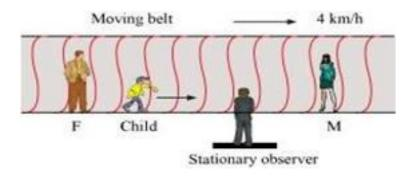
#### *t* = - 1.2 s

In this time interval, *x* is negative. Thus, the slope of the *x*-*t* plot will also be negative. Since both *x* and *t* are negative, the velocity comes to be positive. From equation (i), it can be inferred that the acceleration of the particle will be positive.

4. On a long horizontally moving belt (Fig. 3.26), a child runs to and fro with a speed 9 km h-1 (with respect to the belt) between his father and mother located 50 m apart on the moving belt. The belt moves with a speed of  $4 \text{km} \text{h}^{-1}$ . For an observer on a stationary platform outside, what is the

- (a) speed of the child running in the direction of motion of the belt ?.
- (b) speed of the child running opposite to the direction of motion of the belt ?
- (c) time taken by the child in (a) and (b) ?

Which of the Ans.s alter if motion is viewed by one of the parents?



(Fig: 3

Ans. (a) Speed of the belt,  $v_R = 4 \text{ km/h}$ 

Speed of the boy,  $v_b = 9 \text{ km/h}$ 

Since the boy is running in the same direction of the motion of the belt, his speed (as observed by the stationary observer) can be obtained as:

 $v_{bB} = v_b + v_B = 9 + 4 = 13 \text{ km/h}$ 

**(b)** Since the boy is running in the direction opposite to the direction of the motion of the belt, his speed (as observed by the stationary observer) can be obtained as:

 $v_{bB} = v_b + (-v_B) = 9 - 4 = 5 \text{ km/h}$ 

(c) Distance between the child's parents = 50 m

As both parents are standing on the moving belt, the speed of the child in either direction as observed by the parents will remain the same i.e., 9 km/h = 2.5 m/s.

Hence, the time taken by the child to move towards one of his parents is  $\frac{50}{2.5} = 20s$ .

(d) If the motion is viewed by any one of the parents, Ans.s obtained in (a) and (b) get altered. This is because the child and his parents are standing on the same belt and hence, are equally affected by the motion of the belt. Therefore, for both parents (irrespective of the direction of motion) the speed of the child remains the same i.e., 9 km/h.

For this reason, it can be concluded that the time taken by the child to reach any one of his parents remains unaltered.

5. Two towns A and B are connected by a regular bus service with a bus leaving in either direction every *T* minutes. A man cycling with a speed of  $20 \text{ km h}^{-1}$  in the direction A to B notices that a bus goes past him every 18 min in the direction of his motion, and every 6 min in the opposite direction. What is the period *T* of the bus service and with what speed (assumed constant) do the buses ply on the road?

**Ans.** Let *V* be the speed of the bus running between towns A and B.

Speed of the cyclist, v = 20 km/h

Relative speed of the bus moving in the direction of the cyclist

$$= V - v = (V - 20) \text{ km/h}$$

The bus went past the cyclist every 18 min i.e.,  $\frac{18}{60}h$  (when he moves in the direction of the bus).

Distance covered by the bus =  $(V-20)\frac{18}{60}$  km .....(i)

Since one bus leaves after every *T* minutes, the distance travelled by the bus will be equal to  $V \times \frac{T}{60}$  ....(ii)

Both equations (i) and (ii) are equal.

$$(V-20) \times \frac{18}{60} = \frac{VT}{60}$$
 .....(iii)

Relative speed of the bus moving in the opposite direction of the cyclist

Time taken by the bus to go past the cyclist =  $6\min = \frac{6}{60}h$ 

$$(V+20)\frac{6}{60} = \frac{VT}{60}$$
 ....(iv)

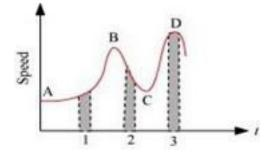
From equations (iii) and (iv), we get

$$(V+20) \times \frac{6}{60} = (V-20) \times \frac{18}{60}$$
$$V+20 = 3V - 60$$
$$2V = 80$$
$$V = 40 \text{ km / h}$$
Substituting the value of V in equ

uation (iv), we get

 $(40+20) \times \frac{6}{60} = \frac{40T}{60}$  $T = \frac{360}{40} = 9\min$ 

6. Figure 3.25 gives a speed-time graph of a particle in motion along a constant direction. Three equal intervals of time are shown. In which interval is the average acceleration greatest in magnitude? In which interval is the average speed greatest? Choosing the positive direction as the constant direction of motion, give the signs of v and *a* in the three intervals. What are the accelerations at the points A, B, C and D?





Ans. Average acceleration is greatest in interval 2

Average speed is greatest in interval 3

v is positive in intervals 1, 2, and 3

*a* is positive in intervals 1 and 3 and negative in interval 2

*a* = 0 at A, B, C, D

Acceleration is given by the slope of the speed-time graph. In the given case, it is given by the slope of the speed-time graph within the given interval of time.

Since the slope of the given speed-time graph is maximum in interval 2, average acceleration will be the greatest in this interval.

Height of the curve from the time-axis gives the average speed of the particle. It is clear that the height is the greatest in interval 3. Hence, average speed of the particle is the greatest in interval 3.

## In interval 1:

The slope of the speed-time graph is positive. Hence, acceleration is positive. Similarly, the speed of the particle is positive in this interval.

## In interval 2:

The slope of the speed-time graph is negative. Hence, acceleration is negative in this interval. However, speed is positive because it is a scalar quantity.

## In interval 3:

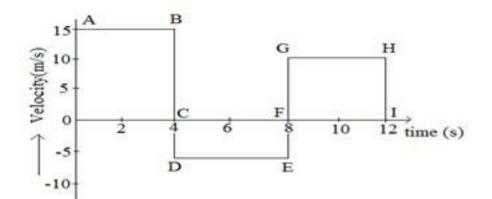
The slope of the speed-time graph is zero. Hence, acceleration is zero in this interval. However, here the particle acquires some uniform speed. It is positive in this interval.

Points A, B, C, and D are all parallel to the time-axis. Hence, the slope is zero at these points. Therefore, at points A, B, C, and D, acceleration of the particle is zero.

# CBSE Class 11 physics Important Questions Chapter 3 Motion in A Straight Line

**5 Marks Questions** 

1.Velocity time graph of a moving particle is shown. Find the displacement (1) 0 - 4 s (2) 0 - 8 (3) 0 12 s from the graph. Also write the differences between distance and displacement.



Ans:(1) Displacement

Diving (0 – 4) s

 $S_1$  = area of OAB s

 $S_1 = 15 \times 4 = 60 \text{ m}$ 

(2) Displacement (0 – 8s)

 $S_2 = S_1 + area (CDEF)$ 

 $S_2 = 60 + (-5) \times 4 = 60 - 20 = 40m$ 

**(3)** Displacement (0 – 12s)

 $S_3 = S_1 + area (CDEF) + area (FGHI)$ 

 $S_3 = 60 - 20 + 40 = 80m$ 

Distance	Displacement
1. Distance is a scalar quantity	1. Displacement is a vector quantity.
2. Distance is always positive	2. Displacement can be positive negative or zero.

2. A player throws a ball upwards with an initial speed of 29.4 m s<sup>-1</sup>.

(a) What is the direction of acceleration during the upward motion of the ball?

(b) What are the velocity and acceleration of the ball at the highest point of its motion?

(c) Choose the x = 0 m and t = 0 s to be the location and time of the ball at its highest point, vertically downward direction to be the positive direction of x-axis, and give the signs of position, velocity and acceleration of the ball during its upward, and downward motion.

(d) To what height does the ball rise and after how long does the ball return to the player's hands? (Take  $g = 9.8 \text{ m s}^{-2}$  and neglect air resistance).

Ans. (a) Downward

**(b)** Velocity = 0, acceleration =  $g_{.8} m/s^2$ 

**(c)** *x* > 0 for both up and down motions, *v* < 0 for up and v > 0 for down motion, *a* > 0 throughout the motion

(d) 44.1 m, 6 s

## **Explanation:**

(a) Irrespective of the direction of the motion of the ball, acceleration (which is actually acceleration due to gravity) always acts in the downward direction towards the centre of the Earth.

(b) At maximum height, velocity of the ball becomes zero. Acceleration due to gravity at a given place is constant and acts on the ball at all points (including the highest point) with a constant value i.e.,  $g_{.8} m/s^2$ .

(c) During upward motion, the sign of position is positive, sign of velocity is negative, and sign of acceleration is positive. During downward motion, the signs of position, velocity, and acceleration are all positive.

(d) Initial velocity of the ball, *u* = 29.4 m/s

Final velocity of the ball, v = 0 (At maximum height, the velocity of the ball becomes zero)

Acceleration,  $a = -g = -9.8 m / s^2$ 

From third equation of motion, height (s) can be calculated as:

$$v^{2} - u^{2} = 2gs$$
  
 $s = \frac{v^{2} - u^{2}}{2g}$   
 $= \frac{(0)^{2} - (29.4)^{2}}{2 \times (-9.8)} = 44.1m$ 

From first equation of motion, time of ascent (t) is given as:

$$v = u + at$$
  
 $t = \frac{v - u}{a} = \frac{-29.4}{-9.8} = 3s$ 

Time of ascent = Time of descent

Hence, the total time taken by the ball to return to the player's hands = 3 + 3 = 6 s.

3. A ball is dropped from a height of 90 m on a floor. At each collision with the floor, the ball loses one tenth of its speed. Plot the speed-time graph of its motion between t = 0 to 12 s.

**Ans.** Ball is dropped from a height, *s* = 90 m

Initial velocity of the ball, u = 0

Acceleration,  $a = g = 9.8 m/s^2$ 

Final velocity of the ball = v

From second equation of motion, time (*t*) taken by the ball to hit the ground can be obtained as:

$$s = ut + \frac{1}{2}at^{2}$$
  
 $90 = 0 + \frac{1}{2} \times 9.8t^{2}$   
 $t = \sqrt{18.38} = 4.29s$ 

From first equation of motion, final velocity is given as:

$$v = u + at$$

Rebound velocity of the ball,  $u_r = \frac{9}{10}v = \frac{9}{10} \times 42.04 = 37.84 \text{m} / \text{s}$ 

Time (*t*) taken by the ball to reach maximum height is obtained with the help of first equation of motion as:

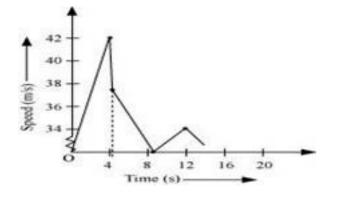
$$v = u_r + at' = 37.84 + (-9.8) t'$$
  
 $t' = \frac{-37.84}{-9.8} = 3.86s$ 

Total time taken by the ball =  $t + t^{2} = 4.29 + 3.86 = 8.15$  s

As the time of ascent is equal to the time of descent, the ball takes 3.86 s to strike back on the floor for the second time.

The velocity with which the ball rebounds from the floor  $=\frac{9}{10} \times 37.84 = 34.05 \text{m} / \text{s}$ 

Total time taken by the ball for second rebound = 8.15 + 3.86 = 12.01 s The speed-time graph of the ball is represented in the given figure as:



4. A man walks on a straight road from his home to a market 2.5 km away with a speed of  $5 \text{ km h}^{-1}$ . Finding the market closed, he instantly turns and walks back home with a speed of 7.5 km h<sup>-1</sup>. What is the

(a) magnitude of average velocity, and

(b) average speed of the man over the interval of time (i) 0 to 30 min, (ii) 0 to 50 min, (iii) 0 to 40 min? [Note: You will appreciate from this exercise why it is better to define average speed as total path length divided by time, and not as magnitude of average velocity. You would not like to tell the tired man on his return home that his averages speed was zero!]

**Ans.** Time taken by the man to reach the market from home,  $t_1 = \frac{2.5}{5} = \frac{1}{2}h = 30 \min$ 

Time taken by the man to reach home from the market,  $t_2 = \frac{2.5}{7.5} = \frac{1}{3}h = 20 \min$ 

Total time taken in the whole journey = 30 + 20 = 50 min

Average velocity = 
$$\frac{\text{Displacement}}{\text{Time}} = \frac{2.5}{\frac{1}{2}} = 5 \text{ km / h} \qquad \dots (a(i))$$

Average speed =  $\frac{\text{Distance}}{\text{Time}} = \frac{2.5}{\frac{1}{2}} = 5 \text{km} / \text{h} \dots (b(i))$ 

Time = 50 min =  $\frac{5}{6}$  h

Net displacement = 0

Total distance = 2.5 + 2.5 = 5 km

Average Velocity= $\frac{\text{Di splacement}}{\text{Time}} = 0 \dots (a(ii))$ Average Speed= $\frac{\text{Di s tan ce}}{\text{Time}} = \frac{5}{\left(\frac{5}{6}\right)} = 6 \text{ km / h} \dots (b(ii))$ 

Speed of the man = 7.5 km

Distance travelled in first 30 min = 2.5 km

Distance travelled by the man (from market to home) in the next 10 min

$$= 7.5 \times \frac{10}{60} = 1.25$$
 km

Net displacement = 2.5 -1.25 = 1.25 km

Total distance travelled = 2.5 + 1.25 = 3.75 km

Average velocity= $\frac{1.25}{\left(\frac{40}{60}\right)} = \frac{1.25 \times 3}{2} = 1.875 \text{ km / h } \dots (a(iii))$ 

Average speed = 
$$\frac{3.75}{\left(\frac{40}{60}\right)}$$
 = 5.625 km / h .....(b(iii))

5. A three-wheeler starts from rest, accelerates uniformly with  $1 \text{ m s}^{-2}$  on a straight road for 10 s, and then moves with uniform velocity. Plot the distance covered by the vehicle during the nth second (n = 1,2,3....) versus n. What do you expect this plot to be during accelerated motion: a straight line or a parabola?

#### Ans. Straight line

Distance covered by a body in *n*th second is given by the relation

$$D_n = u + \frac{\alpha}{2}(2n-1)....(i)$$

Where,

*u* = Initial velocity

*a* = Acceleration

*n* = Time = 1, 2, 3, ...., *n* 

In the given case,

u = 0 and  $a = \frac{1}{m} \frac{s^2}{s^2}$ 

$$\therefore D_n = \frac{1}{2}(2n-1)$$
 .....(ii)

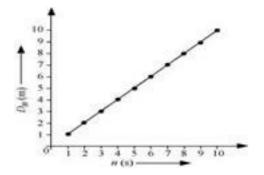
This relation shows that:

Now, substituting different values of *n* in equation (iii), we get the following table:

n	1	2	3	4	5	6	7	8	9	10

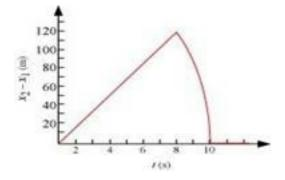
Dn 0.5 1.5 2.5 3.5 4.5 5.5 6.5 7.5 8.5 9.5

The plot between n and  $D_n$  will be a straight line as shown:



Since the given three-wheeler acquires uniform velocity after 10 s, the line will be parallel to the time-axis after n = 10 s.

6. Two stones are thrown up simultaneously from the edge of a cliff 200 m high with initial speeds of 15 m/s and 30 m/s. Verify that the graph shown in Fig. 3.27 correctly represents the time variation of the relative position of the second stone with respect to the first. Neglect air resistance and assume that the stones do not rebound after hitting the ground. Take  $g = 10 \text{ m} / \text{s}^2$ . Give the equations for the linear and curved parts of the plot.



**Ans.** *For first stone:* 

Initial velocity,  $\mathbf{u}_{I}$  = 15 m/s

Acceleration,  $a = -g = -10 m/s^2$ 

Using the relation,

$$x_1 = x_0 + u_1 t + \frac{1}{2} a t^2$$

Where , height of the cliff,  $\,x_{\,0}=200m$ 

$$x_1 = 200 + 15t - 15t^2 \dots (i)$$

When this stone hits the ground,  $x_{\parallel} = 0$ 

$$\therefore -5t^{2} + 15t + 200 = 0$$
  

$$t^{2} - 3t - 40 = 0$$
  

$$t^{2} - 8t + 5t - 40 = 0$$
  

$$t(t - 8) + 5(t - 8) = 0$$
  

$$t = 8 \text{ s or } t = -5 \text{ s}$$

Since the stone was projected at time *t* = 0, the negative sign before time is meaningless.

∴*t* = 8 s

For second stone:

Initial velocity,  $\mathbf{u}_{II}$  = 30 m/s

Acceleration,  $a = -g = -10 m/s^2$ 

Using the relation,

 $x_2 = x_0 + u_{11}t + \frac{1}{2}at^2$ = 200 + 30t - 5t<sup>2</sup> ....(ii)

At the moment when this stone hits the ground;  $x_2 = 0$ 

 $-5t^2 + 30t + 200 = 0$ 

$$t^{2} - 6t - 40 = 0$$
  

$$t^{2} - 10t + 4t + 40 = 0$$
  

$$t(t - 10) + 4(t - 10) = 0$$
  

$$t(t - 10)(t + 4) = 0$$

t = 10 s or t = -4 s

Here again, the negative sign is meaningless.

Subtracting equations (i) and (ii), we get

$$x_2 - x_1 = (200 + 30t - 5t^2) - (200 + 15t - 5t^2)$$
  
 $x_2 - x_1 = 15t$  .....(iii)

Equation (iii) represents the linear path of both stones. Due to this linear relation between  $(x_2 - x_1)$  and *t*, the path remains a straight line till 8 s.

Maximum separation between the two stones is at t = 8 s.

 $(x_2 - x_1) max = 15 \times 8 = 120 m$ 

This is in accordance with the given graph.

After 8 s, only second stone is in motion whose variation with time is given by the quadratic equation:

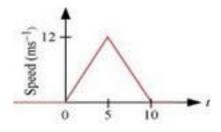
$$x_2 - x_1 = 200 + 30t - 5t^2$$

Hence, the equation of linear and curved path is given by

 $x_2 - x_1 = 15t$  (Linear path)

 $x_2 - x_1 = 200 + 30t - 5t^2$  (Curved path)

7. The speed-time graph of a particle moving along a fixed direction is shown in Fig. 3.28. Obtain the distance traversed by the particle between (a) t = 0 s to 10 s, (b) t = 2 s to 6 s.



(Fig. 3.28)

### What is the average speed of the particle over the intervals in (a) and (b)?

**Ans. (a)** Distance travelled by the particle = Area under the given graph

$$=\frac{1}{2}\times(10-0)\times(12-0)=60$$
 m

Average speed =  $\frac{\text{Distance}}{\text{Time}} = \frac{60}{10} = 6\text{m/s}$ 

(b) Let  $s_1$  and  $s_2$  be the distances covered by the particle between time

t = 2 s to 5 s and t = 5 s to 6 s respectively.

Total distance (*s*) covered by the particle in time *t* = 2 s to 6 s

$$s = s_1 + s_2 \dots (i)$$

For distance s1:

Let *u*'be the velocity of the particle after 2 s and *a*' be the acceleration of the particle in t = 0 to t = 5 s.

Since the particle undergoes uniform acceleration in the interval t = 0 to t = 5 s, from first equation of motion, acceleration can be obtained as:

v = u + at

Where,

v = Final velocity of the particle

$$12 = 0 + a' \times 5$$

$$\alpha' = \frac{12}{5} = 2.4 \text{m} / \text{s}^2$$

Again, from first equation of motion, we have

$$v = u + at$$
  
= 0 + 2.4 × 2 = 4.8 m/s

Distance travelled by the particle between time 2 s and 5 s i.e., in 3 s

$$s_1 = u't + \frac{1}{2}a't^2$$
  
=  $4.8 \times 3 + \frac{1}{2} \times 2.4 \times (3)^2$   
=  $25.2m$  .....(ii)

For distance  $s_2$ :

Let *a*" be the acceleration of the particle between time t = 5 s and t = 10 s.

From first equation of motion,

v = u + at (where v = 0 as the particle finally comes to rest)

$$0 = 12 + a^{"} \times 5$$

$$\alpha'' = \frac{-12}{5}$$
$$= -2.4 \text{m}/\text{s}^2$$

Distance travelled by the particle in 1s (i.e., between t = 5 s and t = 6 s)

$$s_2 = u'' t + \frac{1}{2} at^2$$
  
=  $12 \times a + \frac{1}{2} (-2.4) \times (1)^2$   
=  $12 - 1.2 = 10.8m$  .....(iii)

From equations (i), (ii), and (iii), we get

*s* = 25.2 + 10.8 = 36 m

$$\therefore$$
 Average speed =  $\frac{36}{4} = 9 \text{ m / s}$