# LINES AND ANGLES

## (A) Main Concepts and Results

- An angle is formed when two lines or rays or line segments meet or intersect.
- When the sum of the measures of two angles is 90°, the angles are called complementary angles. Each of them is called complement of the other.
- When the sum of the measures of two angles is 180°, the angles are called supplementary angles. Each of them is called supplement of the other.
- Two angles are called adjacent angles, if they have a common vertex and a common arm but no common interior points.
- A linear pair is a pair of adjacent angles whose non-common sides are opposite rays.
- When two lines intersect, the vertically opposite angles so formed are equal.
- When two lines are intersected by a transversal, eight angles are formed. These angles can be classified as 4 interior angles, 4 exterior angles, 4 pairs of corresponding angles, 2 pairs of alternate interior angles, 2 pairs of alternate exterior angles and two pairs of interior angles on the same side of the transversal.
- If two parallel lines are intersected by a transversal,
  - (i) each pair of corresponding angles is equal.
  - (ii) each pair of alternate interior angles is equal.
  - (iii) each pair of interior angles on the same side of the transversal is supplementary.
- Converses of the above results are also true.

# (B) Solved Examples

# In each of the Examples 1 to 4, there are four options, out of which one option is correct. Write the correct one.

Example 1:	The angles between No are	orth and East and North and Wes
	<ul><li>(a) complementary an</li><li>(b) supplementary ang</li></ul>	C .
	(c) both acute angles	W←→E
	(d) both obtuse angles	S
Solution:	Correct answer is (b).	$\mathbf{F}_{\mathbf{i}}$
Example 2:	Which of the follow: angles are supplement	01
	(a) 48°, 42°	(b) 60°, 60°
	(c) 75°, 105°	(d) 179°, 2°
		CCV -
A point name a	location.	A point A
<b>A line</b> is perfectl for ever in both	y straight and extends directions.	e C line e, or $HC$
<b>A plane</b> is a per extends forever i	fectly flat surface that in all directions.	$p E^{\bullet}$ • $D F^{\bullet}$ plane $p$ , or plane $DEF$
<b>A segment</b> , or line of a line between	ne segment, is the part n two points.	G H GH

J

ΚJ

ĸ

**A ray** is part of a line that starts at one point and extends for ever in one direction.

Solution:	Correct answer is (c).	7
Example 3:	In Fig. 5.2, a pair of corresponding angles is	$\leftarrow \qquad 1/2 \\ 4/3 \rightarrow \qquad $
	(a) ∠1, ∠2	
	(b) ∠3, ∠6	5 6
	(c) ∠3, ∠5	$\leftarrow 8/7$
	(d) ∠3, ∠7	
Solution:	Correct answer is (d).	Fig. 5.2

**Example 4:**If two lines are intersected by a transversal, then the<br/>number of pairs of interior angles on the same side of<br/>the transversal is(a) 1(b) 2(c) 3(d) 4

**Solution:** Correct answer is (b).

000

 $\bigcirc$ 

An **angle** ( $\angle$ ) is formed by two rays with a common endpoint called the *vertex* (plural, *vertices*). Angles can be measured in degrees, m $\angle$ 1 means the measure of  $\angle$ 1. The angles can be named  $\angle$ XYZ,  $\angle$ 1, or  $\angle$ Y. The vertex must be the middle letter.

#### In Examples 5 to 7, fill in the blanks to make the statements true.

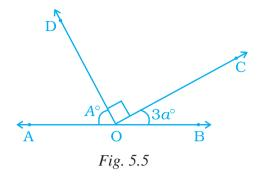
Example 5 :	Two lines in a plane which never meet at any point are called
Solution:	parallel lines
Example 6:	Angles of a linear pair are as well as
Solution:	adjacent, supplementary
Example 7:	Adjacent angles have a common vertex, a common
	and no-common
Solution:	arm, interior points

## In Examples 8 to 11, state whether the statements are True or False.

Example 8:	Sum of two complementary angles is 180°.
Solution:	False
Example 9:	Sum of two supplementary angles is 180°.
Solution:	True
Example 10:	Sum of interior angles on the same side of a transversal with two parallel lines is 90°.
Solution:	False
Example 11:	Vertically opposite angles are equal.
Solution:	True
Example 12:	In Fig. 5.3, four line P R T segments PQ, QR, RS and ST are making the letter W, PQ  RS and QR  ST. If angle between PQ and QR is 39°, find the values of $x$ and $y$ .
Solution:	Since PQ  RS and QR isQStransversal, soFig. 5.3 $x = 39^{\circ}$ [Alternate interior angles]Again QR  ST and RS is a transversal.Therefore, $y = x$ [Alternate interior angles]or $y = 39^{\circ}$
Example 13:	In Fig. 5.4, are the angles 1 and 2 of the letter N forming a pair of adjacent angles? Give reasons.
Solution:	No, $\angle 1$ and $\angle 2$ are not forming a pair of adjacent angles as they do not have a common vertex. Fig. 5.4
Example 14:	In Fig. 5.5, the points A, O and B are collinear. Ray OC $\perp$ ray OD. Check whether

∠AOD and ∠BOC are complementary,
∠AOC and ∠BOC are supplementary.

**Solution:** Since points A, O and B are collinear (Given), therefore AB is a straight line.



(i) As O is a point on the line AB, therefore  $\angle AOD + \angle DOC + \angle BOC = 180^{\circ}$ 

or,  $\angle AOD + \angle BOC + 90^\circ = 180^\circ$ 

or,  $\angle AOD + \angle BOC = 90^{\circ}$ 

So,  $\angle AOD$  and  $\angle BOC$  are complementary angles.

(ii) Also,  $\angle AOC$  and  $\angle BOC$  are supplementary as  $\angle AOC + \angle BOC = 180^{\circ}$ 

A **right angle** measures 90°. An **acute angle** measures greater than 0° and less than 90°. An **obtuse angle** measures greater than 90° and less than 180°. **Complementary angles** are two angles whose measures add to 90°. **Supplmentary angles** are two angles whose measures add to 180°.

Example 15:	In Fig. 5.6 ABIEF, EDICB and $\angle APE$ is 39°. Find $\angle CQF$ .	D
Solution:	Since ED  BC and AB is a transversal, so	$\begin{array}{c} A & P \\ \hline & & \\ 39^{\circ} \end{array} \\ \end{array} \\ B$
	so $\angle QBP = \angle APE$ [Corresponding angles] or $\angle QBP = 39^{\circ}$	
	Now, AB  EF and BC is a transversal.	L <sub>C</sub>
	Therefore, ∠FQB = ∠QBP [Alternate interior angles]	Fig. 5.6

or  $\angle$ FQB = 39° Also,  $\angle CQF + \angle FQB = 180^{\circ}$ [Linear pair] So  $\angle CQF + 39^{\circ} = 180^{\circ}$  $\angle CQF = 180^{\circ} - 39^{\circ}$ or  $\angle CQF = 141^{\circ}$ or Out of a pair of complementary angles, one is two-third Example 16: of the other. Find the angles. Solution: Let one angle be *x*. So, other angle =  $90^{\circ} - x$ Thus,  $\frac{2}{3} \times x = 90^\circ - x$  $2x = 270^{\circ} - 3x$ or  $2x + 3x = 270^{\circ}$ or  $5x = 270^{\circ}$ or

or 
$$x = \frac{270^{\circ}}{5} = 54^{\circ}$$

So, one angle =  $54^{\circ}$  and the other angle =  $90^{\circ} - 54^{\circ} = 36^{\circ}$ .

Congruent figures have the same size and same shape.

- Segments that have the same length are congruent.
- Angles that have the same measure are congruent.
- The symbol for congruence is  $\cong$ , which is read as "is congruent to."

**Example 17:** In Fig. 5.7, CD intersects the line AB at F,  $\angle$ CFB = 50° and  $\angle$ EFA =  $\angle$ AFD. Find the measure of  $\angle$ EFC. E Let  $\angle EFA = x$ . Solution: Then  $\angle AFD = x$ . 50° It is given that CD intersects R line AB at F. Therefore,  $\angle CFB = \angle AFD$ (Vertically opposite angles) 'n Fig. 5.7 So.  $x = 50^{\circ}$ 

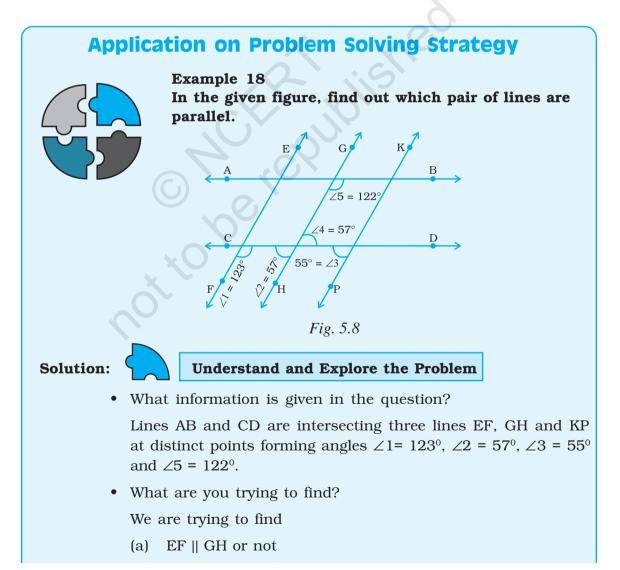
But  $\angle$ EFA =  $\angle$ AFD which gives  $\angle$ EFA = 50°

Now  $\angle CFB + \angle EFA + \angle EFC = 180^{\circ}$  [As AB is a straight line]. or,  $50^{\circ} + 50^{\circ} + \angle EFC = 180^{\circ}$ or,  $\angle EFC = 180^{\circ} - 100^{\circ}$ Thus,  $\angle EFC = 80^{\circ}$ .

# Think and Discuss

000

- **1.** Tell which statements are correct: If  $\angle X$  and  $\angle Y$  are congruent,
  - **a.**  $\angle X = \angle Y$  **b.**  $m \angle X = m \angle Y$  **c.**  $\angle X \cong \angle Y$ .
- 2. Explain why vertically opposite angles must always be congruent.



- (b) GH || KP or not
- (c) EF || KP or not
- (d) AB || CD or not

#### **Plan a Strategy**

(a) Since we want to find whether the lines are parallel or not, therefore recall the conditions when the lines are parallel.

The lines are parallel if it satisfies any one of the following,

- (1) when corresponding angles are equal
- (2) when alternate interior angles are equal
- (3) when the sum of interior angles on the same side of the transversal is 180°.
- (b) Find out what type of angles are formed by lines EF, GH, KP taking AB or CD as transversal.

# Solve

For lines EF and GH, taking CD as transversal, ∠1 and ∠2 are interior angles on the same side of the transversal. Therefore, we check whether the sum of ∠1 and ∠2 is 180° or not.

$$\angle 1 = 123^{\circ}, \ \angle 2 = 57^{\circ}, \ \angle 1 + \ \angle 2 = 123^{\circ} + 57^{\circ} = 180^{\circ}$$

Since the sum of interior  $\angle$ 's on the same side of the transversal is 180°, therefore EF || GH.

• For lines GH and KP, taking CD as transversal,  $\angle 2$  and  $\angle 3$  are corresponding  $\angle$ 's. If these angles are equal, then lines are parallel.

∠2 = 57°, ∠3 = 55°

 $\angle 2 \neq \angle 3$ . Since corresponding angles are not equal, therefore, GH is not parallel to KP.

• Similarly, for lines EF and KP, taking CD as transversal  $\angle 1$  and  $\angle 3$  are interior angles on the same side of the transversal.

 $\angle 1 = 123^{\circ}, \angle 3 = 55^{\circ}, \angle 1 + \angle 3 = 123^{\circ} + 55^{\circ}=178^{\circ}$ . Since the sum is not equal to  $180^{\circ}$ ,

therefore EF is not parallel to KP.

• For lines AB and CD, taking GH as a transversal  $\angle 2 = \angle 4 = 57^{\circ}$  (vertically opp.  $\angle$ 's).

 $\angle 5$  and  $\angle 4$  are interior angles on the same side of the

transversal and  $\angle 5 + \angle 4 = 122^\circ + 57^\circ = 179^\circ \neq 180^\circ$ . Therefore, AB is not parallel to CD.



- EF||GH, since sum of interior ∠'s on the same side of transversal is 180°.
- GH is not parallel to KP, since corresponding angles formed are not equal.
- EF is not parallel to KP, since the sum of interior  $\angle$ 's on the same side of the transversal is not equal to  $180^{\circ}$ .
- AB is not parallel to CD, since the sum of interior ∠'s on the same side of the transversal is not equal to 180°.

000

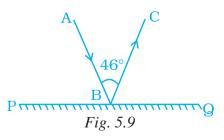
## Think and Discuss

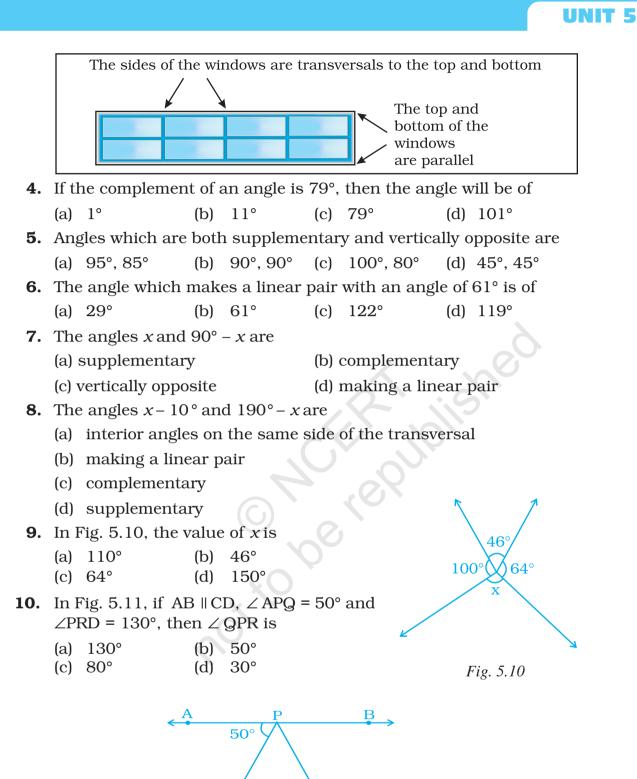
- **1. Can** you find whether the lines EF, GH, KP, AB and CD are parallel or not by using other conditions of parallel lines?
- **2. Discuss** with your classmates regarding their method towards this problem.

## (C) Exercise

#### In questions 1 to 41, there are four options out of which one is correct. Write the correct one.

- 1. The angles between North and West and South and East are
  - (a) complementary
- (b) supplementary
- (c) both are acute (d) both are obtuse
- 2. Angles between South and West and South and East are
  - (a) vertically opposite angles
  - (b) complementary angles
  - (c) making a linear pair
  - (d) adjacent but not supplementary
- **3.** In Fig. 5.9, PQ is a mirror, AB is the incident ray and BC is the reflected ray. If  $\angle ABC = 46^\circ$ , then  $\angle ABP$  is equal to
  - (a) 44° (b) 67°
  - (c) 13° (d) 62°





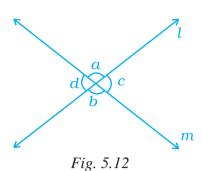
130°

Fig. 5.11

- **11.** In Fig. 5.12, lines *l* and *m* intersect each other at a point. Which of the following is false?
  - (a)  $\angle a = \angle b$  (b)  $\angle d = \angle c$
  - (c)  $\angle a + \angle d = 180^{\circ}$  (d)  $\angle a = \angle d$
- **12.** If angle P and angle Q are supplementary and the measure of angle P is 60°, then the measure of angle Q is

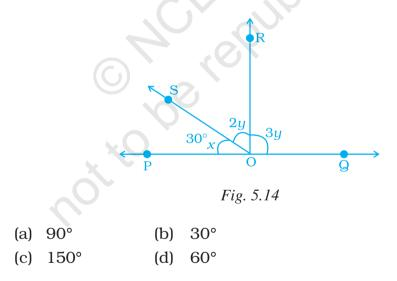
(a)	120°	(b)	60°
-----	------	-----	-----

- (c)  $30^{\circ}$  (d)  $20^{\circ}$
- **13.** In Fig. 5.13, POR is a line. The value of *a* is
  - (a) 40° (b) 45°
  - (c)  $55^{\circ}$  (d)  $60^{\circ}$
- **14.** In Fig. 5.14, POQ is a line. If  $x = 30^{\circ}$  then  $\angle$  QOR is



P O R





#### **PROPERTIES OF TRANSVERSALS TO PARALLEL LINES**

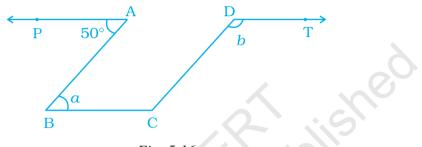
If two parallel lines are intersected by a transversal, corresponding angles are congurent,

- alternate interior angles are congruent
- and alternate exterior angles are congruent.

If the transversal is perpendicular to the parallel lines, all of the angles formed are congruent to  $90^{\circ}$  angles.

15.		of an angle wh ts supplement is	
	(a) 36°	(b) 144°	
	(c) 16°	(d) 64°	
<b>16</b> .	In Fig. 5.15, t	he value of <i>y</i> is	6y 2.
	(a) 30°	(b) 15°	$\leftarrow 08^{-29} \rightarrow$
	(c) 20°	(d) 22.5°	Fig. 5.15
1 -			

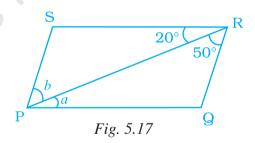
**17.** In Fig. 5.16, PA  $\parallel$  BC  $\parallel$  DT and AB  $\parallel$  DC. Then, the values of *a* and *b* are respectively.

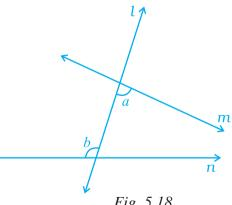






- **18.** The difference of two complementary angles is 30°. Then, the angles are
  - (a) 60°, 30° 70°, 40° (b)
  - (c)  $20^{\circ}, 50^{\circ}$ (d) 105°,75°
- **19.** In Fig. 5.17, PQ || SR and SP || RQ. Then, angles a and b are respectively
  - (a) 20°, 50° (b) 50°, 20°
  - (c) 30°,50° (d) 45°, 35°
- **20.** In Fig. 5.18, *a* and *b* are
  - (a) alternate exterior angles
  - (b) corresponding angles
  - (c) alternate interior angles
  - (d) vertically opposite angles
- **21.** If two supplementary angles are in the ratio 1:2, then the bigger angle is
  - (a) 120° (b) 125°
  - (c) 110° 90° (d)







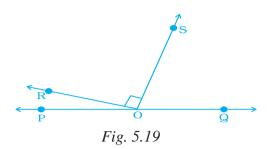


UNIT 5

22. In Fig. 5.19, ∠ROS is a right angle and ∠POR and ∠QOS are in the ratio 1 : 5. Then, ∠QOS measures

(a)	150°	(b)	75°
<i>.</i> .		( 1)	~ ~ ~

(c)  $45^{\circ}$  (d)  $60^{\circ}$ 



- **23.** Statements a and b are as given below:
  - *a*: If two lines intersect, then the vertically opposite angles are equal.
  - *b*: If a transversal intersects, two other lines, then the sum of two interior angles on the same side of the transversal is 180°.

#### Then

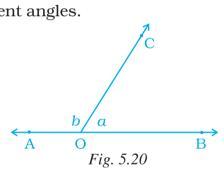
- (a) Both *a* and *b* are true
- (b) *a* is true and *b* is false
- (c)  $\boldsymbol{a}$  is false and  $\boldsymbol{b}$  is true (d) both  $\boldsymbol{a}$  and  $\boldsymbol{b}$  are false
- **24.** For Fig. 5.20, statements *p* and *q* are given below:
  - *p*: *a* and *b* are forming a linear pair.
  - *q*: *a* and *b* are forming a pair of adjacent angles.

#### Then,

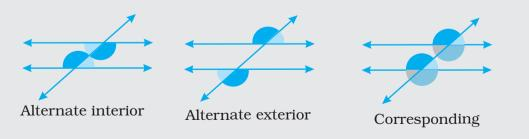
000

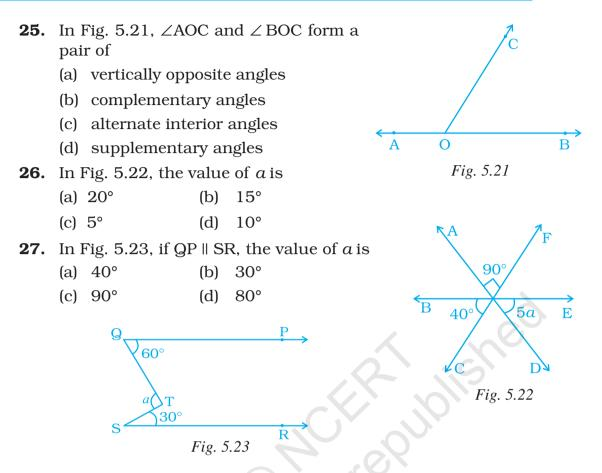
 $\bigcirc$ 

- (a) both  $\boldsymbol{p}$  and  $\boldsymbol{q}$  are true
- (b) *p* is true and *q* is false
- (c) *p* is false and *q* is true
- (d) both p and q are false



**A transversal** is a line that intersects two or more lines that lie in the same plane in distinct points. Transversals to parallel lines form angles with special properties.





**28.** In which of the following figures, *a* and *b* are forming a pair of adjacent angles?

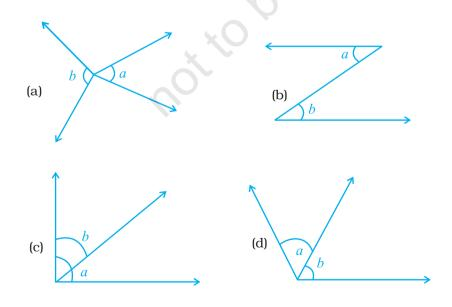


Fig. 5.24

# Think and Discuss

000

- **1. Tell** how many different angles would be formed by a transversal intersecting three parallel lines. How many different angle measures would there be?
- **2.** Explain how a transversal could intersect two other lines so that corresponding angles are not congruent.
- **29.** In a pair of adjacent angles, (i) vertex is always common, (ii) one arm is always common, and (iii) uncommon arms are always opposite rays

Then

- (a) All (i), (ii) and (iii) are true
- (b) (iii) is false
- (c) (i) is false but (ii) and (iii) are true
- (d) (ii) is false
- **30.** In Fig. 5.25, lines PQ and ST intersect at O. If  $\angle POR = 90^{\circ}$  and x: y = 3: 2, then *z* is equal to

(a)	126°	(b)	144°	(c)	136°	(d) 154°
-----	------	-----	------	-----	------	----------

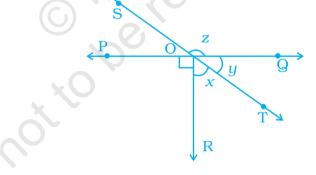


Fig. 5.25

TR	IANGLE SUM THEOREI	Μ
Words	Numbers	Algebra
The angle measures of a triangle add to 180°.		$r^{\circ} + s^{\circ} + t^{\circ} = 180^{\circ}$

**31.** In Fig. 5.26, POQ is a line, then *a* is **κ** R equal to (a) 35° 100° (b) (c) 80° (d) 135° a **32.** Vertically opposite angles are always Ó 100 (a) supplementary S 135° (b) complementary (c) adjacent Fig. 5.26 (d) equal **33.** In Fig. 5.27,  $a = 40^{\circ}$ . The value of *b* is (a) 20° (b) 24° (c) 36° (d) 120° **34.** If an angle is 60° less than two times 5b, K2a of its supplement, then the greater angle is Fig. 5.27 (a) 100° 80° (b) (c) 60° (d) 120° **35.** In Fig. 5.28, PQ || RS. If  $\angle 1 = (2a+b)^\circ$  and  $\angle 6 = (3a-b)^\circ$ , then 3 the measure of  $\angle 2$  in terms of b is (a)  $(2+b)^{\circ}$ (b) (3-b)° (c) (108-b)° (d)  $(180-b)^{\circ}$ R S **36.** In Fig. 5.29, PQ||RS and a : b = 3 : 2. Then, f is equal to (a) 36° 108° (b)Fig. 5.28 (c) 72° 144° (d) s R h

Fig. 5.29

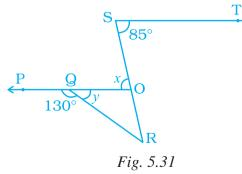
An **acute triangle** has 3 acute angles. A **right triangle** has 1 right angle, An **obtuse triangle** has 1 obtuse angle.

An **e quilateral triangle** has 3 congruent sides and 3 congruent angles. An **isosceles triangle** has at least 2 congruent sides and 2 congruent angles. A **scalene triangle** has no congruent sides and no congruent angles.

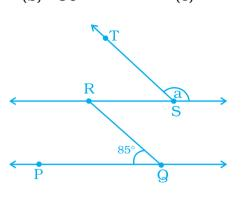
- **37.** In Fig. 5.30, line *l* intersects two parallel lines PQ and RS. Then, which one of the following is not true?
- (a)  $\angle 1 = \angle 3$ (b) ∠2 = ∠4 (d)  $\angle 4 = \angle 8$ (c)  $\angle 6 = \angle 7$ **38.** In Fig. 5.30, which one of the following is not true? (a)  $\angle 1 + \angle 5 = 180^{\circ}$ (b)  $\angle 2 + \angle 5 = 180^{\circ}$ S Ř (c) ∠3 + ∠8 = 180° (d)  $\angle 2 + \angle 3 = 180^{\circ}$ Fig. 5.30 **39.** In Fig. 5.30, which of the following is true? (a)  $\angle 1 = \angle 5$ (b)  $\angle 4 = \angle 8$  (c)  $\angle 5 = \angle 8$ (d) ∠3 = ∠7 00 **Think and Discuss**
- **1. Explain** whether a right triangle can be equilateral. Can it be isosceles? scalene?
- **2.** Explain whether a triangle can have two right angles. Can it have two obtuse angles?

**40.** In Fig. 5.31, PQ||ST. Then, the value of x + y is

(a)	125°	(b)	135°
(c)	145°	(d)	120°



41. In Fig. 5.32, if PQ||RS and
QR||TS, then the value *a* is
(a) 95°
(b) 90°
(c) 85° (d)





#### In questions 42 to 56, fill in the blanks to make the statements true.

- **42.** If sum of measures of two angles is 90°, then the angles are \_\_\_\_\_.
- **43.** If the sum of measures of two angles is 180°, then they are \_\_\_\_\_.
- **44.** A transversal intersects two or more than two lines at \_\_\_\_\_ points.

#### If a transversal intersects two parallel lines, then (Q. 45 to 48).

- **45.** sum of interior angles on the same side of a transversal is \_\_\_\_\_.
- **46.** alternate interior angles have one common \_\_\_\_\_.
- **47.** corresponding angles are on the \_\_\_\_\_\_ side of the transversal.
- **48.** alternate interior angles are on the \_\_\_\_\_\_ side of the transversal.
- **49.** Two lines in a plane which do not meet at a point anywhere are called \_\_\_\_\_ lines.
- **50.** Two angles forming a \_\_\_\_\_\_ pair are supplementary.
- **51.** The supplement of an acute is always \_\_\_\_\_\_ angle.
- **52.** The supplement of a right angle is always \_\_\_\_\_\_ angle.
- **53.** The supplement of an obtuse angle is always \_\_\_\_\_\_ angle.
- **54.** In a pair of complementary angles, each angle cannot be more than \_\_\_\_\_90°.
- **55.** An angle is 45°. Its complementary angle will be \_\_\_\_\_\_.
- **56.** An angle which is half of its supplement is of \_\_\_\_\_

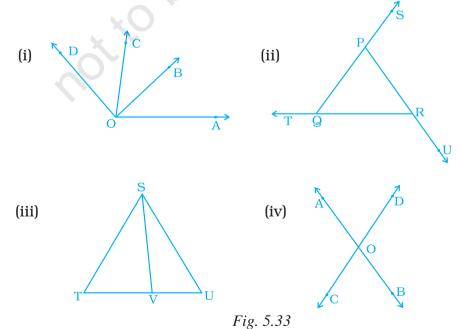
#### In questions 57 to 71, state whether the statements are True or False.

**57.** Two right angles are complementary to each other.

UNIT 5

75°

- **58.** One obtuse angle and one acute angle can make a pair of complementary angles.
- **59.** Two supplementary angles are always obtuse angles.
- 60. Two right angles are always supplementary to each other.
- **61.** One obtuse angle and one acute angle can make a pair of suplementary angles.
- **62.** Both angles of a pair of supplementary angles can never be acute angles.
- **63.** Two supplementary angles always form a linear pair.
- **64.** Two angles making a linear pair are always supplementary.
- **65.** Two angles making a linear pair are always adjacent angles.
- **66.** Vertically opposite angles form a linear pair.
- **67.** Interior angles on the same side of a transversal with two distinct parallel lines are complementary angles.
- **68.** Vertically opposite angles are either both acute angles or both obtuse angles.
- **69.** A linear pair may have two acute angles.
- **70.** An angle is more than 45°. Its complementary angle must be less than 45°.
- 71. Two adjacent angles always form a linear pair.
- **72.** Write down each pair of adjacent angles shown in the following figures:



**73.** In each of the following figures, write, if any, (i) each pair of vertically opposite angles, and (ii) each linear pair.

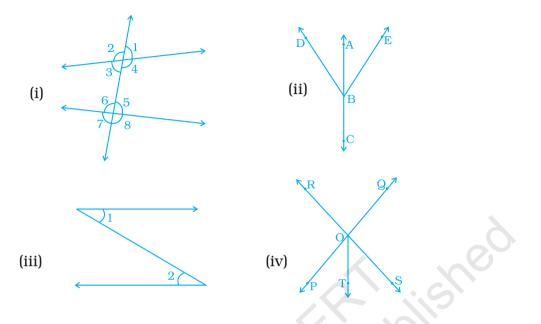
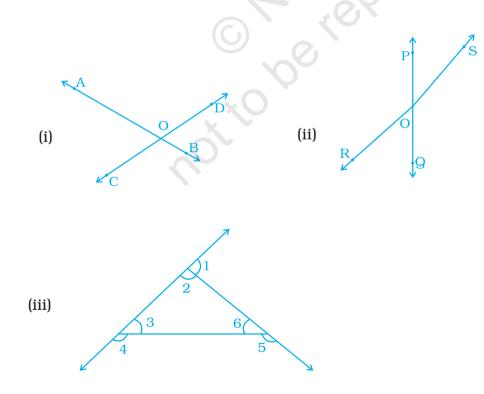


Fig. 5.34

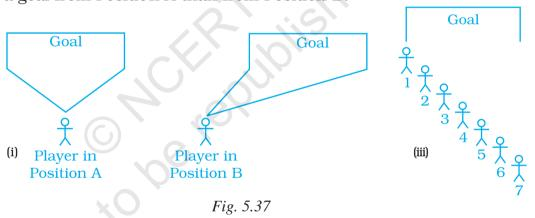
**74.** Name the pairs of supplementary angles in the following figures:





 $\begin{array}{c} T \\ P \\ 42^{\circ} \\ R \\ U \\ Fig. 5.36 \end{array}$ 

**76.** The drawings below (Fig. 5.37), show angles formed by the goalposts at different positions of a football player. The greater the angle, the better chance the player has of scoring a goal. For example, the player has a better chance of scoring a goal from Position A than from Position B.



Goal

4 5

(ii)

2 3

In Parts (a) and (b) given below it may help to trace the diagrams and draw and measure angles.

- (a) Seven football players are practicing their kicks. They are lined up in a straight line in front of the goalpost [Fig.(ii)]. Which player has the best (the greatest) kicking angle?
- (b) Now the players are lined up as shown in Fig. (iii). Which player has the best kicking angle?
- (c) Estimate atleast two situations such that the angles formed by different positions of two players are complement to each other.
- **77.** The sum of two vertically opposite angles is 166°. Find each of the angles.

**75.** In Fig. 5.36, PQ || RS, TR || QU and  $\angle$ PTR = 42°. Find  $\angle$ QUR.

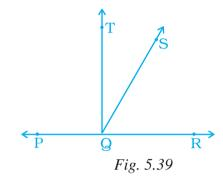
**78.** In Fig. 5.38, *l*||*m*||*n*.

 $\angle$  QPS = 35° and  $\angle$  QRT = 55°. Find  $\angle$  PQR.

**79.** In Fig. 5.39, P, Q and R are collinear points and TQ  $\perp$  PR,

Name; (a) pair of complementary angles

- (b) two pairs of supplementary angles.
- (c) four pairs of adjacent angles.



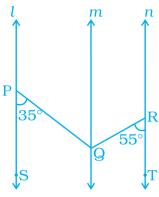


Fig 540

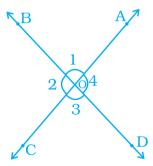
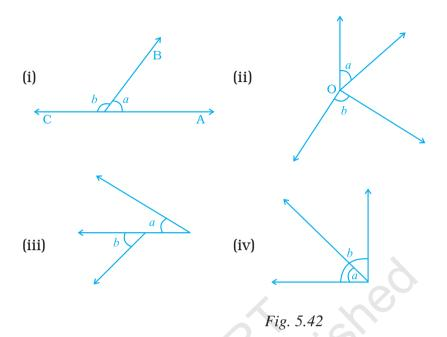
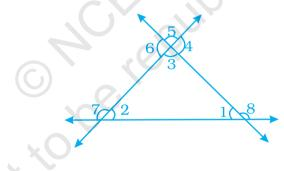


Fig. 5.41

- **80.** In Fig. 5.40, OR ⊥ OP.
  - (i) Name all the pairs of adjacent angles.
  - (ii) Name all the pairs of complementary angles.
- **81.** If two angles have a common vertex and their arms form opposite rays (Fig. 5.41), Then,
  - (a) how many angles are formed?
  - (b) how many types of angles are formed?
  - (c) write all the pairs of vertically opposite angles.
- **82.** In (Fig 5.42) are the following pairs of angles adjacent? Justify your answer.



83. In Fig. 5.43, write all the pairs of supplementary angles.





- **84.** What is the type of other angle of a linear pair if
  - (a) one of its angle is acute?
  - (b) one of its angles is obtuse?
  - (c) one of its angles is right?
- **85.** Can two acute angles form a pair of supplementary angles? Give reason in support of your answer.
- **86.** Two lines AB and CD intersect at O (Fig. 5.44). Write all the pairs of adjacent angles by taking angles 1, 2, 3, and 4 only.

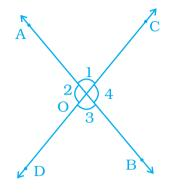
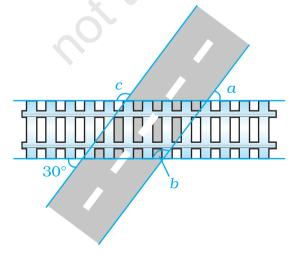


Fig. 5.44

Polygon	Number of Sides
Triangle	3
Quadrilateral	4
Pentagon	5
Hexagon	6
Heptagon	7
Octagon	8
n-gon	n

- **87.** If the complement of an angle is 62°, then find its supplement.
- **88.** A road crosses a railway line at an angle of  $30^{\circ}$  as shown in Fig.5.45. Find the values of *a*, *b* and *c*.



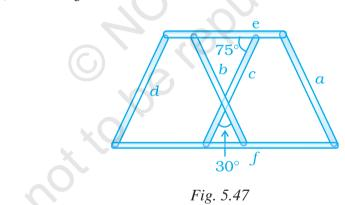


**89**. The legs of a stool make an angle of  $35^{\circ}$  with the floor as shown in Fig. 5.46. Find the angles *x* and *y*.





- **90.** Iron rods *a*, *b*, *c*, *d*, *e* and *f* are making a design in a bridge as shown in Fig. 5.47, in which  $a \parallel b, c \parallel d, e \parallel f$ . Find the marked angles between
  - (i) *b* and *c*
  - (ii) d and e
  - (iii) d and f
  - (iv) c and f



**91.** Amisha makes a star with the help of line segments *a*, *b*, *c*, *d*, *e* and *f*, in which  $a \parallel d$ ,  $b \parallel e$  and  $c \parallel f$ . Chhaya marks an angle as 120° as shown in Fig. 5.48 and asks Amisha to find the  $\angle x$ ,  $\angle y$  and  $\angle z$ . Help Amisha in finding the angles.

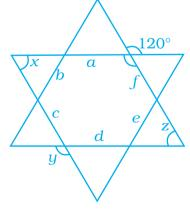
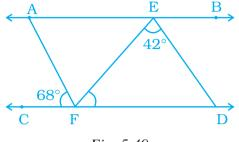


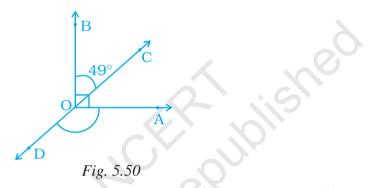
Fig. 5.48

**92.** In Fig. 5.49, AB||CD, AF||ED,  $\angle AFC = 68^{\circ}$  and  $\angle FED = 42^{\circ}$ . Find  $\angle EFD$ .

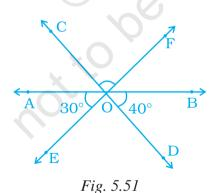




**93.** In Fig. 5.50, OB is perpendicular to OA and  $\angle BOC = 49^\circ$ . Find  $\angle AOD$ .

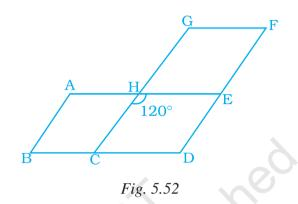


**94.** Three lines AB, CD and EF intersect each other at O. If  $\angle AOE = 30^{\circ}$  and  $\angle DOB = 40^{\circ}$  (Fig. 5.51), find  $\angle COF$ .

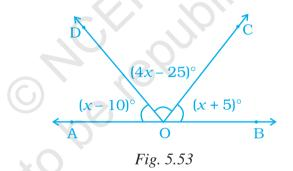


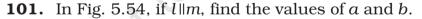
- **95.** Measures (in degrees) of two complementary angles are two consecutive even integers. Find the angles.
- **96.** If a transversal intersects two parallel lines, and the difference of two interior angles on the same side of a transversal is 20°, find the angles.

- **97.** Two angles are making a linear pair. If one of them is one-third of the other, find the angles.
- **98.** Measures (in degrees) of two supplementary angles are consecutive odd integers. Find the angles.
- **99.** In Fig. 5.52, AE || GF || BD, AB || CG || DF and  $\angle$ CHE = 120°. Find  $\angle$ ABC and  $\angle$ CDE.









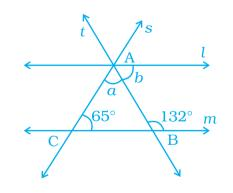
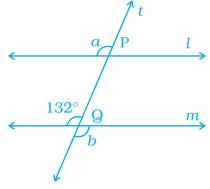


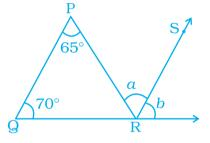
Fig. 5.54

**102.** In Fig. 5.55,  $l \parallel m$  and a line *t* intersects these lines at P and Q, respectively. Find the sum 2a + b.



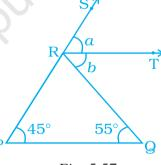


**103.** In Fig. 5.56, QP $\parallel$ RS. Find the values of *a* and *b*.





**104.** In Fig. 5.57, PQ ∥ RT. Find the value of *a* + *b*.



- **105.** In Fig 5.58, PQ, RS and UT are parallel lines.
  - (i) If  $c = 57^{\circ}$  and  $a = \frac{c}{3}$ , find the value of *d*.

(ii) If 
$$c = 75^{\circ}$$
 and  $a = \frac{2}{5}c$ , find *b*.

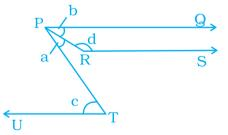
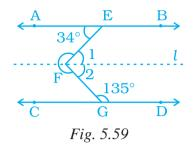


Fig. 5.58

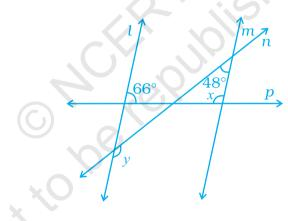
**106.** In Fig. 5.59, AB||CD. Find the reflex  $\angle$  EFG.



Look for a pattern between the number of sides and the number of triangles.



**107.** In Fig. 5.60, two parallel lines *l* and *m* are cut by two transversals *n* and *p*. Find the values of *x* and *y*.





**108.** In Fig. 5.61, *l*, *m* and *n* are parallel lines, and the lines *p* and *q* are also parallel. Find the values of *a*, *b* and *c*.

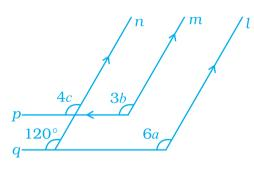


Fig. 5.61

**109.** In Fig. 5.62, state which pair of lines are parallel. Give reason.

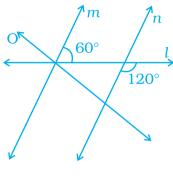
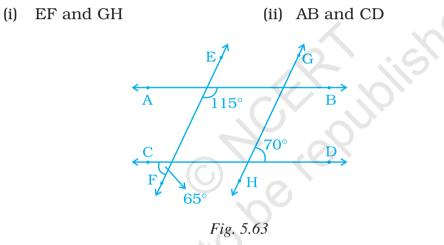


Fig. 5.62

**110.** In Fig. 5.63, examine whether the following pairs of lines are parallel or not:



**111.** In Fig. 5.64, find out which pair of lines are parallel:

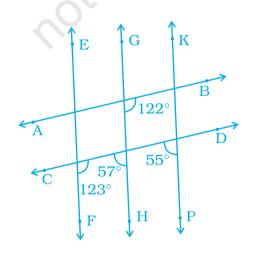
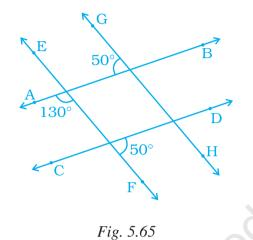


Fig. 5.64

- **112.** In Fig. 5.65, show that
  - (i)  $AB \parallel CD$
  - (ii) EF || GH



**113.** In Fig. 5.66, two parallel lines *l* and *m* are cut by two transversals *p* and *q*. Determine the values of *x* and *y*.

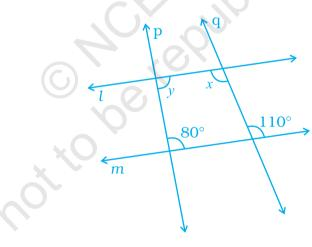


Fig. 5.66

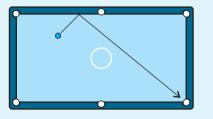
# (D) Applications

1. The game pool belongs to billiard sports and generally played with a cue stick which is used to strike billiard balls, moving them around a cloth-covered billiards table with six pocket bounded by rubber cushions.

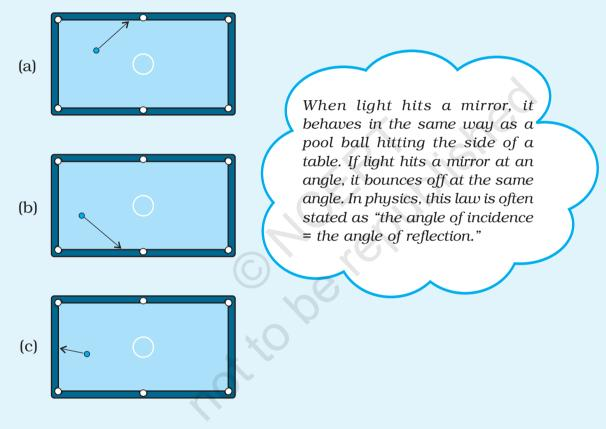
The angle at which a pool ball hits the side of a table has the same



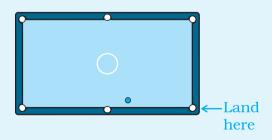
measure as the angle at which it bounces off the side. This is shown in the drawing at the right. The marked angles have the same measure, and the arrow shows the ball's path.



In Parts (a)–(c), trace the drawing. Then use your protractor to find the path the ball will take when it bounces off the side. Tell whether the ball will go into a pocket or hit another side. (Draw just one bounce.)



(d) Try to trace this drawing. Draw a path for which the ball will bounce off a side and land in the lower-right pocket.



#### 2. Crossword Puzzle

Fill the crossword puzzle with the help of following clues:

#### Across

- 1. Two lines in a plane which do not intersect each other.
- 2. A pair of adjacent angles having their non common arms opposite rays.
- 3. A pair of angles having a common vertex, a common arm and their interiors do not overlap.
- 4. The two lines are intersected by a line at distinct points.
- 5. The sum of two angles is 90°.

#### Down

- 6. Sum of two angles is 180°.
- 7. The two lines in a plane intersect each other at one and only one point are called \_\_\_\_\_\_.
- 8. When two parallel lines intersected by a transversal at two distinct points then the \_\_\_\_\_\_ angles are equal.

