Lesson 4

A Glass of Lemonade



Guess who the people are in the picture and what they are doing:





Work in pairs and say how you can help your parents in the kitchen.

Let's read:

Bubu : Ma, it's very hot today. I feel very thirsty.

Mother: Would you like a glass of lemonade?

Bubu : Lemonade?

Mother: It's a drink made from lemon. Come to the kitchen

dear. I'll show you how to make lemonade.

Bubu : Oh, that would be nice.



(Bubu and his mother are in the kitchen.)

Mother: Here is a jug of water. Bubu, can you bring me a lemon

from the vegetable basket?

Bubu : Here it is, Ma.

Mother: You are very quick! Let's see what we need. We need

a knife, a glass, a spoon, some sugar and a little salt.

Bubu, are you ready?

Bubu : Yes, Ma.

Mother : First, take a glass of water. Cut the lemon into two halves.

Squeeze one half of the lemon into the glass of water. Put two spoonfuls of sugar. Next, add a pinch of salt. Stir the mixture with the spoon. Your lemonade is ready.

Bubu : Oh! It's simple. I can do it myself now.

Mother : Now taste it.

Bubu : Oh! lovely.

Mother: Can you make one for me next time?

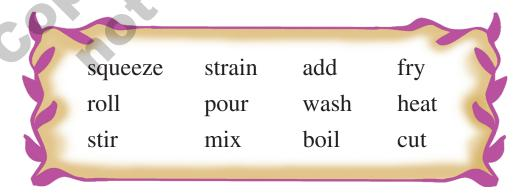
Bubu : Sure Ma, I'll make some lemonade for you tomorrow.

ACTIVITIES

1. Listen and say 'True' or 'False':

- a) Mother is teaching Bubu how to make lemonade.
- b) Bubu has brought a glass of water and two lemons.
- c) Mother is squeezing one half of the lemon into the glass of water.
- d) Bubu is stirring the mixture with a spoon.

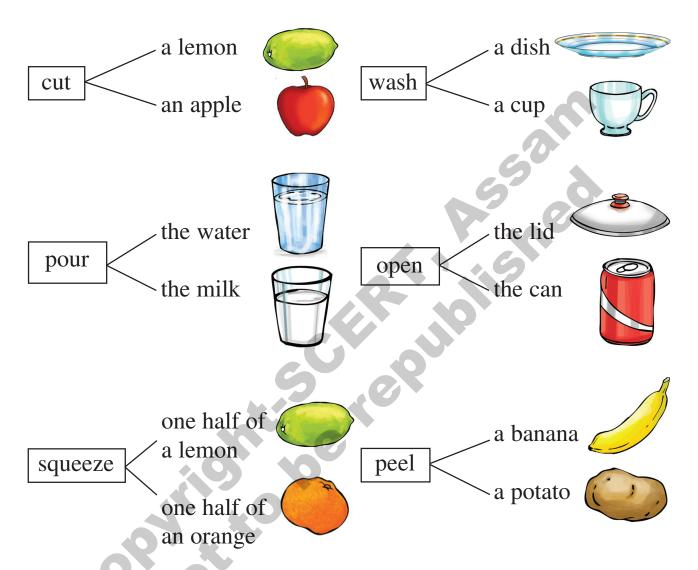
2. These are some of the works we do in the kitchen:



Now, listen to your teacher and show the actions.

3. a) Bubu is going to make a glass of lemonade for his mother. But he has forgotten the steps. Help him by arranging the steps in the correct order. Write the serial numbers in the boxes. The first one is done for you: Add a pinch of salt. Cut the lemon into two halves. Squeeze one half of the Stir the mixture with the lemon into the glass. spoon. Add two spoonfuls of Take a glass of water. sugar.

4. a) Let's read the groups of words. They are all action words:



4. b) Now, listen to your teacher and show the actions:

- i) Pour a glass of water.
- iv) Peel a banana.
- ii) Squeeze one half of a lemon.
- v) Cut a lemon into two halves.

iii) Wash a dish.

vi) Open a window.

The teacher will say the sentences randomly and learners will show the actions.

5. Let's read:

A kitchen is a room where meals are cooked. Do you know the names of other rooms in a house?



a dining room
A dining room is mainly used for eating meals.



a bathroom
A bathroom is a room to
have a bath.



a bedroom

A bedroom is a room to sleep in.

6. Read and match:

- a bathroom
- a kitchen
- a dining room
- a bedroom

- a room mainly used for eating meals.
- a room to sleep in.
- a room where meals are cooked.
- a room to have a bath.

7. Let's read the names of a few things we use in the kitchen:



a tray

a glass

a saucer

a cup

8. You can find at least seven names of things that are used in the kitchen in the grid. Circle them. One is done for you:

S	A	U	С	Е	R	M	U	G
Т	J	С	U	Р	Т	S	P	L
О	S	A	U	С	Е	P	A	N
V	A	V	N	В	I	0	N	J
Е	U	O	С	S	Н	0	R	Т
Т	S	Ι	Е	V	Е	N	U	G

9. Let's sing and play:

Oranges and lemons,

Sold for a rupee.

All the school girls

Are so many.

The grass is green,

And the rose is red.

Remember me


When you are sad.



10. Talk to your friend and choose words and phrases from column A, B and C to make sentences:


A	В	С
Mother	added squeezed	one half of the lemon into the glass. two spoonfuls of sugar and a pinch of salt to the glass.

Now, write the sentences in the board below:



11. Choose the words/groups of words in the box to complete the sentences:

oranges bottle of salt knife jar of sugar







The _____ is on the table.



The _____ is just beside the glass.



The _____ is in the cupboard.

12. Read the following sentences:

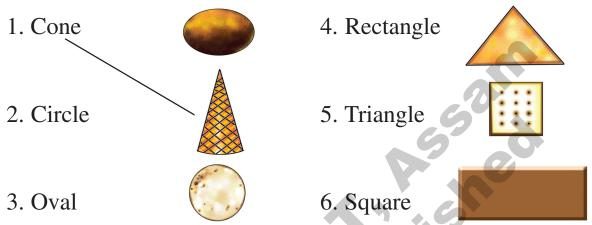
Bubu is in the kitchen. He is trying to help his mother. She is making tea for them. They are planning to go to the market. It is a sunny day. They will take an umbrella with them.



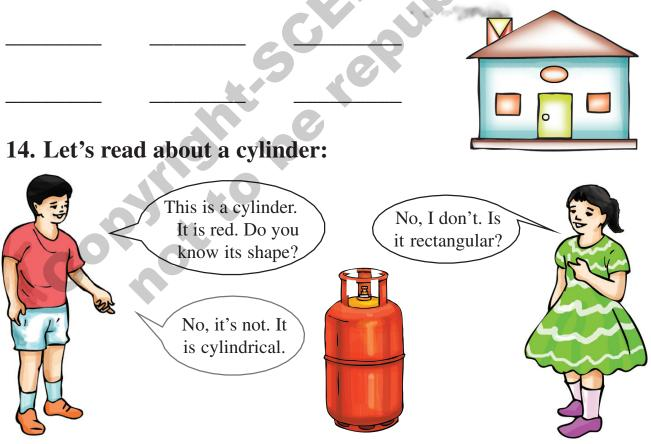
Underline the words - 'he', 'she', 'his', 'they', 'it'. These are words used instead of Bubu, his mother and the day. Now, match the words under A with those under B. One is done for you:

A	В
he	Bubu's mother
she	Bubu and his mother
his	Bubu
them	A sunny day
it	Bubu's

13. a) Bonti is Bubu's sister. She likes to eat the following things. Read the names of their shapes. Match the pictures with the names of their shapes. One is done for you:



13. b) Identify the shapes in the house and write them:



The teacher will help learners to play roles with the dialogues in the bubbles.

Lesson 4

For the Teacher

This lesson begins with a picture reading activity to be done by learners in pairs. The teacher will ask learners how they can help their parents in the kitchen before the main text "A Glass of Lemonade" is introduced.

Listening

In Activity 4b), learners will show actions while they listen to the teacher read the sentences given.

Speaking

Speaking activities like describing pictures, singing "Oranges and lemons......." (Activity 9) with action will help learners to develop their speaking ability. The teacher will help them during these activities.

Reading

The teacher will guide learners while they read aloud the texts for developing correct pronunciation, for comprehension, matching sentences and show the actions as they read the texts in the activities.

The teacher can use the text to help learners to play roles.

Writing

Several writing exercises have been included in the lesson.

A substitution table provided in Activity 10 will enable learners to write a few sentences with the help of the teacher.

The teacher will guide learners to pick words from the box and fill in the blanks in Activity 11.

Vocabulary

Vocabulary items related to kitchen along with pictures are incorporated in the lesson. The teacher will introduce some action words related to a kitchen by showing actions.(Activities 2,3 & 4)

Learning Outcomes:

The learner -

- 1. reads small texts in English with comprehension i.e. identifies main idea, details and sequence and draws conclusions in English.
- 2. uses meaningful short sentences in English, orally and in writing, uses a variety of nouns, pronouns, adjectives and prepositions in context as compared to previous class.
- 3. recites poems individually/in groups with correct pronunciation and intonation.
- 4. responds appropriately to oral messages/telephonic communication.
