
#### UNIT-5

### RAIN... RAIN...

Look at the picture and answer the question given below.





What do you see in the picture?

# II.A. Look at the picture and answer the questions given below.



- 1. What do you see in the picture?
- 2. What will the boy do now?
- B. Your teacher will tell you what happened on a rainy day. Listen carefully and answer the following.

(Note: Listening text is in Appendix-1)

- 1. Why did Abhi jump from the bed?
- 2. What did Abhi's mother say?
- 3. What do you like to do when it rains?



#### III. Read the following.

#### Rain... Rain...

It's raining.

It is raining on the houses, roads and hills.

There is rain on the flowers, fruits and leaves.

It is raining on the green grass.

1. Where is it raining?

2. It's raining and you want to go out. How will you go?

There are water droplets on the green grass and they are shining.





Abhi and Siddu are floating paper boats. Some children are jumping. Sweety and Snoopy are also playing with the children. Children are splashing water on each other. They are happy playing in the rain.

- 1. What are the boys floating?
- 2. What other things are the children doing?
- 3. Who else are playing with the children?
- 4. Do you like playing in the rain?
- 5. How do you enjoy in the rain?



Meena is standing in the verandah. She is looking at the children. She too wants to play in the rain.

"I also want to play, Amma, hautch! hautch! ...," Meena asks her mother. But her mother says, "Don't go out in the rain. You are sneezing."

Meena wants to play. She gets an idea.

1. Why does mother not allow Meena to go out in the rain?

2. What idea, do you think, Meena gets?

Now, Meena joined the other children. But, she is not wet. Why? Because, she is under an umbrella. 1. Where is Meena in the picture? 2. Why is Meena not jumping or running? 3. Why is Meena not wet? Meena is turning her umbrella round and round. She takes



Sweety in her arms.

### IV. Do the following.

### A. Fill in the blanks. Choose the right word from the brackets.

1.	The road is full of (water/vehicles).
2.	There are water droplets on(grass/fruits).
3.	Meena is in the (verandah/kitchen).
4.	Children are (happy/sad).
5.	Abhi and Siddu are playing with (paper boats.
	toy train).

#### B. Answer the following questions.


1. V	hy are the children happy?
Ans	
2.	How does Meena not get wet?
Ans.	
3.	What things do you use to protect yourself from rain?
A	

I am the boss of my body.
I can take care of my body.
I respect all parts of my body.





## C. What are the children doing in the picture given below? Do you like it? Why?





D. Talk to your friends and find out how many of them did the following. Put a tick (✓) mark.

Did they	Name	es of your f	riends
	1	2	3
get wet in the rain?			
make paper boats?			
touch a frog?		1	
make kites?			
fly kites?			
splash rain water?			
jump in the rain water?			

E. One day Meena left her umbrella at school. While going home in the evening it started raining. She walked in the rain and reached home in wet clothes.

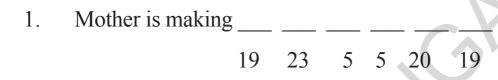



## Sit in groups and complete the conversation between Meena and her mother. Role play it.

Mother:	Where is?
Meena:	At
Mother:	Why did you leave it there?
Meena:	There was no when I started.
Mother:	
Meena:	I am the
F. I a	m the winner! winner!
	ite any six words from the list given in the circle. Put only one word in one box.  Your teacher will read out any six words one by one. Listen and put a cross (x) if the word she/he calls out is in the box.  The one who crosses out all the words first says,"I am the winner."
jum	Words:  n, umbrella, boat, pp, window, mother, tch, children, grass, water, road.

G	Letters with numbers are given in the box. Pick up letter under each number and replace the numbers writing it in the blanks and read. One is done for you.	by
	Meena is in the water	•
	16 12 1 25 0 14 7	

Meena is **playing** in the water.






a	b	c	d	e	f	g	h	i	J	k	1	m
1	2	3	4	5	6	7	8	9	10	11	12	13
n 14	o 15	р 16	<b>q</b> 17	r 18	<b>s</b> 19	t 20	u 21	v 22	w 23	x 24	у 25	

#### H. Project work

Draw pictures of two things that we use in rainy season. Colour them. Talk about them.



#### V. Sing, dance and add lines

#### Rain on the green grass...

Rain on the green grass,

Rain on the house top,

Rain on the hill,

Rain on the tree,

Rain on everything,

But not upon me.



Add lines...

kain on				

