<u>Objectives</u>

After studying this Unit, you will be able to

- explain the terms minerals, ores, concentration, benefaction, calcination, roasting, refining, etc.;
- understand the principles of oxidation and reduction as applied to the extraction procedures;
- apply the thermodynamic concepts like that of Gibbs energy and entropy to the principles of extraction of Al, Cu, Zn and Fe;
- explain why reduction of certain oxides like Cu₂O is much easier than that of Fe₂O₃;
- explain why CO is a favourable reducing agent at certain temperatures while coke is better in some other cases;
- explain why specific reducing agents are used for the reduction purposes.

General Principles and Processes of Isolation of Elements

Unit

Thermodynamics illustrates why only a certain reducing element and a minimum specific temperature are suitable for reduction of a metal oxide to the metal in an extraction.

A few elements like carbon, sulphur, gold and noble gases, occur in free state while others in combined forms in the earth's crust. The extraction and isolation of an element from its combined form involves various principles of chemistry. A particular element may occur in a variety of compounds. The process of metallurgy and isolation should be such that it is chemically feasible and commercially viable. Still, some general principles are common to all the extraction processes of metals. For obtaining a particular metal, first we look for **minerals** which are naturally occurring chemical substances in the earth's crust obtainable by mining. Out of many minerals in which a metal may be found, only a few are viable to be used as sources of that metal. Such minerals are known as **ores**.

Rarely, an ore contains only a desired substance. It is usually contaminated with earthly or undesired materials known as **gangue**. The extraction and isolation of metals from ores involve the following major steps:

- Concentration of the ore,
- Isolation of the metal from its concentrated ore, and
- Purification of the metal.

The entire scientific and technological process used for isolation of the metal from its ores is known as **metallurgy**. In the present Unit, first we shall describe various steps for effective concentration of ores. After that we shall discuss the principles of some of the common metallurgical processes. Those principles shall include the thermodynamic and electrochemical aspects involved in the effective reduction of the concentrated ore to the metal.

6.1 Occurrence of Metals

Elements vary in abundance. Among metals, aluminium is the most abundant. It is the third most abundant element in earth's crust (8.3% approx. by weight). It is a major component of many igneous minerals including mica and clays. Many gemstones are impure forms of Al_2O_3 and the impurities range from Cr (in 'ruby') to Co (in 'sapphire'). Iron is the second most abundant metal in the earth's crust. It forms a variety of compounds and their various uses make it a very important element. It is one of the essential elements in biological systems as well.

The principal ores of aluminium, iron, copper and zinc have been given in Table 6.1.

Metal	Ores	Composition
Aluminium	Bauxite	$AlO_x(OH)_{3-2x}$ [where 0 < x < 1]
	Kaolinite (a form of clay)	$[Al_2(OH)_4 Si_2O_5]$
Iron	Haematite	Fe_2O_3
	Magnetite	Fe_3O_4
	Siderite	FeCO ₃
	Iron pyrites	FeS_2
Copper	Copper pyrites	$CuFeS_2$
	Malachite	CuCO ₃ .Cu(OH) ₂
	Cuprite	Cu ₂ O
	Copper glance	Cu_2S
Zinc	Zinc blende or Sphalerite	ZnS
	Calamine	ZnCO ₃
	Zincite	ZnO

Table 6.1:	Principal	Ores	of Some	Important	Metals

For the purpose of extraction, bauxite is chosen for aluminium. For iron, usually the oxide ores which are abundant and do not produce polluting gases (like SO_2 that is produced in case iron pyrites) are taken. For copper and zinc, any of the listed ores (Table 6.1) may be used depending upon availability and other relevant factors. Before proceeding for concentration, ores are graded and crushed to reasonable size.

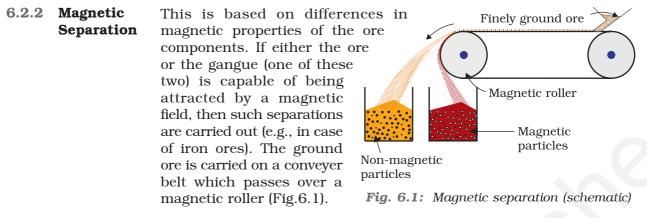
6.2 Concentration of Ores

6.2.1 Hydraulic Washing

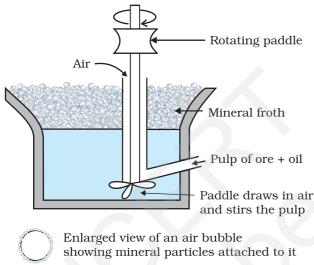
Removal of the unwanted materials (e.g., sand, clays, etc.) from the ore is known as *concentration*, *dressing* or *benefaction*. It involves several steps and selection of these steps depends upon the differences in physical properties of the compound of the metal present and that of the *gangue*. The type of the metal, the available facilities and the environmental factors are also taken into consideration. Some of the important procedures are described below.

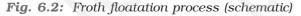
This is based on the differences in gravities of the ore and the *gangue* particles. It is therefore a type of *gravity separation*. In one such process,

an upward stream of running water is used to wash the powdered ore. The lighter gangue particles are washed away and the heavier ores are left behind.



6.2.3Froth
Floatation
MethodThis method has been in use for removing gangue from sulphide ores. In
this process, a suspension of the powdered ore is made with water. To it,
collectors and froth stabilisers are added. Collectors (e. g., pine oils, fatty





acids, xanthates, etc.) enhance non-wettability of the mineral particles and froth stabilisers (e. g., cresols, aniline) stabilise the froth.

The mineral particles become wet by oils while the gangue particles by water. A rotating paddle agitates the mixture and draws air in it. As a result, froth is formed which carries the mineral particles. The froth is light and is skimmed off. It is then dried for recovery of the ore particles.

Sometimes, it is possible to separate two sulphide ores by adjusting proportion of oil to water or by using '*depressants*'. For example, in case of an ore containing ZnS and PbS, the depressant used is NaCN. It selectively prevents ZnS from coming to the froth but allows PbS to come with the froth.

The Innovative Washerwoman

One can do wonders if he or she has a scientific temperament and is attentive to observations. A washerwoman had an innovative mind too. While washing a miner's overalls, she noticed that sand and similar dirt fell to the bottom of the washtub. What was peculiar, the copper bearing compounds that had come to the clothes from the mines, were caught in the soapsuds and so they came to the top. One of her clients was a chemist, Mrs. Carrie Everson. The washerwoman told her experience to Mrs. Everson. The latter thought that the idea could be used for separating copper compounds from rocky and earth materials on large scale. This way an invention was born. At that time only those ores were used for extraction of copper, which contained large amounts of the metal. Invention of the *Froth Floatation Method* made copper mining profitable even from the low-grade ores. World production of copper soared and the metal became cheaper.

6.2.4 Leaching Leaching is often used if the ore is soluble in some suitable solvent. The following examples illustrate the procedure:

(a) Leaching of alumina from bauxite

The principal ore of aluminium, bauxite, usually contains SiO₂, iron oxides and titanium oxide (TiO₂) as impurities. Concentration is carried out by digesting the powdered ore with a concentrated solution of NaOH at 473 – 523 K and 35 – 36 bar pressure. This way, Al_2O_3 is leached out as sodium aluminate (and SiO₂ too as sodium silicate) leaving the impurities behind:

$$Al_2O_3(s) + 2NaOH(aq) + 3H_2O(l) \rightarrow 2Na[Al(OH)_4](aq)$$
(6.1)

The aluminate in solution is neutralised by passing CO_2 gas and hydrated Al_2O_3 is precipitated. At this stage, the solution is seeded with freshly prepared samples of hydrated Al_2O_3 which induces the precipitation:

 $2Na[Al(OH)_4](aq) + CO_2(g) \rightarrow Al_2O_3.xH_2O(s) + 2NaHCO_3 (aq)$ (6.2)

The sodium silicate remains in the solution and hydrated alumina is filtered, dried and heated to give back pure Al_2O_3 :

$$Al_2O_3.xH_2O(s) \xrightarrow{H_2O(s)} Al_2O_3(s) + xH_2O(g)$$
 (6.3)

(b) Other examples

In the metallurgy of silver and that of gold, the respective metal is leached with a dilute solution of NaCN or KCN in the presence of air (for O_2) from which the metal is obtained later by replacement:

$$4M(s) + 8CN^{-}(aq) + 2H_2O(aq) + O_2(g) \rightarrow 4[M(CN)_2]^{-}(aq) + 4OH^{-}(aq) (M= Ag \text{ or } Au)$$
(6.4)

$$2[M(CN)_{2}]^{-}(aq) + Zn(s) \rightarrow [Zn(CN)_{4}]^{2-}(aq) + 2M(s)$$
(6.5)

Intext Questions

- **6.1** Which of the ores mentioned in Table 6.1 can be concentrated by magnetic separation method?
- **6.2** What is the significance of leaching in the extraction of aluminium?

6.3 Extraction of Crude Metal from Concentrated Ore

The concentrated ore must be converted into a form which is suitable for reduction. Usually the sulphide ore is converted to oxide before reduction. Oxides are easier to reduce (for the reason see box). Thus isolation of metals from concentrated ore involves two major steps *viz.*, (a) conversion to oxide, and

- (b) reduction of the oxide to metal.
- (a) Conversion to oxide
 - (i) *Calcination*: Calcinaton involves heating when the volatile matter escapes leaving behind the metal oxide:

 $\operatorname{Fe}_2\operatorname{O}_3.\mathrm{xH}_2\operatorname{O}(\mathrm{s}) \xrightarrow{\Delta} \operatorname{Fe}_2\operatorname{O}_3(\mathrm{s}) + \mathrm{xH}_2\operatorname{O}(\mathrm{g})$ (6.6)

$$ZnCO_3 (s) \xrightarrow{\Delta} ZnO(s) + CO_2(g)$$
 (6.7)

 $CaCO_3.MgCO_3(s) \xrightarrow{\Delta} CaO(s) + MgO(s) + 2CO_2(g)$ (6.8)

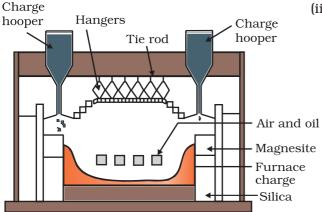


Fig. 6.3: A section of a modern reverberatory furnace

(ii) *Roasting*: In roasting, the ore is heated in a regular supply of air in a furnace at a temperature below the melting point of the metal. Some of the reactions involving sulphide ores are:

$$2ZnS + 3O_2 \rightarrow 2ZnO + 2SO_2 \tag{6.9}$$

$$2PDS + 3O_2 \rightarrow 2PDO + 2SO_2 \qquad (6.10)$$

$$2Cu_2S + 3O_2 \to 2Cu_2O + 2SO_2 \quad (6.11)$$

The sulphide ores of copper are heated in reverberatory furnace. If the ore contains iron, it is mixed with silica before heating. Iron oxide 'slags of'* as iron silicate and copper is produced in the form of *copper matte* which contains Cu_2S and FeS.

$$\begin{array}{c} \text{FeO} + \text{SiO}_2 \rightarrow \text{FeSiO}_3 \\ \text{(slag)} \end{array} \tag{6.12}$$

The SO_2 produced is utilised for manufacturing H_2SO_4 .

(b) Reduction of oxide to the metal

Reduction of the metal oxide usually involves heating it with some other substance acting as a reducing agent (C or CO or even another metal). The reducing agent (e.g., carbon) combines with the oxygen of the metal oxide.

$$M_x O_y + y C \rightarrow x M + y CO$$
 (6.13)

Some metal oxides get reduced easily while others are very difficult to be reduced (reduction means electron gain or electronation). In any case, heating is required. To understand the variation in the temperature requirement for thermal reductions (*pyrometallurgy*) and to predict which element will suit as the reducing agent for a given metal oxide (M_xO_y), Gibbs energy interpretations are made.

Some basic concepts of thermodynamics help us in understanding the theory of metallurgical transformations. Gibbs energy is the most significant term here. The change in Gibbs energy, ΔG for any process at any specified temperature, is described by the equation:

$$G = \Delta H - T\Delta S$$

(6.14)

where, ΔH is the enthalpy change and ΔS is the entropy change for the process. For any reaction, this change could also be explained through the equation:

 $\Delta G^{\ominus} = - RTlnK$

(6.15)

where, K is the equilibrium constant of the 'reactant – product' system at the temperature, T. A negative ΔG implies a +ve K in equation 6.15. And this can happen only when reaction proceeds towards products. From these facts we can make the following conclusions:

During metallurgy, 'flux' is added which combines with 'gangue' to form 'slag'. Slag separates more easily from the ore than the gangue. This way, removal of gangue becomes easier.

151 General Principles and Processes of Isolation of Elements

6.4 Thermodynamic Principles of Metallurgy

- 1. When the value of ΔG is negative in equation 6.14, only then the reaction will proceed. If ΔS is positive, on increasing the temperature (T), the value of T ΔS would increase ($\Delta H < T\Delta S$) and then ΔG will become –ve.
- 2. If reactants and products of two reactions are put together in a system and the net ΔG of the two possible reactions is –ve, the overall reaction will occur. So the process of interpretation involves coupling of the two reactions, getting the sum of their ΔG and looking for its magnitude and *sign*. Such coupling is easily understood through Gibbs energy (ΔG°) vs T plots for formation of the oxides (Fig. 6.4).

Ellingham Diagram

The graphical representation of Gibbs energy was first used by H.J.T.Ellingham. This provides a sound basis for considering the choice of reducing agent in the reduction of oxides. This is known as Ellingham Diagram. Such diagrams help us in predicting the feasibility of thermal reduction of an ore. The criterion of feasibility is that at a given temperature, Gibbs energy of the reaction must be negative.

(a) Ellingham diagram normally consists of plots of $\Delta_{f} G^{\ominus} vs T$ for formation of oxides of elements i.e., for the reaction,

 $2xM(s) + O_2(g) \rightarrow 2M_xO(s)$

In this reaction, the gaseous amount (hence molecular randomness) is decreasing from left to right due to the consumption of gases leading to a –ve value of ΔS which changes the sign of the second term in equation (6.14). Subsequently ΔG shifts towards higher side despite rising T (normally, ΔG decreases i.e., goes to lower side with increasing temperature). The result is +ve slope in the curve for most of the reactions shown above for formation of $M_xO(s)$.

- (b) Each plot is a straight line except when some change in phase (s→liq or liq→g) takes place. The temperature at which such change occurs, is indicated by an increase in the slope on +ve side (e.g., in the Zn, ZnO plot, the melting is indicated by an abrupt change in the curve).
- (c) There is a point in a curve below which ΔG is negative (So M_xO is stable). Above this point, M_vO will decompose on its own.
- (d) In an Ellingham diagram, the plots of ΔG^{\odot} for oxidation (and therefore reduction of the corresponding species) of common metals and some reducing agents are given. The values of $\Delta_{f} G^{\odot}$, etc.(for formation of oxides) at different temperatures are depicted which make the interpretation easy.
- (e) Similar diagrams are also constructed for sulfides and halides and it becomes clear why reductions of M_xS is difficult. There, the Δ_rG^{\ominus} of M_xS is not compensated.

Limitations of Ellingham Diagram

- 1. The graph simply indicates whether a reaction is possible or not i.e., the tendency of reduction with a reducing agent is indicated. This is so because it is based only on the thermodynamic concepts. It does not say about the kinetics of the reduction process (Cannot answer questions like how fast it could be ?).
- 2. The interpretation of ΔG^{\odot} is based on K ($\Delta G^{\odot} = RT \ln K$). Thus it is presumed that the reactants and products are in equilibrium:

 $M_xO + A_{red} \rightleftharpoons xM + AO_{ox}$

This is not always true because the reactant/product may be solid. [However it explains how the reactions are sluggish when every species is in solid state and smooth when

the ore melts down. It is interesting to note here that ΔH (enthalpy change) and the ΔS (entropy change) values for any chemical reaction remain nearly constant even on varying temperature. So the only dominant variable in equation(6.14) becomes T. However, ΔS depends much on the physical state of the compound. Since entropy depends on disorder or randomness in the system, it will increase if a compound melts $(s \rightarrow l)$ or vapourises ($l \rightarrow g$) since molecular randomness increases on changing the phase from solid to liquid or from liquid to gas].

The reducing agent forms its oxide when the metal oxide is reduced. The role of reducing agent is to provide ΔG^{\ominus} negative and large enough to make the sum of ΔG^{\ominus} of the two reactions (oxidation of the reducing agent and reduction of the metal oxide) negative.

As we know, during reduction, the oxide of a metal decomposes:

$$M_xO(s) \rightarrow xM \text{ (solid or liq)} + \frac{1}{2}O_2(g)$$
 (6.16)

The reducing agent takes away the oxygen. Equation 6.16 can be visualised as reverse of the oxidation of the metal. And then, the $\Delta_f G^{\circ}$ value is written in the usual way:

$$\mathrm{xM}(\mathrm{s \ or \ l}) + \frac{1}{2}\mathrm{O}_2(\mathrm{g}) \to \mathrm{M}_{\mathrm{x}}\mathrm{O}(\mathrm{s}) \qquad [\Delta \mathrm{G}^{\circ}_{(\mathrm{M},\mathrm{M}_{\mathrm{x}}\mathrm{O})}]$$
(6.17)

If reduction is being carried out through equation 6.16, the oxidation of the reducing agent (e.g., C or CO) will be there:

$$C(s) + \frac{1}{2}O_2(g) \to CO(g)$$
 [$\Delta G_{(C, CO)}$] (6.18)

$$CO(g) + \frac{1}{2}O_2(g) \to CO_2(g) \qquad [\Delta G_{(CO, CO_2)}]$$
 (6.19)

If carbon is taken, there may also be complete oxidation of the element to CO_2 :

$$\frac{1}{2}C(s) + \frac{1}{2}O_2(g) \to \frac{1}{2}CO_2(g) \qquad [\frac{1}{2} \Delta G_{(C, CO_2)}]$$
(6.20)

On subtracting equation 6.17 [it means adding its negative or the reverse form as in equation 6.16] from one of the three equations, we get:

$$M_xO(s) + C(s) \rightarrow xM(s \text{ or } l) + CO(g)$$
 (6.21)

$$M_{x}O(s) + CO(g) \rightarrow xM(s \text{ or } l) + CO_{2}(g)$$
(6.22)

$$M_xO(s) + \frac{1}{2}C(s) \to xM(s \text{ or } l) + \frac{1}{2}CO_2(g)$$
 (6.23)

These reactions describe the actual reduction of the metal oxide, M_xO that we want to accomplish. The Δ_rG^{\ominus} values for these reactions in general, can be obtained by similar subtraction of the corresponding Δ_fG^{\ominus} values.

As we have seen, heating (i.e., increasing T) favours a negative value of $\Delta_r G^{\ominus}$. Therefore, the temperature is chosen such that the sum of $\Delta_r G^{\ominus}$ in the two combined redox process is negative. In $\Delta_r G^{\ominus}$ vs T plots, this is indicated by the point of intersection of the two curves (curve for M_xO and that for the oxidation of the reducing substance). After that point, the $\Delta_r G^{\ominus}$ value becomes more negative for the combined process including the reduction of M_xO . The difference in the two $\Delta_r G^{\ominus}$ values after that point determines whether reductions of the oxide of the upper line is feasible by the element represented by the lower line. If the difference is large, the reduction is easier.

	Example 6.1	Suggest a condition under which magnesium could reduce alumina.		
	<u>Solution</u>	The two equations are:		
		(a) $\frac{4}{3}$ Al + O ₂ $\rightarrow \frac{2}{3}$ Al ₂ O ₃ (b) 2Mg +O ₂ $\rightarrow 2$ MgO		
		At the point of intersection of the Al_2O_3 and MgO curves (marked "A" in diagram 6.4), the ΔG^{\ominus} becomes ZERO for the reaction:		
		$\frac{2}{3}$ Al ₂ O ₃ +2Mg \rightarrow 2MgO + $\frac{4}{3}$ Al		
		Below that point magnesium can reduce alumina.		
-	Example 6.2	Although thermodynamically feasible, in practice, magnesium metal is not used for the reduction of alumina in the metallurgy of aluminium. Why ?		
	<u>Solution</u>	Temperatures below the point of intersection of Al_2O_3 and MgO curves, magnesium can reduce alumina. But the process will be uneconomical.		
-	Example 6.3	Why is the reduction of a metal oxide easier if the metal formed is in liquid state at the temperature of reduction?		
	<u>Solution</u>	solid state. The value of entropy change (ΔS) of the reduction process		
		is more on +ve side when the metal formed is in liquid state and the metal oxide being reduced is in solid state. Thus the value of ΔG^{\ominus} becomes more on negative side and the reduction becomes easier.		

6.4.1 Applications

(a) Extraction of iron from its oxides

Oxide ores of iron, after concentration through calcination/roasting (to remove water, to decompose carbonates and to oxidise sulphides) are mixed with limestone and coke and fed into a *Blast furnace* from its top. Here, the oxide is reduced to the metal. Thermodynamics helps us to understand how coke reduces the oxide and why this furnace is chosen. One of the main reduction steps in this process is:

$$FeO(s) + C(s) \rightarrow Fe(s/l) + CO(g)$$
 (6.24)

It can be seen as a couple of two simpler reactions. In one, the reduction of FeO is taking place and in the other, C is being oxidised to CO:

$$\operatorname{FeO}(s) \to \operatorname{Fe}(s) + \frac{1}{2} \operatorname{O}_2(g) \quad [\Delta G_{(\operatorname{FeO}, \operatorname{Fe})}]$$

$$(6.25)$$

$$C(s) + \frac{1}{2}O_2(g) \to CO(g) \quad [\Delta G_{(C, CO)}]$$
 (6.26)

When both the reactions take place to yield the equation (6.24), the net Gibbs energy change becomes:

$$\Delta G_{(C, CO)} + \Delta G_{(FeO, Fe)} = \Delta_r G \qquad (6.27)$$

Naturally, the resultant reaction will take place when the right hand side in equation 6.27 is negative. In ΔG^{\ominus} vs T plot representing reaction 6.25, the plot goes upward and that representing the change C \rightarrow CO

(C,CO) goes downward. At temperatures above 1073K (approx.), the C,CO line comes below the Fe,FeO line $[\Delta G_{(C,CO)} < \Delta G_{(Fe,FeO)}]$. So in this range, coke will be reducing the FeO and will itself be oxidised to CO. In a similar way the reduction of Fe₃O₄ and Fe₂O₃ at relatively lower temperatures by CO can be explained on the basis of lower lying points of intersection of their curves with the CO, CO₂ curve in Fig. 6.4.

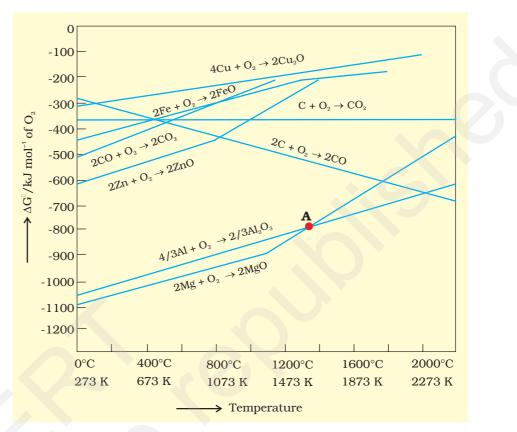


Fig. 6.4: Gibbs energy (ΔG°) vs T plots (schematic) for formation of some oxides (Ellingham diagram)

In the Blast furnace, reduction of iron oxides takes place in different temperature ranges. Hot air is blown from the bottom of the furnace and coke is burnt to give temperature upto about 2200K in the lower portion itself. The burning of coke therefore supplies most of the heat required in the process. The CO and heat moves to upper part of the furnace. In upper part, the temperature is lower and the iron oxides $(Fe_2O_3 \text{ and } Fe_3O_4)$ coming from the top are reduced in steps to FeO. Thus, the reduction reactions taking place in the lower temperature range and in the higher temperature range, depend on the points of corresponding intersections in the $\Delta_r G^{\oplus}$ vs T plots. These reactions can be summarised as follows:

At 500 – 800 K (lower temperature range in the blast furnace)-

$3 \operatorname{Fe}_2 O_3 + \operatorname{CO} \rightarrow 2 \operatorname{Fe}_3 O_4 + \operatorname{CO}_2$	(6.28)
---	--------

 $Fe_3O_4 + 4 CO \rightarrow 3Fe + 4 CO_2$ (6.29)

 $Fe_2O_3 + CO \rightarrow 2FeO + CO_2$ (6.30)

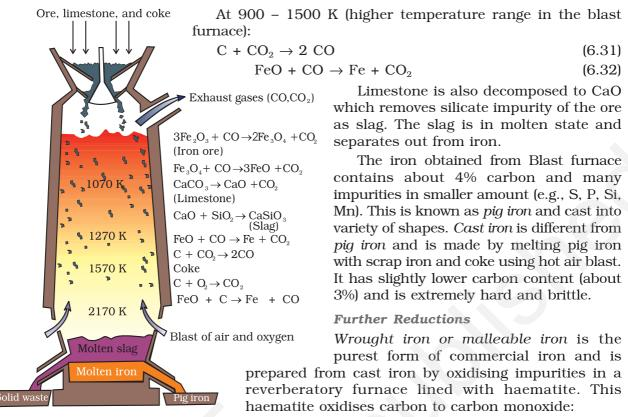


Fig. 6.5: Blast furnace

 $Fe_2O_3 + 3 C \rightarrow 2 Fe + 3 CO$ (6.33)

Limestone is added as a flux and sulphur, silicon and phosphorus are oxidised and passed into the slag. The metal is removed and freed from the slag by passing through rollers.

(b) Extraction of copper from cuprous oxide [copper(I) oxide]

In the graph of $\Delta_r G^{\ominus}$ vs T for formation of oxides (Fig. 6.4), the Cu₂O line is almost at the top. So it is quite easy to reduce oxide ores of copper directly to the metal by heating with coke (both the lines of C, CO and C, CO₂ are at much lower positions in the graph particularly after 500 – 600K). However most of the ores are sulphide and some may also contain iron. The sulphide ores are roasted/smelted to give oxides:

$$2Cu_2S + 3O_2 \rightarrow 2Cu_2O + 2SO_2$$
 (6.34)

The oxide can then be easily reduced to metallic copper using coke:

$$Cu_2O + C \rightarrow 2 Cu + CO \tag{6.35}$$

In actual process, the ore is heated in a reverberatory furnace after mixing with silica. In the furnace, iron oxide 'slags of' as iron silicate and copper is produced in the form of *copper matte*. This contains Cu_2S and FeS.

$$FeO + SiO_2 \rightarrow FeSiO_3 \tag{6.36}$$
(Slag)

Copper matte is then charged into silica lined convertor. Some silica is also added and hot air blast is blown to convert the remaining

FeS, FeO and Cu_2S/Cu_2O to the metallic copper. Following reactions take place:

 $2\text{FeS} + 3\text{O}_2 \rightarrow 2\text{FeO} + 2\text{SO}_2 \tag{6.37}$

 $FeO + SiO_2 \rightarrow FeSiO_3$ (6.38)

$$2Cu_2S + 3O_2 \to 2Cu_2O + 2SO_2 \tag{6.39}$$

$$2\mathrm{Cu}_{2}\mathrm{O} + \mathrm{Cu}_{2}\mathrm{S} \to 6\mathrm{Cu} + \mathrm{SO}_{2} \tag{6.40}$$

The solidified copper obtained has blistered appearance due to the evolution of SO_2 and so it is called *blister copper*.

(c) Extraction of zinc from zinc oxide

The reduction of zinc oxide is done using coke. The temperature in this case is higher than that in case of copper. For the purpose of heating, the oxide is made into brickettes with coke and clay.

$$ZnO + C \xrightarrow{coke,1673K} Zn + CO$$
 (6.41)

Intext Questions

The metal is distilled off and collected by rapid chilling.

6.3 The reaction,

 $\operatorname{Cr}_2 \operatorname{O}_3 + 2 \operatorname{Al} \to \operatorname{Al}_2 \operatorname{O}_3 + 2 \operatorname{Cr}$ ($\Delta \operatorname{G}^{\ominus} = -421 \operatorname{kJ}$)

is thermodynamically feasible as is apparent from the Gibbs energy value. Why does it not take place at room temperature?

6.4 Is it true that under certain conditions, Mg can reduce Al_2O_3 and Al can reduce MgO? What are those conditions?

6.5 Electrochemical Principles of Metallurgy

We have seen how principles of thermodyamics are applied to pyrometallurgy. Similar principles are effective in the reductions of metal ions in solution or molten state. Here they are reduced by electrolysis or by adding some reducing element.

In the reduction of a molten metal salt, electrolysis is done. Such methods are based on electrochemical principles which could be understood through the equation,

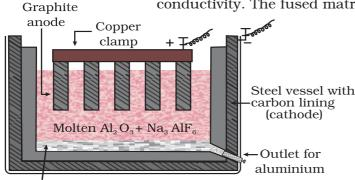
 $\Delta G^{\circ} = -n E^{\circ} F \qquad (6.42)$ here n is the number of electrons and E° is the electrode potential of the redox couple formed in the system. More reactive metals have large negative values of the electrode potential. So their reduction is difficult. If the difference of two E° values corresponds to a positive E° and consequently negative ΔG° in equation 6.42, then the less reactive metal will come out of the solution and the more reactive metal will go to the solution, e.g.,

 Cu^{2+} (aq) + Fe(s) $\rightarrow Cu(s) + Fe^{2+}$ (aq) (6.43)

In simple electrolysis, the M^{n+} ions are discharged at negative electrodes (cathodes) and deposited there. Precautions are taken considering the reactivity of the metal produced and suitable materials are used as electrodes. Sometimes a flux is added for making the molten mass more conducting.

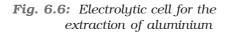
Aluminium

In the metallurgy of aluminium, purified Al_2O_3 is mixed with Na_3AlF_6 or CaF_2 which lowers the melting point of the mix and brings conductivity. The fused matrix is electrolysed. Steel vessel with lining



Anode:

Molten aluminium



of carbon acts as cathode and graphite anode is used. The overall reaction may be written as:

 $2Al_2O_3 + 3C \rightarrow 4Al + 3CO_2$ (6.44) This process of electrolysis is widely known as *Hall-Heroult* process.

Thus electrolysis of the molten mass is carried out in an electrolytic cell using carbon electrodes. The oxygen liberated at anode reacts with the carbon of anode

producing CO and CO_2 . This way for each kg of aluminium produced, about 0.5 kg of carbon anode is burnt away. The electrolytic reactions are:

Cathode:
$$Al^{3+}$$
 (melt) + $3e^{-} \rightarrow Al(l)$ (6.45)

$$C(s) + O^{2-} \text{ (melt)} \rightarrow CO(g) + 2e^{-} \tag{6.46}$$

$$C(s) + 2O^{2-} (melt) \to CO_2 (g) + 4e^{-}$$
 (6.47)

Copper from Low Grade Ores and Scraps

Copper is extracted by *hydrometallurgy* from low grade ores. It is leached out using acid or bacteria. The solution containing Cu^{2+} is treated with scrap iron or H₂ (equations 6.42; 6.48).

$$Cu^{2+}(aq) + H_2(g) \to Cu(s) + 2H^+(aq)$$
 (6.48)

At a site, low grade copper ores are available and zinc and iron scraps are also available. Which of the two scraps would be more suitable for reducing the leached copper ore and why?

Zinc being above iron in the electrochemical series (more reactive

Solution

Example 6.4

metal is zinc), the reduction will be faster in case zinc scraps are used. But zinc is costlier metal than iron so using iron scraps will be advisable and advantageous.

Besides reductions, some extractions are based on oxidation particularly for non-metals. A very common example of extraction based on oxidation is the extraction of chlorine from brine (chlorine is abundant in sea water as common salt).

$$2CI^{-}(aq) + 2H_2O(l) \rightarrow 2OH^{-}(aq) + H_2(g) + Cl_2(g)$$
 (6.49)

The ΔG^{\oplus} for this reaction is + 422 kJ. When it is converted to E^{\oplus} (using $\Delta G^{\oplus} = -nE^{\oplus}F$), we get $E^{\oplus} = -2.2$ V. Naturally, it will require an external e.m.f. that is greater than 2.2 V. But the electrolysis requires an excess potential to overcome some other hindering reactions. Thus, Cl_2 is obtained by electrolysis giving out H_2 and aqueous NaOH as byproducts. Electrolysis of molten NaCl is also carried out. But in that case, Na metal is produced and not NaOH.

Chemistry 158

6.6 Oxidation

Reduction

As studied earlier, extraction of gold and silver involves leaching the metal with CN⁻. This is also an oxidation reaction (Ag \rightarrow Ag⁺ or Au \rightarrow Au⁺). The metal is later recovered by displacement method.

4Au(s) + 8CN⁻(aq) + 2H₂O(aq) + O₂(g) \rightarrow

 $4[Au(CN)_2]^{-}(aq) + 4OH^{-}(aq)$ (6.50)

 $2[\operatorname{Au}(\operatorname{CN})_2]^{-}(\operatorname{aq}) + \operatorname{Zn}(\operatorname{s}) \rightarrow 2\operatorname{Au}(\operatorname{s}) + [\operatorname{Zn}(\operatorname{CN})_4]^{2^-}(\operatorname{aq})$ (6.51) In this reaction zinc acts as a reducing agent.

6.7 Refining

A metal extracted by any method is usually contaminated with some impurity. For obtaining metals of high purity, several techniques are used depending upon the differences in properties of the metal and the impurity. Some of them are listed below.

- (a) Distillation (b) Liquation
- (c) Electrolysis (d) Zone refining
- (e) Vapour phase refining(f) Chromatographic methodsThese are described in detail here.
- (a) Distillation

This is very useful for low boiling metals like zinc and mercury. The impure metal is evaporated to obtain the pure metal as distillate.

(b) Liquation

In this method a low melting metal like tin can be made to flow on a sloping surface. In this way it is separated from higher melting impurities.

(c) Electrolytic refining

In this method, the impure metal is made to act as anode. A strip of the same metal in pure form is used as cathode. They are put in a suitable electrolytic bath containing soluble salt of the same metal. The more basic metal remains in the solution and the less basic ones go to the anode mud. This process is also explained using the concept of electrode potential, over potential, and Gibbs energy which you have seen in previous sections. The reactions are:

Anode: $M \rightarrow M^{n_+} + ne^-$

Cathode: $M^{n+} + ne^- \rightarrow M$ (6.52)

Copper is refined using an electrolytic method. Anodes are of impure copper and pure copper strips are taken as cathode. The electrolyte is acidified solution of copper sulphate and the net result of electrolysis is the transfer of copper in pure form from the anode to the cathode:

Anode:
$$Cu \rightarrow Cu^{2+} + 2 e^{-}$$

Cathode: $Cu^{2+} + 2e^{-} \rightarrow Cu$ (6.53)

Impurities from the blister copper deposit as anode mud which contains antimony, selenium, tellurium, silver, gold and platinum; recovery of these elements may meet the cost of refining.

Zinc may also be refined this way.

(d) Zone refining

This method is based on the principle that the impurities are more soluble in the melt than in the solid state of the metal. A circular mobile heater is fixed at one end of a rod of the impure metal (Fig. 6.7). The molten zone moves along with the heater which is moved forward. As the heater moves forward, the pure metal

> the adjacent molten zone. The process is repeated several times and the heater is moved

> in the same direction. At one end, impurities get concentrated. This end is cut off. This

> method is very useful for producing

semiconductor and other metals of very high

purity, e.g., germanium, silicon, boron,

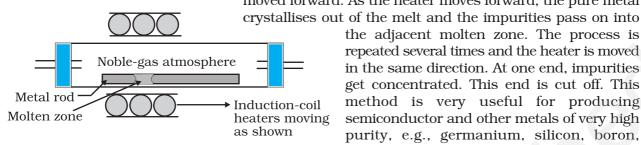


Fig. 6.7: Zone refining process

(e) Vapour phase refining

In this method, the metal is converted into its volatile compound and collected elsewhere. It is then decomposed to give pure metal. So, the two requirements are:

gallium and indium.

- (i) the metal should form a volatile compound with an available reagent,
- (ii) the volatile compound should be easily decomposable, so that the recovery is easy.

Following examples will illustrate this technique.

Mond Process for Refining Nickel: In this process, nickel is heated in a stream of carbon monoxide forming a volatile complex, nickel tetracarbonyl:

$$Ni + 4CO \xrightarrow{330-350 \text{ K}} Ni(CO)_4 \tag{6.54}$$

The carbonyl is subjected to higher temperature so that it is decomposed giving the pure metal:

$$Ni(CO)_4 \xrightarrow{450-470 \text{ K}} Ni + 4CO \tag{6.55}$$

van Arkel Method for Refining Zirconium or Titanium: This method is very useful for removing all the oxygen and nitrogen present in the form of impurity in certain metals like Zr and Ti. The crude metal is heated in an evacuated vessel with iodine. The metal iodide being more covalent, volatilises:

$$Zr + 2I_2 \rightarrow ZrI_4 \tag{6.56}$$

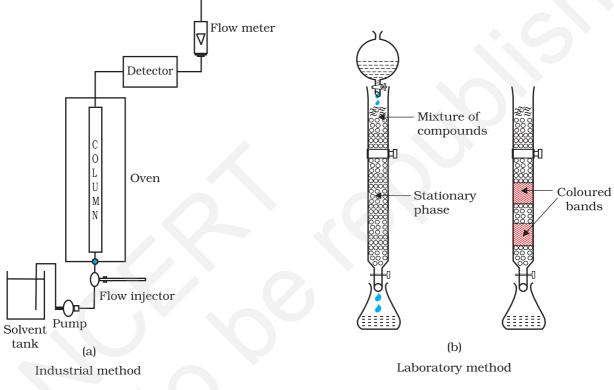
The metal iodide is decomposed on a tungsten filament, electrically heated to about 1800K. The pure metal is thus deposited on the filament.

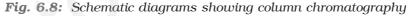
$$ZrI_4 \rightarrow Zr + 2I_2 \tag{6.57}$$

(f) Chromatographic methods

This method is based on the principle that different components of a mixture are differently adsorbed on an adsorbent. The mixture is put in a liquid or gaseous medium which is moved through the adsorbent.

Different components are adsorbed at different levels on the column. Later the adsorbed components are removed (eluted) by using suitable solvents (eluant). Depending upon the physical state of the moving medium and the adsorbent material and also on the process of passage of the moving medium, the chromatographic method* is given the name. In one such method the column of Al_2O_3 is prepared in a glass tube and the moving medium containing a solution of the components is in liquid form. This is an example of *column chromatography*. This is very useful for purification of the elements which are available in minute quantities and the impurities are not very different in chemical properties from the element to be purified. There are several chromatography, gas chromatography, etc. Procedures followed in column chromatography have been depicted in Fig. 6.8.





Looking it the other way, chromatography in general, involves a mobile phase and a stationary phase. The sample or sample extract is dissolved in a mobile phase. The mobile phase may be a gas, a liquid or a supercritical fluid. The stationary phase is immobile and immiscible (like the Al_2O_3 column in the example of column chromatography above). The mobile phase is then forced through the stationary phase. The mobile phase and the stationary phase are chosen such that components of the sample have different solubilities in the two phases. A component which is quite soluble in the stationary phase takes longer time to travel through it than a component which is not very soluble in the stationary phase but very soluble in the mobile phase. Thus sample components are separated from each other as they travel through the stationary phase. Depending upon the two phases and the way sample is inserted/injected, the chromatographic technique is named. These methods have been described in detail in Unit 12 of Class XI text book (12.8.5).

6.8 Uses of Aluminium, Copper, Zinc and Iron Aluminium foils are used as wrappers for chocolates. The fine dust of the metal is used in paints and lacquers. Aluminium, being highly reactive, is also used in the extraction of chromium and manganese from their oxides. Wires of aluminium are used as electricity conductors. Alloys containing aluminium, being light, are very useful.

Copper is used for making wires used in electrical industry and for water and steam pipes. It is also used in several alloys that are rather tougher than the metal itself, e.g., brass (with zinc), bronze (with tin) and coinage alloy (with nickel).

Zinc is used for galvanising iron. It is also used in large quantities in batteries, as a constituent of many alloys, e.g., brass, (Cu 60%, Zn 40%) and german silver (Cu 25-30%, Zn 25-30%, Ni 40–50%). Zinc dust is used as a reducing agent in the manufacture of dye-stuffs, paints, etc.

Cast iron, which is the most important form of iron, is used for casting stoves, railway sleepers, gutter pipes, toys, etc. It is used in the manufacture of wrought iron and steel. Wrought iron is used in making anchors, wires, bolts, chains and agricultural implements. Steel finds a number of uses. Alloy steel is obtained when other metals are added to it. Nickel steel is used for making cables, automobiles and aeroplane parts, pendulum, measuring tapes, chrome steel for cutting tools and crushing machines, and stainless steel for cycles, automobiles, utensils, pens, etc.

Summary

Metals are required for a variety of purposes. For this, we need their extraction from the minerals in which they are present and from which their extraction is commercially feasible. These minerals are known as ores. Ores of the metal are associated with many impurities. Removal of these impurities to certain extent is achieved in **concentration** steps. The concentrated ore is then treated chemically for obtaining the metal. Usually the metal compounds (e.g., oxides, sulphides) are reduced to the metal. The reducing agents used are carbon, CO or even some metals. In these reduction processes, the thermodynamic and electrochemical concepts are given due consideration. The metal oxide reacts with a reducing agent; the oxide is reduced to the metal and the reducing agent is oxidised. In the two reactions, the net Gibbs energy change is negative, which becomes more negative on raising the temperature. Conversion of the physical states from solid to liquid or to gas, and formation of gaseous states favours decrease in the Gibbs energy for the entire system. This concept is graphically displayed in plots of ΔG° vs T (Ellingham diagram) for such oxidation/reduction reactions at different temperatures. The concept of electrode potential is useful in the isolation of metals (e.g., Al, Ag, Au) where the sum of the two redox couples is +ve so that the Gibbs energy change is negative. The metals obtained by usual methods still contain minor impurities. Getting pure metals require **refining**. Refining process depends upon the differences in properties of the metal and the impurities. Extraction of aluminium is usually carried out from its bauxite ore by leaching it with NaOH. Sodium aluminate, thus formed, is separated and then neutralised to give back the hydrated oxide, which is then electrolysed using cryolite as a flux. Extraction of iron is done by reduction of its oxide ore in blast furnace. Copper is extracted by smelting and heating in a reverberatory furnace. Extraction of zinc from zinc oxides is done using coke. Several methods are employed

in refining the metal. Metals, in general, are very widely used and have contributed significantly in the development of a variety of industries.

Aluminium	 Bauxite, Al₂O₃. x H₂O Cryolite, Na₃AlF₆ 	Electrolysis of Al ₂ O ₃ dissolved in molten Na ₃ AlF ₆	For the extraction, a good source of electricity is required.
Iron	1. Haematite, Fe_2O_3 2. Magnetite, Fe_3O_4	Reduction of the oxide with CO and coke in Blast furnace	Temperature approaching 2170 K is required.
Copper	 Copper pyrites, CuFeS₂ Copper glance, Cu₂S Malachite, CuCO₃.Cu(OH)₂ Cuprite, Cu₂O 	Roasting of sulphide partially and reduction	It is self reduction in a specially designed converter. The reduction takes place easily. Sulphuric acid leaching is also used in hydrometallurgy from low grade ores.
Zinc	 Zinc blende or Sphalerite, ZnS Calamine, ZnCO₃ Zincite, ZnO 	Roasting followed by reduction with coke	The metal may be purified by fractional distillation.

<u>Exercises</u>

- 6.1 Copper can be extracted by hydrometallurgy but not zinc. Explain.
- 6.2 What is the role of depressant in froth floatation process?
- **6.3** Why is the extraction of copper from pyrites more difficult than that from its oxide ore through reduction?
- **6.4** Explain: (i) Zone refining (ii) Column chromatography.
- 6.5 Out of C and CO, which is a better reducing agent at 673 K?
- **6.6** Name the common elements present in the anode mud in electrolytic refining of copper. Why are they so present ?
- **6.7** Write down the reactions taking place in different zones in the blast furnace during the extraction of iron.
- 6.8 Write chemical reactions taking place in the extraction of zinc from zinc blende.
- **6.9** State the role of silica in the metallurgy of copper.
- 6.10 What is meant by the term "chromatography"?
- **6.11** What criterion is followed for the selection of the stationary phase in chromatography?

- **6.12** Describe a method for refining nickel.
- **6.13** How can you separate alumina from silica in a bauxite ore associated with silica? Give equations, if any.
- 6.14 Giving examples, differentiate between 'roasting' and 'calcination'.
- **6.15** How is 'cast iron' different from 'pig iron"?
- 6.16 Differentiate between "minerals" and "ores".
- **6.17** Why copper *matte* is put in silica lined converter?
- **6.18** What is the role of cryolite in the metallurgy of aluminium?
- **6.19** How is leaching carried out in case of low grade copper ores?
- 6.20 Why is zinc not extracted from zinc oxide through reduction using CO?
- $\begin{array}{lll} \textbf{6.21} & \mbox{The value of } \Delta_{l}G^{\ominus} \mbox{ for formation of } Cr_{_2}O_{_3} \mbox{ is } \mbox{ 540 kJmol}^{-1} \mbox{and that of } Al_{_2}O_{_3} \mbox{ is } \mbox{ 827 kJmol}^{-1}. \mbox{ Is the reduction of } Cr_{_2}O_{_3} \mbox{ possible with } Al \mbox{ ?} \end{array}$
- 6.22 Out of C and CO, which is a better reducing agent for ZnO ?
- **6.23** The choice of a reducing agent in a particular case depends on thermodynamic factor. How far do you agree with this statement? Support your opinion with two examples.
- **6.24** Name the processes from which chlorine is obtained as a by-product. What will happen if an aqueous solution of NaCl is subjected to electrolysis?
- **6.25** What is the role of graphite rod in the electrometallurgy of aluminium?
- **6.26** Outline the principles of refining of metals by the following methods:
 - (i) Zone refining
 - (ii) Electrolytic refining
 - (iii) Vapour phase refining
- **6.27** Predict conditions under which Al might be expected to reduce MgO. (Hint: See Intext question 6.4)

Answers to Some Intext Questions

- **6.1** Ores in which one of the components (either the impurity or the actual ore) is magnetic can be concentrated, e.g., ores containing iron (haematite, magnetite, siderite and iron pyrites).
- **6.2** Leaching is significant as it helps in removing the impurities like SiO_2 , Fe_2O_3 , etc. from the bauxite ore.
- **6.3** Certain amount of activation energy is essential even for such reactions which are thermodynamically feasible, therefore heating is required.
- **6.4** Yes, below 1350°C Mg can reduce Al_2O_3 and above 1350°C, Al can reduce MgO. This can be inferred from ΔG° Vs T plots (Fig. 6.4).